

Off equilibrium dynamics of the Frustrated Ising Lattice Gas

Daniel A. Stariolo^{1,2} and Jeferson J. Arenzon²

¹*Departamento de Física, Universidade Federal de Viçosa
36570-000 Viçosa MG, Brazil*

²*Instituto de Física, Universidade Federal do Rio Grande do Sul
CP 15051, 91501-970 Porto Alegre RS, Brazil*

*E-mails: stariolo@mail.ufv.br, arenzon@if.ufrgs.br
(September 19, 2017)*

We study by means of Monte Carlo simulations the off equilibrium properties of a model glass, the Frustrated Ising Lattice Gas (FILG) in three dimensions. We have computed typical two times quantities, like density-density autocorrelations and the autocorrelation of internal degrees of freedom. We find an aging scenario particularly interesting in the case of the density autocorrelations in real space which is very reminiscent of spin glass phenomenology. While this model captures the essential features of structural glass dynamics, its analogy with spin glasses may bring the possibility of its complete description using the tools developed in spin glass theory.

Much effort is being currently devoted to reach a reasonable theoretical understanding of structural glass physics. While the huge amount of experimental work available shows an extremely rich phenomenology, a successful description in terms of microscopic models is still lacking. The theoretical models available are mainly phenomenological, basically focusing the non-Arrhenius relaxation in the so called fragile glasses [1]. Among the most successful ones are the *free volume model* [2] and the *entropy model* [3] in which the relevant variables for the description of a glass transition from a supercooled liquid phase are respectively volume and entropy. While the last model predicts the existence of a thermodynamic second order transition at a well defined temperature, it is extremely difficult to obtain evidences of it as it is in practice experimentally inaccessible. Another successful approach has been the *Mode Coupling Theory* of Götze and Sjögren [4]. This dynamical approach is qualitatively correct in predicting the behavior of time correlations and responses in supercooled liquids. Recently it has been shown to correspond to the high temperature limit of a dynamical theory of spin glasses [5]. This raised the interesting possibility of describing the structural glass physics by exploiting the analogy with some spin glasses in which the transition is discontinuous as originally suggested by Kirkpatrick et al. [6]. Moreover, some finite dimensional models have been proposed whose mean field limit would provide such a transition [7]. Nevertheless, although spin and structural glasses have some basic features in common, like the characteristic slow dynamics, an essential difference is the absence (presence) of quenched disorder in structural glasses (spin glasses). Unlike in spin glasses, the nature of the glass transition may be purely dynamical in origin, without an underlying thermodynamic transition. The existence of a growing correlation length, for example, has not been considered up to very recently in structural glass models [8]. The absence of a simple microscopic model turns these questions very difficult to be answered and much of the present knowledge comes from computer simulations

of Lennard-Jones systems [9] or from simple kinetically constrained models [10–13]. These, in particular, have dynamically self-induced frustration effects obtained by restricting the possible Monte Carlo movements and reproduce reasonably well the glassy phenomenology. However, although having the advantage of being lattice models, it is not obvious how to relate the *ad hoc* kinetic rules with the underlying physics.

A possible candidate to fill in this gap is the Frustrated Ising Lattice Gas model (FILG) [14], a Hamiltonian lattice gas in which the presence of internal degrees of freedom subjected to quenched disorder mimics the geometric frustration that slows down the motion of the molecules as the system is cooled or compressed. The introduction of internal degrees of freedom is responsible for the slowing down of the diffusional dynamics of the particles and the necessity of considering them in order to describe the essence of glass physics has recently been addressed by Tanaka [15]. The thermodynamic properties of the FILG in 3D as well as its equilibrium dynamics have been studied by Nicodemi and Coniglio [16]. The model shows many glass properties, including dependence on the cooling (or compression) rate, stretched exponential behavior in correlation functions, a dynamical singularity in which the diffusion constant goes to zero, the breakdown of the Stokes-Einstein relation along with anomalous diffusion at intermediate times. As in many glasses no singularities in the linear susceptibilities are observed, in particular the compressibility is continuous everywhere. Scarpetta *et al.* [17] studied an equivalent, non local version of the FILG (the Site Frustrated Percolation, SFP) in 2D, finding a behavior similar to the 3D FILG, the main difference being the (Arrhenius) dynamical singularity occurring at zero temperature. This model also seems to relate the glass transition with a percolation-type transition as evidenced by the onset of several precursor phenomena [17].

Non equilibrium phenomena, aging being one example, are widespread on a great variety of systems, including polymers, granular materials and ferromagnetic coarsen-

ing [19–21] and appears in the relaxation dynamics of both spin and structural glasses, either theoretically and experimentally. In this letter we report results for the off equilibrium dynamics of the FILG in three dimensions, showing a characteristic aging dynamics present in some two times quantities and some possible scaling scenarios. Of particular interest are the results for the density auto-correlations which suggest the definition of a non-linear compressibility which may bring information on a possible thermodynamic transition analog to the magnetic transition in spin glasses.

The FILG is defined by the Hamiltonian:

$$H = -J \sum_{\langle ij \rangle} (\varepsilon_{ij} \sigma_i \sigma_j - 1) n_i n_j - \mu \sum_i n_i. \quad (1)$$

There are two kinds of dynamical variables: the site occupation $n_i = 0, 1$ ($i = 1 \dots N$) and the particles internal degrees of freedom, $\sigma_i = \pm 1$. The usually complex spatial structure of the molecules of glass forming liquids, which can assume several spatial orientations, is in part responsible for the geometric constraints on their mobility. Here we take the simplest case of two possible orientations, and the steric effects imposed on a particle by its neighbors are felt as restrictions on its orientation due to the quenched random variables $\varepsilon_{ij} = \pm 1$. The key role of the first term of the Hamiltonian is that when $J \rightarrow \infty$ (recovering the SFP) no frustrated link can be fully occupied, implying that any frustrated loop in the lattice will have a hole and then $\rho < 1$ preventing the system from reaching the close packed configuration. Finally μ represents a chemical potential ruling the system density (at fixed volume) and, by taking $\mu \rightarrow \infty$ we recover the Edwards-Anderson spin glass model. It should also be mentioned that, after including gravity, the same model successfully describes granular materials under vibration [22,23], another class of systems where geometric frustration rules its behavior.

By increasing μ the model presents two characteristic points [16,17]. For $\mu \leq 0.75$ (low density) it shows liquid like behavior, time correlation functions decay exponentially, equilibration is quickly achieved and the particles mean squared displacement grows linearly with time, a simple diffusion scenario. At $\mu \approx 0.75$ there is a percolation transition (the corresponding density being $\rho \approx 0.38$). Dynamically it manifests in the onset of two different relaxation regimes in the correlation functions, a fast exponential relaxation at short times and a slow relaxation at longer times characterized by stretched exponentials. The diffusion is still linear for long times but the diffusion coefficient becomes smaller as the density grows. Also, for a fixed μ , the equilibrium density depends on the cooling rate. The dynamics becomes slower as the chemical potential grows (or equivalently, the temperature is lowered) and a second transition is reached for $\mu \geq 6$. This is a spin glass transition associated with the frozen in of the internal degrees of freedom. Interestingly, at this point a dynamical singularity is also present, manifested by the vanishing of the diffusion constant. Besides

the qualitative analogies with the physical processes typical of glass forming liquids, there are a few points of more fundamental character. The presence of two characteristic temperatures (or chemical potentials) separating different dynamical regimes is common with a class of mean field theories of spin glasses and also with what is observed in real glass formers. The percolation transition corresponds to the dynamical transition in mean field p -spin or Potts glasses or with the glass transition in the mode coupling theory. In the FILG the dynamical signature of the transition is consequence of the appearance of percolating clusters, a geometrical feature which may be responsible for the slowing down of the dynamics in structural glasses. The second transition corresponds to the *ideal glass transition* at which the relaxation times diverge and the diffusion constant goes to zero. In the FILG the structural manifestation of this transition is the presence of a *frozen* percolating cluster. The density of the system approaches a critical value $\rho_c \approx 0.7$, attainable only by an infinitely slow cooling. These facts turn the FILG an important model for studying different aspects of the glass transition.

Different protocols can be envisaged for studying, for example, correlations and response functions. We have prepared the model in a non equilibrium state, setting the parameters as in [16] with an initial density lower than the critical one. Then the system is quenched to a super critical chemical potential and dynamic correlations are recorded. We have used a Monte Carlo dynamics which alternates flipping of the internal degrees of freedom, creation and destruction of particles in a plane surface (which mimics a compression experiment) as in [11] and particle diffusion. The creation-destruction of particles is fast enough as to destroy all particles at long times if it is allowed in the bulk.

Consider the connected two point correlation

$$c(t, t_w) = \frac{1}{N} \sum_i n_i(t + t_w) n_i(t_w) - \rho(t + t_w) \rho(t_w) \quad (2)$$

where the global density at time t is given by $\rho(t) = N^{-1} \sum_i n_i(t)$. We now define the density autocorrelations as $C_n(t, t_w) = c(t, t_w)/c(0, t_w)$. In figure (1) the behavior of $C_n(t, t_w)$ is shown as a function of t in a semi-log plot after a quench in chemical potential to a value $\mu = 10$, for waiting times between 2^5 and 2^{17} . A typical aging scenario is present signalling the slowing down of the dynamics as the waiting time grows. For the longest waiting times the correlation presents a rather fast relaxation to a plateau in which the system is in quasi-equilibrium: the dynamics is stationary and the fluctuation-dissipation relations hold. The plateau separates two time scales typical of glassy systems: a β (fast) relaxation for small time and an α (slow) relaxation at longer times, corresponding respectively to the fast movements of the particle inside the dynamical cages and the large scale, cooperative process that takes much

more time in order to rearrange the cages. Moreover, in this very long time regime ($t \gg t_w$), the system falls out of equilibrium, the correlations decay to zero asymptotically and time translational invariance (TTI) no longer holds with the corresponding violation of the fluctuation-dissipation theorem (FDT).

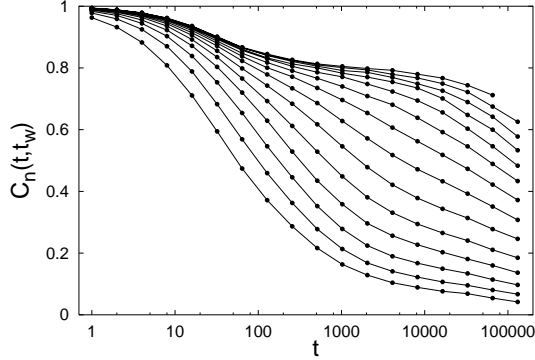


FIG. 1. Density autocorrelations after a quench to $\mu = 10$ at $T = 1$ and $J = 10$ for $L = 20$. The waiting times range from 2^5 (bottom) to 2^{17} (top) and the averages are over 50 samples.

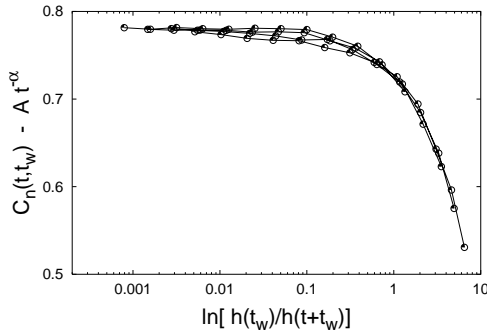


FIG. 2. Scaling plot of the five upper curves of figure (1). The initial five points (β decay) were discarded and the parameters are $A = 0.59$, $\alpha = 0.46$ and $\mu = 0.9$. See text for details.

As the $C_n(t, t_w)$ curves have a complex behavior it is possible to scale the curves only after a careful analysis of the different time scales present [24]. It is clear that only for the largest waiting times different relaxation scales can be observed. We restrict our analysis to the five upper curves ($t_w = 2^{13} \dots 2^{17}$). In these curves, a fast initial decay is observed up to times $t \sim 100$ MCS, corresponding to the already mentioned β decay which we will not analyze in any more detail. Then a plateau characteristic of quasi-equilibrium dynamics develops. Its asymptotic value as $t_w \rightarrow \infty$ defines the ergodicity breaking (or Edwards-Anderson) parameter. For a fixed, large t_w and $t \gg t_w$, the system begins to fall out of equilibrium and the correlations decay to zero. But only the very early epochs of this decay can be observed within the

times of our simulations, although we can observe the crossover between equilibrium and non equilibrium dynamics. Consequently, in order to obtain a good scaling for this last regime we have subtracted from $C_n(t, t_w)$ a stationary contribution of the form:

$$C_n(t, t_w) = C_\infty + A t^{-\alpha}, \quad t_w \text{ fixed, } t \ll t_w. \quad (3)$$

with C_∞, A and α as fit parameters. For the non stationary regime we assumed a time dependence of the form $h(t_w)/h(t + t_w)$ with $h(x)$ given by [24] $h(x) = \exp[(1 - \mu)^{-1}(x/\tau)^{1-\mu}]$ with $\mu < 1$ and τ a microscopic timescale. Note that this form is quite general as one recovers the cases of a simple t/t_w dependence (full aging) when $\mu = 1$ and stationary dynamics when $\mu = 0$. The final scaling is shown in figure (2). The scaling obtained is much better than assuming only full aging or activated dynamics even after including in these cases the contribution from the stationary decay.

We have also measured, as shown in figure (3), the autocorrelations of the internal degrees of freedom:

$$C_s(t, t_w) = \frac{1}{N} \sum_i s_i(t + t_w) n_i(t + t_w) s_i(t_w) n_i(t_w), \quad (4)$$

The internal degrees of freedom correspond to a diluted Edwards-Anderson (EA) spin glass and the curves should be compared to the ones of the 3D EA model [26]. From our knowledge of the 3D EA model one may expect the scaling of the autocorrelation in the aging regime be of the form $t^{-\alpha} \tilde{C}(t/t_w)$. Nevertheless we verified that an activated dynamics scaling of the form $C_s(t, t_w) \propto \tilde{C}(\log(t)/\log(t_w))$ works better. Moreover, doing an analysis similar to the one for $C_n(t, t_w)$ the scaling can be slightly improved (see fig.(3), inset).

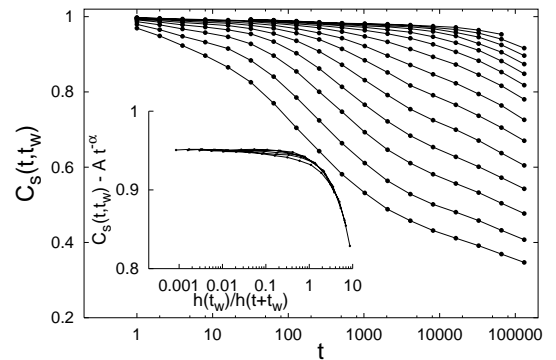


FIG. 3. Autocorrelation of the internal degrees of freedom after a quench to $\mu = 10$ with $T = 1$ and $J = 10$ for $L = 20$. Waiting times from 2^5 to 2^{17} (top to bottom) and average over 50 samples. Inset: scaling with $\tau_0 = 0.5$, $\mu = 0.9$, $\alpha = 0.091$ and $A = 0.057$ (see text).

To our knowledge this is the first Hamiltonian lattice model which presents the essentials of structural glass phenomenology. In particular the results for the density autocorrelation are very promising suggesting that it may

be possible to apply spin glass ideas and techniques for an analytical investigation of the model [18]. The similarity between the density autocorrelation and the spin glass overlap function suggests the introduction of a non-linear compressibility in analogy with the spin glass susceptibility, which may be a good quantity for studying the possibility of an underlying phase transition with a growing correlation length in the model. Another issue that must be studied is the precise form of the violation of FDT through the so called *fluctuation dissipation ratio* [27]. Also other protocols may be implemented in order to probe the off equilibrium dynamics of the system. Work in progress, keeping fixed the global density and performing a quench in temperature, indicates that the phenomenology is similar to what we have presented here. Moreover, the evaluation of the root mean square deviation of the particles and the incoherent scattering function (which is related to the Fourier transform of the density correlations) also show evidence of slow dynamics and aging. The results of these investigations will be published in a future paper. We are working also in the 2D version of the model: here, some differences are expected with respect to 3D because the dynamical singularity only occurs for $T = 0$ ($\mu \rightarrow \infty$) and the relaxation time diverges with an Arrhenius law. Still other issues can also be explored. For instance, to what extent, if any, the scenario for the 3D model presented here changes as one goes to infinite range connections. In the mean field version, where both first and second order transitions show up, it might be possible that different aging regimes are present [18], and would be interesting to know if the FILG is a finite dimensional version of a model whose mean field limit has a discontinuous transition.

This work was partly supported by Brazilian agencies CNPq and FAPEMIG. We acknowledge M. Sellitto for a careful reading of the manuscript and J.A.C. Gallas for providing time on his alpha station.

-
- [1] C.A. Angell, Science **267**, 1924 1995; R. Böhmer, K.L. Ngai, C.A. Angell, and D.J. Plazek, J. Chem. Phys. **99**, 4201 1993.
 - [2] M.H. Cohen and D. Turnbull, J. Chem. Phys. **31**, 1164 1959; D. Turnbull and M. H. Cohen, J. Chem. Phys. **34**, 120 1961; M.H. Cohen and G.S. Grest, Phys. Rev. B **20**, 1077 1979; G.S. Grest and M.H. Cohen, Phys. Rev. B **21**, 4113 1980.
 - [3] J.H. Gibbs and E.A. di Marzio, J. Chem. Phys. **28**, 373 1958; G. Adam and J.H. Gibbs, J. Chem. Phys. **43** 139 1965.
 - [4] W. Götze and L. Sjögren, Rep.Prog.Phys. **55**, 241 1992; W. Götze in *Liquids, Freezing and the Glass Transition*, Les Houches 1989, Eds. J.P. Hansen, D. Levesque and J. Zinn-Justin (North Holland, Amsterdam, 1991).
 - [5] J.P. Bouchaud, L.F. Cugliandolo, J. Kurchan and M. Mézard, Physica A **226**, 243 1996.
 - [6] T.R.Kirkpatrick and D.Thirumalai, Phys.Rev.Lett. **58**, 2091 1987; T.R.Kirkpatrick and D.Thirumalai, Phys. Rev. B **36**, 5388 1987; T.R.Kirkpatrick, D.Thirumalai and P.G.Wolynes, Phys. Rev. A **40**, 1045 1989.
 - [7] H. Rieger, Physica A **184**, 279 1992; J. Kisker, H. Rieger and H. Schreckenberg, J. Phys. A **27**, L853 1994; D. Alvarez, S. Franz and F. Ritort, Phys. Rev. B **54**, 9756 1996; S. Franz and G. Parisi, cond-mat/9805088.
 - [8] D. Lancaster and G. Parisi, J. Phys. A **30**, 5911 1997; G. Parisi, cond-mat/9801034.
 - [9] W. Kob and J. L. Barrat, Phys. Rev. Lett. **78**, 4581 1997; G. Parisi, Phys. Rev. Lett. **79**, 3660 1997.
 - [10] G.H. Fredrickson and H.C. Andersen, Phys.Rev.Lett. **53**, 1244 and J.Chem.Phys. **83**, 5822 1985; W. Kob and H.C. Andersen, Phys. Rev. E **48**, 4364 1993.
 - [11] J. Kurchan, L. Peliti, and M. Sellitto, Europhys.Lett. **39**, 365 1997; L. Peliti and M. Sellitto, in *Disorder and Chaos* Ed. A. Vulpiani, Editions de Physique 1998; M. Sellitto, Eur. Phys. J. **4**, 135 1998.
 - [12] E. Follana and F. Ritort, Phys. Rev. E **54**, 930 1996.
 - [13] I.S. Graham, L. Piché, and M. Grant, Phys. Rev. E **55**, 2132 1997.
 - [14] A. Coniglio, Nuovo Cimento D **16**, 1027 1994; A. Coniglio, Philos.Mag. B **77**, 213 1998.
 - [15] H. Tanaka, J. Phys. C **10**, L207 1998.
 - [16] M. Nicodemi and A. Coniglio, J. Phys. A **30**, L187 1997; M. Nicodemi and A. Coniglio, Phys.Rev.E **57**, R39 1998.
 - [17] S. Scarpetta, A. de Candia, and A. Coniglio, Phys.Rev.E **55**, 4943; G. Franzese and A. Coniglio, cond-mat/9803043
 - [18] J.J. Arenzon, M. Nicodemi, and M. Sellitto, J. de Physique **6**, 1143 1996; M. Sellitto, M. Nicodemi, and J.J. Arenzon J. de Physique **7**, 45 1997.
 - [19] L.C.E.Struik, *Physical Aging in Amorphous Polymers and other materials*, (Elsevier, Amsterdam, 1978).
 - [20] J.P. Bouchaud, L.F. Cugliandolo, J. Kurchan and M. Mézard, in *Spin Glasses and Random Fields*, ed. by P. Young (World Scientific, Singapore, 1998).
 - [21] A.J. Bray, Adv. Phys. **43**, 3 1994.
 - [22] A. Coniglio and H. Herrmann, Physica A **220**, 1 1996; M. Nicodemi, A. Coniglio, and H. Herrmann, J. Phys. A **30**, L379 1997; Phys. Rev. E **55**, 3962 1997;
 - [23] J.J. Arenzon, J. Phys. A (1999) in press
 - [24] E. Vincent, J. Hammann, M. Ocio, J.-P. Bouchaud, and L.F. Cugliandolo, Proceedings of the Sitges Conference on Glassy Dynamics, Ed. E. Rubi (Springer, Berlin) 1996
 - [25] M. Nicodemi and A. Coniglio, Phys. Rev. Lett. **82**, 916 1999; U. Müssel and H. Rieger, Phys. Rev. Lett. **81**, 930 1998; W. Kob and J.-L. Barrat, Phys. Rev. Lett. **81**, 931 1998.
 - [26] H.Rieger, J. Phys. A **26**, L615 1993.
 - [27] J.-O. Andersson, J. Mattson and P. Svedlindh, Phys. Rev. B **46**, 8297 1992; L. Cugliandolo and J. Kurchan, Phys. Rev. Lett. **71**, 173 1993; S. Franz, M. Mézard, G. Parisi, and L. Peliti, Phys. Rev. Lett. **81**, 1758 1998; L. Cugliandolo, J. Kurchan and L. Peliti, Phys. Rev. E **55**, 3898 1997.