Avinash Singh

Department of Physics, Indian Institute of Technology, Kanpur-208016, India

A numerical method is described for evaluating transverse spin correlations in the random phase approximation. Quantum spin-uctuation corrections to sublattice magnetization are evaluated for the antiferrom agnetic ground state of the half-lled Hubbard model in two and three dimensions in the whole U=t range. Extension to the case of defects in the AF is also discussed for spin vacancies and low U impurities. In the U=t ! 1 limit, the vacancy-induced enhancement in the spin uctuation correction is obtained for the spin-vacancy problem in two dimensions, for vacancy concentration up to the percolation threshold. For low-U impurities, the overall spin uctuations are locally enhanced at the low U sites.

75.10 Jm, 75.10 Lp, 75.30 Ds, 75.10 Hk

#### I. IN TRODUCTION

Transverse spin uctuations are gapless, low-energy excitations in the broken-symmetry state of magnetic system s possessing continuous spin-rotational symmetry. Therefore at low temperatures they play an important role in diverse m acroscopic properties such as existence of long-range order, m agnitude and tem peraturedependence of the order param eter, Neel tem perature, spin correlations etc. Speci cally in the antiferrom agnetic (AF) ground state of the half-lled Hubbard model transverse spin uctuations are important both in two and three dimensions, where antiferrom agnetic longrange order (AFLRO) exists at T = 0. In the strongcoupling  $\lim it (U=t! 1)$ , where spin uctuations are strongest, they signi cantly reduce the zero-tem perature AF order parameter in two dimensions to nearly 60% of the classical (HF) value. [1{4] Sim ilarly the Neel tem perature in three dimensions is reduced to nearly 65% of the mean-eld result  $T_N^{MF} = zJ=4 = 6t^2=U$ , for the equivalent S = 1=2 quantum Heisenberg antiferrom agnet (QHAF). [5]

Recently there has also been interest in spin uctuations due to defects, disorder and vacancies in the quantum antiferrom agnet. In the random -U model, where U is set to zero on a fraction f of sites, the latticeaveraged AF order parameter appears to be enhanced for small f, as seen in QMC calculations, [6] presum ably due to an overall suppression of quantum spin uctuations. On the other hand spin uctuations are enhanced by strong disorder in the Hubbard model with random on-site energies. In the strong disorder regime, overlap of the two Hubbard bands leads to form ation of essentially empty and doubly-occupied sites, which act like spin vacancies. [7] The problem of spin vacancies in the quantum antiferrom agnet is also relevant to the electrondoped m aterials like N d<sub>2</sub>  $_{x}$ C e<sub>x</sub>C uO 4, w here spin-dilution behavior is observed. [8,9] W hile the problem of m agnon energy renormalization due to spin vacancies has been addressed recently, [10{15] these m ethods are lim ited to the low -concentration lim it, and the vacancy-induced enhancement in transverse spin uctuations has not been studied in the whole range of vacancy concentration.

In this paper we describe a new method for evaluating transverse spin correlations and quantum spinuctuation corrections about the HF-level brokensymmetry state, in terms of magnon mode energies and spectral functions obtained in the random phase approximation (RPA). The method is applicable in the whole U =t range of interaction strength, and is illustrated with three applications involving the AF ground state of the half-lled Hubbard model (i) the pure model in d = 2;3, (ii) spin vacancies in the strong coupling lim it in d = 2, and (iii) low -U impurities in d = 2. This method for obtaining quantum correction to sublattice magnetization solely in terms of transverse spin correlations is parallel to the spin-wave-theory (SW T) approach, [16,17] and di ers from the method involving self-energy corrections. [18]

The RPA approach has been demonstrated earlier to properly interpolate between the weak and strong coupling lim its for the spin-wave velocity. [3,18] By going beyond the RPA level within a systematic inverse-degeneracy expansion scheme, which preserves the spin-rotational symmetry and hence the Goldstone mode orderby order, it was also shown that in the strong coupling lim it identical results are obtained for all quantum corrections, order by order, as from the SW T approach for the QHAF. [4] A renormalized RPA approach has also been devised recently to obtain the magnetic phase diagram for the three dimensional Hubbard model in the whole U=t range, and the  $T_N$  vs. U behaviour was shown to properly interpolate between the weak and strong coupling lim its. [5]

# II. TRANSVERSE SPIN CORRELATIONS

The method is based on a convenient way to perform the frequency integral in order to obtain spin correlations from spin propagators, and we illustrate it here for transverse spin correlations. We write the timeordered, transverse spin propagator for sites i and j, h  $_{\rm G}$  JF  $\rm [S_i~(t)S_j^+~(t^0)]j$   $_{\rm G}$  i at the RPA level in frequency space as,

$$\begin{bmatrix} & + & (!) \end{bmatrix} = \frac{\begin{bmatrix} 0 & (!) \end{bmatrix}}{1 & U \begin{bmatrix} 0 & (!) \end{bmatrix}} = \begin{bmatrix} X & & & & n & (!) \\ n & & 1 & U & n & (!) \end{bmatrix} j_{n} (!) ih_{n} (!) j;$$
(1)

where j<sub>n</sub>(!)i and \_n(!) are the eigenvectors and eigenvalues of the [ $^{0}(!)$ ] matrix. Here [ $^{0}(!)$ ]<sub>ij</sub> = R<sup>(1)</sup>(d!<sup>0</sup>=2)G<sup>"</sup><sub>ij</sub>(!<sup>0</sup>)G<sup>#</sup><sub>ji</sub>(!<sup>0</sup> !) is the zeroth-order, antiparallel-spin particle-hole propagator, evaluated in the self-consistent, broken-symmetry state from the HF G reen's functions G (!). Spin correlations are then obtained from ,

$$hS_{i}(t)S_{j}^{+}(t^{0})i_{RPA} = i \frac{Z}{2} \begin{bmatrix} + (!) \\ - (!) \end{bmatrix}_{ij} e^{i!(t-t^{0})}$$
$$= \frac{X}{n} \frac{\frac{i}{n}(!n) \frac{j}{n}(!n)}{U^{2}(d_{n}=d!)!_{n}} e^{i!n(t-t^{0})}; (2)$$

where the collective m ode energies  $!_n$  are obtained from 1 U<sub>n</sub>( $!_n$ ) = 0, and <sub>n</sub>(!) has been Taylor-expanded as <sub>n</sub>(!) <sub>n</sub>( $!_n$ ) + ( $!_n$ )(d<sub>n</sub>=d!)<sub>!n</sub> near the m ode energies to obtain the residues. For convergence, the retarded (advanced) part of the tim e-ordered propagator

 $^+$ , having pole below (above) the real-! axis, is to be taken for t<sup>0</sup> < t (t<sup>0</sup> > t). The frequency integral is conveniently replaced by an appropriate contour integral in the lower or upper half-plane in the com plex-! space for these two cases, respectively, which results in Eq. (2).

## III. HUBBARD MODEL IN D = 2,3

We rst illustrate this method for the half-lled Hubbard model in two and three dimensions on square and simple-cubic lattices, respectively. In this case it is convenient to use the two-sublattice representation due to translational symmetry, and we work with the 2 2 m atrix [ $^{0}$  (q!)] in momentum space, which is given in terms of eigensolutions of the HF H am iltonian matrix. [3] The k-summation is performed numerically using a momentum grid with k = 0:1 and 0.05, in three and two dimensions, respectively.

Equal-time, same-site transverse spin correlations are then obtained from Eq. (2) by summing over the different q modes, using a momentum grid with q = 0.3 and 0.1 in three and two dimensions, respectively. We consider t<sup>0</sup>! t, so that the retarded part is used, with positive mode energies. From spin-sublattice symmetry, correlations on A and B sublattice sites are related via  $hS^+S_{iA} = hS_{iB}^+ \cdot h_{iB}$ . Thus the transverse spin correlations are obtained from m agnon amplitudes on A and B sublattices, and from Eq. (2) we have

hS S<sup>+</sup> 
$$i_{RPA} = \frac{X}{q} \frac{(\frac{A}{q})^2}{U^2 (d_q = d!)_{!_q}}$$
  
hS<sup>+</sup> S  $i_{RPA} = \frac{X}{q} \frac{(\frac{B}{q})^2}{U^2 (d_q = d!)_{!_q}}$ : (3)

From the commutation relation  $[S^+;S^-] = 2S^z$ , the di erence hS<sup>+</sup>S<sup>-</sup>S<sup>-</sup>S<sup>+</sup>i<sub>RPA</sub>, of transverse spin correlations evaluated at the RPA level, should be identically equal to  $h2S^z i_{\rm HF}$ . This is becasue both the RPA and HF approximations are O (1) within the inverse-degeneracy expansion scheme [4] in powers of 1=N<sup>-</sup>(N<sup>-</sup>) is the number of orbitals per site), and therefore become exact in the limit N<sup>-</sup>! 1, when all corrections of order 1=N<sup>-</sup> or higher vanish. This is indeed con rm ed as shown in Figs. 1 and 2. The deviation at small U<sup>-</sup> is because of the neglect in Eq. (2) of the contribution from the single particle excitations across the charge gap, arising from the imaginary part of <sup>0</sup>(!) in Eq. (1).

The sum  $hS^+S + S S^+i_{RPA}$  yields a measure of transverse spin uctuations about the HF state, and in the strong coupling for spin S, one obtains  $hS^+S + S S^+i_{RPA} = (2S)_q^p 1= 1 \frac{2}{q}$ . [4,16] U sing the identity,  $hS^zS^zi = S(S+1) + hS^+S + S S^+i=2$  in this limit, the sublattice magnetization m =  $h2S^zi$  is then obtained from ,

$$hS^{z}i = S \ 1 \ \frac{1}{S} \ \frac{hS^{+}S \ + S \ S^{+}i}{2S} \ 1 \ : (4)$$

To order 1=2S, this yields the correction to the sublattice magnetization of (2S)  $^{1}$   $_{q}[(1 \quad _{q}^{2}) \quad ^{1=2} \quad 1] = 0.156$  and 0.393 for S = 1=2 in three and two dimensions, respectively. This same result at one loop level was also obtained from a dimension proach in term softhe electronic spectral weight transfer, [3,4] and is in exact agreement with the SW T result. [16,17]

A shS<sup>z</sup>  $i_{\rm H\,F}$  is them axim um (classical) spin polarization in the z-direction, and therefore also the maxim um eigenvalue of the local S<sub>z</sub> operator, therefore for arbitrary U, the HF m agnitude hS<sup>z</sup>  $i_{\rm H\,F}$  plays the role of the e ective spin quantum number, S. The sublattice magnetization m is therefore obtained from m = m<sub>HF</sub> m<sub>SF</sub>, where the rst-order, quantum spin- uctuation correction m<sub>SF</sub> is obtained from Eq. (4) with S = hS<sup>z</sup>  $i_{\rm HF}$ ,

$$m_{SF} = \frac{hS^{+}S^{+} + S^{-}S^{+}i_{RPA}}{hS^{+}S^{-}S^{-}S^{-}S^{+}i_{RPA}} \quad 1:$$
(5)

In the strong coupling limit U=t ! 1,  $hS^+S$  S  $S^+\,i_{R\,PA}$  =  $h2S^{\,z}\,i_{H\,F}$  = 1 for S = 1=2, so that the spin- uctuation correction simplies to,  $m_{\,SF}$  = 2hS  $S^+\,i_{R\,PA}$ . For a site on the B sublattice, where  $hS^+S$  S  $S^+\,i_{R\,PA}$  =  $h2S^{\,z}\,i_{H\,F}$  = 1, we have  $m_{\,SF}$  =  $2hS^+S$   $i_{R\,PA}$ .

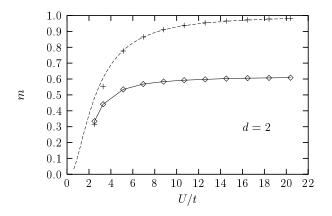


FIG.1. The sublattice magnetization m vs. U in two dimensions (diamonds), along with the HF results from (i) the self-consistency condition (dashed), and (ii)  $h2S_z i_{\rm HF} = hS^+S$  S  $S^+ i_{\rm RPA}$  (plus).

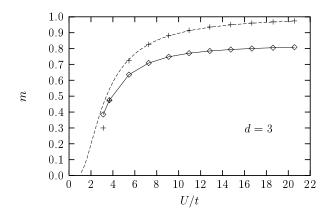


FIG.2. The sublattice magnetization m vs. U in three dimensions (diamonds), along with the HF results from (i) the self-consistency condition (dashed), and (ii)  $h2S_z i_{\rm HF} = hS^+S = S S^+ i_{\rm RPA}$  (plus).

The U-dependence of sublattice magnetization m is shown in Figs. 1, and 2 for d = 2 and d = 3, respectively. In both cases it interpolates properly between the weak and strong coupling limits, approaching the SW T results 0.607 and 0.844, respectively, as U = t ! 1 . Acomparison of the m vs. U behaviour with earlier results is presented in Fig. 3 for the well studied d = 2case. Earlier studies have employed a variety of methods including the variational M onte C arlo (VM C), [19] self-energy corrections (SE), [18] quantum M onte C arlo (QM C), [20] functional-integral schemes, [21] the generalized linear spin-wave approximation (G LSW A), [22] and m apping of low-energy excitations to those of a Q HAF with U-dependent, extended-range spin couplings. [23]

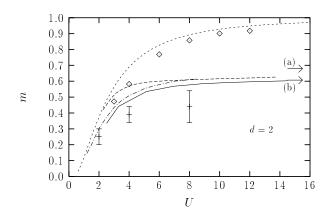


FIG.3. The sublattice m agnetization m vs. U from our RPA spin-uctuation approach (solid line) compared with earlier results | VMC [19] (diam onds), SE [18] (dash-dot), QMC [20] (errorbars), and GLSW A [22] (dash). A lso show n is the HF result (dotted). The arrows denote the asymptotic results of (a) [2] and (b) [1].

In addition to the two-sublattice basis, we have also used the full site representation in the strong coupling limit, in order to illustrate the scaling of the quantum correction with system size. Here the <sup>0</sup> matrix is evaluated and diagonalized in the site basis for nite lattices. Results for lattice sizes with 8 L 16 are shown in Fig. 4. A quadratic least-square t is used to extrapolate to in nite system size, which yields  $m_{\rm SF}$  (1=L ! 0) = 0:39, in agreement with the result from Eq. (4).

## IV.SPIN VACANCIES

The site representation has also been used to obtain transverse spin uctuations for the problem of spin vacancies in the AF in the lim it U=t! 1. As mentioned already this method is applicable in the whole range of vacancy concentration, and allows determ ination of the critical vacancy concentration at which the AF order parameter vanishes. For the vacancy problem we consider the following Ham iltonian on a square lattice with nearest-neighbor (NN) hopping,

$$H = \begin{array}{c} X \\ H = \begin{array}{c} t_{ij} (a_i^y a_j + h c;) + U \\ & f_{i''} \hat{n}_{i\#} ; \end{array} (6)$$

where the hopping term  $st_{ij} = 0$  if sites i or j are vacancy sites, and  $t_{ij} = t$  otherw ise. Thus, for a vacancy on site i, allhopping term  $st_{ij}$  connecting i to its NN sites j are set to zero. The vacancy site is thus completely decoupled from the system . Half-lling is retained by having one ferm ion per remaining site. We consider the U=t ! 1 lim it, where the local m om ents are fully saturated, and the vacancy problem becomes identical to the

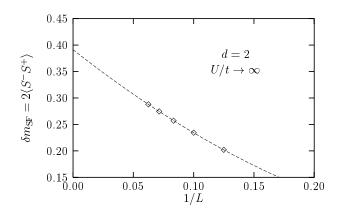


FIG .4. The spin- uctuation correction to sublattice m agnetization m  $_{\rm SF}$  vs. 1=L, for L = 8, 10, 12, 14, 16.

spin-vacancy problem in the QHAF. This is also equivalent to the problem of non-magnetic impurities in the AF in the limit of the impurity potential V ! 1 . [14,15]

The structure of the  $^{0}$  (!) matrix in the host AF, and the modi cation introduced by spin vacancies has been considered earlier in the context of static in purities. [15] A s the G oldstone mode is preserved, it is convenient to work with the matrix K U [l U  $^{0}$ ], inverse of which yields the spin propagator in Eq. (1) near the mode energies. When expressed in units of U  $^{2}t^{2}$ =  $^{3}$  = 2J, where 2 = m  $_{\rm HF}$ U is the AF gap parameter, and J =  $4t^{2}$ =U, it has the following simple structure for the host AF:

$$K_{ii}^{0} = 1 + ! \quad \text{in A sublattice}$$

$$K_{ii}^{0} = 1 ! \quad \text{in B sublattice}$$

$$K_{ij}^{0} = 1 = 4 \quad \text{j is NN of i:} \quad (7)$$

Vacancies introduce a perturbation in K due to absence of hopping between the vacancy and NN sites, and we take K  $U^2 \,^0$  to refer to this vacancy-induced perturbation, so that  $K = K^0 + K$ . If site i is a vacancy site and j the NN sites, then the matrix elements of K are,

$$K_{ij} = K_{ji} = K_{jj} = 1=4;$$
 (8)

and the m agnitude of K  $_{ii}$  is irrelevant since the vacancy site i is decoupled. Thus K  $_{ij} = 0$ , re ecting the decoupling of the vacancy, and the static part of the diagonal m atrix elements K  $_{jj}$  on NN sites are reduced by 1/4. For n vacancies on NN sites, the static part is 1 n=4. This ensures that the G oldstone m ode is preserved. Thus if a spin on site j were surrounded by a maximum of four vacancies on NN sites, then the static part vanishes, and K  $_{jj} = 1$ , representing an isolated spin, which yields a 1=! pole in the transverse spin propagator. This is an isolated single-spin cluster, and with increasing vacancy concentration, larger isolated spin clusters are form ed.

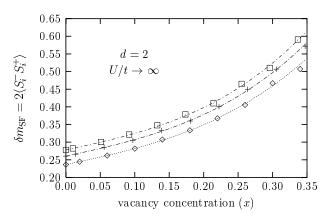


FIG.5. The spin- uctuation correction to sublattice m agnetization  $m_{\rm SF}$  vs.x, for L = 10 (diam onds), 12 (plus), and 14 (squares).

As these are decoupled from the remaining system, their spin-uctuation contributions are not included, as the OP vanishes for nite spin clusters. When x exceeds the percolation threshold 0.4, the fraction of m acroscopically large spin clusters in the system vanishes, and therefore no AFLRO is possible for x > 0.4.

For a given vacancy concentration and system size, the appropriate number of vacancies are placed random ly across the lattice, and the matrix K constructed accordingly. Exact diagonalization of K is carried out, and the eigensolutions are used to compute the transverse spin correlations from Eq. (2). The quantum, spin- uctuation correction is then obtained from the strong-coupling lim it of Eq. (5). The transverse spin correlation hs  $S^+i$  is averaged over all spins within the A sublattice. A sm entioned already, only the spins in the macroscopic cluster spanning the whole lattice are considered, and contributions from spins in isolated spin clusters are excluded. C on guration averaging over several realizations of the vacancy distribution is also carried out.

The quantum spin-uctuation correction vs. vacancy concentration is shown in Fig. 5 for three lattice sizes, L = 10;12;14. Best ts are obtained with an expression including a cubic term,  $m_{SF} = + x + x^3$ . For the three lattice sizes = 0.236, 0.260 and 0.278, respectively, and as shown in Fig. 3, it extrapolates to 0.39 as 1=L ! 0. The coe cient of the linear term is found to be nearly independent of system size, 0:42. And the takes values approxim ately 3.6, 4.0, and 4.4 cubic term for the three lattice sizes, and extrapolates to about 6.5 as 1=L ! 0. W ith these coe cients, the spin-uctuation correction  $m_{SF}$  is nearly 1 for x = 0:4. Beyond x = 0:4, the percolation lim it, there is no single, m acroscopically large spin cluster left in the system . Therefore the point where the AF order parameter vanishes and AFLRO is destroyed due to spin uctuations nearly coincides with the percolation threshold. This is in agreement with

results from series expansion [24] and quantum M onte C arbo simulations [25] of the Q HAF with spin vacancies.

## V.RANDOM -U MODEL

We now consider a quenched impurity model with a random distribution of impurity sites characterized by a local C oulom b interaction U<sup>0</sup>  $\notin$  U for the host sites. W ith H and I referring to the sets of host and impurity sites respectively, we consider the following H ubbard m odel in the particle-hole symmetric form at half-lling and on a square lattice,

$$H = t \begin{pmatrix} X \\ a_{i}^{y} a_{j} + hc; + U \end{pmatrix} \begin{pmatrix} X \\ a_{i}^{y} a_{j} + hc; + U \end{pmatrix} \begin{pmatrix} X \\ a_{i}^{y} a_{j} + hc; + U \end{pmatrix} \begin{pmatrix} X \\ a_{i}^{y} a_{j} + hc; + U \end{pmatrix} \begin{pmatrix} X \\ a_{i}^{y} a_{j} + hc; + U \end{pmatrix} \begin{pmatrix} X \\ a_{i}^{y} a_{j} + hc; + U \end{pmatrix} \begin{pmatrix} X \\ a_{i}^{y} a_{j} + hc; + U \end{pmatrix} \begin{pmatrix} X \\ a_{i}^{y} a_{j} + hc; + U \end{pmatrix} \begin{pmatrix} X \\ a_{i}^{y} a_{j} + hc; + U \end{pmatrix} \begin{pmatrix} X \\ a_{i}^{y} a_{j} + hc; + L \end{pmatrix} \begin{pmatrix} X \\ a_{i}^{y} a_{j} + hc; + L \end{pmatrix} \begin{pmatrix} X \\ a_{i}^{y} a_{j} + hc; + L \end{pmatrix} \begin{pmatrix} X \\ a_{i}^{y} a_{j} + hc; + L \end{pmatrix} \begin{pmatrix} X \\ a_{i}^{y} a_{j} + hc; + L \end{pmatrix} \begin{pmatrix} X \\ a_{i}^{y} a_{j} + hc; + L \end{pmatrix} \begin{pmatrix} X \\ a_{i}^{y} a_{j} + hc; + L \end{pmatrix} \begin{pmatrix} X \\ a_{i}^{y} a_{j} + hc; + L \end{pmatrix} \begin{pmatrix} X \\ a_{i}^{y} a_{j} + hc; + L \end{pmatrix} \begin{pmatrix} X \\ a_{i}^{y} a_{j} + hc; + L \end{pmatrix} \begin{pmatrix} X \\ a_{i}^{y} a_{j} + hc; + L \end{pmatrix} \begin{pmatrix} X \\ a_{i}^{y} a_{j} + hc; + L \end{pmatrix} \begin{pmatrix} X \\ a_{i}^{y} a_{j} + hc; + L \end{pmatrix} \begin{pmatrix} X \\ a_{i}^{y} a_{j} + hc; + L \end{pmatrix} \begin{pmatrix} X \\ a_{i}^{y} a_{j} + hc; + L \end{pmatrix} \begin{pmatrix} X \\ a_{i}^{y} a_{j} + hc; + L \end{pmatrix} \begin{pmatrix} X \\ a_{i}^{y} a_{i} + hc; + L$$

The motivations for studying this impurity model are threefold. In view of the observed enhancement of magnetic order at low concentration of impurities, [6] we shall analyze the suppression of quantum spin uctuations to exam ine whether this is due to a local suppression at the low -U sites. The RPA evaluation of transverse spin correlations is also extended to the case of site-dependent interactions. Furthermore, at half-lling this model also provides a simplistic representation for magnetic impurity doping in an AF. This may appear contradictory in view of the apparently nonmagnetic (U<sup>0</sup> 0) nature of the impurity sites. How ever, this feature is expressed only away from half-lling. [6]

The atom ic lim it t = 0 provides a convenient starting point for further discussions. In the particle-hole sym – metric form of Eq. (9), since not only local interaction terms, but the on-site energy terms are also modied (from U=2 to  $U^{0}=2$ ) at the inpurity sites, therefore the energy levels for added hole and particle are (U=2;U=2) and ( $U^{0}=2;U^{0}=2$ ) for host and inpurity sites respectively. To order  $t^{2}$ , this inpurity model therefore canonically maps to the following S = 1=2 Heisenberg model

$$H_{e} = J \begin{pmatrix} X \\ \langle ij \rangle 2H \end{pmatrix} (S_{i}S_{j} - \frac{1}{4}) + J^{0} \begin{pmatrix} X & X \\ i2I \end{pmatrix} (S_{i}S_{i+} - \frac{1}{4})$$
(10)

where in the rst term  $J = 4t^2=U$  is the conventional exchange coupling between neighboring host spins, and  $J^0 = 8t^2 = (U + U^0)$  is the exchange coupling between in – purity spins and neighboring host spins. In writing Eq. (10) we have assumed the dilute in purity limit, and discounted the possibility of two in purity spins occupying NN positions, in which case the in purity-in purity exchange coupling will be  $4t^2=U^0$ .

Therefore, in the strong correlation limit, this random - U model also describes magnetic in purities in the AF

within an impurity-spin model. The magnetic-impurity doping is characterized by identical impurity and host spins (S<sup>0</sup> = S), but with di erent impurity-host exchange coupling (J<sup>0</sup>  $\in$  J). Both cases J<sup>0</sup> > J or J<sup>0</sup> < J are possible, and in this paper we have considered the two cases: (i) U<sup>0</sup> << U so that J<sup>0</sup> 2J, and U<sup>0</sup> = 3U so that J<sup>0</sup> = J=2. W hile this model is easily generalized to other magnetic-impurity models represented by locally modied in purity-host hopping terms t<sup>0</sup>  $\in$  t, and/or di erent impurity energy levels, in fact, the essential features are already contained here as the impurity exchange coupling J<sup>0</sup> is the relevant quantity in determining the spin uctuation behavior.

#### RPA with site-dependent interaction

W e recast the RPA expression for the transverse spin propagator in a form suitable for site-dependent interactions. In terms of a diagonal interaction m atrix [U], with elements [U]<sub>ii</sub> = U<sub>i</sub>, the local C oulom b interaction at site i, the time-ordered transverse spin propagator at the RPA level can be rewritten, after simple m atrix m anipulations, as

$$\begin{bmatrix} & + & (!) \end{bmatrix} = \frac{\begin{bmatrix} & 0 & (!) \end{bmatrix}}{1 & [U] \begin{bmatrix} & 0 & (!) \end{bmatrix}} = \frac{1}{[A] (!)} \frac{1}{[U]}$$
(11)

where  $\mathbb{A}(!) = [U] = [U] [0] [0]$  is a symmetric matrix. As [U] is non-singular, the singularities in  $[^{+}(!)]$ , which yield the magnon modes, are then given completely by the vanishing of the eigenvalues of the matrix  $\mathbb{A}$ ]. In terms of n and  $j_n i$ , the eigenvalues and gigenvectors of the matrix  $\mathbb{A}$ ], we have  $\mathbb{A}(!) = n (!)^{-1} j_n (!) i j_n (!) j_n$  so that the magnon-mode energies  $!_n$  are then given by  $n (!_n) = 0$ , and in analogy with Eq. (2) the transverse spin correlations are obtained from ,

$$hS_{i}(t)S_{j}^{+}(t^{0})i_{RPA} = \sum_{n}^{X} \frac{\frac{i}{n}(!_{n})\frac{j}{n}(!_{n})}{(d_{n}=d!)_{!_{n}}} e^{i!_{n}(t-t^{0})}:$$
(12)

A swe are interested in the dilute behaviour, we examine the correction to sublattice magnetization due to two impurities, one on each sublattice for symmetry. Since  $m = m_{HF} \quad m_{SF}$ , corrections to both  $m_{HF}$  and  $m_{SF}$  are expressed in the dilute limit (impurity concentration x) as  $m_{HF} = m_{HF}^{0} \quad _{HF}x$ , and  $m_{SF} = m_{SF}^{0} \quad _{SF}x$ . The overall m(x) behavior therefore depends on the relative magnitude of the coe cients  $_{HF}$  and  $_{SF}$ . For U = 10 and U  $^{0} = 2$  we nd, at the HF level, that  $m_{HF}^{0} = 0.93$  and  $_{HF} = 0.19$ , both quite independent of system size.

The (site-averaged) spin uctuation correction  $m_{SF}$  is obtained from Eq. (5) with and without in purities, and the in purity contribution extracted. For U<sup>0</sup> = 2 we nd a net reduction in  $m_{SF}$ . Divided by 2=N, the in purity concentration, this yields the coe cient  $_{SF}$  de ned

above, and also the per-in purity contribution to the total spin uctuation correction over the whole lattice. The spin-uctuation correction  $m_{SF}$  for the pure case, and the per-in purity contribution ( $_{SF}$ ) are shown in Fig. 6 for di erent lattice sizes, along with least-square ts. It is seen that in the in nite size limit, the per-in purity reduction is nearly 0.2, which is more than half of the correction per site in the pure case (0.35). Thus, there is a substantial reduction in the averaged spin uctuation correction due to the low U in purities.

As the two coe cients  $_{\rm H\,F}$  and  $_{\rm SF}$  are very nearly the same, the sublattice magnetization

$$m(x) = m(0) (_{HF} _{SF})x$$
 (13)

shows negligible concentration dependence. Thus the (relatively small) reduction in the HF value due to the low -U impurities is almost fully compensated by the (relatively substantial) reduction in the spin uctuation correction. To rst order in x, we thus nd that there is nearly no loss of AF order due to the low -U impurities. A smentioned earlier, even a slight enhancement in the AF order was recently seen for the case U<sup>0</sup> = 0. [6]

W e next exam ine the site-dependence of the local spin uctuation corrections  $m_{SF}^{i}$  near the inpurities. Table I shows that spin uctuation is actually enhanced on the low-U inpurity sites. The suppression of  $m_{SF}^{i}$  in the vicinity m ore than compensates for this local enhancement, resulting in an overall reduction on the average. On the other hand, for U<sup>0</sup> = 30, we nd that the correction is suppressed on the high-U in purity site, while it is enhanced on the average. Thus, to sum marize, when the impurity spin is coupled m ore strongly (weakly), the spin-uctuation correction is enhanced (suppressed) locally at the impurity site, but the average correction to sublattice m agnetization is suppressed (enhanced).

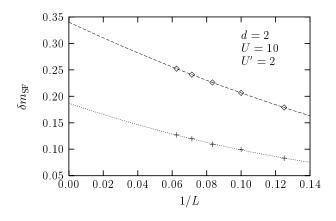


FIG.6. The per-impurity reduction in the spin- uctuation connection to sublattice magnetization  $m_{SF}$  vs. 1=L (plus), for nite lattices with L = 8;10;12;14;16. A lso shown is the connection per site for the pure system (diamonds), indicating signi cant relative in purity contribution.

This local enhancement can be understood in terms of the correlations  $hS_i S_i^+ i$  as follows. Since the impurity spin is more strongly coupled to the neighboring spins, the NN matrix elements  $A_i$  are enhanced. This puts more magnon amplitude on the impurity site, so that from Eq. (2) the transverse spin correlations  $hS_i S_i^+ i$ , and therefore the spin-uctuation correction, are enhanced for low -U impurities. The overall decrease in the averaged uctuation correction, how ever, is due to the sti ening of the magnon spectrum in the important low energy sector, following from the increased average spin coupling.

TABLE I. The local spin- uctuation corrections  $m_{sf}^{i}$  for a 16 16 system (U = 10), with two impurities at (11,4) and (4,14). For the two cases U<sup>0</sup> = 2 (J<sup>0</sup> 2J) and U<sup>0</sup> = 30 (J<sup>0</sup> = J=2), quantum corrections are enhanced/suppressed locally at the impurity sites (indicated in boldfaces), but are suppressed/enhanced on the average.

											-					
site	1	2	3	4	5	6	7	8	9	10	11	12	13	14	15	16
1									,252	251	251	.251	253	252	.253	.251
2				$U^{0} = 2$					.252	.252	245	.253	.251	.253	.251	.253
3									.253	.241	239	.240	253	.251	.252	252
4									.246	239	.295	239	.245	.251	.252	.251
5									.253	.241	239	.241	.252	.251	.251	.252
6									.252	253	245	.252	.251	.251	.252	.250
7									.253	.252	.252	.252	.251	.252	.251	.252
8																
9																
10	253	.253	.253	.253	253	.253	.253	253								
11	253	.253	.253	.253	.254	.253	.253	252								
12	253	.254	.253	.261	253	.254	.252	253								
13	253	.253	.265	.248	265	.253	.254	253								
14	253	.261	.248	.158	248	261	253	253								
15	254	253	.264	.248	265	253	253	253			U <sup>0</sup> = 30					
16	.253	253	253	260	.253	.253	.253	.253								

W hile these results also follow from the in purity-spin picture, the small charge gap at the in purity site does have an in pact on the magnon spectrum. W ithin the localized spin picture, the highest-energy magnon mode corresponding to a local spin deviation at the in purity site would cost energy 4  $J^0=2 = 16t^2=(U + U^0)$ . How - ever, the highest energy in the magnon spectrum is actually seen to be 1.05t, which is substantially sm aller than  $2J^0=1.33t$ . This shows the compression e ect of the low charge gap (2:75t) on the magnon spectrum. [26]

In conclusion, using a convenient num erical m ethod for evaluating transverse spin correlations at the RPA level, quantum spin- uctuation corrections to sublattice magnetization are obtained for the half-lled Hubbard model in the whole U=t range. Results in two and three dimensions are shown to interpolate properly between both the weak and strong correlation limits, and approach the SW T results as U=t ! 1. The method is readily extended to other situations of interest involving defects in the AF, such as vacancies/im purities/disorder. Num erical diagonalization for nite lattices, along with nite-size scaling tested with the pure Hubbard model, allows for exact treatment of defects at the RPA level. This is illustrated with a study of the defect-induced enhancem ent/suppression in transverse spin uctuations for spin vacancies and low-U impurities in two dimensions. W hile the quantum spin uctuation correction to sublattice magnetization is sharply enhanced by spin vacancies, it is strongly suppressed by the low-U im purities, although the uctuation correction is enhanced at the low U sites.

### ACKNOW LEDGM ENTS

Helpfulconversations with D.Vollhardt and M.U lm ke, and support from the Alexander von Humboldt Foundation through a Research Fellow ship at the Universitat Augsburg are gratefully acknow ledged.

- <sup>1</sup> J.D.Reger and A.P.Young, Phys.Rev.B 37, 5978 (1988).
- <sup>2</sup> J.Carlson, Phys. Rev. B 40, 846 (1989).
- <sup>3</sup> A.Singh and Z.Tesanovic, Phys.Rev.B 41, 614 (1990); Phys.Rev.B 41, 11 457 (1990).
- <sup>4</sup> A.Singh, Phys.Rev.B 43, 3617 (1991).
- <sup>5</sup> A.Singh, Report No.cond-m at/9802047, and references therein.
- <sup>6</sup> P.J.H.D enteneer, M.Ulm ke, R.T.Scalettar, and G.T. Zim anyi, Physica A 251, 162 (1998); M.Ulm ke, P.J.H. D enteneer, R.T.Scalettar, and G.T.Zim anyi, Report No.cond-m at/9707068.
- <sup>7</sup> A.Singh, M.Ulm ke, and D.Vollhardt, Phys. Rev. B 58, 8683 (1998).
- <sup>8</sup> B.Keimer, A.Aharony, A.Auerbach, R.J.Birgeneau, A.Cassanho, Y.Endoh, R.W.Erwin, M.A.Kastner, and G.Shirane, Phys. Rev. B 45, 7430 (1992).
- <sup>9</sup> E.Manousakis, Phys. Rev. B 45, 7570 (1992).
- <sup>10</sup> N.Bulut.D.Hone, D.J.Scalapino, and E.Y.Loh, Phys. Rev.Lett. 62, 2192 (1989).
- <sup>11</sup> W . Brenig and A. Kampf, Phys. Rev. B 43, 12 914 (1991).
- <sup>12</sup> C.C.W an, A.B.H arris and D.Kum ar, Phys. Rev.B 48,1036 (1993).
- <sup>13</sup> D.Poilblanc, D.J.Scalapino, and W.Hanke, Phys. Rev. Lett. 72, 884 (1994).
- <sup>14</sup> P. Sen, S. Basu and A. Singh, Phys. Rev. B 50, (RC) 10381 (1994).
- <sup>15</sup> P.Sen and A.Singh, Phys. Rev. B 53, 328 (1996).
- <sup>16</sup> P.W. Anderson, Phys. Rev. 86, 694 (1952).
- <sup>17</sup> T.Oguchi, Phys. Rev. 117, 117 (1960).
- <sup>18</sup> J.R.Schrie er, X.-G.W en, and S.-C.Zhang, Phys.Rev. B 39, 11663 (1989); 41, 4784 (E) (1990).
- <sup>19</sup> H.Yokoyam a and H.Shiba, J.Phys. Soc. Jpn. 56, 3582 (1987).
- <sup>20</sup> J.E.H irsch and S.Tang, Phys. Rev. Lett. 62, 591 (1989).
- <sup>21</sup> H.Hasegawa, J.Phys.Cond.Matter 1, 9325 (1989), and references therein.
- <sup>22</sup> B.Mehlig and P.Fulde, Z.Phys. 94 335, (1994).
- <sup>23</sup> M.A.Tusch, Y.H.Szczech, and D.E.Logan, Phys. Rev. B 53, 5505 (1996).
- <sup>24</sup> C.C.W an and A.B.Harris, J.Appl. Phys. 69, 5191 (1991).
- <sup>25</sup> J. Behre and S. Miyashita, Report No. condmat/9305004.
- <sup>26</sup> P.Sen and A.Singh, Phys. Rev. B 48, 15 792 (1993).