

Gravitational dependence of contact angle hysteresis for a solid defect pinning a liquid-vapor interface

Jørgen Vitting Andersen and Henrik Jeldtoft Jensen,
 Department of Mathematics, Imperial College, Huxley Building,
 180 Queen's Gate, London SW7 2BZ, United Kingdom
 (Last revised July 30, 2021)

We study the case of contact angle hysteresis, when a solid defect is quasi-statically pulled out and pushed into a liquid, in the presence of gravity. We solve the problem analytically in an approximation which, in the case of a truncated parabolic pinning force, becomes exact in the limit of slow variations in the height of the liquid vapour interface. The case of a Gaussian pinning force is solved by a geometrical construction. We show that the extension of the defect, and not the capillary length, is the determining length scale, when the extension of the defect is much smaller than the capillary length.

PACS numbers: 68.10.Cr, 68.45.Gd

The spreading of a liquid on a solid is known to be strongly influenced by chemical inhomogeneities and roughness of the solid surface [1]. Different situations arise for the motion of the co-existence line between a solid, a liquid and a gas phase (called the triple line or the contact line) depending on whether the liquid completely wets the solid surface [2,3] or incompletely wets the solid [3-18]. In the case of incomplete wetting, which we will consider in this letter, the onset of hysteresis for single defect *without* gravity was first solved analytically in [4,5]. Much effort, experimentally [3-10] as well as theoretically [11-19], has since then been done to understand the case with gravity as well as the case where many defects pin the triple line.

Here we study contact angle hysteresis for a single Gaussian defect in the presence of gravity. Expanding the Gaussian pinning force to second order, we derive an analytic expression for the contact angle hysteresis. In particular we find a weak *logarithmic* dependence on gravity when the extension of the defect is small compared to the capillary length. In this limit the hysteresis is mainly determined by the ratio between the liquid-vapor surface energy, and the strength of the pinning potential times the extension of the defect. Generalising to the case where the defect is placed on a solid plate, we show that the hysteresis then has an additional dependence of the capillary length because of the capillary rise along the solid plate.

We use a macroscopic Hamiltonian for the system consisting of a (horizontal) liquid and a solid vertical plate with a fiber of defects. [11] Let the liquid-vapor interface, $h(x, y)$, be chosen along the x - y -direction, with the solid being pulled vertically out of the liquid in the z -direction, see Fig. 1a. Minimizing the Hamiltonian leads to the force balance:

$$\rho g h(x, y) - \gamma_{LG} \nabla^2 h(x, y) (1 + (\vec{\nabla} h(x, y))^2)^{-\frac{3}{2}} =$$

$$A'_p \Delta y \delta(x) \delta(y) + A_p^0 \delta(x) \quad (1)$$

γ_{LG} is the liquid-gas surface energy, A'_p the strength of the pinning potential of the fiber defect and A_p^0 is the strength of the pinning potential of the plate [20]. ρ is the mass density of the liquid, g the gravity constant and Δy the width of the fiber of defects. Solving Eq. (1) in the limit $(\vec{\nabla} h)^2 \ll 1$ gives:

$$h(x, y) = \frac{A'_p \Delta y}{2\pi\gamma_{LG}} K_0\left(\frac{\sqrt{2}\sqrt{x^2 + y^2}}{l_c}\right) + \frac{A_p^0 l_c}{2\sqrt{2}\gamma_{LG}} \exp\left(-\frac{\sqrt{2}x}{l_c}\right) \quad (2)$$

with $l_c = \sqrt{\frac{2\gamma_{LG}}{\rho g}}$ the capillary length and K_0 the zeroth-order modified Bessel function.

We consider first the case without plate-liquid interaction, $A_p^0 \equiv 0$. In this case the problem is rotational symmetric around the axis of the fiber. The force per unit length (for a given width, Δy) needed to lift the liquid the distance $h(0, \Delta y)$ along the fiber is determined by Eq. (2) as,

$$A'_p = \frac{h(0, \Delta y) 2\pi\gamma_{LG}}{\Delta y K_0\left(\frac{\Delta y \sqrt{2}}{l_c}\right)} \quad (3)$$

Dispite the fact that Eq. (3) is obtained for a fiber of width Δy , the equation also describes the case of a defect of width Δy and zero extension in the z -direction. This is because the part of the fiber which is above/below the triple line does not enter in the force balance of the triple line described by $h(x, y)$. The pinning force is in balance with the gravitational force determined by the weight of the liquid meniscus $F_g = \rho g V$. The volume V of the liquid meniscus is given by an integration over Eq. (2) with the assumed A'_p from Eq. (3). One finds

$$F_g = \frac{2\pi\gamma_{LG}}{K_0(\frac{\Delta y\sqrt{2}}{l_c})}h(0, \Delta y) \equiv kh(0, \Delta y) \quad (4)$$

where we introduced the effective elasticity constant k . Assuming the pinning force is Gaussian, with its center z_d above $z = 0$,

$$F_p(z) \equiv A_p\Delta y \exp(-(z - z_d)/R)^2), \quad (5)$$

one can like [4] determine the critical amplitude A_p^c for onset of hysteresis by equating the maximum slope of $F_p(z)$ to the slope of $F_g(z)$:

$$A_p^c = \frac{\sqrt{2e}\pi\gamma_{LG}R}{\Delta y K_0(\frac{\sqrt{2}\Delta y}{l_c})} \quad (6)$$

Experimentally, hysteresis is defined as the difference between advancing and receding work done on the contact line. We define accordingly the hysteresis H by,

$$H = \int_{-\infty}^{+\infty} F_p(z_t(z_d))dz_d + \int_{+\infty}^{-\infty} F_p(z_t(z_d))dz_d \quad (7)$$

where $z_t(z_d)$ describes the dependence of the position of the triple line as a function of the position of the defect z_d . Notice H can be different from 0 since F_p is not necessarily a single valued function of z_d . This is due to discontinuities in the function $z_t(z_d)$ when $A_p > A_p^c$. As depicted in Fig. 1b, $z_t(z_d)$ undergoes a jump from position z_1 to z_2 for decreasing z_d and a jump from z_3 to z_4 for increasing z_d . The positions z_1, z_3 are determined by the condition $dF_p(z)/dz = k$ and the positions z_2, z_4 are determined by the condition $kz = F_p(z)$. The integrals in Eq. (7) can be transformed into integrals over z_t by use of the Jacobian $dz_t/dz_d = (k - dF_p/dz_t)/k$ [22] and we can express the hysteresis in terms of the jump positions z_n , $n = 1, \dots, 4$.

$$H = \sum_{n=1}^4 (-1)^{n+1} \frac{1}{2k} F_p^2(z_n) + \int_{z_3}^{z_2} F_p(z)dz - \int_{z_4}^{z_1} F_p(z)dz. \quad (8)$$

In the case of a Gaussian force Eq. (5), it is easy numerically to find the jump positions z_n by solving the geometric construction sketched in Fig. 1b. The resulting hysteresis calculated from Eq. (8) is shown in Fig. 2 versus $\frac{k}{k^*}$, where $k^* = A_p\sqrt{2}/(R\sqrt{e})$ is the maximal elasticity constant giving hysteresis. The inset of Fig. 2 shows the jump positions z_n . Notice that the hysteresis diverges as $1/k$ when $\frac{k}{k^*} \rightarrow 0$, because $z_3 \rightarrow 0$ while at the same time $|z_1|, |z_2|, |z_4| \rightarrow \infty$.

A closed analytic form for the hysteresis can be obtained if we replace the Gaussian pinning force in Eq. (5) by a truncated parabola

$$F_p(z) = \begin{cases} A_p\Delta y[1 - (\frac{z-z_d}{R})^2] & \text{if } |z - z_d| < R \\ 0 & \text{otherwise} \end{cases} \quad (9)$$

In this case Eq. (8) leads to a hysteresis given by

$$H(\gamma, \rho g, \Delta y, R) = A_p'\Delta y[\frac{1}{2C} - \frac{3R^2C}{4} + \frac{C^2R^3}{2} - \frac{3C^3R^4}{32} + \frac{R^4}{12}(C^2 + 4/R^2 - 4C/R)^{3/2}] \quad (10)$$

where $C \equiv k/(A_p\Delta y)$. The effect of the gravitational field enters through k in C . Since the zero order Bessel function $K_0(x)$ depends logarithmically upon x for small x we conclude that when $\Delta y \ll l_c$ the hysteresis only depends logarithmically upon the acceleration of gravity, i.e., a very weak dependence. In this case the extension of the defect $(\Delta y, R)$ becomes the relevant length scale. Notice that this is in strong contrast to the common belief that the capillary length is the determining length scale in contact angle hysteresis. Contrary, when the defect is spatially *extended* (e.g. in the case of a wall with $A_p^0 \neq 0$), we show below that the hysteresis depends on powers of l_c , i.e. a strong dependence of gravity.

Like the Gaussian case we have plotted the hysteresis for the parabolic force in Fig. 2 versus $\frac{k}{k^*}$. One notices that the two different pinning forces give rise to same the $1/k$ divergence for a weak elastic constant $\frac{k}{k^*} \rightarrow 0$, since in this limit the hysteresis is determined by the jump solution z_3 , which coincide for the two different shapes of pinning force. On the other hand for $\frac{k}{k^*} \rightarrow 1$ all jump solutions z_n become relevant in determining the hysteresis, and the specific form of the pinning force matters.

In order to illustrate our findings for a typical set of experimental values, we have plotted in Fig. 3 the hysteresis versus gravity ρg for different values of defect interaction range R . We have used a γ_{LG} corresponding to water-air, and assumed a contact angle hysteresis of the defect of 20° . We have furthermore assumed a fixed given aspect ratio of the defect given by $R/\Delta y = 0.1$. The curves (e)–(h) illustrate the very weak dependence of hysteresis on gravity when one is not in a parameter regime close to onset of hysteresis ($\rho g \approx 1000g/(cm^2s^2)$ corresponds to the density of water). For comparison note that a change in R by one decade makes a change in H by two decades. On the other hand when $l_c \approx \Delta y$ a pronounced dependence of gravity happens as illustrated by (a)–(d). For a fixed ρg one notices from the curves (b) and (d) (or from Eq. (10)) that H goes through a maximum as a function of R . The same trend happens for the Gaussian pinning force as can be seen from the curves (a) and (c).

Let us finally turn our attention to the general case with $A_p^0 \neq 0$. We can repeat the procedure above. The gravitational restoring force for system of a plate with a fiber is given by

$$F_g = \frac{2\pi\gamma_{LG}}{K_0(\frac{\Delta y\sqrt{2}}{l_c})}h_0(0, \Delta y) - \frac{A_p^0 l_c \pi}{\sqrt{2}K_0(\frac{\Delta y}{\sqrt{2}l_c})} + L_y A_p^0 \quad (11)$$

L_y is the length of the system in the y direction. The last

term on the right hand side of Eq. (11) is the contribution from the solid plate alone, whereas the negative term enters because the gravitational force on the fiber is now changed due to the additional capillary rise of the plate. The hysteresis in the general case with a plate plus fiber can be found analytically in the case of a pinning force given by Eq. (9):

$$H(\gamma, \rho g, \Delta y, R) = A'_p \Delta y \left[\frac{1}{C} \left(\frac{1}{2} - C_1 \right) - CR^2 \left(\frac{3}{4} + \frac{C_1}{4} \right) - \frac{3C^3 R^4}{32} \right] + \frac{R^4}{12} [(C^2 + 4/R^2 + 4C_1/R^2 - 4C/R)^{3/2} - (4C_1/R^2)^{3/2}] \quad (12)$$

where $C_1 \equiv A_p^0 l_c \pi / [\sqrt{2} K_0 (\frac{\Delta y \sqrt{2}}{l_c}) A'_p \Delta y]$. The linear dependence of C_1 on the capillary length l_c leads to a leading dependence on gravity in the form $(\rho g)^{-1/2}$.

Conclusion: We have studied the case of contact angle hysteresis, when a solid defect with a Gaussian pinning force is quasi-statically pulled out and pushed into a liquid, in the presence of gravity. Expanding the Gaussian pinning force to second order and assuming slow variations in the height of the liquid vapour interface, we have derived an analytical expression for the contact angle hysteresis. In strong contrast to the common belief, we have shown that the extension of the defect, and not the capillary length, is the determining length scale, when the extension of the defect is much smaller than the capillary length.

J.V.A. would like to thank Lydéric Bocquet and Elisabeth Charlaix for helpful discussions. J.V.A. wishes to acknowledge support from the European Union Training and Mobility Programme under contract number ERBFMBICT960965.

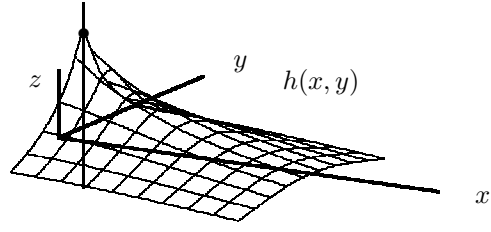


FIG. 1. Fig. 1a

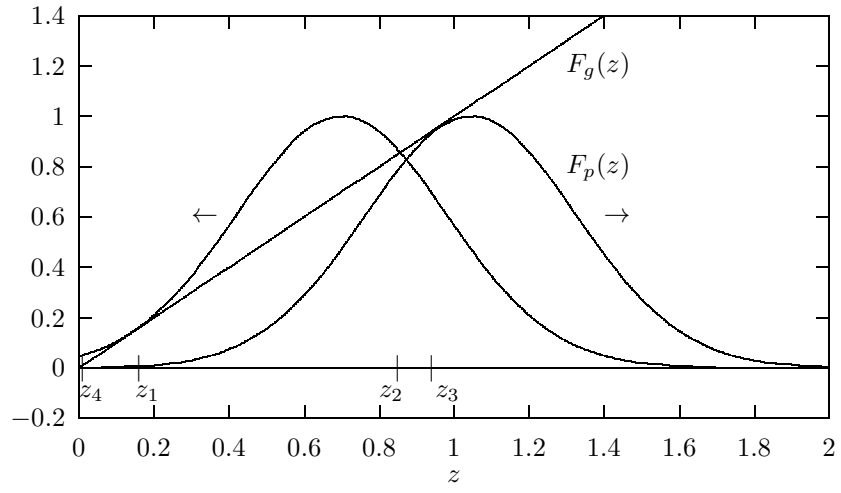


FIG. 1. Fig. 1b. F_p, F_g versus z

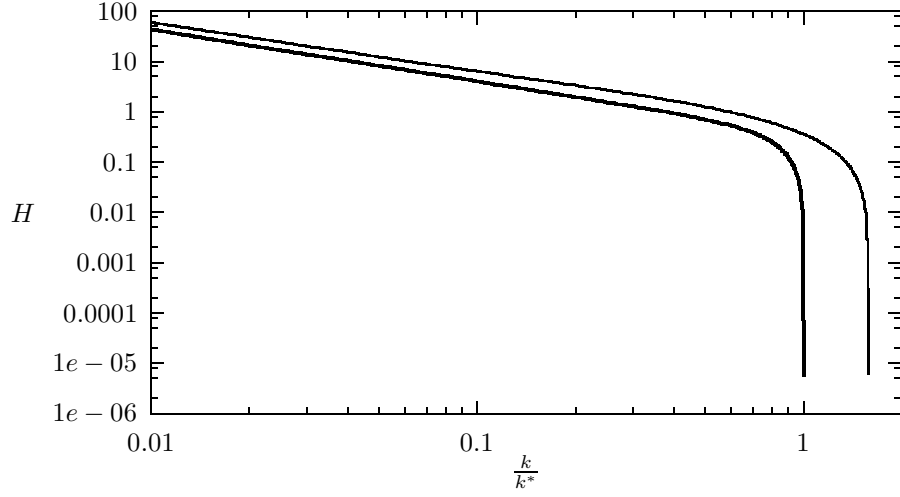


FIG. 2. Hysteresis H versus $\frac{k}{k^*}$ determined for a Gaussian defect force using Eq. (8) (thick solid line) and for a truncated parabolic defect force using Eq. (10) (thin solid line). Inset shows jump positions z_n versus $\frac{k}{k^*}$

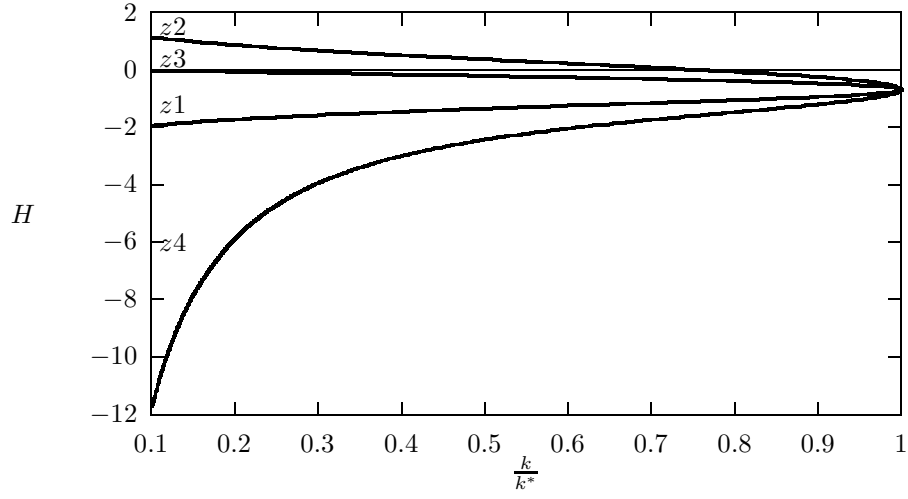


FIG. 2. Inset to Fig. 2

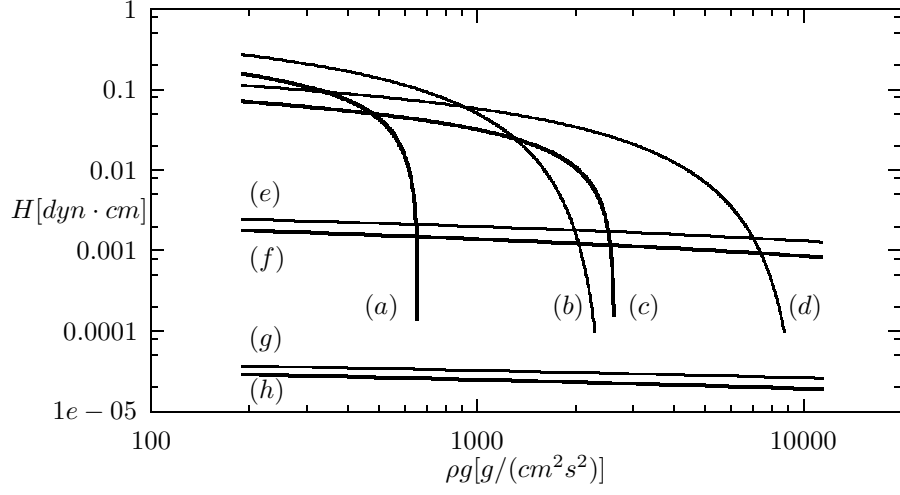


FIG. 3. Hysteresis H versus ρg for different values of interaction range R determined for a Gaussian defect force using Eq. (8) (thick solid lines) and for a truncated parabolic defect force using Eq. (10) (thin solid lines). We have used $\gamma_{LG} = 73 \text{ dyn/cm}$ corresponding to water, and a typical experimental value, 20° , for contact angle hysteresis of the defect, giving $A'_p = 69 \text{ dyn/cm}$. We have used a fixed aspect ratio of the defect $R/\Delta y = 0.1$ (a-b) $R = 0.02 \text{ cm}$, (c-d) $R = 0.01 \text{ cm}$, (e-f) $R = 0.001 \text{ cm}$, (g-h) $R = 0.0001 \text{ cm}$.

-
- [1] P.G. de Gennes, Rev. Mod. Phys. **57**, 827 (1985); L. Leger and J. F. Joanny, Rep. Prog. Phys. **55**, 431 (1992).
 - [2] D. Adelman, J.-F. Joanny and M.O. Robbins, Europhys. Lett. **7**, 731 (1988);
 - [3] F. Heslot, N. Fraysse and A.M. Cazabat, Nature **338**, 640 (1989); O. Venäläinen, T. Ala-Nissila and K. Kaski, Europhys. Lett. **25**, 125 (1994);
 - [4] J.F. Joanny and P.G. de Gennes, J. Chem. Phys. **81**, 552 (1984);
 - [5] E. Raphaël and P.G. de Gennes, J. Chem. Phys. **90**, 7577 (1989);
 - [6] G.-D. Nadkarni and S. Garoff, Europhys. Lett. **20**, 523 (1992).
 - [7] J.A. Marsh and A.M. Cazabat, Phys. Rev. Lett. **71**, 2433 (1993); A.M. Cazabat and F. Heslot, Colloid Sur. **51**, (1990)
 - [8] T. Ondarcuhu and M. Veyssié, Nature **352**, 418 (1991).
 - [9] J. M. di Meglio and D. Quéré, Europhys. Lett. **11**, 163 (1990); J.-M. di Meglio, Europhys. Lett. **17**, 607 (1992).
 - [10] A. Paterson, M. Fermigier, P. Jenffer and L. Limat, Phys. Rev. E **51**, 1291 (1995).
 - [11] J. V. Andersen and Y. Bréchet, Phys. Rev. Lett. **73**, 2087 (1994); J. V. Andersen and Y. Bréchet, Phys. Rev. E. **53**, 5006 (1996); J. V. Andersen, Modern Physics Letters B **10**, 359 (1996).
 - [12] J. Crassous and E. Charlaix, Europhys. Lett. **28**, 415 (1994).
 - [13] M. O. Robbins and J. F. Joanny, Europhys. Lett. **3**, 729 (1987). J.F. Joanny and M. O. Robbins, J. Chem. Phys. **92**, 3206 (1990).
 - [14] L.W. Schwartz and S. Garoff, Langmuir **1**, 219 (1985).
 - [15] D. Ertas and M. Kardar, Phys. Rev. E **47**, R2532 (1994).
 - [16] Y. Pomeau and Vanimendus, J. Colloid Interface Sci. **104**, (1985). Y. Pomeau, J. Phys. Lett. **44**, L585 (1983).
 - [17] P.G. de Gennes, Europhys. Lett. **39**, 407 (1997).
 - [18] D. Landru and Y. Bréchet, preprint (1997).
 - [19] L. Bocquet and H. J. Jensen, J. Phys. I, in press (1997).
 - [20] Experimentally a given strength of pinning potential can be obtained by adjusting the difference in the solid-liquid and solid-gas surface energy, $A_p'(y, z) = \gamma_{SL}(y, z) - \gamma_{SG}(y, z)$. From Young's relation [21] $\gamma_{SL}(y, z) + \gamma_{LG} \cos \theta(y, z) = \gamma_{SG}(y, z)$ the strength of pinning potential is seen to correspond to given macroscopic contact angle $\theta(y, z)$.
 - [21] T. Young, Phil. Trans. R. Soc. London, **95**, 65 (1805).
 - [22] This expression for the Jacobiant follows from the balance between the elastic force and the pinning force.