

Effect of electron correlation on phonons in a strongly-coupled electron-phonon system

Takashi Hotta and Yasutami Takada

Institute for Solid State Physics, University of Tokyo, 7-22-1 Roppongi, Minato-ku, Tokyo 106, Japan
(August 12, 2018)

An asymptotically exact result is obtained for the renormalized phonon energy as a function of the on-site Coulomb repulsion U_{ee} in the half-filled Hubbard-Holstein model in the strong-coupling region at zero temperature. The result is obtained on the basis of the effective Hamiltonian derived in the antiadiabatic region with due attention to the transition from CDW- to SDW-regime with the increase of U_{ee} . Somewhat contrary to naive expectation, the phonon energy is found to shift in the insulating phase and the shift becomes larger in the SDW regime than that in the CDW regime.

PACS numbers: 71.38.+i, 71.10.Fd, 71.28.+d, 63.20.-e

I. INTRODUCTION

For more than two decades, organic materials have attracted special attention due to the interesting features of a complex system in which charge, spin, and phonon degrees of freedom correlate to one another.¹ Similar complex features have emerged recently in the ferromagnetic perovskite compounds $\text{La}_{1-x}\text{A}_x\text{MnO}_3$ where A represents a divalent alkaline-earth element such as Ca or Sr.²⁻⁴ Many people also anticipate that the mechanism of high- T_c superconductivity in the copper oxides cannot be fully understood without a viewpoint to regard these materials as a charge-spin-phonon complex system.⁵⁻⁷

The Hubbard-Holstein (HH) model provides a useful framework to investigate such a complex system. Besides the kinetic-energy term represented by the nearest-neighbor electron hopping integral t , it consists of two interaction parts. One is the term to treat the electron correlation effects through the short-range Coulomb repulsion U_{ee} as in the Hubbard model.⁸ The other is the term to couple an electron with local phonons, leading to the phonon-mediated electron-electron attraction $-U_{ph}$. The model without the U_{ee} term is called the Holstein model which was proposed to consider the motion of a conduction electron coupled with intramolecular vibrations of ions in a molecular crystal.⁹ This Holstein model has a long history of research and in the last several years it has been a subject of intensive studies based mainly on the quantum Monte Carlo (QMC) simulations.¹⁰⁻¹³

In the adiabatic region in which t is much larger than the local-phonon energy ω_0 , the HH model as well as the Holstein model can be studied with use of the traditional Migdal-Eliashberg (ME) theory.^{14,15} In the antiadiabatic region ($t \lesssim \omega_0$), however, a more careful treatment is necessary and numerical approaches such as an exact diagonalization method¹⁶⁻²⁰ and QMC simulations^{21,22} have been employed. These studies have revealed that the HH model can afford interesting phase diagrams representing the competition among charge density wave (CDW), spin density wave (SDW), and superconductivity as we

change the parameters involved in the system, i.e., U_{ee} , U_{ph} , t , ω_0 , and n the electron filling. Crudely speaking, the CDW (SDW) nature manifests itself in the ground state at half filling, if the effective electron-electron interaction U defined by $U \equiv U_{ee} - 2U_{ph}$ is negative (positive).

In this paper, we focus on the renormalized local-phonon energy $\tilde{\omega}_0$ in the HH model in the antiadiabatic region at zero temperature ($T = 0$) and inquire how much change can be seen in $\tilde{\omega}_0$ at the CDW-SDW transition. Note that the shift $\delta\omega_0$ defined by $\delta\omega_0 \equiv \omega_0 - \tilde{\omega}_0$ is directly connected with density fluctuations the amount of which depends sensitively on the nature of the ground state. We shall give an exact result for $\delta\omega_0$ as a function of U_{ee} in the strong-coupling region ($U_{ph} \gg \omega_0$) and discuss its change at the CDW-SDW regime boundary. We consider the half-filling situation at which we presume that the largest shift in $\tilde{\omega}_0$ appears.

The antiadiabatic condition is usually fulfilled in the strong-coupling region due to the small-polaronic band-narrowing effect. This is also emphasized by Alexandrov and Capellmann (AC)^{23,24} who, starting with a comment on the importance of antiadiabatic motion of electrons in a strongly-coupled electron-phonon system, have derived an analytical result for $\delta\omega_0$ presumably at $U = 0$ by using the Green's-function method. The result of AC is obtained at T larger than the critical temperature for the ordered state of CDW or SDW. In such a temperature range, the amount of density fluctuations differs much from that at $T = 0$. Thus we expect to obtain a result for $\delta\omega_0$ which is different from that of AC.

Subtlety exists in the present problem as for the inclusion of an ordering nature of electrons in the Green's-function method. In order to avoid the difficulty originating from this subtlety, we employ an approach based on the effective Hamiltonian H_{eff} derived from the HH model in the antiadiabatic and strong-coupling region at half filling. We observe that H_{eff} for $U < 0$ (the CDW regime) is nothing but an Ising-like pseudospin Hamiltonian with an exchange interaction depending on both $|U|$ and local phonon number. On the other hand, H_{eff}

for $U > 0$ (the SDW regime) can be mapped onto the Heisenberg spin Hamiltonian with the same exchange interaction.

By evaluating $\tilde{\omega}_0$ with use of these H_{eff} 's, we find that $\delta\omega_0$ depends on the sign of U . If we compare them at the same value of $|U|$, $\delta\omega_0$ for $U > 0$ is larger than that for $U < 0$. This result may be understood if we remember the fact that phonons with energy much larger than the characteristic energy of small polarons or bipolarons can react to both spin and charge fluctuations in the electronic system. In the HH model in the strong-coupling region, spin degrees of freedom give larger fluctuations than those of charge.

In Sec. II, we give the Hamiltonian for the HH model and explain an overall feature of $\tilde{\omega}_0$ as we change the parameters in the system in order to specify the quantity to which we pay attention in this paper. In Sec. III, we show various effective Hamiltonians, H_{eff} 's, depending on the nature of the ground state in the antiadiabatic region. In Sec. IV, the phonon energy shift $\delta\omega_0$ is calculated at half filling based on the H_{eff} 's. Finally in Sec. V, we summarize our results and briefly discuss a remaining problem such as the dependence on n . Supplementary discussions are given in Appendices A, B, and C. Throughout this paper, we employ units in which $\hbar = k_B = 1$.

II. HUBBARD-HOLSTEIN MODEL

Consider a system of electrons interacting with one another through the short-range Coulomb repulsion and hopping around in a crystal composed of molecular units, each of which provides an intramolecular high-energy optic phonon coupled to the electrons. Assuming that both the energy of phonon ω_0 and the electron-phonon coupling constant are independent of wave vectors, we can write the Hamiltonian for the N -site system as

$$H = -t \sum_{i,j,\sigma} N_{ij} c_{i\sigma}^\dagger c_{j\sigma} - \mu \sum_i \rho_i + U_{ee} \sum_i n_{i\uparrow} n_{i\downarrow} + \sqrt{\alpha} \omega_0 \sum_i \rho_i (a_i + a_i^\dagger) + \omega_0 \sum_i a_i^\dagger a_i, \quad (2.1)$$

where N_{ij} is defined as unity for a nearest-neighbor-site pair, $\langle i, j \rangle$, and zero otherwise, $c_{i\sigma}$ the operator to annihilate a spin- σ electron at site i , $n_{i\sigma} \equiv c_{i\sigma}^\dagger c_{i\sigma}$, $\rho_i = n_{i\uparrow} + n_{i\downarrow}$, μ the chemical potential, α the nondimensional electron-phonon coupling constant defined through $\alpha \equiv U_{ph}/\omega_0$, and a_i the phonon annihilation operator at site i .

Information about the phonon properties is involved in the phonon Green's function $D(\mathbf{q}, i\omega_\nu)$, defined by

$$D(\mathbf{q}, i\omega_\nu) = - \int_0^{1/T} d\tau e^{i\tau\omega_\nu} \langle T_\tau \phi_{\mathbf{q}}(\tau) \phi_{-\mathbf{q}} \rangle, \quad (2.2)$$

where $\omega_\nu \equiv 2\pi\nu T$ is the boson Matsubara frequency with an integer ν , T_τ is the time ordering operator,

$\phi_{\mathbf{q}} \equiv a_{\mathbf{q}} + a_{-\mathbf{q}}^\dagger$ with $a_{\mathbf{q}} \equiv N^{-1/2} \sum_i e^{i\mathbf{q}\cdot\mathbf{R}_i} a_i$ represents the ion-displacement operator, and $\langle \dots \rangle$ denotes the thermodynamic average. The renormalized phonon energy $\tilde{\omega}_0$ appears as a pole of the retarded form of D , $D^R(\mathbf{q}, \omega)$, in the complex ω plane.

If we employ the Green's-function method for the evaluation of $D(\mathbf{q}, i\omega_\nu)$ in the antiadiabatic ($t \ll \omega_0$) and strong-coupling ($U_{ph} \gg \omega_0$) region, we encounter a really complicated situation because we need to make a proper inclusion of the vertex corrections.²⁵ On the other hand, an exact diagonalization method for the study of a small-size HH system is useful in studying an overall qualitative feature of $\tilde{\omega}_0$ in this region. The size effect is expected to be small due to the infrequent hopping nature of electrons.¹⁷ In Fig. 1, we show a typical result for the excitation energies in the energy region less than $3\omega_0$ as a function of U_{ee} with a fixed value of U_{ph} in a two-site half-filled HH model. We obtain this result by using an exact diagonalization method^{16,20} to calculate the pole positions in $D^R(q, \omega)$ at $q = \pi$ (the antibonding molecular orbital state) with the parameters $t = 0.2\omega_0$ and $U_{ph} = 2\omega_0$.

There are basically two kinds of ion displacements in this region. One is the shift of equilibrium ion position associated with the change in local electron number. The other is the vibration of small amplitude around each equilibrium position. Accordingly, $\tilde{\omega}_0$ has two main branches of modes in Fig. 1(a) except for $U \approx 0$. The former mode of purely electronic origin represented by the dashed curve was discussed by Ranninger²⁶ as a lattice deformation wave driven by charge fluctuation of the system. Thus we denote the mode as "charge". (For comparison, we have also shown the spin-excitation energy by the thin dashed curve in the figure, though it does not give a pole structure in D^R .) The latter mode is an intrinsic phonon mode always appearing at the energy slightly less than ω_0 . We plot this mode by the solid curve and label it as "phonon".

The charge mode has a large spectral weight of the order of 8α in the region of $U < 0$ (the CDW regime) as shown in Fig. 1(b) and this is the mode which evolves from the softened mode in the adiabatic region²⁷ with the increase of U_{ph} at a fixed value of U_{ee} . However, it does not deserve further investigation, because in the CDW regime $\tilde{\omega}_0$ is known to be vanishingly small, i.e., of the order of the exponentially small bipolaron hopping energy and in the SDW regime ($U > 0$) its spectral weight is negligibly small.

The intrinsic phonon mode has the spectral weight of about unity irrespective of U . In the following, we mainly concern ourselves with the amount of the energy shift $\delta\omega_0$ of this mode. Note that this phonon mode couples with the charge mode at $U_{ee} \approx 2U_{ph} + \omega_0$, originating from the coincidence of the bare phonon energy with the charge excitation energy at this value of U_{ee} . We will leave a detailed study of this special situation in the future.

Three comments are in order concerning the results on the small-size HH model. (1) For the special situation of

$U \approx 0$ with not so strong U_{ph} in which a metallic state appears as a consequence of the competition between CDW and SDW,²⁰ the third mode plotted by the dotted curve in Fig. 1 has also a considerable spectral weight. This mode represents the coupling between charge and intrinsic phonon modes. For this reason, we denote this mode as “charge-phonon” in Fig. 1. (2) The Green’s-function approach of AC^{23,24} involves only two-site processes. The lattice effect is included merely through the coordination number z . Thus their result should be consistent with our two-site calculation on $\delta\omega_0$. We find that the parameter dependence, i.e., $\delta\omega_0 \propto zt^2/(\alpha^2\omega_0)$, agrees, but the proportionality constant is different. We also note that according to our rigorous argument in Sec. IV, $\delta\omega_0$ depends on the lattice structure in a more complicated way than merely through z even in the strong-coupling limit. This is especially the case for the SDW ground state. (3) A rather extensive QMC calculation was done by Berger *et al.* on the 4×4 two-dimensional (2D) HH model. Their result on $\tilde{\omega}_0$ as a function of U_{ee} is given in Fig. 8 in Ref. 22 for the half-filled system at $\mathbf{q} = (\pi, \pi)$ and with the values of $U_{ph} = t = \omega_0$ and $T = 0.1\omega_0$.²⁸ It seems that they have detected only the dominant mode in each region, i.e., the charge mode for $U < 0$ and the phonon mode for $U > 0$. With such an interpretation of their QMC result, we find that they have obtained a very similar result to that in Fig. 1. This is encouraging, because the theory for $\tilde{\omega}_0$ in the strong-coupling and antiadiabatic region seems to be applicable even to the medium-coupling, i.e., $U_{ph} \approx \omega_0$, and not very antiadiabatic, i.e., $t \approx \omega_0$, case.

III. EFFECTIVE HAMILTONIAN IN THE ANTIADIABATIC REGION

A. Lang-Firsov transformation

The Lang-Firsov (LF) canonical transformation²⁹ is useful to treat the HH model in the strong-coupling region. It converts H into \bar{H} as

$$\bar{H} = e^P H e^{-P} = \bar{T} + \bar{V}, \quad (3.1)$$

where P is defined as $P = -P^\dagger = \sqrt{\alpha} \sum_i \rho_i (a_i^\dagger - a_i)$, \bar{T} is the inter-site hopping term, described as

$$\bar{T} = -t \sum_{i,j,\sigma} N_{ij} c_{i\sigma}^\dagger c_{j\sigma} X_i^\dagger X_j, \quad (3.2)$$

with $X_i = \exp[\sqrt{\alpha}(a_i - a_i^\dagger)]$, and \bar{V} the on-site term is given by

$$\bar{V} = U \sum_i n_{i\uparrow} n_{i\downarrow} + \omega_0 \sum_i a_i^\dagger a_i - (\mu + U_{ph}) \sum_i \rho_i. \quad (3.3)$$

Note that the on-site instantaneous interaction is changed from U_{ee} into $U = U_{ee} - 2U_{ph}$. Note also that $c_{i\sigma}$

in \bar{H} should be interpreted as an annihilation operator of a “polaron”, i.e., an electron dressed with ion displacements, rather than a bare electron in H . Similarly, a_i in \bar{H} represents an annihilation operator for the quantized ion vibration around $\sqrt{\alpha}\rho_i$ the shifted equilibrium position depending on local electron number. In accordance with this change of a_i , $D(\mathbf{q}, i\omega_\nu)$ in Eq. (2.2) can be decomposed into three parts as

$$D(\mathbf{q}, i\omega_\nu) = D_{ph}(\mathbf{q}, i\omega_\nu) - 2\sqrt{\alpha} D_{cph}(\mathbf{q}, i\omega_\nu) + 4\alpha D_c(\mathbf{q}, i\omega_\nu). \quad (3.4)$$

Here the intrinsic phonon part $D_{ph}(\mathbf{q}, i\omega_\nu)$ is the Fourier transform of $-\langle T_\tau \phi_{\mathbf{q}}(\tau) \phi_{-\mathbf{q}} \rangle_{\bar{H}}$ with the subscript \bar{H} representing that the τ dependence of $\phi_{\mathbf{q}}$ as well as the thermodynamic average should be considered with respect to \bar{H} . The charge part $D_c(\mathbf{q}, i\omega_\nu)$ and the charge-phonon coupling part $D_{cph}(\mathbf{q}, i\omega_\nu)$ are, respectively, obtained by the Fourier transform of $-\langle T_\tau \rho_{\mathbf{q}}(\tau) \rho_{-\mathbf{q}} \rangle_{\bar{H}}$ and $-\langle T_\tau (\phi_{\mathbf{q}}(\tau) \rho_{-\mathbf{q}} + \rho_{\mathbf{q}}(\tau) \phi_{-\mathbf{q}}) \rangle_{\bar{H}}$, where the density operator $\rho_{\mathbf{q}}$ is defined as $\rho_{\mathbf{q}} = N^{-1/2} \sum_i e^{i\mathbf{q} \cdot \mathbf{R}_i} \rho_i$.

In terms of a complete set of energy eigenstates $\{|m\rangle\}$ satisfying $\bar{H}|m\rangle = E_m|m\rangle$, we can give the spectral representation for these quantities. For example, $D_{ph}(\mathbf{q}, i\omega_\nu)$ is expressed as

$$D_{ph}(\mathbf{q}, i\omega_\nu) = \int_0^\infty \frac{2}{\pi} d\Omega \frac{\Omega}{(i\omega_\nu)^2 - \Omega^2} B_{ph}(\mathbf{q}, \Omega), \quad (3.5)$$

where the phonon spectral function B_{ph} is defined as

$$B_{ph}(\mathbf{q}, \Omega) = \pi(1 - e^{-\Omega/T}) \frac{1}{\sum_m e^{-E_m/T}} \sum_{nm} e^{-E_m/T} \times |\langle m | \phi_{\mathbf{q}} | n \rangle|^2 \delta(\Omega - E_n + E_m). \quad (3.6)$$

At $T = 0$, we need to consider only the ground state $|0\rangle$ in the m sum in Eq. (3.6) and $\tilde{\omega}_0$ can be calculated by the difference between E_0 and E_n for excite states, $|n\rangle$ ’s, satisfying $\langle 0 | \phi_{\mathbf{q}} | n \rangle \neq 0$. Thus our problem is reduced to the analysis of energy eigenstates.

B. Energy spectrum structure and second unitary transformation

For a further analysis of the HH model in the antiadiabatic and strong-coupling region, we need to know the characteristic energy structure of the model. The structure can be best explained by starting with the atomic limit, i.e., $t = 0$ so that $\bar{H} = \bar{V}$, and the case of $U > 0$. Irrespective of the electron filling n , the total energy of an energy eigenstate can be specified by a couple of non-negative integers N_{ph} and N_d which represent, respectively, the total numbers of phonons and doubly occupied sites in the state. Of course, a high degree of degeneracy exists for the energy $\omega_0 N_{ph} + U N_d - (\mu + U_{ph}) n N$ due to the many possibilities of choosing sites to place up- or down-spin electrons and those to excite phonons.

However, the ground-state manifold characterized by $(N_{ph}, N_d) = (0, 0)$ is well separated from the first-excited-state manifold by the energy of either ω_0 or U , whichever smaller. With the increase of t , a “band” will be formed to lift the degeneracy to some extent in each manifold, but as long as t is small compared to U or ω_0 , the pair $(N_{ph}, N_d) = (0, 0)$ remains to be a set of good quantum numbers for the ground-state “band”. The same is true for other excited-state manifolds, if there is no accidental degeneracy among different sets of (N_{ph}, N_d) ’s. (The degeneracy may occur if the ratio U/ω_0 is some rational number.) Thus, in general, the present system has a structure for the energy spectrum such as shown schematically in Fig. 2(a).

A similar consideration can be made for the case of $U < 0$. Here the ground-state manifold has the largest number of N_d under the given total electron number nN . Then, if we reinterpret N_d in the above argument as the reduction in the number of doubly-occupied sites from the ground-state manifold and take $|U|$ instead of U , we obtain exactly the same energy spectrum structure as shown in Fig. 2(a).

A special treatment is necessary for the case of $U = 0$, or $|U| \lesssim t$ if we take the “bandwidth” into account. This is one of the cases in which the ratio U/ω_0 is equal to some rational number. Actually, this has a simpler energy spectrum structure than before as illustrated in Fig. 2(b), because N_d is no longer meaningful and N_{ph} is the only good quantum number here.

The energy eigenstates in each manifold can be described by an effective Hamiltonian H_{eff} which can be derived from \bar{H} by eliminating the polaron hopping effects on inter-manifold processes, i.e., the virtual transitions accompanied with the change in the energy $\omega_0 N_{ph} + |U| N_d$. For the ground-state manifold, a considerable number of literature have already been accumulated as to the derivation of H_{eff} for the Hubbard model,^{30–32} the Holstein model,^{13,33} and the HH model.³⁴ Roughly speaking, all these theories make a degenerate perturbation expansion with respect to t up to second or fourth order.

We extend such an approach even to the case of excited-state manifolds. For the purpose, we transform \bar{H} into H_{eff} by introducing some adequate unitary operator e^R . We define the antihermitian operator R perturbatively on the principle that we retain only such terms as to make the energy $\omega_0 N_{ph} + |U| N_d$ invariant among the polaron hopping processes in each order of t .

Following the principle faithfully, we obtain an expansion form of H_{eff} up to second order in t as

$$H_{\text{eff}} = \bar{V} + H_{\text{eff}}^{(1)} + H_{\text{eff}}^{(2)}, \quad (3.7)$$

where $H_{\text{eff}}^{(1)}$ describes the first-order polaron hopping processes and $H_{\text{eff}}^{(2)}$ represents the polaron-polaron interaction part induced by second-order virtual hopping processes. In Fig. 3, all the processes contributing to $H_{\text{eff}}^{(2)}$

are shown schematically. Mathematical details to obtain $H_{\text{eff}}^{(1)}$ and $H_{\text{eff}}^{(2)}$ are given in Appendix A.

C. Spin versus polaron liquid

According to the Holstein’s argument on small polarons,⁹ we readily find that the characteristic energy for $H_{\text{eff}}^{(1)}$, ϵ_1 , is the polaron hopping energy $te^{-\alpha}$. Some analysis is needed to find the energy scale to characterize $H_{\text{eff}}^{(2)}$, ϵ_2 . The matrix elements related to the hopping processes among adjacent three sites [Fig. 3(c)-(e)] are exponentially small in the antiadiabatic and strong-coupling region.³⁴ In addition, the matrix element for the process (b), the bipolaron hopping process between nearest neighbor sites, is also found to vanish exponentially. Thus only the process (a) survives. The estimation of the corresponding matrix element suggests $\epsilon_2 = t^2/U_{ph}$.³⁵

Comparison of ϵ_1 with ϵ_2 implies two situations: One is the case of $\epsilon_1 \ll \epsilon_2$, or equivalently $(U_{ph}/\omega_0)e^{-(U_{ph}/\omega_0)} \ll (t/\omega_0)$, in which we can neglect $H_{\text{eff}}^{(1)}$ and need to treat only $H_{\text{eff}}^{(2)}$, leading to some spin-model Hamiltonian for H_{eff} . Thus we call this case “the spin region”. The other is the case of $\epsilon_1 \gtrsim \epsilon_2$ in which $H_{\text{eff}}^{(1)}$ contributes much to the properties of the system. We call the latter situation “the polaron-liquid region”.

Although the condition to reach the polaron-liquid region is compatible with the condition of antiadiabaticity and strong coupling $[(t/\omega_0) \ll 1 \ll (U_{ph}/\omega_0)]$, the spin region is realized eventually for extremely large values of $\alpha = U_{ph}/\omega_0$. Thus we mainly consider the spin region in relation to the phonon properties in this paper. However, the polaron-liquid region, especially its ground state, is quite intriguing in connection with superconductivity. Therefore we also give a concrete form of H_{eff} for the polaron-liquid ground-state manifold in Appendix B in order to provide a theoretical basis for a future study of superconductivity.

D. Spin Hamiltonian

We now provide a convenient form of H_{eff} to determine $\tilde{\omega}_0$ for the intrinsic phonon mode in the spin regime. Note that $\tilde{\omega}_0$ is given through the evaluation of $B_{ph}(\mathbf{q}, \Omega)$ in Eq. (3.6). The evaluation can be done using H_{eff} for the manifolds labeled by $N_{ph} = 0, 1, 2, \dots$ and $N_d = 0$. Thus, although no restriction is imposed on N_{ph} , we confine ourselves to the manifolds specified by $N_d = 0$. As for n , we consider only the half-filling case for simplicity. Since a concrete form for $H_{\text{eff}; N_{ph}}$, the effective Hamiltonian for the manifold labeled by $(N_{ph}, N_d = 0)$ depends critically on the nature of the ground-state manifold, we need to treat the three cases, i.e., $U > 0$, $U < 0$, and $U = 0$, separately. In the following, we give our final

result for $H_{\text{eff};N_{ph}}$ in each case. Some tips for deriving it are explained in Appendix A.

Let us start with the case of $U > 0$ (the SDW region), in which each site is occupied by one electron in the manifolds with $N_d = 0$. Suppressing the chemical-potential term, we obtain

$$\begin{aligned} H_{\text{eff};N_{ph}} &= N_{ph}\omega_0 + \sum_{\langle i,j \rangle} h(i,j : \text{SDW}) \\ &\times 2t^2 e^{-2\alpha} \sum_{p,q} \sum_L \frac{(-2\alpha)^p}{p!(p+L)!} \frac{(-2\alpha)^q}{q!(q+L)!} \\ &\times \frac{(2\alpha)^L}{|U| + L\omega_0} (a_{ij}^\dagger)^p (a_{ij})^{p+L} (a_{ij}^\dagger)^{q+L} (a_{ij})^q, \end{aligned} \quad (3.8)$$

where the symbol $\sum_{p,q}$ indicates the sum over nonnegative integers p and q under the condition of $0 \leq p+q \leq N_{ph}$ for a given number of N_{ph} and another symbol \sum_L specifies the sum over integer L from $-\min(p,q)$ to infinity provided that the term $L = -|U|/\omega_0$ should be skipped, if $|U|/\omega_0$ is an integer. The spin operator $h(i,j : \text{SDW})$ is defined as

$$h(i,j : \text{SDW}) = 2(\mathbf{S}_i \cdot \mathbf{S}_j - \rho_i \rho_j / 4), \quad (3.9)$$

with $\mathbf{S}_i \cdot \mathbf{S}_j = S_i^z S_j^z + (S_i^+ S_j^- + S_i^- S_j^+)/2$, where $S_i^z = (n_{i\uparrow} - n_{i\downarrow})/2$, $S_i^+ = c_{i\uparrow}^\dagger c_{i\downarrow}$, and $S_i^- = c_{i\downarrow}^\dagger c_{i\uparrow}$. Although the presence of phonons brings about some modification, it seems to be quite natural to obtain the Heisenberg-like spin Hamiltonian in this SDW region in which the electron spin resides at each site.

Difference appears in the case of $U < 0$ (the CDW region), in which the ground-state manifold has the largest number of doubly-occupied. In this case, we obtain $H_{\text{eff};N_{ph}}$ in the form of Eq. (3.8) with the replacement of the spin operator $h(i,j : \text{SDW})$ by $h(i,j : \text{CDW})$, defined by

$$h(i,j : \text{CDW}) = 2(\eta_i^z \eta_j^z - 1/4), \quad (3.10)$$

where $\eta_i^z = (\rho_i - 1)/2$ is the z -component of pseudospin operators.³⁶ Note that the pseudospin transverse components corresponding to the bipolaron hopping process [the process (b) in Fig. 3] vanish because of the immobile nature of bipolarons.

At $U = 0$, $H_{\text{eff};N_{ph}}$ is also obtained in the form of Eq. (3.8), but $h(i,j : \text{SDW})$ should be replaced with $h(i,j : U = 0)$, defined by

$$\begin{aligned} h(i,j : U = 0) &= h(i,j : \text{SDW}) + 2h(i,j : \text{CDW}) \\ &+ (\rho_i + \rho_j)/2 \\ &= 2(\mathbf{S}_i \cdot \mathbf{S}_j + \rho_i \rho_j / 4) - (\rho_i + \rho_j)/2. \end{aligned} \quad (3.11)$$

This expression visualizes perfect symmetry of the system with $U = 0$ between spin and charge fluctuations. This result at $N_{ph} = 0$ was derived in Ref. 34.

With these U -dependent spin operators $h(i,j : U)$, $H_{\text{eff};0}$ the Hamiltonian to describe the ground-state manifold is reduced further as

$$H_{\text{eff};0} = J_0 \sum_{\langle i,j \rangle} h(i,j : U), \quad (3.12)$$

where J_0 is defined as

$$J_0(U_{ee}, U_{ph}) = 2t^2 e^{-2\alpha} \sum_{\ell=0}^{\infty} \frac{(2\alpha)^\ell}{\ell!} \frac{1}{|U| + \ell\omega_0}, \quad (3.13)$$

for $U \neq 0$. At $U = 0$, the ℓ sum starts with $\ell = 1$. For large $\alpha = U_{ph}/\omega_0$, we can evaluate the ℓ sum easily and obtain

$$J_0(U_{ee}, U_{ph}) = \frac{2t^2}{|U_{ee} - 2U_{ph}| + 2U_{ph}}. \quad (3.14)$$

For $U > 0$ or $U_{ee} > 2U_{ph}$, this is reduced to $2t^2/U_{ee}$, the Anderson's super-exchange interaction in the Hubbard model.³⁰

IV. PHONON ENERGY SHIFT

A. Ground state

With reference to the conventional theories on the spin Hamiltonians, we readily know the ground state $|0\rangle$ of $H_{\text{eff};0}$. For $U > 0$, the antiferromagnetic (AF) state in the Heisenberg model appears as the ground state with E_0 the ground-state energy depending on the lattice structure. In general, E_0 per site is given as

$$E_0/N = -zJ_0S(S + \delta) - zJ_0/4, \quad (4.1)$$

where $S (= 1/2)$ is the spin magnitude and δ represents the amount of spin fluctuations in the AF state. In the two-site case with $z = 1$, δ is equal to unity. Another exact result is known for the one-dimensional (1D) chain with $z = 2$, in which δ is equal to $2\ln 2 - 1 = 0.386$.³⁷ For higher dimensions, E_0 is not known exactly, but the spin-wave theory provides reliable estimates for δ .^{38,39} For 2D square [$z = 4$], simple cubic [$z = 6$], and body-centered cubic (bcc) [$z = 8$] lattices, the values of δ have been estimated as 0.158, 0.097, and 0.073, respectively.

For $U < 0$, the "AF" state also appears as the ground state, but "spin" fluctuations are absent due to the Ising nature. Thus we obtain E_0 in the form of Eq. (4.1) with $\delta = 0$ irrespective of the lattice structure. Physically, the present "AF" state represents the bipolaron-ordered bipartite lattice (the CDW state) and the absence of "spin" fluctuations reflects immobility of the bipolarons.

At $U = 0$, we should consider the competition of these two states. Although the energy difference is small, it turns out that the Heisenberg-type AF state appears as the ground state with the same amount of spin fluctuations as that for $U > 0$. This is because the transverse spin components in the effective Hamiltonian for $U = 0$ are just equal to those for $U > 0$. Thus E_0 is given in the form of Eq. (4.1) with J_0 at $U_{ee} = 2U_{ph}$ in Eq. (3.13) and the same δ depending on the lattice structure.

B. One-phonon excited states: Numerical study

The effective Hamiltonian for the manifold specified by $N_{ph} = 1$ and $N_d = 0$ is given by

$$H_{\text{eff:1}} = \omega_0 + \sum_{\langle i,j \rangle} h(i,j : U) \times [J_0 + J_1(a_i^\dagger - a_j^\dagger)(a_i - a_j)/2], \quad (4.2)$$

with J_1 , defined as

$$J_1(U_{ee}, U_{ph}) = 2t^2 e^{-2\alpha} \left\{ \frac{2\alpha}{|U| - \omega_0} + \sum_{\ell=0}^{\infty} \frac{(2\alpha)^\ell}{\ell!} \times \left[\frac{(2\alpha - \ell - 1)^2}{\ell + 1} - 1 \right] \frac{1}{|U| + \ell\omega_0} \right\}, \quad (4.3)$$

for $U \neq 0$. At $U = 0$, J_1 should be evaluated with the ℓ sum starting with $\ell = 1$ instead of $\ell = 0$. In the strong-coupling limit, J_1 is reduced to

$$J_1(U_{ee}, U_{ph}) = \frac{t^2}{\alpha U_{ph}} \left(\frac{2U_{ph}}{|U_{ee} - 2U_{ph}| + 2U_{ph}} \right)^3. \quad (4.4)$$

Comparison between Eqs. (3.14) and (4.4) indicates that J_1/J_0 is small, i.e., of the order of $1/\alpha$.

Now we investigate the intrinsic phonon mode which appears as a peak in the spectral function $B_{ph}(\mathbf{q}, \Omega)$ in Eq. (3.6). The one-phonon excited state $|n\rangle$ giving rise to the peak should not only be an eigenstate of $H_{\text{eff:1}}$ but also satisfy the property of

$$\langle 0 | e^{R\phi_{\mathbf{q}}} e^{-R} | n \rangle \approx 1. \quad (4.5)$$

In pursuit of such an eigenstate, we have examined all the eigenstates of $H_{\text{eff:1}}$ for small-size 1D chains with the periodic boundary condition by the exact diagonalization method. This examination clarifies that there exists one eigenstate $|n(q)\rangle$ satisfying Eq. (4.5) for each q . (Other eigenstates give spectral amplitudes of the order of at most t^2 .) Using the corresponding energy eigenvalue $E_n(q)$, the energy shift for the intrinsic phonon is given by $\delta\omega_0(q) = \omega_0 + E_0 - E_n(q)$.

In Fig. 4, an example of the calculated results for $\delta\omega_0(q)$ in units of J_0 is given for the 1D chain up to ten sites. We observe some characteristic features for $\delta\omega_0(q)$ from this calculation: (1) For $U < 0$, the size dependence for $\delta\omega_0(q)$ is negligible, suggesting that this quantity is determined only by the processes between nearest-neighbor sites. (2) For $U \geq 0$, the size dependence is appreciable, indicating the importance of the longer-range fluctuation effects. (3) The SDW regime ($U \geq 0$) has a larger $\delta\omega_0(q)$ than the CDW regime ($U < 0$) for any value of q , implying that the former provides larger density fluctuations than the latter. A physical interpretation of this result is the following: The amount of spin fluctuations is larger than that of charge fluctuations

in the strong-coupling region. Now, for the high-energy phonons, even spin fluctuations can be detected as a kind of density fluctuations of electrons. Thus the SDW phase gives larger $\delta\omega_0(q)$'s than the CDW phase. (4) Irrespective of the sign of U , the function form of $\delta\omega_0(q)$ is seen to be $1 - \cos q$.

C. Asymptotically exact expression

A closer examination of the above numerical study of $H_{\text{eff:1}}$ reveals that we can write $|n(\mathbf{q})\rangle$ as

$$|n(\mathbf{q})\rangle = a_{\mathbf{q}}^\dagger |0\rangle, \quad (4.6)$$

with $|0\rangle$ the ground state of $H_{\text{eff:0}}$. Although this is an approximation to the true eigenstate of $H_{\text{eff:1}}$ for a finite value of α , this expression becomes exact in the strong-coupling limit, because J_1 becomes very small compared to J_0 .

With use of Eq. (4.6), $E_n(\mathbf{q})$ is obtained as

$$E_n(\mathbf{q}) = \omega_0 + E_0 - \delta\omega_0(\mathbf{q}), \quad (4.7)$$

where $\delta\omega_0(\mathbf{q})$ the phonon energy shift is given by

$$\delta\omega_0(\mathbf{q}) = -J_1 \frac{E_0}{N J_0} \frac{1}{z} \sum_{\mathbf{a}} (1 - \cos \mathbf{q} \cdot \mathbf{a}), \quad (4.8)$$

with \mathbf{a} a vector connecting nearest neighbor sites.

Using Eqs. (4.1) and (4.4), we can rewrite Eq. (4.8) further as

$$\frac{\delta\omega_0(\mathbf{q})}{\omega_0} = \frac{1 + \delta}{2} \left(\frac{t}{U_{ph}} \right)^2 \left(\frac{2U_{ph}}{|U_{ee} - 2U_{ph}| + 2U_{ph}} \right)^3 \times \sum_{\mathbf{a}} (1 - \cos \mathbf{q} \cdot \mathbf{a}). \quad (4.9)$$

This is our final result and it becomes exact in the strong-coupling limit. As explained in Sec. IV A, δ , a key quantity in this expression, depends on the nature of the ground state as well as the lattice structure. Specifically, it provides the jump in $\delta\omega_0(\mathbf{q})$ at the CDW-SDW phase transition with the increase of U_{ee} . Note that this analytic result agrees quantitatively well with the numerical estimate for $\delta\omega_0(\pi)$ in a two-site system in Sec. II. We also note that $\delta\omega_0(\mathbf{q})$ decreases monotonically with the increase of $|U_{ee} - 2U_{ph}|$. The quantity $|U_{ee} - 2U_{ph}|$ represents the charge excitation gap in the atomic limit⁴⁰ and its increase suppresses the density fluctuations, leading to the decrease of $\delta\omega_0(\mathbf{q})$.

V. CONCLUSION AND DISCUSSION

In summary, we have obtained an asymptotically exact expression for the renormalized energy of optic phonons, $\tilde{\omega}_0(\mathbf{q})$, in the strong-coupling and antiadiabatic limit of the HH model by using the unitary transformation techniques to derive H_{eff} . A jump structure in $\tilde{\omega}_0(\mathbf{q})$ is found at the CDW-SDW regime boundary with a larger phonon energy shift in the SDW region.

We have considered the insulating phase at $T = 0$, but a little different result will be obtained if T is low but larger than the bandwidth of the ground-state manifold, i.e., J_0 . We treat the case in Appendix C.

Our calculation has been done for the half-filled band. If the exchange interactions, J_0 and J_1 in Eqs. (3.12) and (4.2), are independent of the electron filling n as is the case for $U = 0$, a similar calculations can be done rather easily for $\delta\omega_0(\mathbf{q})$ off the half-filling and we may be able to obtain the n dependence such as $\delta\omega_0(\mathbf{q}) \propto n(2 - n)$ as suggested in AC. However, in general, these exchange interactions depend on n , or more specifically the structure of the state realized with these exchange interactions. This provides a highly complicated self-consistent problem which we have no idea to solve at present.

ACKNOWLEDGMENTS

We are grateful to T. Higuchi for useful discussions at the early stage of this research. We also thank the Supercomputer Center, Institute for Solid State Physics, University of Tokyo for the facilities and the use of the FACOM VPP500. One of the authors (TH) has been supported by the Grand-in-Aid for Encouragement of Young Scientists from the Ministry of Education, Science, Sports, and Culture (ESSC) of Japan. Another (YT) is partly supported by the Grand-in-Aid for Scientific Research on Priority Areas, "Research on Molecular Conductors" as well as for Scientific Research (C) under the contract No. 08640447 from the Ministry of ESSC of Japan. YT also acknowledges the support for the study of organic conductors from the Mitsubishi Foundation.

APPENDIX A: DERIVATION OF THE EFFECTIVE HAMILTONIAN

This Appendix presents mathematical details to obtain the effective Hamiltonian H_{eff} from \bar{H} in Eq. (3.1). We transform \bar{H} unitarily as $H_{\text{eff}} = e^R \bar{H} e^{-R}$, where R is the antihermitian operator, determined perturbatively using the guiding principle that we select only such terms as to make $\omega_0 N_{ph} + |U|N_d$ invariant among the polaron hopping processes in each order in t .

Before we consider e^R in detail, let us decompose \bar{T} the hopping part of \bar{H} into two parts as

$$\bar{T} = T' + T'', \quad (\text{A1})$$

where T' makes $\omega_0 N_{ph} + |U|N_d$ invariant, while T'' variant. In order to obtain more concrete expressions for T' and T'' , consider the polaron hopping part between i and j sites, $\sum_{\sigma} c_{i\sigma}^{\dagger} c_{j\sigma}$, in Eq. (3.2) first. In line with Ref. 32, we separate the part into three components as

$$\sum_{\sigma} c_{i\sigma}^{\dagger} c_{j\sigma} = T_0(i, j) + T_1(i, j) + T_{-1}(i, j). \quad (\text{A2})$$

Here T_0 represents the processes to make N_d invariant, given by

$$T_0(i, j) = \sum_{\sigma} (n_{i-\sigma} c_{i\sigma}^{\dagger} c_{j\sigma} n_{j-\sigma} + h_{i-\sigma} c_{i\sigma}^{\dagger} c_{j\sigma} h_{j-\sigma}), \quad (\text{A3})$$

with $h_{i\sigma} \equiv 1 - n_{i\sigma}$. On the other hand, $T_1(i, j)$ and $T_{-1}(i, j)$ are, respectively, given by

$$T_1(i, j) = \sum_{\sigma} n_{i-\sigma} c_{i\sigma}^{\dagger} c_{j\sigma} h_{j-\sigma}, \quad (\text{A4})$$

and

$$T_{-1}(i, j) = \sum_{\sigma} h_{i-\sigma} c_{i\sigma}^{\dagger} c_{j\sigma} n_{j-\sigma}. \quad (\text{A5})$$

The former (latter) describes the process which increases (decreases) N_d by unity.

Now we decompose the phonon part, $X_i^{\dagger} X_j$, in a similar way, but care should be taken as for the condition to make the energy $\omega_0 N_{ph} + |U|N_d$ invariant. Since the polaron hopping process is associated with the energy change by mU with $m = 0$ or ± 1 , we need to separate $X_i^{\dagger} X_j$ into the component $\Phi_k(i, j)$ making the change in phonon number by $k = -mU/\omega_0$ and the remainder $\bar{\Phi}_k(i, j)$:

$$X_i^{\dagger} X_j = \Phi_k(i, j) + \bar{\Phi}_k(i, j). \quad (\text{A6})$$

Instead of $\Phi_k(i, j)$, we give the definition for $\bar{\Phi}_k$ explicitly as

$$\begin{aligned} \bar{\Phi}_k(i, j) = e^{-\alpha} \sum_{\ell_1, \ell_2}^{(k)} \frac{(\sqrt{2\alpha})^{\ell_1} (-\sqrt{2\alpha})^{\ell_2}}{\ell_1! \ell_2!} \\ \times (a_{ij}^{\dagger})^{\ell_1} (a_{ij})^{\ell_2}, \end{aligned} \quad (\text{A7})$$

where $a_{ij} \equiv (a_i - a_j)/\sqrt{2}$ and $\sum_{\ell_1, \ell_2}^{(k)}$ denotes the sum over $\ell_1 (\geq 0)$ and $\ell_2 (\geq 0)$ except for $\ell_1 - \ell_2 = k$. Note that for noninteger $k = \pm U/\omega_0$, $\bar{\Phi}_k(i, j)$ is nothing but $X_i^{\dagger} X_j$ itself.

Combining Eqs. (A2) and (A6), we obtain T' and T'' as

$$T' = \sum_{m=\pm 1, 0} T'_m, \quad T'' = \sum_{m=\pm 1, 0} T''_m, \quad (\text{A8})$$

where T'_m and T''_m are, respectively, given by

$$T'_m = -t \sum_{i,j} N_{ij} T_m(i,j) \Phi_{-mU/\omega_0}(i,j), \quad (\text{A9})$$

and

$$T''_m = -t \sum_{i,j} N_{ij} T_m(i,j) \bar{\Phi}_{-mU/\omega_0}(i,j). \quad (\text{A10})$$

If U/ω_0 is not an integer, both T'_1 and T'_{-1} vanish.

We now perform a canonical transformation of \bar{H} with the unitary operator e^R as $H_{\text{eff}} = e^R \bar{H} e^{-R}$ and we rewrite H_{eff} in powers of R as

$$H_{\text{eff}} = \bar{H} + [R, \bar{H}] + \frac{1}{2!} [R, [R, \bar{H}]] + \dots, \quad (\text{A11})$$

where $[A, B] \equiv AB - BA$. We expand H_{eff} and R in powers of t as

$$H_{\text{eff}} = \sum_{j=0}^{\infty} H_{\text{eff}}^{(j)} \quad \text{and} \quad R = \sum_{j=1}^{\infty} R^{(j)}. \quad (\text{A12})$$

Note that $H_{\text{eff}}^{(0)} = \bar{V}$.

In first order, if we determine $R^{(1)}$ to satisfy

$$[\bar{V}, R^{(1)}] = T'', \quad (\text{A13})$$

$H_{\text{eff}}^{(1)}$ is simply given by

$$H_{\text{eff}}^{(1)} = T'. \quad (\text{A14})$$

The solution to Eq. (A13) is written as

$$R^{(1)} = R_0^{(1)} + R_1^{(1)} + R_{-1}^{(1)}, \quad (\text{A15})$$

with $R_m^{(1)}$, expressed as

$$R_m^{(1)} = -t \sum_{i,j} N_{ij} T_m(i,j) \phi_m(i,j), \quad (\text{A16})$$

where the operator $\phi_m(i,j)$ is defined through the equation of

$$\begin{aligned} mU \phi_m(i,j) + \omega_0 [a_i^\dagger a_i + a_j^\dagger a_j, \phi_m(i,j)] \\ = \bar{\Phi}_{-mU/\omega_0}(i,j). \end{aligned} \quad (\text{A17})$$

We find an explicit solution to this equation in the following way:

$$\begin{aligned} \phi_m(i,j) = e^{-\alpha} \sum_{\ell_1, \ell_2} \frac{(-mU/\omega_0)^{\ell_1} (-\sqrt{2\alpha})^{\ell_2}}{\ell_1! \ell_2!} \\ \times \frac{1}{mU + \omega_0(\ell_1 - \ell_2)} (a_{ij}^\dagger)^{\ell_1} (a_{ij})^{\ell_2}. \end{aligned} \quad (\text{A18})$$

The obtained $R^{(1)}$ is antihermitian, i.e., $R^{(1)} = -R^{(1)\dagger}$.

In second order, using Eq. (A13), we can write

$$H_{\text{eff}}^{(2)} = [R^{(1)}, T'] + [R^{(1)}, T'']/2 + [R^{(2)}, \bar{V}]. \quad (\text{A19})$$

By determining $R^{(2)}$ so as to eliminate the terms associated with the change in $\omega_0 N_{ph} + |U| N_d$, namely, choosing $R^{(2)}$ satisfying

$$[\bar{V}, R^{(2)}] = [R^{(1)}, T'] + [R^{(1)}, T'']/2, \quad (\text{A20})$$

we can reduce $H_{\text{eff}}^{(2)}$ into the following form:

$$H_{\text{eff}}^{(2)} = [R^{(1)}, T'']'/2, \quad (\text{A21})$$

where the symbols prime and double prime on the square brackets in Eqs. (A20) and (A21) indicate that we should include only the processes making the energy $\omega_0 N_{ph} + |U| N_d$ invariant and variant, respectively.

From these compact expressions for $H_{\text{eff}}^{(1)}$ and $H_{\text{eff}}^{(2)}$, the forms more convenient for actual calculations can be derived. Especially in the spin region, we obtain H_{eff} 's as given in Sec. III D. The process to reach these H_{eff} 's are straightforward, but a care should be taken in the reduction of $H_{\text{eff}}^{(2)}$: In general, to the process (a) in Fig. 3, three terms out of the expression $[R^{(1)}, T'']/2$, i.e., $[R_0^{(1)}, T_0'']'$, $(R_{-1}^{(1)} T_1'' - T_{-1}'' R_1^{(1)})'$, and $(R_1^{(1)} T_{-1}'' - T_1'' R_{-1}^{(1)})'$ contribute. However, in the case of $U > 0$, only the second term $(R_{-1}^{(1)} T_1'' - T_{-1}'' R_1^{(1)})'$ counts due to the fact that each site is occupied by at most one electron in the manifolds with $N_d = 0$ in the SDW regime. On the other hand, in the case of $U < 0$, the ground-state manifold has the largest number of doubly-occupied sites and the condition of “ $N_d = 0$ ” in this case means that this continues to be the case for the excited-state manifolds under consideration. Thus instead of the second, the third term $(R_1^{(1)} T_{-1}'' - T_1'' R_{-1}^{(1)})'$ contributes to the process (a). At $U = 0$, no correlation works between electrons with different spins and all the three terms, $[R_0^{(1)}, T_0'']'$, $(R_{-1}^{(1)} T_1'' - T_{-1}'' R_1^{(1)})'$, and $(R_1^{(1)} T_{-1}'' - T_1'' R_{-1}^{(1)})'$, contribute.

APPENDIX B: POLARON-LIQUID HAMILTONIAN

As mentioned in Sec. III C, we can think of the region in the intermediate strength of α in which the polaron kinetic term $H_{\text{eff}}^{(1)}$ cannot be neglected in comparison with $H_{\text{eff}}^{(2)}$. In particular, we already know from the exact-diagonalization study on the small-size HH model²⁰ as well as the perturbation-theoretic study on the infinite-dimensional HH model⁴¹ that “the metallic state” appears at $|U| \approx 0$, i.e., the transition region from CDW to SDW. The state is very interesting from various points of view including superconductivity in the alkali-metal-doped fullerenes.⁴² Thus in this Appendix, we give H_{eff} for the ground-state manifold pertinent to the investigation of this polaron-liquid state.

At $U = 0$, the second-order part of H_{eff} has already been given in Sec. III D. For the ground-state manifold

with $N_{ph} = 0$, the exchange interaction J_0 can be provided in a more compact fashion than in Eq. (3.8) as

$$J_0 = \frac{2t^2 e^{-2\alpha}}{\omega_0} \sum_{\ell=1}^{\infty} \frac{(2\alpha)^\ell}{\ell \times \ell!}. \quad (\text{B1})$$

As for the first-order part, we should include all the hopping terms, T'_0 , T'_1 , and T'_{-1} , given in Eq. (A9), because double occupancy is permitted at every site due to the vanishment of a charge-excitation energy. The sum of these three terms recovers the free polaron hopping term with the transfer integral $te^{-\alpha}$.

When $|U|$ is not exactly zero but small, i.e., at most of the order of t , we should add the on-site interaction term \bar{V} in Eq. (3.3) as it is to H_{eff} as an additional perturbation, because the correction to the operator $n_{i\uparrow}n_{i\downarrow}$ due to the unitary transformation of e^R is at most of the order of t^2 in the ground-state manifold. Combining all these terms, we obtain H_{eff} as

$$H_{\text{eff}} = -te^{-\alpha} \sum_{\langle i,j \rangle, \sigma} (c_{i\sigma}^\dagger c_{j\sigma} + \text{h.c.}) + U \sum_i n_{i\uparrow} n_{i\downarrow} + 2J_0 \sum_{\langle i,j \rangle} (\mathbf{S}_i \cdot \mathbf{S}_j + \frac{1}{4} \rho_i \rho_j). \quad (\text{B2})$$

Note that this expression is valid even for n off the half-filling, because J_0 is determined only through the phonon effect which is independent of n . We also note that the nearest-neighbor Coulomb interaction term with the strength V at most of the order of t , if any in the original model Hamiltonian, can also be added to this Hamiltonian as it is.

We shortly comment on the interesting case in which U/ω_0 happens to be equal to some nonzero integer, say, unity. In this situation, one phonon-excited and charge-excited states are degenerate. Thus, in constructing H_{eff} to describe the first-excited manifold, we should take account of all the one-polaron hopping terms, T'_m with $m = 0$ and ± 1 , corresponding to the polaron hopping accompanied with creation or annihilation of local phonons. Then we can expect a polaron-mobile excited state in the system of an insulating ground state.

APPENDIX C: FINITE-TEMPERATURE GREEN'S-FUNCTION APPROACH

In this Appendix, we consider the temperature range of $J_0 \lesssim T \ll \omega_0$ and apply the Green's-function method to the original Hamiltonian, Eq. (2.1). In this temperature range, the electronic long-range order originating from the exchange interaction J_0 is destroyed by thermal fluctuations. The incoherent nearest-neighbor electron-hopping processes can be treated perturbatively with respect to t from the atomic $t = 0$ limit.

From the diagrammatic consideration, the phonon Green's function in Eq. (2.2) is rewritten as

$$D(\mathbf{q}, i\omega_\nu) = \frac{2\omega_0}{(i\omega_\nu)^2 - \omega_0^2 \left[1 - \frac{2\alpha\omega_0 \Pi(\mathbf{q}, i\omega_\nu)}{1 + (U_{ee}/2) \Pi(\mathbf{q}, i\omega_\nu)} \right]}, \quad (\text{C1})$$

where Π is the proper polarization function. Since the renormalized phonon energy $\tilde{\omega}_0$ is determined by the pole of $D^R(\mathbf{q}, \omega)$, $\tilde{\omega}_0$ is given by the self-consistent solution of

$$\tilde{\omega}_0^2 = \omega_0^2 \left[1 - \frac{2\alpha\omega_0 \Pi^R(\mathbf{q}, \tilde{\omega}_0)}{1 + (U_{ee}/2) \Pi^R(\mathbf{q}, \tilde{\omega}_0)} \right], \quad (\text{C2})$$

where the retarded polarization function is denoted by Π^R . Thus our task is to evaluate Π^R in the antiadiabatic and strong-coupling ($U_{ph} \gg \omega_0$) limit.

In terms of real-space representation for the polarization function $\Pi_{ij}(i\omega_\nu)$, $\Pi(\mathbf{q}, i\omega_\nu)$ is expressed as

$$\Pi(\mathbf{q}, i\omega_\nu) = -\frac{1}{N} \sum_{i \neq j} [1 - e^{-i\mathbf{q} \cdot (\mathbf{R}_i - \mathbf{R}_j)}] \Pi_{ij}(i\omega_\nu), \quad (\text{C3})$$

where we have used the relation of $\Pi(\mathbf{0}, i\omega_\nu) = 0$ for $\omega_\nu \neq 0$. Up to second order in t , only the polarization function between nearest-neighbor sites $\Pi_{\mathbf{a}}$ contributes to Eq. (C3). Thus we obtain

$$\Pi(\mathbf{q}, i\omega_\nu) = -\sum_{\mathbf{a}} (1 - \cos \mathbf{q} \cdot \mathbf{a}) \Pi_{\mathbf{a}}(i\omega_\nu), \quad (\text{C4})$$

with

$$\Pi_{\mathbf{a}}(i\omega_\nu) = -2t^2 T \sum_n [G(i\epsilon_n) G(i\epsilon_n + i\omega_\nu) \times \Lambda(i\epsilon_n, i\epsilon_n + i\omega_\nu)]^2, \quad (\text{C5})$$

where the factor 2 in the righthand side accounts for the spin sum, $\epsilon_n \equiv (2n+1)\pi T$ is the fermion Matsubara frequency with an integer n , G and Λ are, respectively, the one-electron Green's function and the three-point scalar vertex function in the atomic limit.

For $\omega_\nu \neq 0$, the Ward-Takahashi identity relates Λ with G as²⁵

$$\Lambda(i\epsilon_n, i\epsilon_n + i\omega_\nu) = \frac{G^{-1}(i\epsilon_n + i\omega_\nu) - G^{-1}(i\epsilon_n)}{i\omega_\nu}. \quad (\text{C6})$$

By substituting Eq. (C6) into Eq. (C5), we obtain $\Pi_{\mathbf{a}}$ as

$$\Pi_{\mathbf{a}}(i\omega_\nu) = -4t^2 \frac{\chi(i\omega_\nu) - \chi(0)}{(i\omega_\nu)^2}, \quad (\text{C7})$$

with $\chi(i\omega_\nu)$, defined by

$$\chi(i\omega_\nu) = -T \sum_n G(i\epsilon_n) G(i\epsilon_n + i\omega_\nu). \quad (\text{C8})$$

We can give an analytical expression for $\chi(i\omega_\nu)$ with use of an exact expression for $G(i\epsilon_n)$ derived through the Lang-Firsov transformation.²⁵

For the time being, we assume $|U| \lesssim T$. Then $\chi(i\omega_\nu)$ is reduced into the following form in the strong-coupling limit at half filling:

$$\begin{aligned} \chi(i\omega_\nu) = & \frac{(1-f)^2}{2} \frac{2U_{ph} + |U|}{(2U_{ph} + |U|)^2 - (i\omega_\nu)^2} \\ & + f(1-f) \frac{2U_{ph}}{(2U_{ph})^2 - (i\omega_\nu)^2} \\ & + \frac{f^2}{2} \frac{2U_{ph} - |U|}{(2U_{ph} - |U|)^2 - (i\omega_\nu)^2}, \end{aligned} \quad (C9)$$

with $f \equiv 1/(1 + e^{|U|/2T})$. Although it is not simply given by the limit of $\omega_\nu \rightarrow 0$ in Eq. (C9) due to the presence of a singular term in proportion to $1/T$, $\chi(0)$ can be well approximated by the value of $\lim_{\omega_\nu \rightarrow 0} \chi(i\omega_\nu)$, because the weight for the singular term vanishes exponentially for $U_{ph} \gg \omega_0$.

The analytical continuation of $\Pi(\mathbf{q}, i\omega_\nu)$ in Eq. (C4) together with Eqs. (C7) and (C9) provides $\Pi^R(\mathbf{q}, \omega)$. Because we are interested in the region of $\omega \approx \omega_0 \ll 2U_{ph} \pm |U|$, $\Pi^R(\mathbf{q}, \omega)$ is essentially the same as $\Pi^R(\mathbf{q}, 0)$. Thus we can replace $\Pi^R(\mathbf{q}, \omega)$ by $\Pi^R(\mathbf{q}, 0)$ in Eq. (C2) and obtain

$$\delta\omega_0(\mathbf{q})/\omega_0 = U_{ph}\Pi^R(\mathbf{q}, 0), \quad (C10)$$

up to second order in t . We can rewrite this equation as

$$\begin{aligned} \frac{\delta\omega_0(\mathbf{q})}{\omega_0} = & \frac{\eta(T)}{4} \left(\frac{t}{U_{ph}} \right)^2 \left(\frac{2U_{ph}}{|U_{ee} - 2U_{ph}| + 2U_{ph}} \right)^3 \\ & \times \sum_{\mathbf{a}} (1 - \cos \mathbf{q} \cdot \mathbf{a}), \end{aligned} \quad (C11)$$

where $\eta(T)$ describes the T dependence, which is given by

$$\eta(T) = 1 + 3 \frac{|U|}{U_{ph}} f, \quad (C12)$$

up to first order in $|U|/U_{ph}$.

We have also considered the case of $|U| \gg T$, starting with the inspection of $\chi(i\omega_\nu)$ and obtained exactly the same expression for $\delta\omega_0(\mathbf{q})$ as in Eq. (C11) with f put equal to zero in Eq. (C12).

At $U = 0$ as well as for $|U| \gg T$, $\eta(T)$ is reduced to unity, independent of T . Then Eq. (C11) provides essentially the same result for $\delta\omega_0$ as that of AC,^{23,24} but it is different from that in Eq. (4.9) by the factor of $1/2(1+\delta)$. This illustrates the subtlety as for the order of two limits, $U_{ph} \rightarrow \infty$ and $T \rightarrow 0$. If we take the $T \rightarrow 0$ limit first, the density fluctuations in the ordered ground state determines $\delta\omega_0(\mathbf{q})$ as given in Eq. (4.9). On the other hand, Eq. (C11) corresponds to the result with taking the $U_{ph} \rightarrow \infty$ limit first. In the latter limit, many degenerate states without the long-range order contribute to the thermal average even at $T \approx 0$. The absence of

coherent density fluctuations in this case accounts for the reduction factor $1/2(1+\delta)$ in $\delta\omega_0(\mathbf{q})$.

-
- ¹ See, for example, D. Jérôme and H. J. Schulz, *Adv. Phys.* **31**, 299 (1982); T. Ishiguro and K. Yamaji, *Organic Superconductors*, (Springer-Verlag, Berlin, 1990); *The Physics and Chemistry of Organic Superconductors*, edited by G. Saito and S. Kagoshima (Springer-Verlag, Berlin, 1990); J. M. Williams, A. J. Schultz, U. Geiser, K. D. Carlson, A. M. Kini, H. H. Wang, W. -K. Kwok, M. -H. Whangbo, J. E. Schirber, *Science*, **252**, 1501 (1991).
 - ² A. J. Millis, P. B. Littlewood, and B. I. Shraiman, *Phys. Rev. Lett.* **74**, 5144 (1995); A. J. Millis, R. Mueller, and B. I. Shraiman, *Phys. Rev. B* **54**, 5405 (1996).
 - ³ H. Röder, J. Zang, and A. R. Bishop, *Phys. Rev. Lett.* **76**, 1356 (1996).
 - ⁴ G. Zhao, K. Conder, H. Keller, and K. A. Müller, *Nature (London)* **381**, 676 (1996).
 - ⁵ X. -X. Bi and P. C. Eklund, *Phys. Rev. Lett.* **70**, 2625 (1993).
 - ⁶ G. Zhao, M. B. Hunt, H. Keller, and K. A. Müller, *Nature (London)* **385**, 236 (1997).
 - ⁷ A. S. Alexandrov and N. F. Mott, *Rep. Prog. Phys.* **57**, 1197 (1994).
 - ⁸ J. Hubbard, *Proc. R. Soc. London* **A276**, 238 (1963).
 - ⁹ T. Holstein, *Ann. Phys. (New York)* **8**, 325 (1959).
 - ¹⁰ R. T. Scalettar, N. E. Bickers, and D. J. Scalapino, *Phys. Rev. B* **40**, 197 (1989); R. M. Noack, D. J. Scalapino, and R. T. Scalettar, *Phys. Rev. Lett.* **66**, 778 (1991); M. Vekić, R. M. Noack, and S. R. White, *Phys. Rev. B* **46**, 271 (1992); R. M. Noack and D. J. Scalapino, *Phys. Rev. B* **47**, 305 (1993).
 - ¹¹ F. Marsiglio, *Physica C* **162-164**, 1453 (1989); *Phys. Rev. B* **42**, 2416 (1990).
 - ¹² J. K. Freericks, M. Jarrell, and D. J. Scalapino, *Phys. Rev. B* **48**, 6302 (1993).
 - ¹³ J. K. Freericks, *Phys. Rev. B* **48**, 3881 (1993); J. K. Freericks and G. D. Mahan, *Phys. Rev. B* **54**, 9372 (1996).
 - ¹⁴ A. B. Migdal, *Zh. Eksp. Teor. Fiz.* **34**, 1438 (1958) [*Sov. Phys. -JETP* **7**, 996 (1958)].
 - ¹⁵ G. M. Eliashberg, *Zh. Eksp. Teor. Fiz.* **38**, 966 (1960) [*Sov. Phys. -JETP* **11**, 696 (1960)].
 - ¹⁶ J. Ranninger and U. Thibblin, *Phys. Rev. B* **45**, 7730 (1992).
 - ¹⁷ A. S. Alexandrov, V. V. Kabanov, and D. K. Ray, *Phys. Rev. B* **49**, 9915 (1994).
 - ¹⁸ J. Zhong and H. -B. Schüttler, *Phys. Rev. Lett.* **69**, 1600 (1992).
 - ¹⁹ F. Marsiglio, *Physica C* **244**, 21 (1995).
 - ²⁰ Y. Takada, *J. Phys. Soc. Jpn.* **65**, 1544 (1996); T. Hotta and Y. Takada, *Physica B* **230-232**, 1037 (1997).
 - ²¹ J. K. Freericks and M. Jarrell, *Phys. Rev. Lett.* **75**, 2570 (1995); J. K. Freericks, M. Jarrell, and G. D. Mahan, *Phys. Rev. Lett.* **77**, 4588 (1996).
 - ²² E. Berger, P. Valášek, and W. von der Linden, *Phys. Rev.*

- B52, 4806 (1995).
- ²³ A. Alexandrov and H. Capellmann, Phys. Rev. B **43**, 2042 (1991).
- ²⁴ A. Alexandrov, H. Capellmann, and U. Göbel (Erratum), Phys. Rev. B **46**, 4374 (1992).
- ²⁵ Y. Takada and T. Higuchi, Phys. Rev. B **52**, 12720 (1995).
- ²⁶ J. Ranninger, Phys. Rev. B **48**, 13166 (1993).
- ²⁷ S. Engelsberg and J. R. Schrieffer, Phys. Rev. **131**, 993 (1963).
- ²⁸ In the caption of Fig. 8 in Ref. 22, it is stated that $\omega_0 = 4t$, but the behavior of $\tilde{\omega}_0$ in the figure does not indicate that this is the case. Rather ω_0 should be equal to t .
- ²⁹ I. G. Lang and Yu. A. Firsov, Zh. Eksp. Teor. Fiz. **43**, 1843 (1962) [Sov. Phys. -JETP **16**, 1301 (1963)].
- ³⁰ P. W. Anderson, Phys. Rev. **115**, 2 (1959).
- ³¹ M. Takahashi, J. Phys. C **10**, 1289 (1977) and references therein.
- ³² A. H. MacDonald, S. M. Girvin, and D. Yoshioka, Phys. Rev. B **37**, 9753 (1988); *ibid.* **41**, 2565 (1990).
- ³³ J. E. Hirsch and E. Fradkin, Phys. Rev. B **27**, 4302 (1983).
- ³⁴ G. Beni, P. Pincus, and J. Kanamori, Phys. Rev. B **10**, 1896 (1974).
- ³⁵ More precisely, ϵ_2 is equal to $J_0(U_{ph}, U_{ee})$ in Eq. (3.14). With the change of U_{ee} , the minimum of $J_0(U_{ph}, U_{ee})$ is t^2/U_{ph} , which we take as an energy scale for ϵ_2 .
- ³⁶ C. N. Yang, Phys. Rev. Lett. **63**, 2144 (1989); S. Zhang, Phys. Rev. Lett. **65**, 120 (1990).
- ³⁷ H. A. Bethe, Z. Phys. **21**, 205 (1931); L. Hulthén, Arkiv. Mat. Astron. Fysik **26A**, 1 (1938).
- ³⁸ P. W. Anderson, Phys. Rev. **86**, 694 (1952).
- ³⁹ R. Kubo, Phys. Rev. **87**, 568 (1952).
- ⁴⁰ T. Hotta and Y. Takada, Czech. J. Phys. **46**, 2625 (1996).
- ⁴¹ T. Hotta and Y. Takada, Phys. Rev. Lett. **76**, 3180 (1996); J. Phys. Soc. Jpn. **65**, 2922 (1996).
- ⁴² Y. Takada, J. Phys. Soc. Jpn. **65**, 3134 (1996).

FIG. 1. (a) An example of the results for excitation energies in the energy range less than $3\omega_0$ as a function of U_{ee} with a fixed value of U_{ph} . We obtain this result by using an exact diagonalization method to calculate the pole positions in the retarded phonon Green's function $D^R(q, \omega)$ in a two-site Hubbard-Holstein model at $q = \pi$ in the antiadiabatic ($t = 0.2\omega_0$) and strong-coupling ($U_{ph} = 2\omega_0$) case. There are basically two branches for $\tilde{\omega}_0$. One is the intrinsic phonon mode (the solid curve) and the other is the mode of electronic origin (the dashed curve). (These modes interchange their nature at $U_{ee} \approx 5\omega_0$ as indicated by the interchange of the solid curve with the dashed curve.) For comparison, the spin-excitation energy is also plotted by the thin dashed curve. For $U_{ee} \approx 2U_{ph}$, the third mode (the dotted curve), the combined charge and phonon mode, cannot be neglected. (b) Corresponding spectral weight at each pole with the corresponding species of curve. The coefficient of delta-function contribution in the spectral function, $-\frac{1}{\pi}\text{Im}D^R(q, \omega) \equiv A_q\delta(\omega - \tilde{\omega}_0(q))$, is plotted at $q = \pi$. From its definition, the quantity A_π is dimensionless.

FIG. 2. Schematic representation of the energy spectrum structure of the Hubbard-Holstein model in the antiadiabatic ($t \ll \omega_0$) and strong-coupling ($U_{ph} \gg \omega_0$) region. We can classify two situations. (a) The CDW ($U < 0$) or SDW ($U > 0$) case in which $|U|$ is much larger than t . (b) The charge-spin degenerate case in which U is about the same as t .

FIG. 3. Second-order polaron hopping processes contributing to $H_{\text{eff}}^{(2)}$. Two types of the processes between nearest neighbor sites i and j are shown in (a) and (b), while the terms among adjacent three sites i , j , and k are represented in (c)-(e).

FIG. 4. An example of the calculated results for the intrinsic-phonon energy shift $\delta\omega_0(q)$ in units of $J_0(U)$ in 1D chains up to ten sites with the periodic boundary conditions. The open (solid) symbols represent the case of $U < 0$ ($U > 0$). The solid and dashed curves show the dependence of $1 - \cos q$.

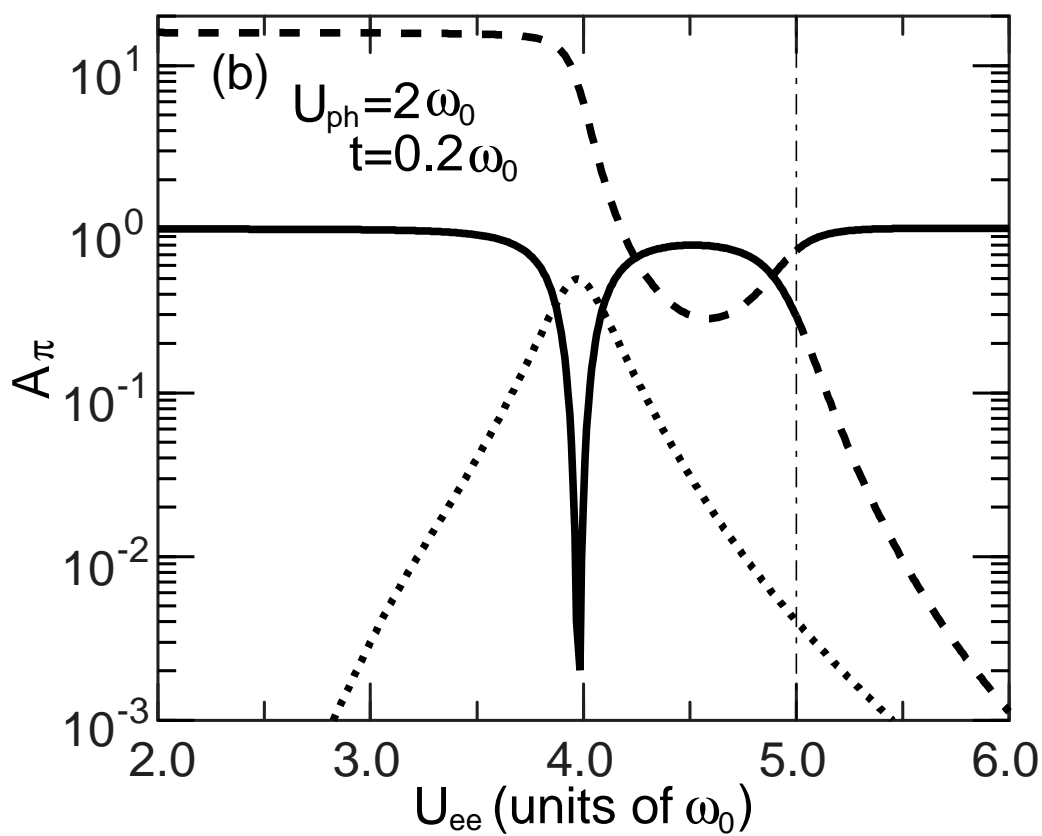
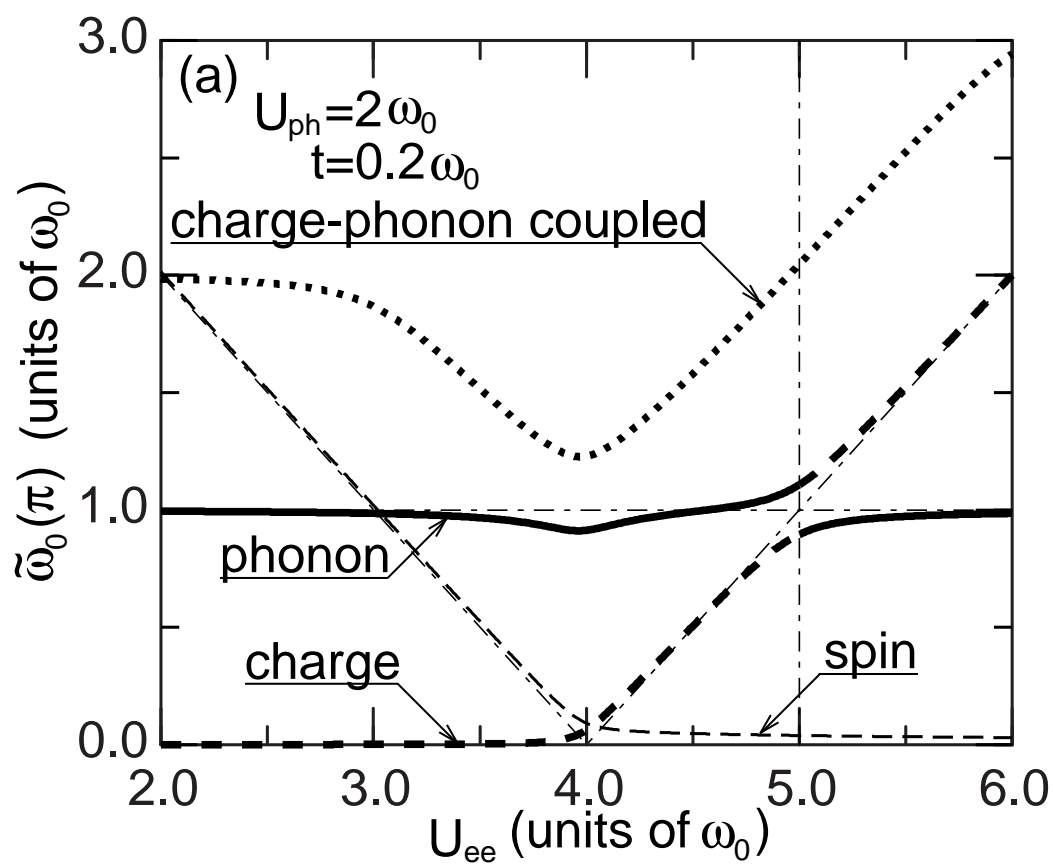
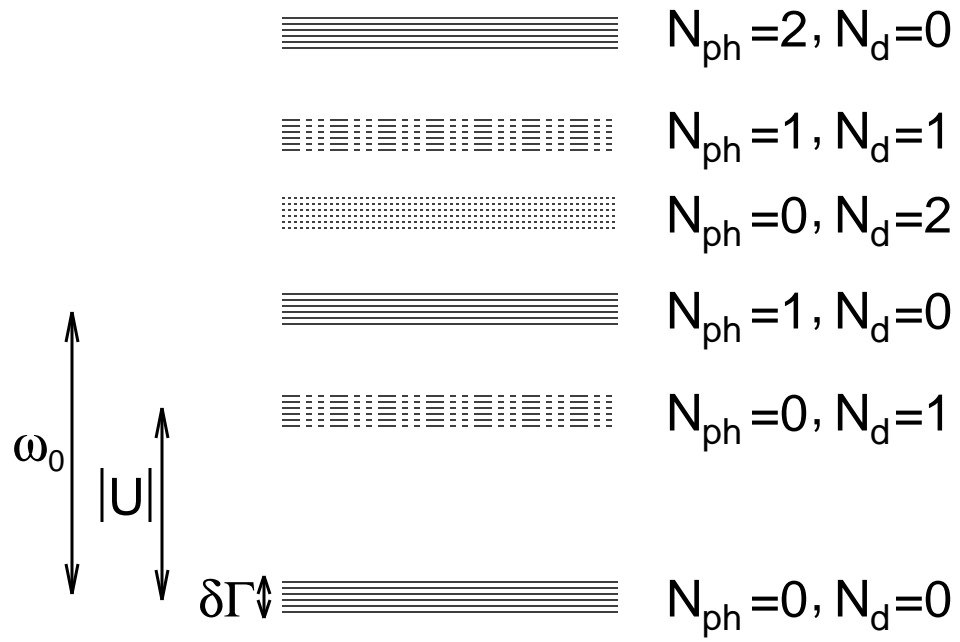


Fig.1

T.Hotta and Y.Takada

(a) $t \ll |U| \sim \omega_0 \quad \delta\Gamma \sim t$



(b) $|U| \sim t \ll \omega_0 \quad \delta\Gamma \sim \max(t, |U|)$

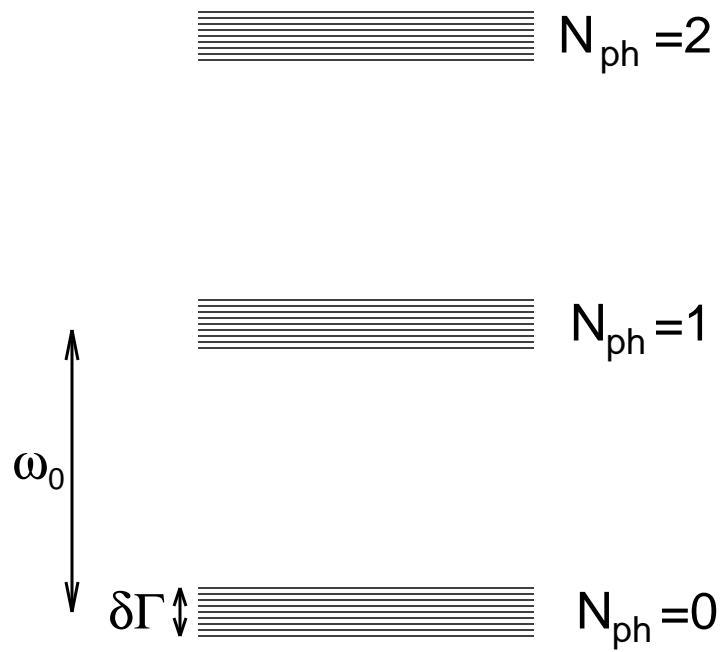


Fig.2

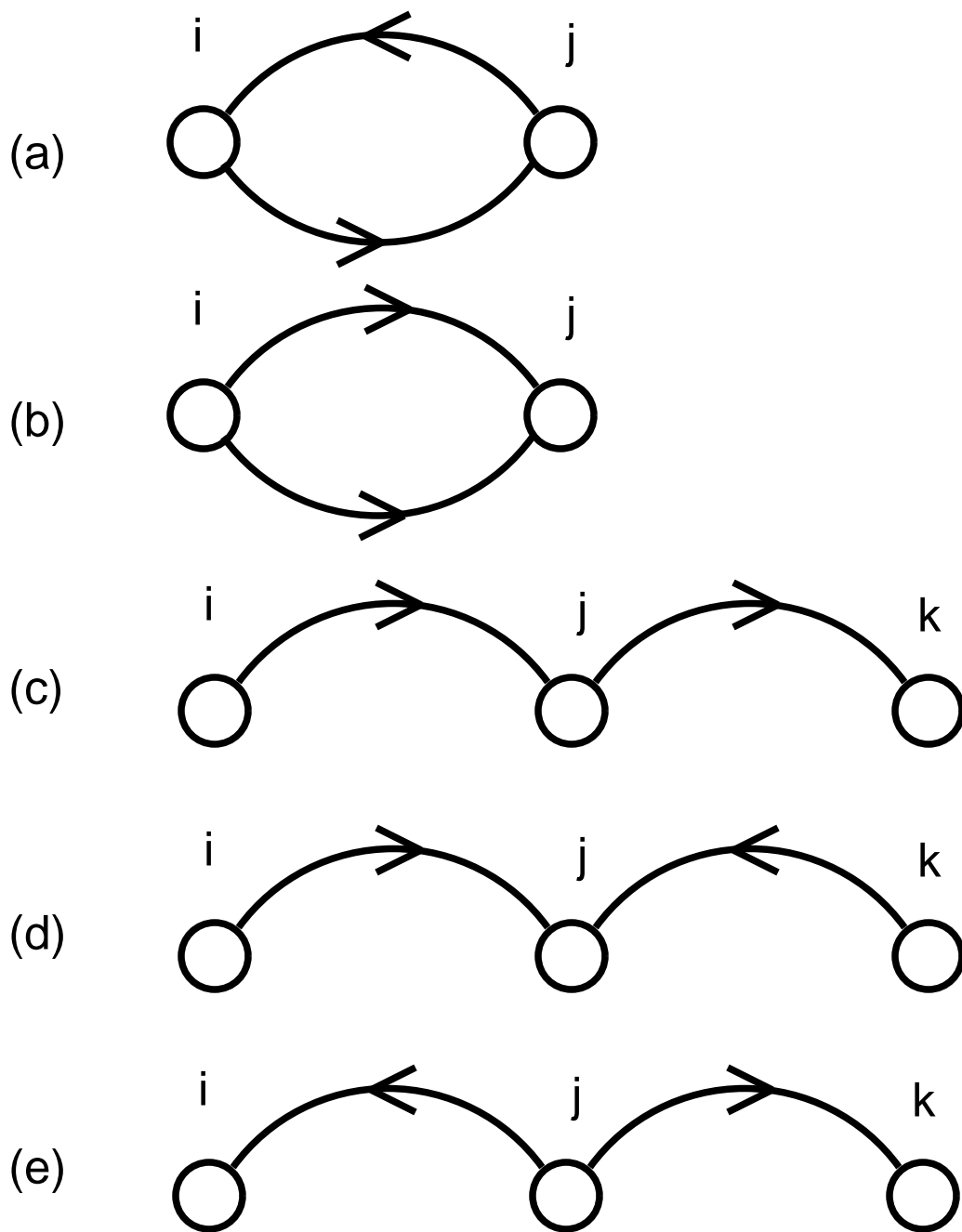


Fig.3

T.Hotta and Y.Takada

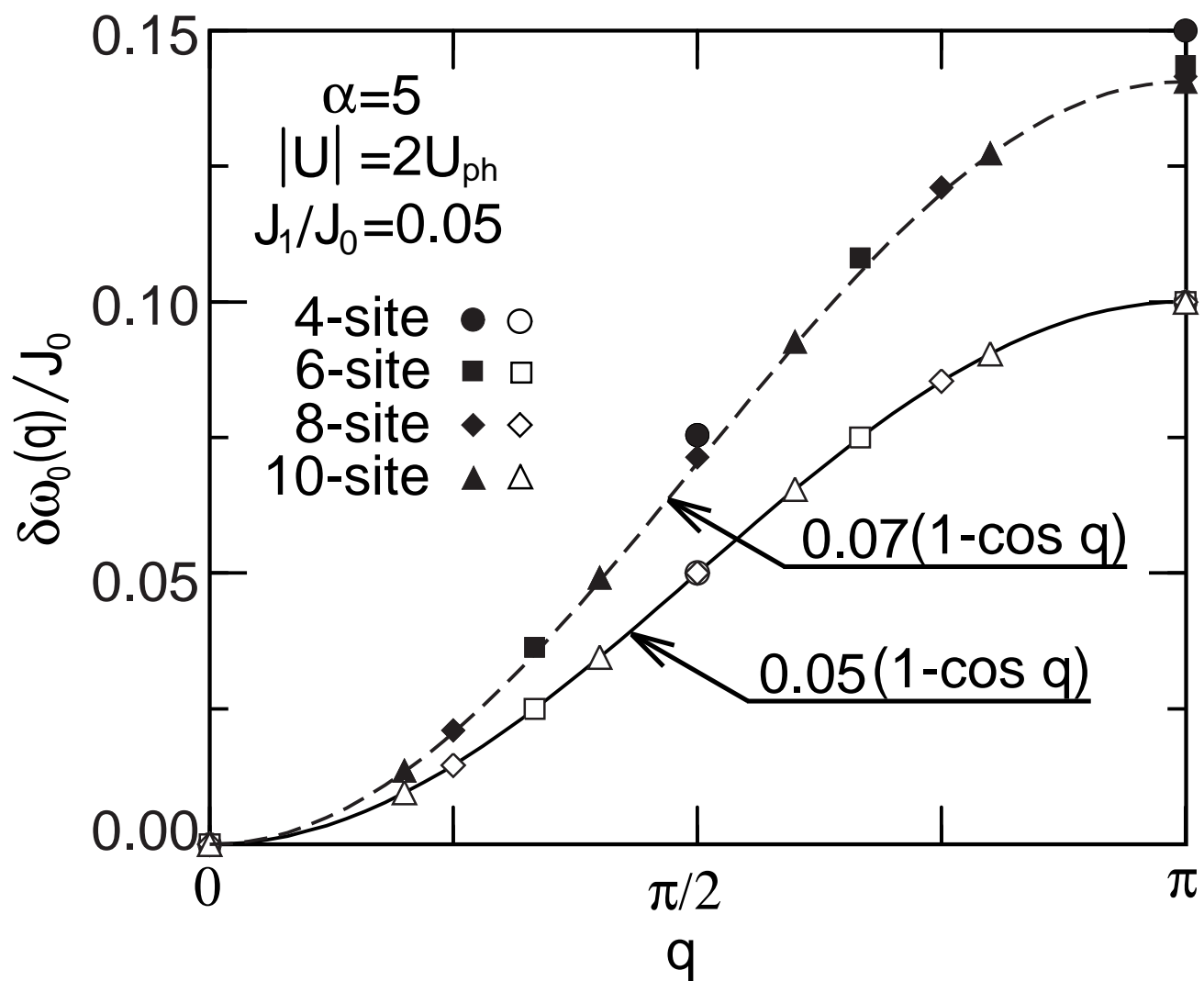


Fig.4 T.Hotta and Y.Takada