Excitation gap of a graphene channel with superconducting boundaries

M. Titov,¹ A. Ossipov,² and C. W. J. Beenakker²

¹Department of Physics, Konstanz University, D-78457 Konstanz, Germany

²Instituut-Lorentz, Universiteit Leiden, P.O. Box 9506, 2300 RA Leiden, The Netherlands

(Dated: September 2006)

We calculate the density of states of electron-hole excitations in a superconductor-normal-metalsuperconductor (SNS) junction in graphene, in the *long-junction* regime that the superconducting gap Δ_0 is much larger than the Thouless energy $E_T = \hbar v/d$ (with v the carrier velocity in graphene and d the separation of the NS boundaries). If the normal region is undoped, the excitation spectrum consists of neutral modes that propagate along the boundaries — transporting energy but no charge. These "Andreev modes" are a coherent superposition of electron states from the conduction band and hole states from the valence band, coupled by specular Andreev reflection at the superconductor. The lowest Andreev mode has an excitation gap of $E_0 = \frac{1}{2}(\pi - |\phi|)E_T$, with $\phi \in (-\pi, \pi)$ the superconducting phase difference. At high doping (Fermi energy $\mu \gg E_T$) the excitation gap vanishes $\propto E_0(E_T/\mu)^2$, and the usual gapless density of states of Andreev levels is recovered. We use our results to calculate the ϕ -dependence of the thermal conductance of the graphene channel.

PACS numbers: 74.45.+c, 73.20.At, 73.23.Ad, 74.78.Na

I. INTRODUCTION

The two-dimensional layer of carbon atoms known as graphene is a gapless semiconductor. A gap between conduction and valence bands opens up if the layer is confined to a narrow channel.¹ For a channel of width d the band gap $2E_0$ is set by the (ballistic) Thouless energy $E_T = \hbar v/d$, with v the (energy independent) velocity of electron and hole excitations in graphene. The size of the gap depends on the crystallography of the channel edges. In particular, for edges in the armchair configuration one has^{2,3}

$$E_0 = \alpha E_T,\tag{1}$$

with $\alpha = 0$ if the channel is a multiple of three unit cells across or $\alpha = \pi/3$ otherwise.

The interface with a superconductor provides an altogether different way to confine the carriers. At energies below the superconducting gap Δ_0 , the electron and hole excitations in a superconductor–normal-metal– superconductor (SNS) junction are confined to the normal region. In usual metals this confinement leads to bound states known as Andreev levels.^{4,5} They consist of counterpropagating electrons and holes converted into each other by Andreev retro-reflection at the NS boundaries (see Fig. 1a). Andreev levels carry an electrical current (a supercurrent) across the NS interfaces, but they are "quasi-localized" along the interfaces. More precisely, the group velocity of the Andreev levels along the NS interface is much smaller than the Fermi velocity, and weak disorder fully localizes them.⁶

As pointed out in Ref. 7, Andreev reflection in undoped graphene is specular reflection instead of retro-reflection (see Fig. 1b). The consequences were investigated in that paper and in Ref. 8 for a single NS interface. Here we consider the consequences for an SNS junction.

We find that the transition from retro-reflection to specular reflection is accompanied by a transition from

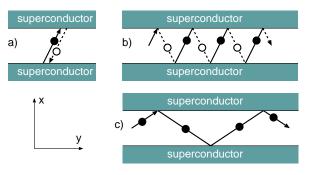


FIG. 1: Three types of states in an SNS channel in graphene. The solid and dashed lines show the classical trajectories of an electron (filled circle) and a hole (open circle), converted into each other upon Andreev reflection at the superconductor. The transition from a localized Andreev level (a) to a propagating Andreev mode (b) occurs when the excitation energy ε becomes larger than the Fermi energy μ in the normal region. These two types of states are both charge-neutral. Purely electronic states (c) exist near grazing incidence. While the states of type (a) and (b) are sensitive to the phase difference ϕ of the two superconductors, the states of type (c) are not.

quasi-localized Andreev levels to propagating modes ("Andreev modes"), provided that $E_T \ll \Delta_0$. This is the long-junction regime. (The states remain localized in the opposite short-junction regime $E_T \gg \Delta_0$, considered in Ref. 9.) The transition (governed by the ratio μ/E_T of the Fermi energy μ in N and the Thouless energy) has a drastic effect on the density of states. While the excitation spectrum is gapless for $\mu \gg E_T$, a gap opens up for $\mu \leq E_T$. The excitation gap

$$E_0 = \frac{1}{2}(\pi - |\phi|)E_T$$
 (2)

has the same form as the band gap (1) for confinement by armchair edges — with the phase difference $\phi \in (-\pi, \pi)$ of the two superconductors taking over from the crystallographic phase α . The Andreev modes have the same dispersion relation as the "armchair modes" for confinement by armchair edges, and they are also constructed out of states taken from two different valleys in the Brillouin zone. However, while the armchair modes contain either electron states from the conduction band or hole states from the valence band, the Andreev modes are a superposition of conduction and valence band states. As a consequence, the Andreev modes transport energy but no charge along the NS interface — so they will play a role in thermal conduction along the interface but not in electrical conduction.

The outline of this paper is as follows. The modes propagating along the channel are characterized by their dispersion relation in Sec. II. Both exact numerical and approximate (but highly accurate) analytical results are given. From the dispersion relation we determine the excitation gap in Sec. III and the density of states in Sec. IV, contrasting in particular the low- and high-doping regimes. We derive the result (2) for the excitation gap in the low-doping regime and show numerically that the gap closes $\propto E_0 (E_T/\mu)^2$ with increasing doping. One way to measure the gap is by tunneling spectroscopy. Another way, which we analyze in some detail in Sec. V, is by means of the thermal conductance of the channel (for heat flow parallel to the NS boundaries). We conclude in Sec. VI.

II. DISPERSION RELATION

A. Quantization condition

To calculate the dispersion relation of the Andreev modes we solve the Dirac-Bogoliubov-De Gennes (DBdG) equation⁷ for the pair potential

$$\Delta(\mathbf{r}) = \begin{cases} \Delta_0 \exp(i\phi/2) & \text{if } x < -d/2, \\ 0 & \text{if } -d/2 < x < d/2, \\ \Delta_0 \exp(-i\phi/2) & \text{if } x > d/2. \end{cases}$$
(3)

We seek plane wave solutions $\Psi(x, y) = \psi(x)e^{iqy}$, with q the component of the wave vector parallel to the NS interfaces at $x = \pm d/2$. The excitation energy $\varepsilon > 0$ of the mode is measured relative to the Fermi energy μ in the normal region |x| < d/2. (The superconducting regions are assumed to be heavily doped, with Fermi energy $\mu' \gg \mu$.)

The dispersion relation follows from the quantization condition derived from the DBdG equation in Ref. 9,

$$\cos \phi = \left(\cos \theta_{+} \cos \theta_{-} + \frac{\sin \theta_{+} \sin \theta_{-}}{\cos \alpha_{+} \cos \alpha_{-}} \right) \cos 2\beta + \left(\frac{\sin \theta_{+} \cos \theta_{-}}{\cos \alpha_{+}} - \frac{\cos \theta_{+} \sin \theta_{-}}{\cos \alpha_{-}} \right) \sin 2\beta - \sin \theta_{+} \sin \theta_{-} \tan \alpha_{+} \tan \alpha_{-}.$$
(4)

The three angles $\alpha_{\pm}, \theta_{\pm}, \beta$ are functions of ε and q,

$$\alpha_{\pm} = \arcsin\left(\frac{q}{\mu \pm \varepsilon}\right), \quad \theta_{\pm} = \frac{\mu \pm \varepsilon}{E_T} \cos \alpha_{\pm}, \quad (5)$$

$$\beta = \arccos(\varepsilon/\Delta_0). \tag{6}$$

The quantization condition is invariant under $\mu \rightarrow -\mu$, so without loss of generality we may take $\mu > 0$.

While Ref. 9 dealt with the short-junction regime $E_T \gg \Delta_0$, here we are concerned with the long-junction regime $E_T \ll \Delta_0$. (Since the Thouless energy $E_T \equiv \hbar v/d$, the latter criterion is equivalent to the requirement that the separation d of the NS interfaces is large compared to the superconducting coherence length $\xi \equiv \hbar v/\Delta_0$.) We furthermore restrict ourselves to low-lying excitations, $\varepsilon \ll \Delta_0$. The relative magnitude of ε and E_T is arbitrary. For ease of notation we will use units such that $\hbar v \equiv 1$ in the intermediate calculations, restoring the units in the final results.

For low-lying excitations $\varepsilon \ll \Delta_0$ the quantization condition (4) simplifies to

$$\cos\phi + \cos\theta_+ \cos\theta_- + r\sin\theta_+ \sin\theta_- = 0, \qquad (7)$$

where we have abbreviated

$$r = \frac{1 + \sin \alpha_+ \sin \alpha_-}{\cos \alpha_+ \cos \alpha_-}.$$
 (8)

The solutions to this equation can be represented in the form $\varepsilon = \varepsilon_n^{\pm}(q)$, where $n = 0, 1, 2, \ldots$ is the mode index due to the quantization of the motion in the *x*-direction and the superscript \pm accounts for the different ϕ -dependence of the modes.

B. Exact solution

The quantization condition (7) can be solved numerically. Results are shown in Figs. 2, 3, and 4. Only positive q is plotted, because $\varepsilon_n^{\pm}(-q) = \varepsilon_n^{\pm}(q)$.

The dispersion relation has three distinctly different branches, indicated in Fig. 4, corresponding to the three types of trajectories of Fig. 1.

- (a) The branch with ħv|q| < μ ε (red) describes intraband electron-hole states, corresponding to the Andreev modes of Fig. 1a. The dispersion relation for these modes has small oscillations as a function of q on the scale 1/d, around a smooth convex curve (see Fig. 3).
- (b) The branch with $\hbar v |q| < \varepsilon \mu$ (blue) describes *inter* band electron-hole states, corresponding to the Andreev modes of Fig. 1b. The dispersion relation is concave without oscillations.
- (c) The branch with $\hbar v |q| > |\varepsilon \mu|$ (green) corresponds to the purely electronic states of Fig. 1c. The hole component of the wave function can not propagate

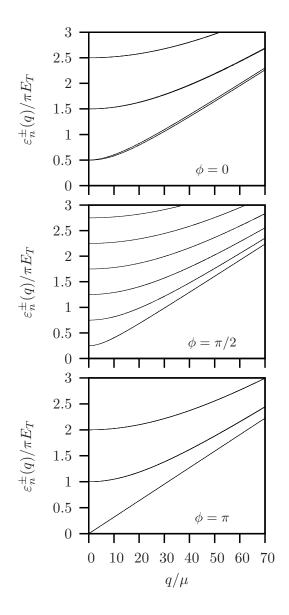


FIG. 2: Dispersion relation of the SNS junction, calculated numerically from Eq. (7) for three values of the superconducting phase difference ϕ at $\mu/E_T = 0.1$. The lowest modes $\varepsilon_n^{\pm}(q)$ with n = 0, 1, 2 are nearly degenerate for $\phi = 0$ and nondegenerate for $\phi = \pi/2$ (thicker lines correspond to ε_n^{\pm}). For $\phi = \pi$ all modes are nearly degenerate except the lowest one ε_0^{-} .

along the channel because the reflection angle α_{-} of the hole is imaginary on this branch. The dispersion relation on branch (c) is concave, without oscillations, and joined to branch (a) or (b) by a cusp singularity.

After these exact results we continue with an approximate, but highly accurate, analytical solution of the quantization condition. We consider separately the electron-hole modes with $\hbar v |q| < |\varepsilon - \mu|$ and the electron modes with $\hbar v |q| > |\varepsilon - \mu|$.

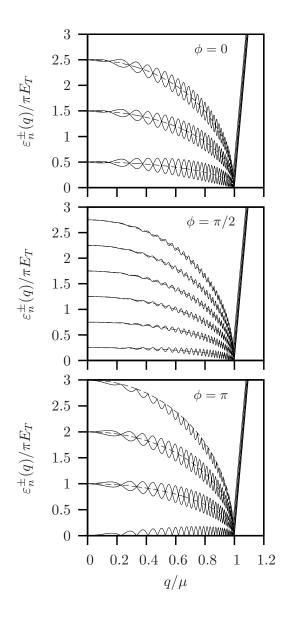


FIG. 3: Same as in Fig. 2 for $\mu/E_T = 100$. The smoothed dispersion relation (14) is indicated by dashed lines.

C. Electron-hole modes

For $|q| < |\varepsilon - \mu|$ (setting again $\hbar v \equiv 1$) we define the transverse momentum p by the relation

$$\theta_+ - \theta_- = 2p/E_T. \tag{9}$$

The solution to this equation is given by

$$\varepsilon = p\sqrt{1 - \frac{q^2}{\mu^2 - p^2}}.$$
(10)

The condition $|q| < |\varepsilon - \mu|$ is equivalent to $|q| < |\mu - p^2/\mu| \equiv q_c$. The momentum q_c is the location of the cusp in the dispersion relation, beyond which the hole component of the mode vanishes.

If we express ε in terms of p with the help of Eq. (10), we can write

$$r = \frac{(\mu^2 - p^2)^2 + (\mu q)^2}{(\mu^2 - p^2)^2 - (\mu q)^2},$$
(11a)

$$\theta_{+} + \theta_{-} = \frac{2\mu}{E_T} \sqrt{1 - \frac{q^2}{\mu^2 - p^2}}.$$
(11b)

This allows to recast the quantization condition (7) as

$$\cos\phi + \cos\left(\frac{2\mu}{E_T}\sqrt{1-\frac{q^2}{\mu^2-p^2}}\right)$$
$$= \left(\frac{\mu^2 - p^2}{\mu q}\right)^2 \left[\cos\phi + \cos(2p/E_T)\right], \quad (12)$$

which defines the quantization of the transverse momentum $p = p_n^{\pm}$.

For $|q| \ll q_c$ the solution to Eq. (12) is given by

$$p_n^{\pm} = \pi E_T \left(n + \frac{1}{2} \pm \frac{\phi}{2\pi} \right), \qquad (13)$$

with n = 0, 1, 2, ... and $\phi \in (-\pi, \pi)$. As q approaches the cusp at q_c the first term in Eq. (12) causes the dispersion relation $\varepsilon(q)$ to oscillate rapidly around a smooth curve $\overline{\varepsilon}(q)$. This smoothed dispersion relation is obtained by substitution of Eq. (13) into Eq. (10), resulting in

$$\bar{\varepsilon}_{n}^{\pm} = \pi E_{T} \left(n + \frac{1}{2} \pm \frac{\phi}{2\pi} \right) \\ \times \sqrt{1 - \frac{q^{2}}{\mu^{2} - (\pi E_{T})^{2} \left(n + \frac{1}{2} \pm \phi/2\pi \right)^{2}}}, \\ |q| < q_{c} = \left| \mu - \frac{(\pi E_{T})^{2}}{\mu} \left(n + \frac{1}{2} \pm \frac{\phi}{2\pi} \right)^{2} \right|.(14)$$

The smoothed dispersion for the lowest modes is indicated in Fig. 3 by a dashed line.

To determine also the rapid oscillations, we proceed as follows. The quantization condition for p can be written as

$$p_n^{\pm} = \pi E_T \left(n + \frac{1}{2} \pm \frac{\gamma_n^{\pm}}{2\pi} \right), \qquad (15)$$

where the phases γ_n^{\pm} can be determined by iteration from Eq. (12). The first iteration turns out to be already highly accurate in the high-doping regime $\mu \gg E_T$. It is given by

$$\gamma_n^{\pm} = \arccos\left[\left(1 - \frac{(\mu q)^2}{(\mu^2 - p^2)^2}\right)\cos\phi - \frac{(\mu q)^2}{(\mu^2 - p^2)^2}\cos\left(\frac{2\mu}{E_T}\sqrt{1 - \frac{q^2}{\mu^2 - p^2}}\right)\right], \quad (16)$$

where the momentum p on the right-hand-side is taken in the zeroth approximation (13). The difference between the approximate analytical results of Eqs. (10,15,16) and the exact numerical results plotted in Fig. 3 are not visible on the scale of that figure.

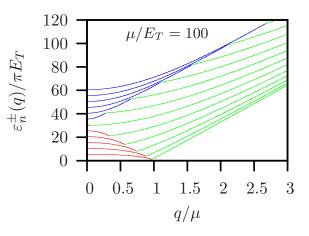


FIG. 4: Dispersion relation of the SNS junction, calculated numerically from Eq. (7) for $\phi = 0$ and $\mu/E_T = 100$. The curves show $\varepsilon_n^+(q)$ with $n = 5, 10, 15, \dots 60$. The three types of states from Fig. 1 are color coded; red=type a, blue=type b, green=type c.

D. Electron modes

For $|q| > |\varepsilon - \mu|$ the angle θ_- becomes strictly imaginary. In this interval we define the transverse momentum p by

$$\theta_+ = 2p/E_T. \tag{17}$$

The condition $|q| > |\varepsilon - \mu|$ is then still equivalent to $|q| > |\mu - p^2/\mu| \equiv q_c$. From Eq. (17) we cast the branch $|q| > q_c$ of the dispersion relation in the form

$$\varepsilon = \sqrt{q^2 + 4p^2} - \mu, \tag{18}$$

where the momentum $p = p_n^{\pm}$ is quantized. The exact quantization condition follows directly from Eq. (7).

For large longitudinal momenta $|q| \gg \max(E_T, q_c)$ the reflection angle $\theta_- \approx \pm iq/E_T$ of the hole takes on large imaginary values. Therefore both $\sin \theta_-$ and $\cos \theta_-$ in the quantization condition (7) are exponentially large and the ϕ -dependence of the solution can be neglected. This shows that the electron modes are insensitive to the superconducting phase difference across the channel.

At the cusp $|q| = q_c$ of the dispersion relation we find $\theta_- = 0$ and $\varepsilon = p^2/\mu$. The coefficient r in Eq. (7) tends to infinity, leading to

$$\lim_{|q| \to q_c} r \sin \theta_{-} = \frac{\mu^2 - p^2}{pE_T}.$$
 (19)

The quantization condition at the cusp thus simplifies to

$$\cos\phi + \cos(2p/E_T) = \frac{\mu}{E_T} \left(\frac{p}{\mu} - \frac{\mu}{p}\right) \sin(2p/E_T). \quad (20)$$

For $\mu \gg E_T$ the condition is reduced to $\sin(2p/E_T) = 0$ with solution

$$p_n^+ = \pi E_T(n+1), \qquad p_n^- = \pi E_T\left(n + \frac{1}{2}\right), \qquad (21)$$

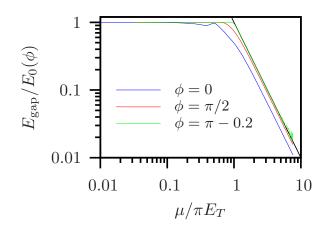


FIG. 5: Double-logarithmic plot of the energy dependence of the excitation gap, calculated numerically from Eq. (7), for three different values of the superconducting phase difference ϕ (colored lines). The straight black line is the asymptote $E_{\rm gap}/E_0(\phi) \propto (\pi E_T/\mu)^2$.

which is, again, ϕ -independent. The quantization condition (21) formally corresponds to $\gamma_n^+ = \pi$, $\gamma_n^- = 0$ in Eq. (15).

III. EXCITATION GAP

At small doping $\mu \lesssim E_T$ the excitation gap is given by

$$E_{\rm gap} = \frac{1}{2}(\pi - |\phi|)E_T \equiv E_0(\phi), \tag{22}$$

which is the energy of the lowest mode at q = 0. For $\mu \gtrsim E_T$ the gap is given by the energy of the lowest mode at a nonzero longitudinal momentum $|q| \lesssim q_c$, which corresponds to the deepest minimum of the oscillatory dispersion relation. We have not succeeded in determining this minimum analytically from the quantization condition (7), but we have a very accurate numerical solution.

Results for different values of ϕ are presented in Fig. 5. One can see that the ratio $E_{\text{gap}}/E_0(\phi)$ depends only weakly on the superconducting phase difference ϕ and that the crossover to a decay $\propto \mu^{-2}$ happens in a narrow interval around $\mu = \pi E_T$. As shown by the black line in Fig. 5, the large- μ asymptote is given by

$$E_{\rm gap} = c(\phi) E_0(\phi) (\pi E_T / \mu)^2,$$
 (23)

with $c(\phi)$ increasing from 1/2 at $\phi = 0$ to 1 at $|\phi| = \pi$.

IV. DENSITY OF STATES

A. Thermodynamic limit

Before turning to the calculation of the density of states at finite E_T , it is instructive to first determine the

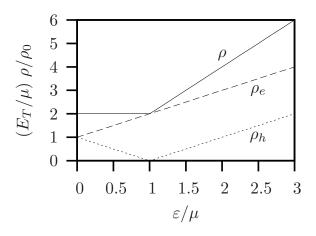


FIG. 6: Thermodynamic limit $E_T = \hbar v/d \rightarrow 0$ of the density of states ρ of the SNS junction, according to Eq. (24) with $\rho_0 = 4\mathcal{L}/\pi\hbar v$. The total density of states ρ (solid) is the sum of the density $\rho_e \propto \mu + \varepsilon$ of electron states (dashed) and the density $\rho_h \propto |\mu - \varepsilon|$ of hole states (dotted).

behavior in the thermodynamic limit $d \to \infty \Leftrightarrow E_T \to 0$. The DBdG equation then decouples into separate Dirac equations for electrons and holes. The total density of states $\rho(\varepsilon) = \rho_e(\varepsilon) + \rho_h(\varepsilon)$ is the sum of the electron density of states $\rho_e(\varepsilon) \propto \mu + \varepsilon$ and the hole density of states $\rho_h(\varepsilon) \propto |\mu - \varepsilon|$, leading to

$$\rho(\varepsilon) = \frac{4\mathcal{L}d}{\pi(\hbar v)^2} \max(\mu, \varepsilon), \text{ if } \varepsilon \gg E_T.$$
 (24)

Here \mathcal{L} is the extension of the junction in the *y*-direction and the factor of 4 accounts for the spin and valley degeneracies. (For a derivation of Eq. (24) directly from the quantization condition (7), see App. A.)

In Fig. 6 we plot the density of states ρ of the DBdG equation together with the separate electron and hole contributions ρ_e and ρ_h . The superconducting proximity effect will introduce fine structure in ρ on the scale of the Thouless energy E_T , as we will determine in the next subsections. We consider separately the low-doping regime $\mu \ll E_T$, where the contribution from *inter*band electron-hole modes dominates, and the high-doping regime $\mu \gg E_T$, where the *intra*band electron-hole modes dominate.

B. Low-doping regime

To determine the excitation spectrum in the low-doping regime, we take the $\mu \rightarrow 0$ limit of Eq. (14), resulting in

$$\varepsilon_n^{\pm} = \sqrt{(\hbar v q)^2 + (\pi E_T)^2 (n + \frac{1}{2} \pm \phi/2\pi)^2},$$
 (25)

for n = 0, 1, 2, ... and $\phi \in (-\pi, \pi)$. (There is no need to distinguish $\bar{\varepsilon}$ from ε , because the dispersion relation does not oscillate in this regime.) The two series of modes

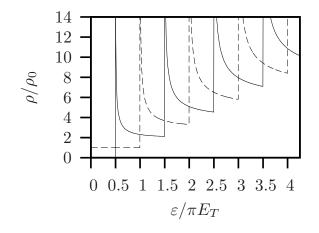


FIG. 7: Density of states of the SNS junction in the lowdoping regime, for superconducting phase difference $\phi = 0$ (solid curves) and $\phi = \pi$ (dashed curves). The curves are calculated from Eq. (26), normalized by $\rho_0 = 4\mathcal{L}/\pi\hbar v$. The excitation gap for $\phi = 0$ is at $E_0 = \pi E_T/2$.

 ε_n^+ and ε_n^- are nondegenerate, except for $\phi = 0, \pi$. (The lowest mode ε_0^- is nondegenerate also for $\phi = \pi$.)

In Fig. 7 we plot the density of states

$$\rho(\varepsilon) = \frac{4\mathcal{L}}{\pi} \sum_{n=0}^{\infty} \sum_{\pm} \left| \frac{\partial \varepsilon_n^{\pm}}{\partial q} \right|^{-1}$$
$$= \frac{4\mathcal{L}\varepsilon}{\pi \hbar v E_T} \sum_{n=0}^{\infty} \sum_{\pm} (X_n^{\pm})^{-1/2} \Theta(X_n^{\pm}), \quad (26)$$

$$X_n^{\pm} = (\varepsilon/E_T)^2 - \pi^2 (n + \frac{1}{2} \pm \phi/2\pi)^2, \qquad (27)$$

with Θ the unit step function. The excitation spectrum has a gap at the energy E_0 given by Eq. (2). The gap closes for $|\phi| = \pi$, when $\rho = 4\mathcal{L}/\pi\hbar v \equiv \rho_0$ is constant at low energies. At large excitation energies $\varepsilon \gg E_T$ the sum over *n* in Eq. (26) may be replaced by an integral, resulting in a linearly increasing density of states,

$$\rho(\varepsilon) = \frac{4\mathcal{L}\varepsilon}{\pi\hbar v E_T}, \quad \text{if} \quad \varepsilon \gg E_T, \tag{28}$$

in agreement with the thermodynamic limit (24).

The group velocity v_n^{\pm} in the *y*-direction of the *n*-th mode is given by the derivative

$$v_n^{\pm} = \frac{\partial \varepsilon_n^{\pm}}{\hbar \partial q}.$$
 (29)

For each propagating mode $v_n^{\pm} \to v$ with increasing excitation energy. These are all interband electron-hole modes. The purely electronic modes are pushed to $|q| \gtrsim E_T^2/\mu \to \infty$ in the low-doping regime $\mu/E_T \to 0$, while the intraband electron-hole modes can not propagate if $\varepsilon > \mu$.

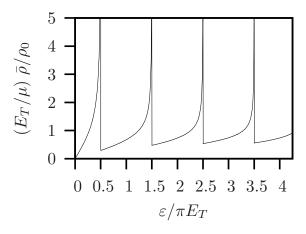


FIG. 8: Smoothed density of states of the SNS junction in the high-doping regime for $\phi = 0$, calculated from Eq. (31).

C. High-doping regime

As shown in Sec. II C, the electron-hole branch of the dispersion relation for $\mu \gg E_T$ is a rapidly oscillating function. Small local variations in the separation d of the NS interfaces, on the scale of the Fermi wave length $\lambda_F = hv/\mu$, will average out these oscillations, leaving the smoothed dispersion relation (14). In the large- μ limit this reduces to

$$\bar{\varepsilon}_n^{\pm} = \frac{\pi E_T}{\mu} \left(n + \frac{1}{2} \pm \frac{\phi}{2\pi} \right) \sqrt{\mu^2 - (\hbar v q)^2}. \tag{30}$$

The branch of purely electronic states (for $\hbar v |q| > \mu$) is not described by Eq. (30), but since it contributes negligibly to the density of states for $\varepsilon \ll \mu$ we need not consider it here.

The smoothed density of states is given by

$$\bar{\rho}(\varepsilon) = \frac{4\mathcal{L}}{\pi} \sum_{n=0}^{\infty} \sum_{\pm} \left| \frac{\partial \bar{\varepsilon}_n^{\pm}}{\partial q} \right|^{-1}$$
$$= \frac{4\mathcal{L}\mu\varepsilon}{\pi^2 \hbar v E_T^2} \sum_{n=0}^{\infty} \sum_{\pm} (Y_n^{\pm})^{-1/2} \Theta(Y_n^{\pm})$$
$$\times (n + \frac{1}{2} \pm \phi/2\pi)^{-1}, \qquad (31)$$

$$Y_n^{\pm} = \pi^2 (n + \frac{1}{2} \pm \phi/2\pi)^2 - (\varepsilon/E_T)^2.$$
 (32)

We plot it in Fig. 8 for $\phi = 0$.

The peaks in the density of states at $\varepsilon_n^{\pm} = \pi E_T(n + \frac{1}{2} \pm \phi/2\pi)$ are analogous to the De Gennes-Saint James resonances¹⁰ in conventional Josephson junctions. The lowest resonance is at the same energy $E_0 = \frac{1}{2}(\pi - |\phi|)E_T$ as the gap (2) in the low-doping regime — however, in the high-doping regime the density of states is gapless, vanishing linearly at small excitation energies with a ϕ -dependent slope:

$$\bar{\rho}(\varepsilon) = \frac{4\mathcal{L}\mu\varepsilon}{\pi\hbar v E_T^2} \frac{1}{\cos^2(\phi/2)}, \quad \text{if } \varepsilon \ll E_0.$$
(33)

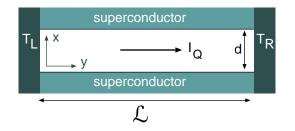


FIG. 9: A temperature difference $\Delta T = T_L - T_R$ between the two ends of the graphene channel drives a heat current I_Q , carried by Andreev modes in the normal region at temperatures below the gap Δ_0 in the superconductors.

The slope diverges when $\phi \to \pi$, because then the lowest resonance is at $\varepsilon = 0$. At high excitation energies $\varepsilon \gg E_T$ (but still $\varepsilon \ll \mu$) the density of states approaches a ϕ independent limit,

$$\bar{\rho}(\varepsilon) = \frac{4\mathcal{L}\mu}{\pi\hbar v E_T}, \text{ if } \varepsilon \gg E_T,$$
 (34)

in agreement with Eq. (24).

The group velocity $\overline{v}_n^{\pm} = \partial \overline{\varepsilon}_n^{\pm} / \hbar \partial q$ corresponding to the smoothed density of states is of order $v E_T / \mu \simeq v \lambda_F / d$ for $\hbar v |q| \ll \mu$, much smaller than the carrier velocity v. This as expected from the classical trajectories in Fig. 1a.

V. THERMAL CONDUCTANCE

The thermal conductance $G_{\text{thermal}} = I_Q/\Delta T$ of the graphene channel, for heat flow I_Q parallel to the NS boundaries, can be measured by applying a temperature difference $\Delta T = T_L - T_R$ between the two ends of the channel (see Fig. 9). Experiments of this type have been performed in metals by Eom, Chien, and Chandrasekhar¹¹ and analyzed theoretically in Refs. 12, 13.

To determine the thermal conductance of the graphene channel we start from the Landauer-type formula 14,15

$$G_{\text{thermal}} = -\frac{4}{2\pi\hbar T_0} \int_0^\infty d\varepsilon \, \varepsilon^2 \frac{\partial f}{\partial \varepsilon} \sum_n \mathcal{T}_n(\varepsilon), \qquad (35)$$

valid for small temperature differences $\Delta T \ll T_L, T_R$. (The factor of 4 is again from the spin and valley degeneracy.) We assume that the mean temperature $T_0 = (T_L + T_R)/2$ is much less than Δ_0/k_B , so that the thermal current through the superconductors is suppressed exponentially.⁴ The function $f(\varepsilon) = [1 + \exp(\varepsilon/k_B T_0)]^{-1}$ is the Fermi function and \mathcal{T}_n is the transmission probability of the *n*-th propagating mode along the channel. In a ballistic channel each of the $N(\varepsilon)$ propagating modes at energy ε has transmission probability $\mathcal{T}_n = 1$, so we obtain the thermal conductance

$$G_{\rm thermal} = \frac{1}{2\pi\hbar k_B T_0^2} \int_0^\infty d\varepsilon \, \frac{\varepsilon^2 N(\varepsilon)}{\cosh^2(\varepsilon/2k_B T_0)}.$$
 (36)

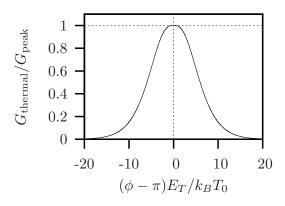


FIG. 10: Thermal conductance of the SNS junction in the low-doping, low-temperature regime $(\mu, k_B T_0 \ll E_T)$, calculated as a function of the superconducting phase difference ϕ (modulo 2π) from Eq. (37). The peak value equals $G_{\text{peak}} = \pi k_B^2 T_0/3\hbar$.

In the low-doping, low-temperature limit $\mu, k_B T_0 \ll E_T$ only the lowest mode contributes and the thermal conductance reduces to

$$G_{\rm thermal} = \frac{k_B^2 T_0}{2\pi\hbar} \int_{E_0/k_B T_0}^{\infty} dx \, \frac{x^2}{\cosh^2(x/2)},\tag{37}$$

with E_0 the gap given by Eq. (2). As illustrated in Fig. 10, the thermal conductance in this low-doping, lowtemperature regime vanishes unless the superconducting phase difference ϕ is in a narrow interval of order $k_B T_0/E_T$ around π (modulo 2π). The peak at $\phi = \pi$ has height

$$G_{\text{peak}} = \frac{\pi}{3} \frac{k_B^2 T_0}{\hbar}.$$
 (38)

In the high-doping limit $\mu \gg E_T$ we may distinguish a moderately-low temperature regime $E_T^2/\mu \ll k_B T_0 \lesssim E_T$ and an ultralow temperature regime $k_B T_0 \ll E_T^2/\mu$. In the ultralow temperature regime it is again only the lowest mode which contributes, so Eq. (37) remains valid if we replace E_0 by E_{gap} from Sec. III. In the moderatelylow temperature regime there remains a large number

$$N(\varepsilon) = \frac{4}{\pi E_T} \sqrt{\varepsilon \mu} + \mathcal{O}(1) \tag{39}$$

of modes that contributes at energies $\varepsilon \leq k_B T_0$. Substitution into Eq. (36) gives the thermal conductance

$$G_{\rm thermal} = 2.34 \, \frac{k_B^2 T_0}{\hbar} \sqrt{\frac{\mu k_B T_0}{E_T^2}}.$$
 (40)

The thermal conductance is insensitive to the superconducting phase difference because of the vanishing excitation gap in the high-doping regime.

VI. CONCLUSION

We have shown that a graphene channel with superconducting boundaries supports a type of propagating modes along the channel that do not exist in usual SNS junctions. These "Andreev modes" exist because the Andreev reflection close to the Dirac point of vanishing Fermi energy μ is specular.⁷ The Andreev modes are charge neutral, so they transport energy but no charge along the channel.

The thermal conductance due to the Andreev modes depends strongly on the superconducting phase difference ϕ , because of the ϕ -dependent excitation gap E_0 of the Andreev modes. Away from the Dirac point the character of the Andreev reflection changes from specular reflection to retroreflection. The excitation gap closes and the thermal conductance becomes ϕ -independent.

The closing of the excitation gap with increasing doping can be studied directly by point contact spectroscopy (tunneling into the graphene layer via a tunnel probe on top of the layer).

Acknowledgments

This research was supported by the Dutch Science Foundation NWO/FOM and by the German Science Foundation DFG through SFB 513. M.T. acknowledges the hospitality in the Max-Planck-Institute for Physics of Complex Systems in Dresden.

APPENDIX A: DERIVATION OF EQ. (24) FROM THE QUANTIZATION CONDITION

It is instructive to calculate the density of states in the thermodynamic limit directly from the quantization condition (7). The dispersion relation for all q can be compactly written as

$$\varepsilon_n^{\pm}(q) = \begin{cases} p\sqrt{1 - \frac{q^2}{\mu^2 - p^2}}, & q \le |\mu - p^2/\mu|, \\ \sqrt{4p^2 + q^2} - \mu, & q \ge |\mu - p^2/\mu|, \end{cases}$$
(A1)

where the momentum $p = p_n^{\pm}$ is quantized according to Eqs. (15) and (21). The density of states is given by

$$\rho(\varepsilon) = \frac{4\mathcal{L}}{\pi} \sum_{n=0}^{\infty} \sum_{\pm} \int_{0}^{\infty} dq \,\delta(\varepsilon - \varepsilon_{n}^{\pm}(q)). \tag{A2}$$

Since the quantization condition of the momentum p is linear in the mode index n, we can replace the summation over n with the integration over p in the thermodynamic limit $d \to \infty$. In this limit we can ignore the dependence of the phases γ_n^{\pm} on q. The integral Eq. (A2) results in

$$\rho(\varepsilon) = \frac{8\mathcal{L}d}{(\pi\hbar v)^2} \int_{\min\{\varepsilon,\sqrt{\varepsilon\mu}\}}^{\max\{\varepsilon,\sqrt{\varepsilon\mu}\}} dp \frac{\varepsilon}{p} \sqrt{\frac{\mu^2 - p^2}{p^2 - \varepsilon^2}} + \frac{8\mathcal{L}d}{(\pi\hbar v)^2} \int_{0}^{\sqrt{\varepsilon\mu}} dp \frac{\varepsilon + \mu}{\sqrt{(\varepsilon + \mu)^2 - 4p^2}}$$
(A3)
$$\frac{4\mathcal{L}d}{(\pi\hbar v)^2} = 0$$

$$= \frac{4\mathcal{L}d}{\pi(\hbar v)^2} \max\left(\varepsilon,\mu\right). \tag{A4}$$

The first and second integral on the right-hand-side of Eq. (A3) are, respectively, the contributions from electron-hole and electron modes to the density of states in the thermodynamic limit. Even though each integral is a non-trivial function of energy, their sum reduces to the elementary result (24), confirming the consistency of our analysis.

- ¹ R. Saito, G. Dresselhaus, and M. S. Dresselhaus, *Physical Properties of Carbon Nanotubes* (Imperial College, London, 1998).
- ² N. M. R. Peres, A. H. Castro Neto, and F. Guinea, Phys. Rev. B **73**, 195411 (2006).
- ³ L. Brey and H. A. Fertig, Phys. Rev. B **73**, 235411 (2006).
- ⁴ A. F. Andreev, Sov. Phys. JETP **19**, 1228 (1964)
- ⁵ I. O. Kulik, Sov. Phys. JETP **30**, 944 (1970).
- ⁶ A. V. Shytov, P. A. Lee, and L. S. Levitov, Phys. Uspekhi
 41, 207 (1998).
- ⁷ C. W. J. Beenakker, Phys. Rev. Lett. **97**, 067007 (2006).
- ⁸ S. Bhattacharjee and K. Sengupta, cond-mat/0607489.
- 9 M. Titov and C. W. J. Beenakker, Phys. Rev. B $\mathbf{74},$

041401(R) (2006).

- ¹⁰ P. G. de Gennes and D. Saint-James, Phys. Lett. 4, 151 (1963).
- ¹¹ J. Eom, C.-J. Chien, and V. Chandrasekhar, Phys. Rev. Lett. 81, 437 (1998).
- ¹² E. V. Bezuglyi and V. Vinokur, Phys. Rev. Lett. **91**, 137002 (2003).
- ¹³ P. Virtanen and T. T. Heikkilä, Phys. Rev. Lett. **92**, 177004 (2004).
- ¹⁴ P. N. Butcher, J. Phys. Condens. Matt. **2**, 4869 (1990).
- ¹⁵ H. van Houten, L. W. Molenkamp, C. W. J. Beenakker, and C. T. Foxon, Semicond. Science Techn. 7, B215 (1992).