

Path Sampling with Stochastic Dynamics: Some new Algorithms

Gabriel Stoltz^{1,2}

1: CERMICS, Ecole Nationale des Ponts et Chaussées (ParisTech),
6 & 8 Av. Pascal, 77455 Champs-sur-Marne, France.

2: CEA/DAM Ile-de-France, BP 12, 91680 Bruyères-le-Châtel, France.
stoltz@cermics.enpc.fr

September 6, 2018

Abstract

We propose here some new sampling algorithms for Path Sampling in the case when stochastic dynamics are used. In particular, we present a new proposal function for equilibrium sampling of paths with a Monte-Carlo dynamics (the so-called “brownian tube” proposal). This proposal is based on the continuity of the dynamics with respect to the random forcing, and generalizes all previous approaches when stochastic dynamics are used. The efficiency of this proposal is demonstrated using some measure of decorrelation in path space. We also discuss a switching strategy that allows to transform ensemble of paths at a finite rate while remaining at equilibrium, in contrast with the usual Jarzynski like switching. This switching is very interesting to sample constrained paths starting from unconstrained paths, or to perform simulated annealing in a rigorous way.

1 Introduction

The behavior of many systems in the fields of physics, chemistry and biology, is dictated by rare but important transitions between metastable states. Usually, only some local exploration of the metastable sets can be performed, and it is very difficult to study the transitions by resorting to straightforward simulations - using for example molecular dynamics or kinetic Monte-Carlo. The Transition Path Sampling (TPS) formalism, first proposed in [23] and further developed in [11] (see also [5, 13] for extensive reviews), is a strategy to sample only those paths that lead to a transition. It also gives some information on the transition kinetics, such as the rate constant as a function of time or the activation energies [10]. Recent practical and theoretical developments (such as Transition Interface Sampling [34, 33]) are still aiming at increasing the power of the method. State of the art applications of path sampling, such as [3], now involve as much as 15,000 atoms with paths as long as 10 ns.

Recently, relying on the Jarzynski formula [18, 19] (roughly speaking, an exponential average over the works performed during the switching from an initial to a final state), path sampling techniques have also been used to compute free energy differences more efficiently [30, 36, 22] by precisely enhancing the paths that have the larger weights (which correspond to the unlikely lower work values).

Many path sampling studies (especially TPS studies) have used deterministic dynamics (Path sampling in the NVE ensemble has already been thoroughly studied, see [13] for a review). However, path sampling with stochastic dynamics is of great interest for nonequilibrium simulations [9]. Besides, some models are stochastic by nature (see *e.g* [1] where the authors consider a model system of protein pulling in implicit solvent, and a chemical reaction simulated with kinetic Monte Carlo). Finally, we believe that there is room for improvement in the path sampling techniques for stochastic dynamics. We therefore restrict ourselves to the stochastic setting in this study.

To this date, the usual equilibrium sampling of paths with stochastic dynamics is done either with the usual shooting dynamics inspired from the corresponding algorithm for deterministic paths [13]; or with the so-called "noise history" algorithm introduced in [9], which relies on the description of paths as a starting point and the sequence of random numbers used to generate the trajectory. It is one of our aims here to relate both strategies and generalize them by introducing a new way to propose paths: namely by generating random numbers correlated with the ones used to generate the previous path. When the correlation is zero, the usual shooting dynamics is recovered. When the correlation is one everywhere except for some index along the path where it is zero, the noise-history algorithm is recovered. This generalization may be useful for example when the dynamics are too diffusive (Langevin dynamics in the high friction limit) since the shooting dynamics are inefficient in this limit; or to enhance the decorrelation of the paths generated using the noise history algorithm.

We also consider nonequilibrium sampling of paths, using some switching dynamics on paths [15], inspired from the now well-known Jarzynski out-of-equilibrium switching in phase-space [18, 19]. This switching can be performed whatever the underlying dynamics on paths. It can be used to transform a sample of unconstrained paths to reactive paths (ending up in some given region). This approach was already followed in [15], and allows to compute rate constants. However, the final sample of paths is very degenerate, and cannot be used as a reliable equilibrium sample of reactive paths. In the same vein, one could imagine doing simulated annealing on paths (simulated tempering on paths has already been investigated in [31]), in order to obtain typical transition paths at temperatures where direct sampling is not feasible. However, unless the annealing process is very slow, the final sample is usually not correctly distributed. We therefore also present the application to path sampling of a birth/death process, the so-called "Interacting Particle System" (IPS), already used in [26] in the field of molecular dynamics to compute regular phase space properties. This methodology is widely used in the fields of Quantum Monte Carlo [4, 25] or Bayesian Statistics, where it is referred to as Sequential Monte Carlo [14]. It allows, through some selection of the paths during the nonequilibrium switching at a finite rate, to precisely reequilibrate the paths distribution at all times. Such a reequilibration is of paramount importance for the end sample to be distributed according to the canonical measure on paths. Besides, since the sample of paths follows the canonical distribution at all times, the properties of interest can be computed in a single simulation for a whole range of values. For example, the rate constant could be obtained for a whole range of temperatures, which allows to compute the activation energy following the method presented in [10].

The paper is organized as follows. We first present the path ensemble in section 2, and turn to equilibrium sampling of paths in section 3. We introduce in particular in section 3.3 the "brownian tube" proposal function which generalizes the previous algorithms for path sampling with stochastic dynamics, and compare this new proposal functions to the previous ones using some two-level sampling indicators (for the local sampling, see section 3.4 where an abstract measure of diffusion in path space is introduced). Finally, we present in section 4 the switching dynamics on paths, with the IPS extension enabling a reequilibration of the paths distribution at all times, even when the switching is done at a finite rate (see section 4.2).

2 The path ensemble with stochastic dynamics

2.1 The canonical measure on discretized paths

We consider a system of N particles, with mass matrix $M = \text{Diag}(m_1, \dots, m_N)$, described by a configuration variable $q = (q_1, \dots, q_N)$, and a momentum variable $p = (p_1, \dots, p_N)$. The dimension of the space is denoted by d , so that $q_i, p_i \in \mathbb{R}^d$ for all $1 \leq i \leq N$. We consider stochastic dynamics of the form

$$dX_t = b(X_t) dt + \Sigma dW_t, \quad (1)$$

where the variable X_t represents either the configurational part q_t , or the full phase space variables (q_t, p_t) . The function b is the force field, the matrix Σ is the magnitude of the random forcing,

and W_t is a standard Brownian motion (the dimension of W_t depending on the dynamics used).

We restrict ourselves in this study to the most famous stochastic dynamics used in practice, namely the Langevin dynamics

$$\begin{cases} dq_t &= M^{-1} p_t dt, \\ dp_t &= -\nabla V(q_t) dt - \gamma M^{-1} p_t dt + \sigma dW_t, \end{cases} \quad (2)$$

where W_t denotes a standard dN -dimensional Brownian motion, and with the fluctuation-dissipation relation $\sigma^2 = 2\gamma/\beta$. In this case, the variable $x = (q, p)$ describes the system and the energy is given by the Hamiltonian $E(x) = H(q, p) = V(q) + \frac{1}{2}p^T M^{-1}p$. Some studies (see *e.g.* [36]) however resort to the overdamped Langevin dynamics

$$dq_t = -\nabla V(q_t) dt + \sqrt{\frac{2}{\beta}} dW_t,$$

in which case $x = q$ and $E(x) = V(q)$. The ideas presented in the sequel can of course be straightforwardly extended to this case.

In practice, the dynamics have to be discretized. Considering a time step Δt and a trajectory length $T = L\Delta t$, a discrete trajectory is then defined through the sequence

$$x = (x_0, \dots, x_L).$$

Its weight is

$$\pi(x) = Z_L^{-1} \rho(x_0) \prod_{i=0}^{L-1} p(x_i, x_{i+1}), \quad (3)$$

where $\rho(x_0) = Z_0^{-1} e^{-\beta E(x_0)}$ is the Boltzmann weight of the initial configuration, $p(x_i, x_{i+1})$ is the probability that the system is in the state x_{i+1} conditionally that it starts from x_i , and Z_L is a normalization constant. This conditional probability depends on the discretization of the dynamics used.

Denoting by $\mathbf{1}_A(x)$, $\mathbf{1}_B(x)$ the indicator functions of some sets A, B defining respectively the initial and the final states, the probability of a given *reactive* path between the sets A and B is then

$$\pi_{AB}(x) = Z_{AB}^{-1} \mathbf{1}_A(x_0) \rho(x_0) \prod_{i=0}^{L-1} p(x_i, x_{i+1}) \mathbf{1}_B(x_L). \quad (4)$$

Transition Path Sampling [11, 13] aims at sampling the measure¹ π_{AB} , using in particular Monte-Carlo moves of Metropolis-Hastings type.

2.2 Discretization of the dynamics

We present here a possible discretization of the Langevin dynamics, and the corresponding transition probability $p(x_i, x_{i+1})$. This discretization, called “Langevin Impulse” [27], relies on an operator splitting technique, and is more appealing from a theoretical viewpoint than previous discretizations (such as the BBK algorithm [6], or schemes proposed in [2]). For particles of equal masses (up to a rescaling of time, $M = \text{Id}$; the extension to the general case is straightforward), the numerical scheme we use here reads [27]:

$$\begin{cases} p_{i+1/2} &= p_i - \frac{\Delta t}{2} \nabla V(q_i), \\ q_{i+1} &= q_i + c_1 p_{i+1/2} + U_{1,i}, \\ p_{i+1} &= c_0 p_{i+1/2} - \frac{\Delta t}{2} \nabla V(q_{i+1}) + U_{2,i}, \end{cases} \quad (5)$$

¹Notice that the measure $\pi_{AB} \equiv \pi_{AB}^{L, \Delta t}$ depends in fact explicitly on the length of the paths, and of the time steps used in practice.

with

$$c_0 = \exp(-\gamma\Delta t), \quad c_1 = \frac{1 - \exp(-\gamma\Delta t)}{\gamma}.$$

The centered gaussian random variables $(U_{1,i}, U_{2,i})$ with $U_{k,i} = (u_{k,i}^1, \dots, u_{k,i}^{dN})$ are such that

$$\mathbb{E}[(u_{1,i}^l)^2] = \sigma_1^2, \quad \mathbb{E}[(u_{2,i}^l)^2] = \sigma_2^2, \quad \mathbb{E}[u_{1,i}^l \cdot u_{2,i}^l] = c_{12}\sigma_1\sigma_2,$$

with

$$\sigma_1^2 = \frac{\Delta t}{\beta\gamma} \left(2 - \frac{3 - 4e^{-\gamma\Delta t} + e^{-2\gamma\Delta t}}{\gamma\Delta t} \right), \quad \sigma_2^2 = \frac{1}{\beta} (1 - e^{-2\gamma\Delta t}), \quad c_{12}\sigma_1\sigma_2 = \frac{1}{\beta\gamma} (1 - e^{-\gamma\Delta t})^2.$$

In practice, the random vectors $(U_{1,i}, U_{2,i})$ are computed from standard gaussian random numbers $(G_{1,i}, G_{2,i})$ with $G_{k,i} = (g_{k,i}^1, \dots, g_{k,i}^{dN})$:

$$u_{1,i}^l = \sigma_1 g_{1,i}^l, \quad u_{2,i}^l = \sigma_2 \left(\sqrt{1 - c_{12}^2} g_{2,i}^l + c_{12} g_{1,i}^l \right). \quad (6)$$

We will always denote by G standard gaussian random vectors in the sequel, whereas the notation U refers to non-standard gaussian random vectors.

Denoting by

$$d_1 \equiv d_1((q_{i+1}, p_{i+1}), (q_i, p_i)) = \left| q_{i+1} - q_i - c_1 p_i + c_1 \frac{\Delta t}{2} \nabla V(q_i) \right|,$$

$$d_2 \equiv d_2((q_{i+1}, p_{i+1}), (q_i, p_i)) = \left| p_{i+1} - c_0 p_i + \frac{\Delta t}{2} (c_0 \nabla V(q_i) + V(q_{i+1})) \right|,$$

the conditional probability $p((q_{i+1}, p_{i+1}), (q_i, p_i))$ to be in the state $x_{i+1} = (q_{i+1}, p_{i+1})$ starting from $x_i = (q_i, p_i)$ reads

$$p(x_{i+1}, x_i) = Z^{-1} \exp \left[-\frac{1}{2(1 - c_{12}^2)} \left(\left(\frac{d_1}{\sigma_1} \right)^2 + \left(\frac{d_2}{\sigma_2} \right)^2 - 2c_{12} \left(\frac{d_1}{\sigma_1} \right) \left(\frac{d_2}{\sigma_2} \right) \right) \right] \quad (7)$$

where the normalization constant is $Z = \left(2\pi\sigma_1\sigma_2\sqrt{1 - c_{12}^2} \right)^{-d}$.

3 Equilibrium sampling of the path ensemble

The most popular way to sample paths is to resort to a Metropolis-Hastings scheme [20, 16]. Other approaches may be considered in some cases, see [13] for a review of alternative approaches. Those approaches however require some force evaluation (see *e.g.* [11] for a Langevin dynamics in phase space in the case of a toy two-dimensional problem). But the force exerted on a path is proportional to $\nabla(\ln \pi)$, and is difficult to compute in general since it requires the evaluation of second derivatives of the potential in conventional phase space.

We first recall the general structure of the Metropolis-Hastings algorithm, and precise some of its specificities, especially when sampling reactive paths. We then recall a usual technique to propose paths in section 3.2, and generalize it in section 3.3. We finally propose some benchmarks to compare the efficiencies of all these proposal functions.

3.1 Metropolis-Hastings sampling techniques for path sampling

For a probability measure π on the discretized path ensemble (such as (3) or (4)), a Metropolis-Hastings scheme is defined as a Markov chain with transition probability kernel

$$P(x, dy) = r(x, y) \mathcal{P}(x, y) dy + \left(1 - \int r(x, y') \mathcal{P}(x, y') dy' \right) \delta_x, \quad (8)$$

where the density $r(x, \cdot)$ is given by

$$r(x, y) = \min \left(1, \frac{\pi(y)\mathcal{P}(y, x)}{\pi(x)\mathcal{P}(x, y)} \right). \quad (9)$$

The function \mathcal{P} is the proposal function (It is more commonly called 'generation probability' in the field of molecular simulation). In words, the path y is proposed with probability $\mathcal{P}(x, y)$ from x , and accepted with probability $r(x, y)$, rejected otherwise.

The measure π is by construction an invariant measure of the corresponding Markov chain, and P is the transition kernel. For all $n \geq 0$, $P^n(x, \mathcal{A})$ is the probability to reach the set \mathcal{A} in n steps starting from x (recall that $P^n(x, \cdot)$ is a probability measure for all $n \geq 0$). If for all x, y , there exists $n \geq 1$ such that $P^n(x, y) > 0$, and the chain is aperiodic, then the Markov chain is ergodic [21] (We refer to [7] for an introduction to ergodicity issues for sampling schemes in the field of Molecular Dynamics).

The key point in all Metropolis-Hastings schemes is to find an efficient proposal function. In particular, there is always a trade-off between the acceptance and the decorrelation rate of the Markov chain. Indeed, if the acceptance rate is low, the obtained sample is degenerate, and not statistically confident. On the other hand, to increase the acceptance rate, more correlated iterations can be used. In this case the method is more likely to remain trapped in local minima, and the numerical ergodicity rate may be slow. In many situations, the optimal acceptance rate is around 1/2. This heuristic rule can be made rigorous in some situations (see e.g. [24] where the optimal acceptance rate is shown to be 0.574 for a specific Metropolis-Hastings scheme based on a Euler-Maruyama proposition, in the limit when the dimension of the phase-space goes to infinity).

In the case of reactive paths, a study of the acceptance rate asks to decompose the acceptance/rejection procedure in two successive steps: (i) the proposition of a path starting from A and going to B ; (ii) the acceptance or rejection of such a path according to the Metropolis-Hastings scheme. The difficult step is the first one, since paths bridging A and B are only a (small) subset of the whole path space. In particular, diffusive dynamics such as the overdamped Langevin dynamics are often not convenient to propose bridging paths; the situation is however better for dynamics with some inertia, such as the Langevin dynamics. When the paths are constructed using deterministic dynamics (NVE case), some studies have shown that the optimal acceptance rate is about 40 % for the cases under consideration [13].

For path sampling with stochastic dynamics, the "shooting" proposal function is classically used [13]. However, even for moderate values of the friction coefficient γ in the Langevin dynamics, this proposal function may have low acceptance rates, especially if the dimension of the system is high or/and the barriers to cross are large. An alternative way of proposing paths, relying on the so-called "noise history" of the paths [9] (*i.e.* the sequence of random numbers used to generate the trajectory from a given starting point) is to change only one of the random numbers used and to keep the others. In this case, a high acceptance rate is expected, but the paths generated may be very correlated.

A natural generalization of both approaches is to rely on the continuity of the dynamics with respect to the random noise forcing, and to propose a new trajectory by generating new random numbers correlated with the previous one. We call this approach the "brownian tube" proposal. In this case, an arbitrary acceptance rate can be reached, and there is room for optimizing the parameters in order to really tune the efficiency of the sampling.

3.2 The shooting proposal function

The shooting technique described in [13, section 3.1.5] consists in the three following steps, starting from a path x^n :

- select an index $0 \leq i \leq L$ according to discrete probabilities $(w_i)_{0 \leq i \leq L}$ (for example a uniform probability distribution can be considered, unless one wants to increase trial moves starting from certain regions, for example the assumed transition region);

- generate a new path (y_{i+1}, \dots, y_L) forward in time, using the stochastic dynamics (2), with a new set of independently and identically distributed (i.i.d.) gaussian random numbers $(U_j^{n+1})_{i+1 \leq j \leq L-1}$;
- generate a new path (y_{i-1}, \dots, y_0) backward in time, using a discretized "backward" stochastic dynamics corresponding to (2), with a new set of i.i.d. gaussian random numbers $(\bar{U}_j^{n+1})_{0 \leq j \leq i-1}$;
- set $x^{n+1} = y$ with probability $r(x^n, y)$, otherwise set $x^{n+1} = x^n$.

The “backward” part of the trajectory can be computed using some backward integration (resorting to negative time steps), but the associated schemes are often unstable [28]. Therefore, a more appropriate method is to resort to *time reversal*: The forward dynamics are used to generate the points y_i from y_{i+1} in a time-reversed manner. This means that variables odd with respect to time reversal (such as momenta) are inverted, and variables even with respect to time reversal (such as positions) are kept constant. Denoting by \mathcal{S} the reversal operator, $\mathcal{S}y_i = (q_i, -p_i)$ when $y_i = (q_i, p_i)$ for Langevin dynamics. The usual one-step integrator $\Phi_{\Delta t}$ is then considered to integrate the corresponding trajectory:

$$y_i = (\mathcal{S} \circ \Phi_{\Delta t} \circ \mathcal{S})y_{i+1}.$$

The time-reversed conditional probability $\bar{p}_{\text{TR}}(y_{i+1}, y_i)$ to go from y_{i+1} to y_i is

$$\bar{p}(y_{i+1}, y_i) = \bar{p}_{\text{TR}}(y_{i+1}, y_i) = p(\mathcal{S}y_{i+1}, \mathcal{S}y_i).$$

We will always denote in the sequel the random numbers used in this process by \bar{U} . The probability of generating a path $y = (y_0, \dots, y_L)$ from x , shooting forward and backward from the i -th index, is then

$$\mathcal{P}(x, y) = \prod_{j=0}^{i-1} \bar{p}(y_{j+1}, y_j) \prod_{j=i+1}^L p(y_{j-1}, y_j). \quad (10)$$

Notice that the previous path x is present only through the term $y_i = x_i$. It then follows

$$r(x, y) = \min(1, \mathbf{1}_A(y_0) \mathbf{1}_B(y_L) c_{\text{exact}}(x, y)),$$

with

$$c_{\text{exact}}(x, y) = \frac{\rho(y_0)}{\rho(x_0)} \prod_{j=0}^{i-1} \frac{p(y_j, y_{j+1})}{\bar{p}(y_{j+1}, y_j)} \frac{\bar{p}(x_{j+1}, x_j)}{p(x_j, x_{j+1})}. \quad (11)$$

It is clear that, for reasonable discretizations, $P^2(x, y) > 0$ for all paths x, y of positive probability (under mild assumptions on the potential) so that the corresponding Markov chain is irreducible. Since the measure (4) is left invariant by the dynamics (this is a classical property of Metropolis-Hastings scheme), the corresponding Markov chain is ergodic [21]. Notice also that it is enough to consider only the forward or the backward integration steps for the ergodicity to hold, as long as both have a positive probability to occur (and that the possible asymmetry in the corresponding probabilities is accounted for).

In some cases, the microscopic reversibility ratio

$$R_{\text{rev}}(y_i, y_{i+1}) = \frac{\rho(y_i) p(y_i, y_{i+1})}{\rho(y_{i+1}) \bar{p}(y_{i+1}, y_i)}$$

is close to 1, so that $c_{\text{exact}}(x, y) \simeq 1$ and the acceptance/rejection step is greatly simplified. However, this assumption should always be checked carefully using some preliminary runs since it is sometimes the case that, even if the reversibility ratio R_{rev} is close to 1 pointwise (with a good approximation), it may be false that $c_{\text{exact}}(x, y) \simeq 1$ along the path, especially if the paths are long (see [28] for a more systematic study of this point).

3.3 The brownian tube proposal function

A path can also be characterized uniquely by the initial point x_0 and the realization of the brownian process W_t in (1). When discretized, the paths are then uniquely determined by the sequence of standard gaussian random vectors $U = (U_0, \dots, U_{L-1})$ used to generate the trajectories using (5) (or any discretization of another SDE). This was already noted in [9], where a new trajectory was proposed selecting an index at random and changing only the gaussian random number associated with this index.

Since the trajectory is continuous with respect to the realizations of the brownian motion, any convenient small perturbation of the sequence of random numbers is expected to generate a path close to the initial path. Still denoting by $p(x_i, x_{i+1})$ the probability to generate a point x_{i+1} in phase-space starting from x_i , using the gaussian random vectors U_i and \bar{U}_i obtained from standard gaussian random vectors G_i and \bar{G}_i , the transition probabilities for all classical discretizations we consider can be written as

$$p(x_i, x_{i+1}) = Z^{-1} \exp\left(-\frac{1}{2} G_i^T \Gamma G_i\right), \quad \bar{p}_{\text{TR}}(x_{i+1}, x_i) = Z^{-1} \exp\left(-\frac{1}{2} \bar{G}_i^T \Gamma \bar{G}_i\right)$$

where Z is a normalization constant. In the case of the discretization (5) of the Langevin equation for example, $\Gamma = V^T V$ where the matrix V allows to recast the correlated gaussian random vectors $U_i = (U_{1,i}, U_{2,i})$ (or \bar{U}_i) as standard and independent gaussian random numbers G_i (or \bar{G}_i) through the transformation $U_i = V G_i$ (or $\bar{U}_i = V \bar{G}_i$) with (see Eq. (7))

$$V = \begin{pmatrix} \sigma_1^{-1} \text{Id}_{dN} & 0 \\ \frac{c_{12}}{\sigma_1 \sqrt{1 - c_{12}^2}} \text{Id}_{dN} & \frac{1}{\sigma_2 \sqrt{1 - c_{12}^2}} \text{Id}_{dN} \end{pmatrix}.$$

The idea is then to modify the standard gaussian vectors G_i by an amount $0 \leq \alpha_i \leq 1$ as

$$\tilde{G}_i = \alpha_i G_i + \sqrt{1 - \alpha_i^2} R_i \quad (12)$$

where R_i is a $2dN$ -dimensional standard gaussian random vector. A fraction α_i is associated with each configuration x_i along the path. The usual shooting dynamics is recovered with $\alpha_i = 0$ for all i (all the Brownian increments are uncorrelated with respect to the Brownian increments of the modified path), whereas the so-called 'noise history' algorithm proposed in [9] corresponds to $\alpha_i = 0$ for all i but one i_0 for which $\alpha_{i_0} = 1$ (in this case, all the Brownian increments but one are re-used).

The dynamics we propose looks like the shooting dynamics: first, a position $0 \leq k \leq L$ along the path is chosen at random; a coefficient α_i is then associated to each configuration along the path, and a random gaussian vector is proposed starting from the previous one using (12); finally, the corresponding trajectory is integrated forward from the k -th configuration to the L -th, and time-reversed from the k -th to the first, and an acceptance/rejection step is done according to (9).

It only remains to precise the proposition function $\mathcal{P}(x, y)$. Denoting by $(\bar{G}_i^x)_{0 \leq i \leq k-1}$, $(G_i^x)_{k \leq i \leq L-1}$ the standard random gaussian vectors associated with the path x (the first ones arise from the time reversed integration, the last ones from a usual forward integration), it follows

$$\mathcal{P}(x, y) = w_k \prod_{0 \leq i \leq k-1} p_{\alpha_i}(\bar{G}_i^x, \bar{G}_i^y) \prod_{k \leq i \leq L-1} p_{\alpha_i}(G_i^x, G_i^y),$$

where w_k denotes the probability to choose k as a shooting index, and

$$p_{\alpha}(G, \tilde{G}) = \left(\frac{1}{\sqrt{2\pi(1 - \alpha^2)}} \right)^d \exp\left(-\frac{(\tilde{G} - \alpha G)^T (\tilde{G} - \alpha G)}{2(1 - \alpha^2)} \right).$$

A tuning of the coefficients α_i can then be performed in order to get the best trade-off between acceptance (which tends to 1 in the limit $\alpha_i = 1$ for all i) and decorrelation (which arises in the

limit $\alpha_i \rightarrow 0$). An interesting idea could be that α has to be close to 1 in regions where the generating moves have a chaotic behavior (in the sense that even small perturbations to a path lead to large changes to this path), and could be smaller in regions where the generating moves have less impact on the paths (so as to increase the decorrelation). From a more practical point of view, possible approaches to obtain such a trade-off are to propose a functional form for the coefficients α_i and to perform short computations to optimize the parameters with respect to some objective function. Some simple choices for the form of the coefficients α_i , involving only one parameter (so that the optimization procedure is easier), are:

- constant coefficients $\alpha_i = \alpha$;
- set $\alpha_i = 1$ far from the shooting index, and α_i close to 0 near the shooting index. This can be done by considering $\alpha_i = \min(1, K|i - k|)$ for some $K \geq 0$.

From our experience, the efficiency is robust enough with respect to the choice of the decorrelation coefficients α_i . Notice also that the second functional form allows to recover both the usual shooting and the noise-history algorithm, respectively in the regimes $K \rightarrow 0$ and $K \geq 1$. It is therefore expected that, optimizing the efficiency with respect to $K \in [0, 1]$, both the shooting algorithm and the noise-history algorithm should be outperformed.

3.4 Intrinsic measure of efficiency

Our aim here is to propose some abstract measure of decorrelation between the paths, so as to measure some diffusion in path space. This approach complements the convergence tests based on some observable of interest for the system. We refer to [13] for some examples of relevant quantities to monitor (and applications to path sampling with deterministic dynamics), and to section 3.5 for some numerical results for stochastic dynamics.

The intrinsic decorrelation is related to the existence of some distance or norm on path space. Given a distance function $d(x, y)$, the quantity

$$D_p(n) = \left(\int \int [d(y, x)]^p P^n(x, dy) d\pi(x) \right)^{1/p}$$

(with $p \geq 1$) precises the *average* amount of decorrelation with respect to the distance d for the measure π on the path ensemble. Notice that two averages are taken: one over the initial paths x , and another over all the realizations of the Monte Carlo iterations starting from x (*i.e.* over all the possible end paths y , weighted by the probability to end up in y starting from x). In practice, assuming ergodicity, $D_p(n)$ is computed as

$$D_p(n) = \lim_{N \rightarrow +\infty} \left(\frac{1}{N} \sum_{k=1}^N d^p(x^{k+n}, x^k) \right)^{1/p}.$$

Usual choices for p are $p = 1$ or $p = 2$. This last case is considered in [8] since a diffusive behavior over the space is expected with stochastic dynamics, the most efficient algorithms having the largest diffusion constants $\lim_{n \rightarrow +\infty} \sqrt{D_2(n)/n}$.

It then only remains to precise the distance d , which depends on the system of interest. Some simple choices are to

- consider a (weighted) norm $\|\cdot\|$ on the whole underlying phase-space (for position or position/momenta variables) and set

$$d(x, y) = \left(\frac{1}{L} \sum_{i=0}^L \omega_i \|x_i - y_i\|^{p'} \right)^{1/p'}$$

with $p' \geq 1$;

- consider only a projection of the configurations onto some submanifold, such as the level sets of a given (not necessarily completely relevant) reaction coordinate or order parameter ξ :

$$d(x, y) = \left(\frac{1}{L} \sum_{i=0}^L \omega_i |\xi(x_i) - \xi(y_i)|^{p'} \right)^{1/p'},$$

with $p' \geq 1$.

- align the paths projected onto some submanifold around a given value of the reaction coordinate ξ :

$$d(x, y) = \left(\frac{1}{2K+1} \sum_{i=-K}^K \omega_i |\xi(x_{I+i}) - \xi(y_{J+i})|^{p'} \right)^{1/p'}, \quad (13)$$

with $p' \geq 1$, and I, J such that $\xi(x_I) = \xi(x_J) = \xi^*$ where ξ^* is fixed in advance (for example, if A is characterized by $\xi = 0$ and B by $\xi = 1$, then ξ^* could be $1/2$). The integer K represents some maximal window frame so that the distance is really restricted to a region around the expected or assumed transition point. In the case when $J - K, I - K < 0$ or $J + K, I + K > L$, the sum is accordingly restricted to less than $2K + 1$ points.

The weights ω_i should be non-negative in all cases.

A reasonable choice for non-trivial systems is for example to use (13) with $p' = 1$ and $\omega_i = 1$. This approach ensures that the decorrelations arising in the initial and final basins A and B are discarded, and that only the decorrelation arising near the transition region are important. In this sense, we term this decorrelation as 'local decorrelation' since we measure how different the transition mechanisms are. As a measure of 'global decorrelation', we will consider the transition times. A numerical study based on those lines is presented in section 3.5.

3.5 Numerical results

We test the different proposal functions on a model system of conformational changes influenced by solvation. We consider a system composed of N particles in a periodic box of side length l_0 , interacting through the purely repulsive WCA pair potential [12, 29]:

$$V_{\text{WCA}}(r) = \begin{cases} 4\epsilon \left[\left(\frac{\sigma}{r} \right)^{12} - \left(\frac{\sigma}{r} \right)^6 \right] + \epsilon & \text{if } r \leq r_0, \\ 0 & \text{if } r > r_0, \end{cases}$$

where r denotes the distance between two particles, ϵ and σ are two positive parameters and $r_0 = 2^{1/6}\sigma$. Among these particles, two (labeled 1 and 2 in the following) are designated to form a dimer while the remaining particles are solvent particles. Instead of the above WCA potential, the interaction potential between the particles in the dimer is a double-well potential

$$V_{\text{DW}}(r) = h \left[1 - \frac{(r - r_0 - w)^2}{w^2} \right]^2,$$

where h and w are two positive parameters. The potential V_{DW} exhibits two energy minima, one corresponding to the compact state where the bond length of the solute dimer is $r = r_0$, and one corresponding to the stretched state where the bond length of the solute dimer is $r(q) = r_0 + 2w$. The energy barrier separating both states is h . Figure 1 presents a schematic view of the system.

We consider the distance (13) for reactive paths ($\pi \equiv \pi_{AB}$ in this case), using $p = p' = 1$ and $\omega_i = 1$, $\xi(q) = |q_1 - q_2|$, $\xi^* = r_0 + w$. We use the parameters $L = 500 \Delta t$, $\beta = 1$, $N = 16$ particles of masses 1, $l_0 = 1.3$, $\sigma = 1$, $\epsilon = 1$, $w = 0.5$, $\Delta t = 0.0025$, with the sets $A = \{\xi(q) \leq r_0 + 0.6w\}$, $B = \{\xi(q) \geq r_B = r_0 + 1.4w\}$ and averaging over a total of $n = 5 \times 10^4$ Monte Carlo moves. We set $K = 30$ since the typical length of the transitions is about 60 time steps with the parameters used here.

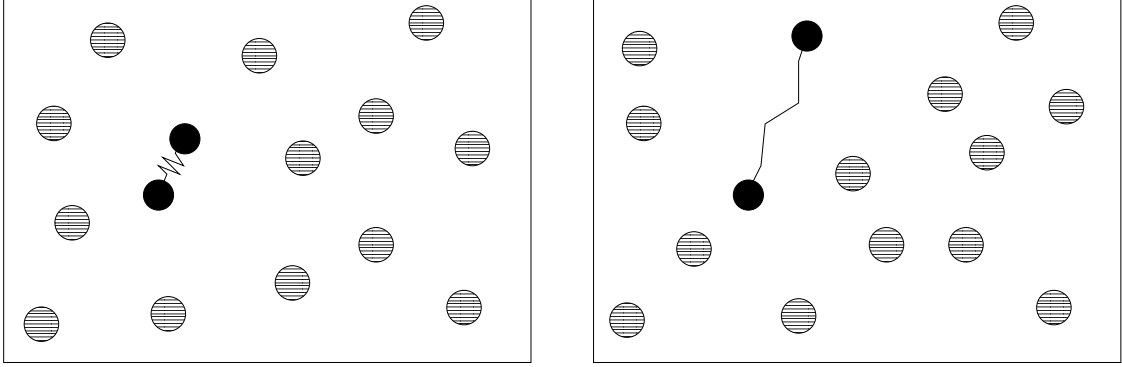


Figure 1: Schematic views of the system, when the diatomic molecule is in the compact state (Left), and in the stretched state (Right). The interaction of the atoms forming the molecule is described by a double well potential, all the other interactions are of WCA form.

h	5	10	15
Shooting	24.4	18.1	15.2
Noise history	96.7	85.7	81.2
Brownian tube ($\alpha_i = 0.8$)	47.2	48.1	33.0

Table 1: Acceptance rate (%) as a function of h for the three proposal functions considered.

We also consider the correlation in the transition times. We denote by $\tau(x)$ the transition index of some path x . Here, those indexes τ are such that $\xi(q_{\tau\Delta t}) = \xi^*$. The correlation function for this observable is therefore, in the case of reactive paths,

$$C(n) = \frac{\int \int (\tau(y) - \langle \tau \rangle_{\pi_{AB}})(\tau(x) - \langle \tau \rangle_{\pi_{AB}}) P^n(x, dy) d\pi_{AB}(x)}{\int (\tau(x) - \langle \tau \rangle_{\pi_{AB}})^2 d\pi_{AB}(x)},$$

with $\langle \tau \rangle_{\pi_{AB}} = \int \tau(x) d\pi_{AB}(x)$. This observable is in some sense complementary to the measure of decorrelation in the transition zone defined above since it measures some global spatial decorrelation of the paths. In practice, assuming ergodicity, C is approximated as

$$C(n) = \lim_{N \rightarrow +\infty} \frac{\frac{1}{N} \sum_{k=1}^N \tau(x^{n+k}) \tau(x^k) - \left(\frac{1}{N} \sum_{k=1}^N \tau(x^{n+k}) \right) \left(\frac{1}{N} \sum_{k=1}^N \tau(x^k) \right)}{\frac{1}{N} \sum_{k=1}^N \tau(x^k)^2 - \left(\frac{1}{N} \sum_{k=1}^N \tau(x^k) \right)^2}.$$

Figures 2 to 4 present some plots of $D(n)$ and $C(n)$ for $h = 5, 10, 15$, for the usual shooting dynamics, the noise-history algorithm, and the brownian tube proposal (with $\alpha_i = 0.8$ for all i). The average acceptance rates are also presented in Table 1. Notice that no shifting moves [13] are used in order to compare the intrinsic efficiencies of the proposal functions. It is likely that these moves would help improving the decorrelation rate of the sampling.

For the shooting algorithm, many paths are rejected so that the local decorrelation (measured by $D(n)$) is rather poor, especially at short algorithmic times and for high barriers (in any cases, lower than for the brownian tube proposal). But when a path is accepted, it is already very decorrelated from the previous one, so that the global decorrelation (measured by $C(n)$) is indeed decreasing rapidly enough. For the noise-history algorithm, the picture is somewhat inverted: since the acceptance rate is very high, even for high barriers, the local decorrelation is quite

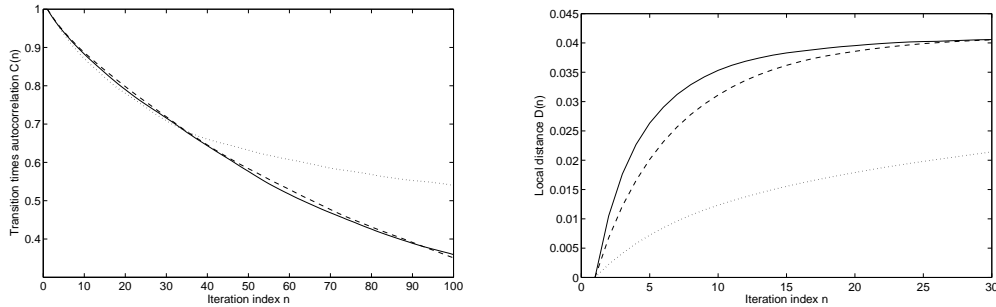


Figure 2: Comparison of efficiencies for different Metropolis-Hastings proposal moves for $h = 5$. Left: Plot of the correlation of the transition times $C(n)$ (related to some global sampling efficiency). Right: Plot of $D(n)$ (local sampling efficiency) for the brownian tube proposal with $\alpha \equiv 0.8$ (solid line), usual shooting dynamics (dashed line), and noise history (dotted line).

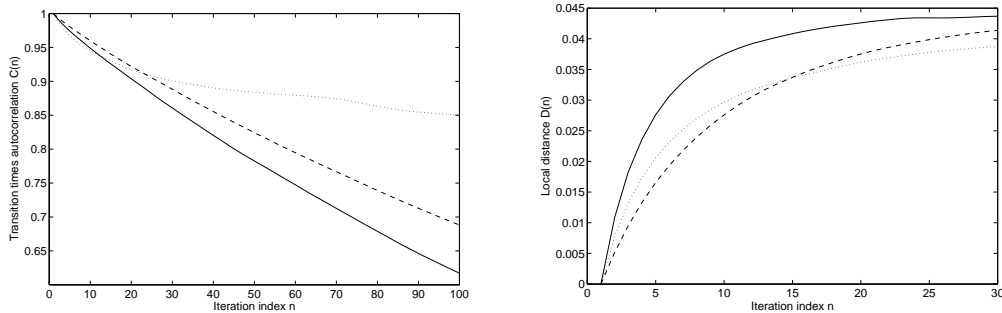


Figure 3: Comparison of efficiencies for different Metropolis-Hastings proposal moves for $h = 10$.

efficient, but the global decorrelation is not since small local changes make it difficult to change the global features of the paths. The brownian tube approach tries to balance the local and global decorrelations. This is also reflected by a more balanced acceptance/rejection rate.

In conclusion, the brownian tube proposal with the above correlation function is the most efficient sampling scheme in the case considered here. The efficiency could be further increased by a more systematic tuning of the parameters of the correlation factors α_i , possibly depending on the shooting index k . In general, since the usual proposal functions are specific cases of the brownian tube proposal function, it is expected that there is always a parameter range such that this new algorithm outperforms the previous ones.

4 (Non)equilibrium sampling of the path ensemble

The previous section was dealing with equilibrium sampling of paths. However, when (free) energy barriers in path space are large, direct sampling of paths can be inefficient, since the existence of metastable path sets may considerably slow down the numerical convergence. It is therefore appealing to perform some kind of *simulated annealing* on paths. A regular simulated annealing strategy would be to first sample paths at a higher temperature, and then to cool the sample to the target temperature (see [31] for a simulated tempering version of such an idea). Reactive paths can also be obtained by constraining progressively the paths to end up in B . This approach

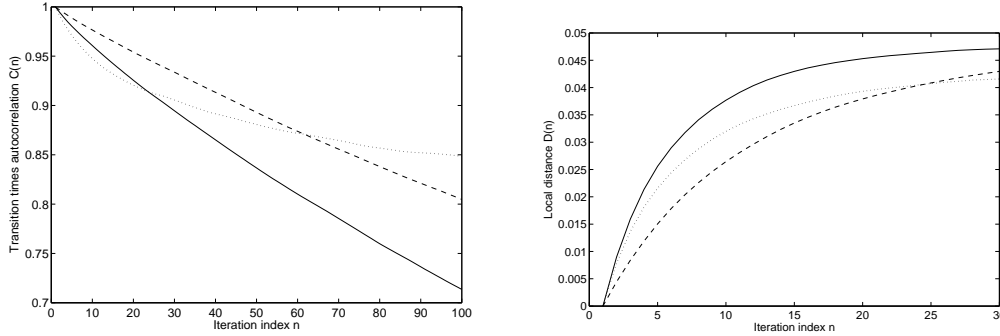


Figure 4: Comparison of efficiencies for different Metropolis-Hastings proposal moves for $h = 15$.

also has the nice feature that it does not ask for an initial guess to start sampling π_{AB} . Finally, a byproduct of such a switching is the ratio of partition functions in path space

$$C(L\Delta t) = \frac{Z_{AB}(L\Delta t)}{Z_A(L\Delta t)}, \quad (14)$$

where Z_A, Z_{AB} are such that

$$\pi_A(x) = Z_A(L\Delta t)^{-1} \mathbf{1}_A(x_0) \rho(x_0) \prod_{i=0}^{L-1} p(x_i, x_{i+1}),$$

and

$$\pi_{AB}(x) = Z_{AB}(L\Delta t)^{-1} \mathbf{1}_A(x_0) \rho(x_0) \prod_{i=0}^{L-1} p(x_i, x_{i+1}) \mathbf{1}_B(x_L)$$

are probability measures. The function C in (14) has to be computed at least once to obtain rate constants in practice [13]. The associated free-energy difference in path space is $\Delta F_{A \rightarrow AB}(L\Delta t) = -\ln(C(L\Delta t))$.

We start this section by recalling the extension of the classical switching dynamics for nonequilibrium dynamics in phase space to nonequilibrium switching between path ensembles [15]. This method is convenient to compute free energy differences, but the final sample of paths obtained is very degenerate. We therefore present in section 4.2 the application to path sampling of a birth/death process introduced in [25, 26], which allows to keep the sample at equilibrium at all times during the switching. This equilibration may be important in some cases to compute the right free energy values [26], and allows in any cases to end up with a non-degenerate sample of paths and reduce the empirical variance. We will focus in the sequel on switching from constrained to unconstrained paths, but an extension to simulated annealing (cooling process) is straightforward.

4.1 Switching between ensembles of paths

We present in this section the approach of [15], where the switching from unconstrained to constrained path ensembles is done by enforcing progressively the constraint on the end point of the path over a time interval $[0, T]$. The constraint is usually parametrized using some order parameter. This order parameter is the same as the one used for usual computation of reaction rates in the TPS framework (and even for more advanced techniques such as Transition Interface Sampling (TIS) [34, 33]). The point is that this approximate order parameter needs not to be a “good” reaction coordinate (or a complete one) since the general path sampling approach should

help to get rid of some problems arising from a wrong choice of order parameter (see *e.g.* [32] for a recent study on this topic).

Assuming an order parameter is given, we can consider a switching schedule $\lambda = (\lambda^0, \dots, \lambda^n)$ such that $\lambda^0 = 0$ and $\lambda^n = 1$ and a family of functions h_λ such that

$$h_0 = \mathbf{1}, \quad h_1 = \mathbf{1}_B.$$

We also introduce the family of measures associated with the functions h_λ :

$$\pi_\lambda(x) = Z_{L,\lambda}^{-1} \mathbf{1}_A(x_0) \rho(x_0) \prod_{i=0}^{L-1} p(x_i, x_{i+1}) h_\lambda(x_L). \quad (15)$$

We omit in the sequel the explicit dependence of the partition functions Z on L and Δt . An energy $\mathcal{E}_\lambda(x)$ can then formally be associated to a path x as

$$\pi_\lambda(x) = Z_{L,\lambda}^{-1} e^{-\mathcal{E}_\lambda(x)}.$$

The aim is to sample from $\pi_1 \equiv \pi_{AB}$, which is usually a difficult task, and sometimes not directly feasible. It may be easier to use a sample of $\pi_0 = \pi_A$ (which is much easier to obtain), and to transform it through some switching dynamics into a weighted sample of π_1 . Starting from a path $x^{k,0}$, the weight factor for a resulting path $x^{k,n}$ is of the form $e^{-W^{k,n}}$ where $W^{k,n}$ is the work exerted on an unconstrained path to constrain it to end in B . We now precise the way the work is computed.

Consider an unconstrained initial path $x^0 = (x_0^0, \dots, x_L^0)$ sampled according to π_0 , and a discrete schedule $(\lambda^0, \dots, \lambda^n)$. The dynamics in path space is as follows:

Algorithm 4.1 (See Ref. [15]) *Starting from $W^0 = 0$ and $m = 0$,*

- *Replace λ^m by λ^{m+1} ;*
- *Update the work as $W^{m+1} = W^m + \mathcal{E}_{\lambda^{m+1}}(x^m) - \mathcal{E}_{\lambda^m}(x^m)$;*
- *Do a Monte Carlo path sampling move using a Metropolis-Hastings scheme with the measure $\pi^{\lambda^{m+1}}$ (using for example the usual shooting moves with a Langevin dynamics, or the Monte Carlo move designed for path switching presented in Appendix A), so that the current path x^m is transformed into the new path x^{m+1} .*

This procedure is repeated for independent initial conditions $x^{k,0}$, so that a sample of M end paths $(x^{1,n}, \dots, x^{M,n})$ with weights $(e^{-W^{1,n}}, \dots, e^{-W^{M,n}})$ is obtained. Besides, an estimation of the rate constant is given by the exponential average

$$C_M(L\Delta t) = -\ln \left(\frac{1}{M} \sum_{k=1}^M e^{-W^{k,n}} \right),$$

and it can be shown that $C_M \rightarrow C$ when $M \rightarrow +\infty$.

Since the realizations of the switching procedure are independent provided the initial conditions are independent, the random variables $\{e^{-W^{k,n}}\}_k$ are i.i.d. A confidence interval can be obtained for C_M as

$$C_{M,\sigma_c}^- \leq C_M \leq C_{M,\sigma_c}^+, \quad \text{with } C_{M,\sigma_c}^\pm = -\ln \left(\frac{1}{M} \sum_{k=1}^M e^{-W^{k,n}} \pm \sigma_c \sqrt{\frac{V_M}{M}} \right),$$

where the empirical variance is

$$V_M = \frac{1}{M} \sum_{k=1}^M \left(e^{-W^{k,n}} - \frac{1}{M} \sum_{l=1}^M e^{-W^{l,n}} \right)^2.$$

A confidence interval on the free energy difference is then

$$-\ln C_{M,\sigma_c}^- \leq \Delta F_{A \rightarrow AB} \leq -\ln C_{M,\sigma_c}^+.$$

For example, the 95 % confidence interval corresponds to $\sigma_c = 1.96$.

Of course, it may be the case that the variance of the work distribution is large, so that only very few paths are relevant (and the confidence interval for the rate constant is large). Therefore, most computational effort is discarded in the end. A method enabling an on the fly sorting out of the irrelevant would be an interesting improvement of the method. Such a procedure could also concentrate the efforts on important transition tubes. The Interacting Particle Systems (IPS), already used in the context of nonequilibrium free energy differences [26], is such an approach.

4.2 Enhancing the number of relevant paths

We present here an extension of a birth/death process, introduced for equilibrating a simulated annealing process done at finite rate (and therefore out of equilibrium), to the case of path sampling. This procedure can be seen as a time continuous resampling, and avoids the degeneracy of the paths weights (see also the related population Monte-Carlo algorithms [17]). The idea of IPS is to switch several paths in parallel, and to attach exponentially distributed birth and death times to each path. The death time of the path is decreased when the work exerted on it is higher than the average work; when this time is zero, a new exponentially distributed death time is generated, the path is suppressed, and replaced by another path picked up at random among the other paths. The birth time of the path is decreased when the work exerted on it is lower than the average work; when this time is zero, a new exponentially distributed birth time is generated, another path picked up at random is suppressed, and is replaced by the path giving birth. In all cases (birth or death), the works attached to a path are kept. We refer to [26] for a proof of the consistency of the method.

Algorithm 4.2 *Consider an initial distribution $(x^{1,0}, \dots, x^{M,0})$ generated from π_0 . Generate independent times $\tau^{k,b}, \tau^{k,d}$ from an exponential law of mean 1. Consider two additional variables $\Sigma^{k,b}, \Sigma^{k,d}$ per replica, initialized at 0.*

- Replace λ^m by λ^{m+1} ;
- Update the works as $W^{k,m+1} = W^{k,m} + \Delta \mathcal{E}^{k,m} = W^{k,m} \mathcal{E}_{\lambda^{m+1}}(x^{k,m}) - \mathcal{E}_{\lambda^m}(x^{k,m})$, and compute the mean work update $\overline{\Delta \mathcal{E}}^m = M^{-1} \sum_{1 \leq k \leq M} \Delta \mathcal{E}^{k,m}$;
- (Diffusion step) Do a Monte Carlo path sampling move using a Metropolis-Hastings scheme with the measure $\pi_{\lambda^{m+1}}$, so that $x^{k,m}$ is transformed into $x^{k,m+1}$.
- (Birth/death process) Update the variables $\Sigma^{k,b}$ and $\Sigma^{k,d}$ as

$$\Sigma^{k,b} = \Sigma^{k,b} + \beta(\overline{\Delta \mathcal{E}}^m - \Delta \mathcal{E}^{k,m})^-,$$

and

$$\Sigma^{k,d} = \Sigma^{k,d} + \beta(\overline{\Delta \mathcal{E}}^m - \Delta \mathcal{E}^{k,m})^+.$$

(Death) If $\Sigma^{k,d} \geq \tau^{k,d}$, select an index $m \in \{1, \dots, M\}$ at random, and replace the k -th path by the m -th path. Generate a new time $\tau^{k,d}$ from an exponential law of mean 1, and set $\Sigma^{k,d} = 0$;

(Birth) If $\Sigma^{k,b} \geq \tau^{k,b}$, select an index $m \in \{1, \dots, M\}$ at random, and replace the m -th path by the k -th path. Generate a new time $\tau^{k,b}$ from an exponential law of mean 1, and set $\Sigma^{k,b} = 0$;

M	n	Backward	Forward	IPS (forward)
2000	2000	4.83 (4.61-5.02)	5.43 (5.28-5.61)	4.82 (4.78-5.85)
2000	5000	5.34 (5.04-5.58)	5.41 (5.32-5.50)	5.19 (5.16-5.23)
2000	10000	5.45 (5.32-5.58)	5.40 (5.34-5.46)	5.40 (5.36-5.43)
2000	15000	5.42 (5.35-5.49)	5.40 (5.35-5.45)	5.45 (5.42-5.48)

Table 2: Free energy differences $\Delta F_{A \rightarrow AB}$ computed for different switching lengths n , using a sample of $M = 2000$ paths. The results are presented under the form " $C_M (C_{M,\sigma_c}^- - C_{M,\sigma_c}^+)$ " with $\sigma_c = 1.96$ (the value corresponding to a 95 % confidence interval).

Then, each path has weight 1 in the end, and the final sample $(x^{1,n}, \dots, x^{M,n})$ is distributed according to $\pi_1 \equiv \pi_{AB}$. In this case, an estimation of the rate constant is given by the simple average

$$C_M(L\Delta t) = \frac{1}{M} \sum_{k=1}^M W^{k,n},$$

and it can be shown that $C_M \rightarrow C$ when $M \rightarrow +\infty$. A confidence interval for the free energy difference can be obtained as in section 4.1 as

$$C_{M,\sigma_c}^{\text{IPS},-} \leq \Delta F_{1 \rightarrow AB} \leq C_{M,\sigma_c}^{\text{IPS},+}, \quad \text{with } C_{M,\sigma_c}^{\text{IPS},\pm} = \frac{1}{M} \sum_{k=1}^M W^{k,n} \pm \sigma_c \sqrt{\frac{V_M^{\text{IPS}}}{M}},$$

the empirical variance being

$$V_M^{\text{IPS}} = \frac{1}{M} \sum_{k=1}^M \left(W^{k,n} - \frac{1}{M} \sum_{l=1}^M W^{l,n} \right)^2.$$

4.3 Numerical results

We compute here the free energy differences while constraining paths to for the WCA model system introduced in section 3.5. This is done either with plain nonequilibrium switching, or with the IPS equilibration. Let us notice that the energy is fixed in [15] while we rather have to fix the temperature in the stochastic setting, so that a straightforward comparison of the results is not possible. We set $\beta = 1$ in the sequel. The other parameters are the same as in [15]: $N = 9$ particles, $h = 6$, $\sigma = 1$, $\epsilon = 1$, the particle density $\rho = 0.6\sigma^{-2}$, $w = 0.25$, and the sets $A = \{\xi(q) \leq \xi_A = 1.3\sigma\}$, $B = \{\xi(q) \geq \xi_B = 1.45\sigma\}$. The trajectory length is $L = 320 \Delta t$ and $\Delta t = 0.0025$, so that $L\Delta t = 0.8(m\sigma^2/\epsilon)^{1/2}$.

We perform a total of n MC moves (using the brownian tube proposal function (with $\alpha_i = \alpha = 0.8$ for all $0 \leq i \leq L - 1$). The function h_λ is the one given in [15]:

$$h_\lambda(q) = e^{-\lambda K(1 - \mathbf{1}_B(q))(\xi_B - \xi(q))}$$

with $K = 100$. The switching schedule is $\lambda^i = (i/n)^2$.

A typical free energy difference profile is presented in Figure 5 for $M = 2000$ and $n = 10000$, as well as the associated weights for the plain nonequilibrium switching. These weights are the Jarzynski weights renormalized by the total weight (in order to define a probability distribution):

$$w_k = \frac{e^{-W^{k,n}}}{\sum_{l=1}^M e^{-W^{l,n}}}. \quad (16)$$

Notice that the sample is very degenerate since very many paths have negligible weights, and the relevant paths are exponentially rare. Recall also that the paths all have weight 1 with the IPS algorithm.

Some free energy differences are presented in Table 2 for different values of n (keeping M fixed). The switchings are slow enough when the confidence intervals for free energy differences computed by constraining paths agree ('forward' switching) overlap with confidence intervals for free energy differences obtained by starting from a sample of constrained paths and removing progressively the constraint ('backward' switching). This is the case here for $n = 5000, 10000, 15000$ (but not when $n = 2000$). The results show that IPS agrees with the usual Jarzynski switching, the confidence interval on the results being however lower.

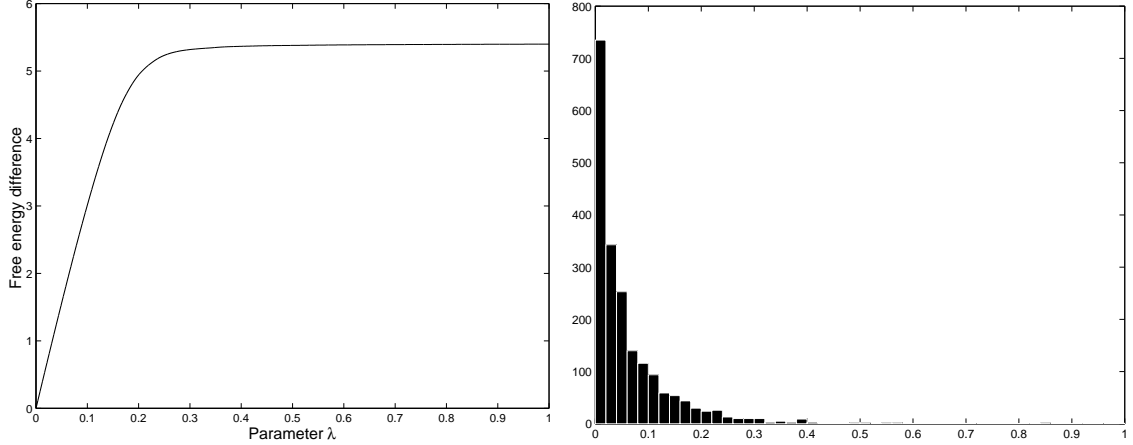


Figure 5: Left: Free energy profile for a forward switching, computed for $M = 2000$ and $n = 10^4$, using a plain nonequilibrium switching. Right: Histogram of the weights w_k of the final sample as given by (16).

We also present in Figure 6 a final sample computed using a quite fast switching ($n = 1000$) with a small sample of paths ($M = 100$). Notice that all the 100 paths generated with the IPS switching are reactive, in contrast with the paths generated by a straightforward switching in the Jarzynski way. Besides, as a consequence of the degeneracy of paths, only 8 paths in 100 have a significant weight (larger than 0.05 when normalized by the total weight, as given by (16)). This simple example shows why it is difficult to compute averages over the final sample of paths when performing plain nonequilibrium switching, and why it may be interesting to resort to some selection process to prevent such a degeneracy.

In agreement with a previous study [26], the results show that the IPS algorithm allows to reduce the variance on the estimates and to end up the simulation with a well-distributed and non-degenerate sample, provided the switching is slow enough.

5 Conclusion and prospects

In conclusion, we have presented here some new algorithms for path sampling with stochastic dynamics, either equilibrium sampling (which can be used for the computation of free energy differences, or reaction rates), or nonequilibrium sampling (which allows to perform simulated annealing in a rigorous manner instead of performing simulated tempering; or to switch from a sample of unconstrained paths to a sample of constrained paths, and compute the associated ratio of partition functions).

The brownian tube proposal used for equilibrium sampling is a simple generalization of the previous approaches, and can therefore always be used as a shooting algorithm with only minor modifications to existing TPS algorithms. A systematic criterion for setting the correlation factors $\{\alpha_i\}_i$ would be to consider simple analytical forms as proposed at the end of section 3.3, and choose $\{\alpha_i\}_i$ to obtain balanced acceptance/rejection rates or, when some specific observable has to be computed, to optimize the parameters to obtain the best convergence results (on some preliminary

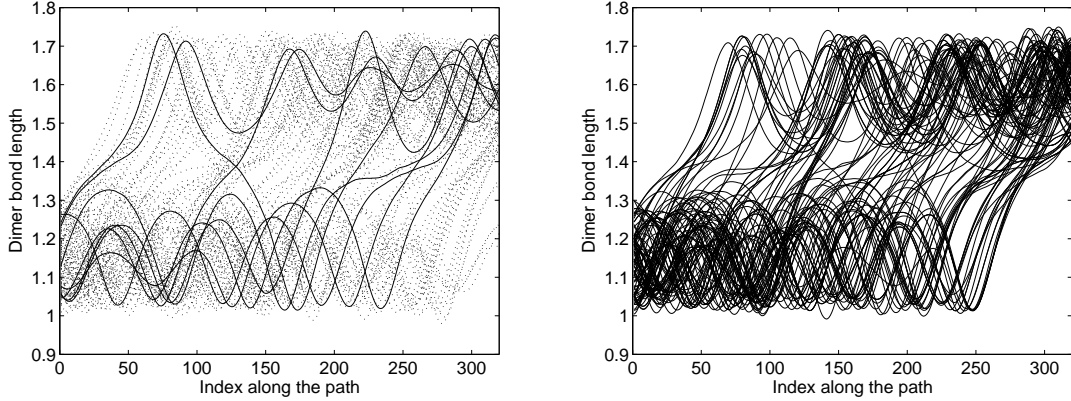


Figure 6: Comparison, for a nonequilibrium switching of paths for $M = 100$ systems in $n = 1000$ steps without (Left) or with IPS (Right). Only the paths having a weight greater than 0.05 are plotted in solid lines when plain nonequilibrium switching is used (the other paths are plotted in dotted lines).

computations). However, for simulations of large systems using long paths, the brownian tube approach may be impossible to use because of the limited numerical precision and the chaotic behavior of the system: indeed, starting from a given path, it is not clear whether this path can be recovered by first computing the random numbers associated with the trajectory, and then integrating this trajectory again starting from the initial point.

The equilibration of the nonequilibrium switching dynamics is very interesting to reduce the variance of free energy computations when switching from unconstrained to constrained paths, or to obtain well-distributed ensemble of paths in the end (which is of paramount importance for the correctness of a simulated annealing procedure for example). However, the switching still has to be done slowly enough and using a number of replicas large enough. Once again, this may be problematic for very large systems.

It would be interesting now to extend the switching procedure to TIS [34, 33], where the length of paths is not constant, but which is naturally sequential in the way computations are done in practice: indeed, the flux through the next intermediate interface is computed using a sample of paths crossing the previous interface (this is the major difference with the forward flux techniques of [1] where only points on the previous interface are kept).

Acknowledgements

I warmly thank Peter Bolhuis, for fruitful discussions and stimulating ideas (as well as an invitation to the University of Amsterdam where part of this work was done). I also benefited from interesting discussions with Mathias Rousset, Tony Lelièvre and Eric Cancès. This work was supported by the ACI "Simulation Moléculaire" of the French Ministry of Research, and initiated while I was a long term visitor of the Program "Bridging Time and Length Scales" at IPAM (UCLA).

Appendix A: Specific Monte-Carlo moves for switching from unconstrained to constrained path ensembles

When an interpolating function h_λ appearing in (15) (or, equivalently, some order parameter ξ) is known, it is possible to increase the likeliness of the end point of the trajectory by performing a move on the last configuration in the direction opposite to $\nabla h_\lambda(q)$ while keeping the random numbers used for the transitions. These moves should of course be employed with other MC

moves, especially MC moves relying on some trajectory generation, in order to relax the shift toward higher values of h_λ or ξ .

More precisely, using for example an overdamped Langevin dynamics to update the end configuration, the associated Metropolis-Hastings Monte-Carlo elementary step is, starting from a path x for a parameter λ (in the Langevin dynamics setting):

Algorithm 5.1 *Starting from a path $x = (x_0, \dots, x_L)$,*

- *Compute the sequence of 2d-dimensional noises $(\bar{U}_i)_{0 \leq i \leq L-1}$ associated with the backward (time-reversed) integration from x_L to x_0 ;*
- *Compute a final configuration as $y_L = x_L + \delta_\lambda \nabla \xi(q) + (2\delta_\lambda/\beta)^{1/2} G$ where G is a dN -dimensional random gaussian vector;*
- *Integrate the path backward (time-reversed), starting from y_L , using the noises $(\bar{U}_i)_{0 \leq i \leq L-1}$ to obtain a path $y = (y_0, \dots, y_L)$. The probability $\mathcal{P}(x, y)$ to obtain y starting from x is therefore the probability to obtain y_L from x_L , so that*

$$\mathcal{P}(x, y) = p_{\text{switch}}(x_L, y_L) = \left(\frac{\beta}{4\pi\delta_\lambda} \right)^{d/2} \exp \left(-\frac{\beta}{4\delta_\lambda^2} |y_L - x_L - \delta_\lambda \nabla \xi(q)|^2 \right).$$

- *Accept the new path y with probability*

$$r(x, y) = \min \left(1, \frac{\pi(y)\mathcal{P}(y, x)}{\pi(x)\mathcal{P}(x, y)} \right) = \min \left(1, \frac{\mathbf{1}_A(y_0)\rho(y_0)}{\mathbf{1}_A(x_0)\rho(x_0)} \frac{p_{\text{switch}}(y_L, x_L)}{p_{\text{switch}}(x_L, y_L)} \right).$$

The magnitude δ_λ can be made to depend a priori on λ . It is then adjusted in practice on the fly by first computing the values of the gradient for the endpoint of each replica, in order to ensure that the displacement is small enough.

References

- [1] R.J. Allen, D. Frenkel, and P. Rein ten Wolde, Simulating rare events in equilibrium or nonequilibrium stochastic systems, *J. Chem. Phys.* **124**(2) (2006) 024102.
- [2] M.P. Allen and D.J. Tildesley, *Computer simulation of liquids* (Oxford University Press, 1987).
- [3] J. Juraszek and P.G. Bolhuis, in preparation.
- [4] R. Assaraf, M. Caffarel, A. Khelif, Diffusion Monte Carlo with a fixed number of walkers, *Phys. Rev. E* **61**(4) (2000) 4566–4575.
- [5] P.G. Bolhuis, C. Dellago, P.L. Geissler, D. Chandler, Transition path sampling: throwing ropes over mountains in the dark, *Annu. Rev. Phys. Chem.* **53** (2002) 291–318.
- [6] A. Brünger, C.B. Brooks, and M. Karplus, Stochastic boundary conditions for molecular dynamics simulations of ST2 water, *Chemical Physics Letters* **105** (1983) 495–500.
- [7] E. Cancès, F. Legoll, and G. Stoltz, Theoretical and numerical comparison of sampling methods for molecular dynamics, accepted for publication in *M2AN*.
- [8] D.M. Ceperley, Path integrals in the theory of condensed Helium, *Rev. Mod. Phys.* **67** (1995) 279–355.
- [9] G.E. Crooks and D. Chandler, Efficient path sampling for nonequilibrium stochastic dynamics, *Phys. Rev. E* **64** (2001) 026109.

- [10] C. Dellago and P.G. Bolhuis, Activation energies from transition path sampling simulations, *Mol. Phys.* **30** (2004) 795-799.
- [11] C. Dellago, P.G. Bolhuis, F.S. Csajka, and D. Chandler, Transition path sampling and the calculation of rate constants, *J. Chem. Phys.* **108**(5) (1998) 1964-1977.
- [12] C. Dellago, P.G. Bolhuis, and D. Chandler, On the calculation of reaction rate constants in the transition path ensemble, *J. Chem. Phys.* **110**(14) (1999) 6617-6625.
- [13] C. Dellago, P.G. Bolhuis, and P.L. Geissler, Transition path sampling, *Adv. Chem. Phys.* **123** (2002) 1-78.
- [14] A. Doucet, N. de Freitas, and N.J. Gordon (eds), *Sequential Monte Carlo Methods in Practice*, Series Statistics for Engineering and Information Science (Springer, 2001).
- [15] P.L. Geissler and C. Dellago, Equilibrium time correlation functions from irreversible transformations in trajectory space, *J. Phys. Chem. B* **108** (2004) 6667-6672.
- [16] W.K. Hastings, Monte Carlo sampling methods using Markov chains and their applications, *Biometrika* **70** 97-109.
- [17] Y. Iba, Extended ensemble Monte Carlo, *Int. J. Mod. Phys. C* **12** (2001) 623-656.
- [18] C. Jarzynski, Nonequilibrium equality for free energy differences, *Phys. Rev. Lett.* **78**(14) (1997) 2690-2693.
- [19] C. Jarzynski, Equilibrium free energy differences from nonequilibrium measurements: a master equation approach, *Phys. Rev. E* **56**(5) (1997) 5018-5035.
- [20] N. Metropolis, A.W. Rosenbluth, M.N. Rosenbluth, A.H. Teller, and E. Teller, Equations of state calculations by fast computing machines, *J. Chem. Phys.* **21** (1953) 1087-1091.
- [21] S.P. Meyn and R.L. Tweedie, *Markov Chains and Stochastic Stability* (Springer, 1993).
- [22] H. Oberhofer, C. Dellago, and P.L. Geissler, Biased sampling of non-equilibrium trajectories: Can fast switching simulations outperform conventional free energy calculation methods?, *J. Chem. Phys. B* **109** (2005) 6902-6915.
- [23] L.R. Pratt, A statistical method for identifying transition states in high dimensional problems, *J. Chem. Phys.* **85**(9) (1986) 5045-5048.
- [24] G.O. Roberts and J.S. Rosenthal, Optimal scaling of discrete approximations to Langevin diffusions, *J. Roy. Stat. Soc. B* **60** (1998) 255-268.
- [25] M. Rousset, On the control of an Interacting Particle estimation of Schrödinger groundstates, *SIAM J. Math. Anal.* **38** (2006) 824-844.
- [26] M. Rousset and G. Stoltz, Equilibrium sampling from nonequilibrium dynamics, *J. Stat. Phys.* **123**(6) (2006) 1251-1272.
- [27] R.D. Skeel, In *The graduate student's guide to numerical analysis*, Springer Series in Computational Mathematics, M. Ainsworth, J. Levesley, and M. Marletta (eds) (Springer-Verlag, Berlin, 1999) 119-176.
- [28] G. Stoltz, *PhD thesis*, in preparation.
- [29] J.E. Straub, M. Borkovec, and B.J. Berne, Molecular dynamics study of an isomerizing diatomic in a Lennard-Jones fluid, *J. Chem. Phys.* **89**(8) (1988) 4833-4847.
- [30] S. Sun, Equilibrium free energies from path sampling of nonequilibrium trajectories, *J. Chem. Phys.* **118**(13) (2003) 5769-5775.

- [31] T.J.H. Vlugt and B. Smit, On the efficient sampling of pathways in the transition path ensemble, *PhysChemComm* **2** (2001) 2.
- [32] T.S. van Erp, Efficiency analysis of reaction rate calculation methods using analytical models. I. The 1D and 2D sharp barriers, *arXiv:cond-mat/0605260* (2006)
- [33] T.S. van Erp and P.G. Bolhuis, Elaborating transition interface sampling methods, *J. Comp. Phys.* **205** (2005) 157-181.
- [34] T.S. van Erp, D. Moroni, and P.G. Bolhuis, A novel path sampling method for the calculation of rate constants, *J. Chem. Phys.* **118**(17) (2003) 7762-7774.
- [35] D.M. Zuckermann and T.B. Woolf, Systematic finite-sampling inaccuracy in free energy differences and other nonlinear quantities, *J. Stat. Phys.* **114** (2004) 1303–1323.
- [36] D.M. Zuckermann and M. Ytreberg, Single ensemble nonequilibrium path-sampling estimates of free energy differences, *J. Chem. Phys.* **120**(23) (2004) 10876-10879.