3D Ising Nonuniversality: a Monte Carlo study

Melanie Schulte and Caroline Drope

Institute for Theoretical Physics, Cologne University, 50923 Köln, Germany. Email: ms@thp.uni-koeln.de, drope@thp.uni-koeln.de.

Abstract

We investigate as a member of the Ising universality class the Next-Nearest Neighbour Ising model without external field on a simple cubic lattice by using the Monte Carlo Metropolis Algorithm. The Binder cumulant and the susceptibility ratio, which should be universal quantities at the critical point, were shown to vary for small negative next-nearest neighbour interactions.

keywords: next-nearest neighbour Ising model, Binder cumulant, fourth order cumulant.

1 Introduction

The great variety of critical behaviour is reduced by dividing all systems into a small number of universality classes. These classes are characterized by global properties like dimensionality and the number of components of the order parameter and have the same set of critical exponents and scaling functions, which are independent of microscopic details [1]. Here the 3D Ising universality class is considered by studying the Binder cumulant [2] of the Next-Nearest Neighbour Ising model (NNN model). If all universal quantities of one class are known, the asymptotic critical behaviour is believed to be also known completely under the condition, that only two nonuniversal amplitudes K_t and K_h are given. This particular feature is called two-scale factor universality. The free-energy-density f, from which we can derive thermodynamical quantities and which is measured in units of k_B , can be expressed by [3]:

$$f(t, H; L) = f_s(t, H; L) + f_{ns}(t; L),$$

where $t = 1 - T/T_c$ and H is the ordering field. The singular part f_s is the part which yields thermodynamical singularities in the $L \to \infty$ limit. f_{ns} denotes the non-singular part of f, which can be chosen without field dependence. For the singular part f_s we can write for the Ising model

$$f_s(t, H; L) = L^{-d} Y(K_t t L^{1/\nu}, K_h H L^{\delta/\nu})$$

Y(x, y) is called the scaling function and is universal using system-dependent factors K_h and K_t .

Chen and Dohm [4] recently predicted some deviations from this universality, from a ϕ^4 theory.

In the following section we study the universal value of the Binder cumulant for

the NNN model for different next-nearest neighbour interaction J_{NNN} by simulations. According to Privman, Hohenberg and Aharony [3], the Binder cumulant scales according to

$$U_4(t,L) \approx \overline{G}(K_t t L^{1/\nu})$$

where $\overline{G}(x) = [(\partial^4 Y/\partial y^4)/(\partial^2 Y/\partial y^2)^2]_{y=0}$. For t = 0 (means $T = T_c$), $U_4(0, L)$ approaches with growing L a universal constant $U_4^*(0, \infty)$, $U_4^*(0, L)$ which we are going to simulate, shows only small deviations from the universal value $U_4^*(0, \infty)$ [5]. Consequently, it is possible to give a realistic approximation of the final value $U_4^*(0, \infty)$ simulating finite lattices.

2 Applied NNN Models

2.1 Standard Next-Nearest Neighbour Model

To show the variation of U_4^* within the 3D Ising universality class, we choose the Next-Nearest Neighbour model (NNN Model) without external field and a simple cubic lattice. Each lattice site has 6 next neighbours in the distance a and 12 next-nearest neighbours in the distance $\sqrt{2} \cdot a$, if a is defined as the lattice constant. The exchange force J_{NNN} of the next-nearest neighbours can now be chosen to be different from the exchange force J_{NN} of the 6 nearest neighbours as we also would also intuitively expect, because their distance to the considered site is also not identical. A ferromagnetic phase transition is also existent for an antiferromagnetic exchange force J_{NNN} . This kind of exchange, ferromagnetic for nearest neighbours and antiferromagnetic for next-nearest neighbours, will be treated for our universality test of U_4^* .

2.2 Anisotropic Next-Nearest Neighbour Model

Furthermore we studied the universality of U_4^* in the zero field NNN Ising Model with an isotropic nearest-neighbour (NN) coupling J > 0 and an anisotropic nextnearest neighbour (ANNN) coupling $J_{NNN} < 0$. We refer to the considered model of Chen and Dohm in their publication "Nonuniversal finite-size scaling in anistropic systems" [4]. The anisotropic NNN Ising Model is established by considering only 6 of the 12 next-nearest neighbours being effective for NNN interaction $J_{NNN} < 0$ and the other 6 NNN having no NNN interaction. The effective next-nearest neighbours have the positions $\pm(1,0,0), \pm(1,0,1)$ and $\pm(0,1,1)$ of a simple cubic lattice.

3 Simulation Results

Simulating the NNN model J_{NNN} can be varied, while it is chosen $J_{NN} = 1$. For values of J_{NNN} higher than a critical value $J_{NNN,crit} \approx -0.5$ we observe ferromagnetic phase transitions, while below $J_{NNN,crit}$ no ferromagnetic phase transition occurs. At $J_{NNN} = 0$ we obtain the standard 3-dimensional (3D) Ising ferromagnet. Here the region $J_{NNN,crit} < J_{NNN} < 0$ and thus a small antiferromagnetic interaction J_{NNN} is considered.

Simulating now the "fixed point value" at the critical point of the Binder cumulant $U_4^* = U_4(T_c)$, we evaluate $U_4^*(J_{NNN})$ to check its universality within the 3D Ising universality class. For an Ising Model in zero field, the Binder cumulant simplifies to

$$U_4 = 1 - \frac{\langle M^4 \rangle}{3 \langle M^2 \rangle^2} \quad , \tag{1}$$

where M symbols the magnetization per spin. For the determination of each U_4^* was plotted U_4 as a function of temperature T for three different lattice lengths L (= 10, 20, 40). To get more precise results, several curves of $U_4^*(T)$ for different lattice sizes with different seeds were averaged. In figure 1 is shown this method for two different J_{NNN} . The errors were calculated by averaging the values of the three different crossing points of L = (10, 20), (10, 40), (20, 40).

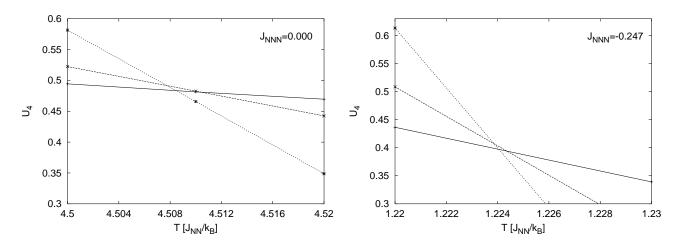


Figure 1: Localization of the fixed point (U_4^*, T_c) for different J_{NNN} by quantifying the crossing point of $U_4(T)$ for lattice sizes L = 10 (dotted), 20 (dashed) and 40 (solid).

3.1 Results for the Standard NNN Ising Model

In figure 2 and table 1 we can see all simulated results as a function $U_4^*(J_{NNN})$ and these results in comparison with theoretical results of Chen and Dohm [4] plotted as a function $1 - U_4^*(w)/U(0)$ with $w = J_{NNN}/(J_{NN} + 2J_{NNN})$. Chen and Dohm considered an anisotropic NNN Ising model, which we will discuss later. It clearly can be seen in figure and, that U_4^* is not a fixed value for different J_{NNN} , particularly in the interval of $J_{NNN} = [-0.25:-0.22]$. This implies in this region the absence of universality for the 3D Standard NNN Ising model.

Great deviations of the resulting U_4^* for $L \to \infty$ can be excluded for $J_{NNN} = 0$ [5]. Observing lattice length up to L = 100 for $J_{NNN} \neq 0$ we observed no significant change of our simulation results.

We can conclude, that in the region of small negative values for J_{NNN} the 3D Next-Nearest Neighbour Ising model shows a different universal behaviour than the 3D Nearest Neighbour Ising model.

J_{NNN}	w	U_4^*	$1 - U_4^*(w) / U_4^*(0)$
0.000	0.000	$0.4853 \pm 3.20 \cdot 10^{-3}$	$0.0000 \pm 1.32 \cdot 10^{-2}$
-0.100	-0.125	$0.4867 \pm 4.80 \cdot 10^{-3}$	$-2.8609 \cdot 10^{-3} \pm 1.98 \cdot 10^{-2}$
-0.200	-0.333	$0.4894 \pm 6.90 \cdot 10^{-3}$	$-8.4366 \cdot 10^{-3} \pm 2.84 \cdot 10^{-2}$
-0.230	-0.426	$0.4854 \pm 1.68 \cdot 10^{-3}$	$-2.6201 \cdot 10^{-4} \pm 6.92 \cdot 10^{-3}$
-0.240	-0.462	$0.4753 \pm 3.22 \cdot 10^{-3}$	$2.0685 \cdot 10^{-2} \pm 1.33 \cdot 10^{-2}$
-0.241	-0.465	$0.4801 \pm 6.44 \cdot 10^{-3}$	$1.0700 \cdot 10^{-2} \pm 2.65 \cdot 10^{-2}$
-0.245	-0.480	$0.4692 \pm 1.02 \cdot 10^{-2}$	$3.3247 \cdot 10^{-2} \pm 4.20 \cdot 10^{-2}$
-0.246	-0.484	$0.4290 \pm 1.40 \cdot 10^{-2}$	$0.1161 \pm 5.77 \cdot 10^{-2}$
-0.247	-0.488	$0.3994 \pm 3.96 \cdot 10^{-3}$	$0.1771 \pm 1.63 \cdot 10^{-2}$

Table 1: Simulation results of the universal quantity U_4^* and its statistical errors for different next-nearest neighbour interaction J_{NNN} .

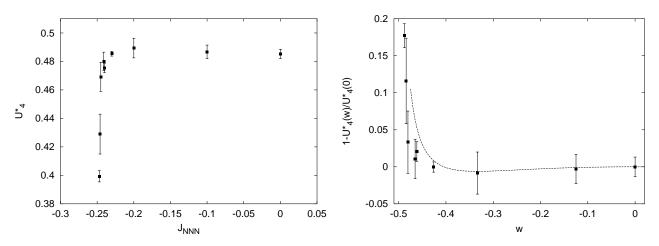


Figure 2: Standard 3D NNN model. Left side: Simulation results of the fixed point U_4^* as a function of J_{NNN} ; Right side: Results of the figure on the left (\bullet) in comparison with theoretical results (for a different neighbourhood) of Chen and Dohm [4] (dashed line).

3.2 Results for the ANNN Ising Model

Figure 3 and table 2 show the results for the ANNN Ising Model analogue to section 3.1. The simulation results show a significant non-universality of the Binder cumulant. As compared to the analytic results of Chen and Dohm [4] the analytical curve have a different tendency and is not within the errorbars of the simulation results. For $w \to -0.5$, U_4^* increases whereas Chen and Dohm obtained a decrease. Thus, the theoretical results cannot be confirmed fully.

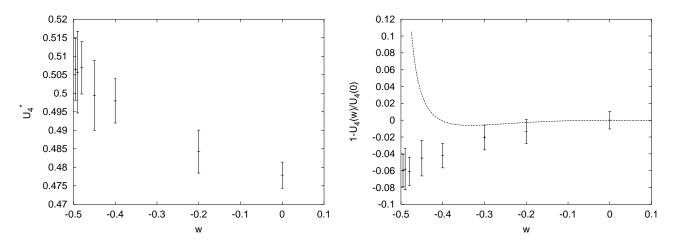


Figure 3: Left side: Simulation results (+) for the ANNN model of $U_4^*(w)$. Right side: Simulation results of $1-U_4^*(w)/U_4^*(0)$ in comparison with the theoretical results (for this neighbourhood) of Chen and Dohm [4] (solid line).

J_{NNN}	w	U_4^*	$1 - U_4^*(w)/U_4^*(0)$
0	0	$0.478 \pm 3.53 \cdot 10^{-3}$	$0 \pm 1.04 \cdot 10^{-2}$
-0.143	-0.2	$0.484 \pm 5.80 \cdot 10^{-3}$	$-1.33 \cdot 10^{-2} \pm 1.43 \cdot 10^{-2}$
-0.188	-0.3	$0.488 \pm 6.04 \cdot 10^{-3}$	$-2.06 \cdot 10^{-2} \pm 1.47 \cdot 10^{-2}$
-0.222	-0.4	$0.498 \pm 5.96 \cdot 10^{-3}$	$-4.20 \cdot 10^{-2} \pm 1.47 \cdot 10^{-2}$
-0.237	-0.45	$0.499 \pm 9.42 \cdot 10^{-3}$	$-4.50 \cdot 10^{-2} \pm 2.12 \cdot 10^{-2}$
-0.245	-0.48	$0.507 \pm 7.08 \cdot 10^{-3}$	$-6.07 \cdot 10^{-2} \pm 1.68 \cdot 10^{-2}$
-0.247	-0.49	$0.507 \pm 1.10 \cdot 10^{-2}$	$-5.82 \cdot 10^{-2} \pm 2.43 \cdot 10^{-2}$
-0.249	-0.495	$0.507 \pm 8.34 \cdot 10^{-3}$	$-5.98 \cdot 10^{-2} \pm 1.91 \cdot 10^{-2}$

Table 2: Simulation results for the ANNN Model for $U_4^*(w)$.

3.3 Universality Test of the Susceptibility for the ANNN Model

Simulating the susceptibility $\chi = (N/k_BT) (\langle M^2 \rangle - \langle |M| \rangle^2)$ for the ANNN Ising Model we use the same range of NNN interaction J_{NNN} . We consider two temperatures near the critical temperature T_c , $T_- = T_c - 3\% T_c$ and $T_+ = T_c + 3\% T_c$. The results show explicitly the absence of universality. Figure 4 shows the ratio of the susceptibility at T_+ and T_- as a function of w. A significant deviation of nearly 100% exists here between w = 0 and w = -0.45. Varying below T_c the lattice size L between 10 and 317 and the number of Monte Carlo steps MCS between 50 and $5 \cdot 10^5$ we can exclude finite-size effects with L = 40 and $MCS = 5 \cdot 10^5$. Table 3 shows all results of $\chi(T_+), \chi(T_-)$ and $\chi(T_+)/\chi(T_-)$ for different J_{NNN} . (We looked at the fluctuations in the absolute value of the magnetization $\langle M^2 \rangle - \langle |M| \rangle^2$, not of the magnetization. Thus our values above T_c are lower by a factor $1 - 2/\pi = 0.3634$ than the usual $\langle M^2 \rangle$, assuming Gaussian fluctuations [2].)

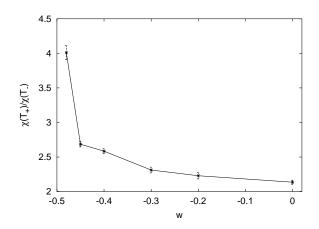


Figure 4: Simulation results of the ratio of susceptibility $\chi(T_+)/\chi(T_-)$ as a function of J_{NNN} .

J_{NNN}	w	$\chi(T_+)$	$\chi(T_{-})$	$\chi(T_+)/\chi(T)$
0	0	32.10 ± 0.39	$15.03 \pm 9.3 \cdot 10^{-2}$	$2.14 \pm 2.9 \cdot 10^{-2}$
-0.143	-0.2	34.26 ± 0.70	$15.37 \pm 4.1 \cdot 10^{-2}$	$2.23 \pm 4.6 \cdot 10^{-2}$
-0.188	-0.3	35.46 ± 0.59	$15.34 \pm 11.1 \cdot 10^{-2}$	$2.31 \pm 4.2 \cdot 10^{-2}$
-0.222	-0.4	38.54 ± 0.47	$14.91 \pm 12.2 \cdot 10^{-2}$	$2.59 \pm 3.8 \cdot 10^{-2}$
-0.237	-0.45	39.53 ± 0.55	$14.72 \pm 6.6 \cdot 10^{-2}$	$2.69 \pm 3.9 \cdot 10^{-2}$
-0.245	-0.48	57.27 ± 1.36	$14.28 \pm 12.5 \cdot 10^{-2}$	$4.01 \pm 10.2 \cdot 10^{-2}$

Table 3: Simulation results of the susceptibility at $T_{-} = T_{c} - 3\% T_{c}$ and $T_{+} = T_{c} + 3\% T_{c}$ and of the ratio $\chi(T_{+})/\chi(T_{-})$ as a function of J_{NNN} .

4 Conclusions

This work examined the universality of the Binder cumulant for the 3D NNN Ising model in the region of small negative values for the next-nearest neighbour interaction. Monte Carlo simulations of the universal quantity of the Binder cumulant and the universal susceptibility ratio with different next-nearest neighbour interactions J_{NNN} showed a variation of both quantities for all applied models. The variation of these universal quantities leads to the conclusion, that in the considered region the NNN Ising model does not belong fully to the 3D Ising universality class.

We assume that for regions, where chosen values of J_{NN} and J_{NNN} still cause ferromagnetic phase transitions, but are close to a region where we will find no more ferromagnetic behaviour, a new definition for universality classes for this model has to be found.

5 Acknowledgements

We thank Dietrich Stauffer for contributing his knowledge and experiences in Monte Carlo simulations. Special thanks also to Volker Dohm from the technical university of Aachen and Xiaosong Chen from the Institute of Theoretical Physics, Chinese Academy of Sciences for their discussions and help.

References

- [1] D. P. Landau and K. Binder, A Guide to Monte Carlo Simulations in Statistical Physics (Cambridge University Press, 2000).
- [2] K. Binder, Z. Phys. B 43, 119 (1981).
- [3] V. Privman, P. C. Hohenberg and A. Aharony, Phase Transitions and Critical Phenomena 14, eds. C. Domb and J. L. Lebowitz (Academic Press Limited 1991).
- [4] X. S. Chen and V. Dohm. Phys. Rev. E 70, 056136 (2004).
- [5] A. M. Ferrenberg, D. P. Landau, Phys. Rev. B 44, 5081 (1991).