TOPICAL REVIEW

Assembling the puzzle of superconducting elements: A Review

Cristina Buzea^{1,2} * and Kevin Robbie^{1,2}

¹ Physics Department, Queen's University, Kingston K7L 3N6, Canada

² Centre for Manufacturing of Advanced Ceramics & Nanomaterials, Queen's University

ABSTRACT: Superconductivity in the simple elements is of both technological relevance and fundamental scientific interest in the investigation of superconductivity phenomena. Recent advances in the instrumentation of physics under pressure have enabled the observation of superconductivity in many elements not previously known to superconduct, and at steadily increasing temperatures. This article offers a review of the state of the art in the superconductivity of elements, highlighting underlying correlations and general trends.

PACS: 74.70.Ad, 74.62.-c, 74.62.Fj, 74.62.Yb

(Some figures in this article are in colour only in the electronic version)

1. Introduction

After two decades of focused research on superconductivity in copper oxides or cuprates, interest has recently veered toward simpler materials, such as magnesium diboride and basic elements. Simple materials were recently reported to superconduct at, surprisingly high critical temperatures (T_c), 40 K for MgB₂ - a binary compound [1], and 20 K for lithium under pressure - the highest T_c for a simple element [2]. During the last few years, the physics community has been delighted with observation of superconductivity in many new elements, some of them under pressure, such as sulphur 17 K [3], oxygen 0.5 K [4], carbon in nanotube 15 K [5] and diamond forms 4K [6], a non-magnetic state of iron 1 K [7], and the light elements lithium 20 K [2] and boron 11 K [8]. While we will soon celebrate a century of superconductivity (Figure 1), these recent discoveries highlight answers to fundamental questions that the elements of the periodic table still conceal. Though thousands of papers have been published on the topic, a general predictive model of superconductivity has eluded us.

Superconductivity is a collective state occurring in the electron population of a material, and its study is an important discipline of condensed matter physics. The occurrence of superconductivity is not restricted to conventional materials, however, but is believed to be a universal phenomenon, arising at all scales from superconducting cosmic strings generated as topological defects in the early universe [9] or superconducting cores in neutron stars [10], down to the fascinating phenomenon of nuclear size superconductivity [11].

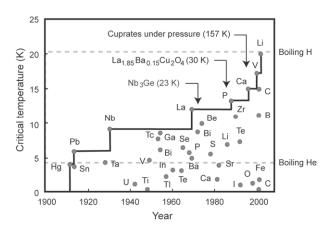


Figure 1. Historical development of the critical temperature of simple elements

^{*} electronic mail: cristi@physics.queensu.ca

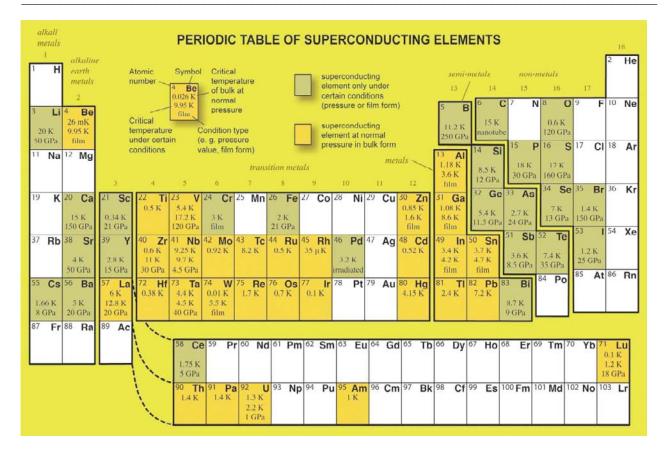


Figure 2. Periodic table of superconducting elements

Recently experiments and theories on atomic condensation [12] and superconductivity in a two-dimensional electron gas [13] have demonstrated a great variety of correlated states related to superconductivity. First observed in mercury almost a century ago [14], condensed-matter superconductivity remains among the most studied subfields of physics.

This review is organized as a systematic summary of the superconducting behaviour of the chemical elements, referencing the periodic table of Fig. 2. Beginning from hydrogen, ending with iodine, the discussion surveys the table, grouping elements by electronic structure to shed light on the puzzle of superconductivity.

2. Inducing Superconductivity

Once thought a rare anomaly, it now appears that superconducting states can be formed in most materials, including thousands of inorganic compounds, most of the natural elements, alloys, oxides, and even organic materials and, significantly, the double-stranded molecules of DNA [15]. If a given element is not superconducting at normal pressure, there are several ways of causing it to superconduct, illustrated schematically in Fig. 3. Transport of electron pairs from a superconductor in close proximity creates a small superconducting interface layer in some materials, a phenomenon called proximity induced superconductivity. Crystal strain or non-equilibrium crystal textures can also induce superconductivity, through applied pressure, quenched growth on a cold substrate, or epitaxial templating in the form of thin films. Chemical doping that affects electron occupancy (charge doping) produces superconductivity in many materials, including diamond. Finally, irradiation induced lattice disorder can also lead to superconductivity through the suppression of spin fluctuations.

The atomic structure of a material determines its superconducting characteristics with superconductivity arising as a collective transport behavior through the electronic potential of the crystal. An illustration of this is the existence of different critical temperature values for polymorphic forms of certain elements, such as lanthanum, which superconducts at $T_c = 4.8$ K when double hexagonal closed packed, dhcp, compared to $T_c = 6$ K when face centered cubic, fcc [16].

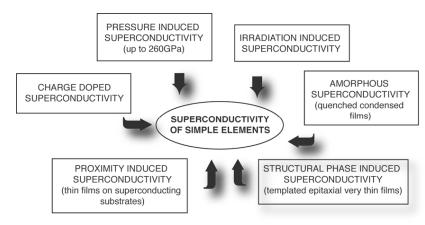


Figure 3. Techniques used to transform normal elements into superconductors

3. Superconductivity under Pressure

Applying pressure is often the simplest way of modifying the crystalline structure of a material, where the material can undergo structural phase transitions, each structure being characterized by a unique electronic configuration. Phase transformations occur in many elements under compression and some high-pressure phases exhibit superconductivity.

The renaissance in high-pressure research on superconductivity is primarily the result of recent development of high-pressure diamond anvil cells [17]. While the highest attainable pressure in 1968 was approximately 25 GPa employing Bridgman type anvils at liquid helium temperatures [18], today measurements can be performed to a maximum pressure of 260 GPa [8]. This made possible the surprise observation of higher-pressure emergent phases of simple elements that exhibit superconducting properties. Of particular interest is the research of the light elements, as they are predicted to superconduct at record high temperatures [19]. Superconductivity under pressure is seen in many elements, as is summarized in the periodic table of Fig. 2. Some elements transformed to a metallic state without showing signs of superconductivity, e.g. xenon [20], others to semiconductors, e.g. nitrogen [21].

4. Superconducting elements

4.1. Hydrogen

As the first element in the periodic table, hydrogen attracts much attention, especially due to the predictions of its high-pressure superconductivity at very high temperatures [19]. At moderate pressures and temperatures, H occurs in an insulating molecular phase. Almost seven decades ago hydrogen was predicted to transform under extreme pressure into a monoatomic metallic solid [22], then that metallic H will superconduct in the atomic phase [19], with critical temperatures reaching high values, perhaps to room temperature. The main technological problem encountered in the study of H, the smallest of atoms, is its high diffusivity and chemical reactivity, which make it the most difficult material to contain at high pressure, tending to embrittle and weaken gaskets and anvils. Despite these difficulties, the study of H has generated several interesting results, among which is its transformation into a metallic fluid at 140 GPa [23], and the modification of its optical properties (darkening) at higher pressures [24]. All attempts at demonstrating its superconductivity, however, have had negative results.

4.2. Alkali and alkaline metals

Among the alkali metals (Li, Na, K, Rb, Cs, Fr) only Li and Cs were found to superconduct under pressure. Calculations predicted superconductivity of Li at high pressure [25] with a T_c of up to 80 K [26]. Early measurements of Li resistivity under pressure revealed a phase transition accompanied by a sudden drop of resistivity around 7 K, attributed to possible superconductivity [27]. A clear demonstration of Li superconductivity was recently published [2, 28], with T_c increasing with pressure and reaching an unprecedented 20 K for a simple element, under 50 GPa [2]. A plot of its critical temperature dependence on pressure is shown in Fig. 4 together with the behavior of superconducting alkaline earth metals. The experimental behavior of Li is not adequately resolved, and agreement has not been reached on its T_c dependence on pressure [2, 28, 29]. Data measured under almost hydrostatic pressures [29] (compressed in an anvil while surrounded by helium to provide uniform pressure without shear) shows an increase

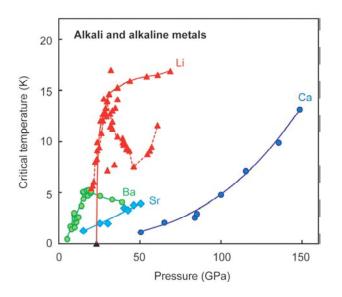


Figure 4. Critical temperature dependence on pressure for alkali and alkaline metals, Li [2, 28, 29], Ca [36], Ba [37-43], Sr [37].

then decrease of T_c with pressure, evidence that superconductivity competes with symmetry breaking structural phase transitions.

Cesium under pressure (not shown in Fig. 4) has a much lower critical temperature than Li, with T_c decreasing monotonically from 1.66 K for increasing pressure [30]. For the other alkalis, preliminary calculations suggest that Na might become superconducting under pressure [31], but has yet to be experimentally observed.

Among alkaline earth metals (Be, Mg, Ca, Sr, Ba, Ra) several superconduct: Be, Ca, Sr, and Ba. Beryllium, has a modest T_c of 26 mK in bulk form [32], but attains a T_c of 9.95 K when deposited as a quenched-condensed film [33]. The heavier alkaline earth metals, Ca, Ba, and Sr transform into superconductors only under pressure, explained as an s-d electron transition arising from ion core orthogonality requirements [34]. Calcium [35, 36] and strontium [37] have a positive dT_c/dp curve, while the critical temperature of Ba increases and then decreases [37-42], as seen in Fig. 4. From electronic band structure calculations for Ba [43] it was concluded that the 5d component in the conduction-electron wave function increases strongly under pressure, transforming Ba into a 5d transition metal through s-d hybridization at the Fermi level.

4.3. $s^2 d^l$ transition metals

Yttrium [30] and its related s^2d^1 transition metals Sc, La, and Lu [44], have a positive dT_c/dp slope, as shown in Fig. 5. Lanthanum has two superconducting phases at normal pressure, dhep at 4.8 K and fec at 6 K [16].

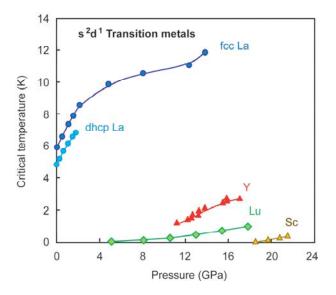


Figure 5. Critical temperature dependence on pressure for s^2d^1 transition metals, La [16], Lu [44], Sc [44], Y [30].

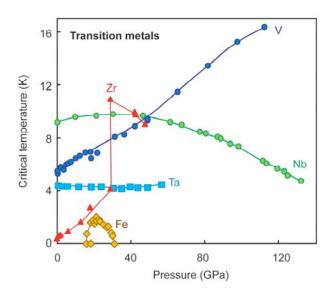
4.4. Transition metals

Most of the transition metals [27 metals from the area cornered by Ti, Hf, Hg, and Zn) are superconducting at normal pressure, the highest critical temperatures being for elements in the fifth group: Nb at 9.25 K [45], V at 5.4 K [46], and Ta at 4.4 K [47]. Niobium also holds the record for the highest critical temperature of an element at normal pressure. No structural phase transitions are observed in Nb and Ta, so changes in T_c are thought to be the result of changes in electronic structure alone, creating a $T_c(p)$ that is nearly constant in Nb from 10 Gpa to 70 GPa, and from ambient to 45 GPa in Ta [45], as seen in Fig. 6. Unlike niobium and tantalum, vanadium has a large positive pressure coefficient of the critical temperature [48], its critical temperature under pressure reaching 17.2 K at 120 GPa, among the highest for simple elements [49]. The increase of T_c is thought to be due to suppression of electron spin fluctuations through broadening of the d-band width [50].

A material less studied since its superconductivity discovery [51, 52], is zirconium, with two superconducting phases, hcp and bcc (body center cubic), reaching a critical temperature of 11 K at 30 GPa in its bcc form [53].

Chromium superconducts at 3 K in an fcc phase fabricated by epitaxially sandwiching Cr between gold layers [54].

Palladium is a metal with particularly interesting properties. From its high electronic density of states at the Fermi surface and its phonon spectrum, one would expect strong electron-phonon coupling, and therefore a reasonable high superconducting transition temperature. Experimentally, however, superconductivity does not occur down to 1.7 mK [55] due to spin fluctuations, though



1.0 Normalized critical temperature (K) 0.8 0.6 0.4 0 ▲ UGe o La-Sr-Cu-O 0.2 Fe 0 0 0.25 0.5 0.75 1 Pressure or doping level (a. u.)

Figure 6. Critical temperature dependence on pressure for transition metals, Zr [52, 53], V [48-50], Nb [45], Ta [45, 67], and Fe [7].

palladium can be transformed into a superconductor with a T_c of 3.2 K through the introduction of lattice disorder via low-temperature irradiation with He⁺ ions [56], in qualitative agreement with theoretical predictions for superconductivity in palladium without spin fluctuations [56].

4.5. Superconductivity and magnetism

The correlation between superconductivity and magnetism makes the study of ferromagnetic metals (Fe, Co, Ni, Gd) particularly important. Iron is the classic magnetic metal, being strongly ferromagnetic at standard conditions in its bcc phase. In this ferromagnetic form iron does not superconduct to the lowest temperatures attainable. At pressures above 10 GPa iron assumes an hcp structure, believed to be non-magnetic. The superconductivity of the iron hcp phase was predicted [57] and was recently confirmed experimentally [7]. As illustrated in Fig. 6, the $T_c(p)$ diagram for iron has a specific bell-shaped curve. Interestingly, this phase diagram for iron [7] shows a striking resemblance to the critical temperature versus doping or carrier concentration of superconductors with antiferromagnetic parent compounds - La_{2-x}Sr_xCu₂O₄ [58], or UGe₂ [59], as illustrated in Fig. 7. While their relationship is not fully understood, it was believed that ferromagnetism and superconductivity were competing mechanisms, and the superconductivity of iron came as a surprise. Perhaps the explanation lies in theoretical model of magnetism mediated superconductivity [59]. The validity of this model was questioned until recently, when

Figure 7. Normalized critical temperature variation with pressure and doping level for materials with ferromagnetic or antiferromagnetic behavior. Data are taken from references [59], [58] and [7] for UGe2, La-Sr-Cu-O, and Fe, respectively.

superconductivity was observed in UGe₂, on the border of ferromagnetism within the same electrons that produce band magnetism [59]. These recent discoveries of superconductivity in iron [7], as well as in cobalt compounds [60, 61], re-focuses attention on magnetic mediated superconductivity as an alternative to phonon mediated.

4.6. Metals

Metals from groups 13-15 (Al, Ga, In, Tl, Sn, Pb, Bi) situated on the right edge of the transition metals in the periodic table show several common characteristics. First, they all superconduct at normal pressure, except bismuth, which is almost a semi-metal. Second, the T_cs of the elements decrease with increasing pressure, as shown in Fig. 8 for Al [62], Sn [63], Pb [40, 64-67] and Bi [39, 40], the derivative dT_c/dp having similar values. In addition, the critical temperature seems to increase from group 13 to 15.

Aluminum superconducts below 1.18 K [62], and when in mesoscopic wire form shows a peculiar resistance peak in the superconducting state near T_c , attributed to thermal fluctuations producing phase slips of the superconducting order parameter [68].

Gallium has a critical temperature of 1.08 K in bulk form, and in amorphous film form, quench-condensed on liquid-helium cooled substrates, attains 8.6 K [69].

Bismuth is an example of those elements that do not display superconductivity under ordinary circumstances, but undergo superconducting phase transitions in a fcc phase [70] after being subjected to hydrostatic pressure. Bi

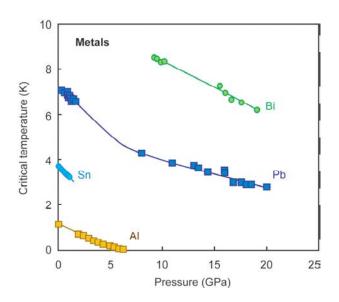


Figure 8. Critical temperature dependence on pressure for metals, Al [62], Sn [63], Pb [40, 64-67], Bi [39, 40].

superconducts with a T_c of 8.7 K at 9 GPa [40], with a T_c = 4 K [70] in thin film form on Ni substrates, and with T_c = 6.2 K [71] when amorphous.

4.7. Semi-metals

A general characteristic of semi-metals is that they do not show superconductivity at normal pressure, but superconduct when compressed. Most of them have structural phase transitions within the studied pressure range, and exhibit different T_cs for different phases. As a common feature of Si [72-74], As [75, 76], and Te [77-79], the critical temperature increases with pressure, followed by saturation and a decline (Fig. 9). The recent research of superconductivity in the lightest semi-metal - boron, probably triggered by the announcement of MgB₂ superconductivity at nearly 40 K [1], spurred interest in superconductivity was observed with a maximum T_c of 11.2 K at 250 GPa [8], as shown in Fig. 9.

4.8. Non-metals

Among non-metals, carbon (in the form of diamond and nanotubes), oxygen, bromine, and iodine have recently been transformed into superconductors, while the superconductivity under pressure of phosphorus, sulfur, and selenium was observed much earlier (Fig. 10). Nitrogen was transformed into a semiconductor under pressure without exhibiting superconductivity [21].

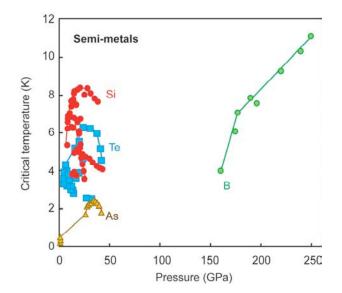


Figure 9. Critical temperature dependence on pressure for semimetals, B [8], Si [72-74], As [75, 76], Te [77-79].

Carbon likely occurs in the widest variety of elemental forms, the most known allotropes being graphite, diamond, C60 carbon spheres (Buckminster-fullerenes), and carbon nanotubes derived from curved graphene sheets. The possibility of superconductivity in carbon nanotubes was predicted in 1995 with T_c expected to be inversely proportional to the nanowire diameter, an effect related to electron-phonon interactions [81]. In 2001 Kociak et al. [82] reported superconductivity below 0.55 K in ropes of single-walled carbon nanotubes with low-resistance contacts to non-superconducting metallic pads. Later the same year Tang et al. [5] succeeded in observing superconductivity in one-dimensional 0.4 nm diameter single-walled carbon nanotubes encapsulated in channels of zeolite crystals with a record high T_c of 15 K. The latest surprise from superconductivity in carbon-based materials came from boron doped diamond [6]. The discovery of superconductivity in a diamond-type structure suggests that Si and Ge, also having a diamond crystal structure, might superconduct under appropriate doping conditions.

Since the discovery of superconductivity in phosphorous [83] at 5.8 K under 17 GPa its critical temperature was increased under 30 GPa pressure to 18 K [84]. The superconducting transition temperature of phosphorus under pressure depends on the path in the pressure-temperature diagram [84-86]. Black insulating phosphorous with an orthorhombic structure is the most stable form at ambient conditions. When pressure is increased at liquid-helium temperature black phosphorus transforms to a metallic phase with a simple cubic structure with a T_c up to 10.5 K [85]. If red phosphorus is used as the starting material and pressurized at 4.2 K, the T_c increases up to 13 K with the onset of transition at 18 K under 30

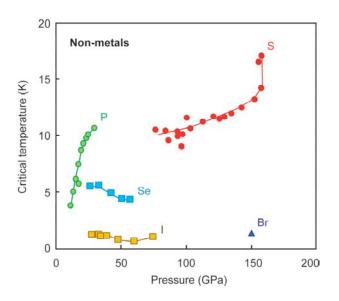


Figure 10. Critical temperature dependence on pressure for nonmetals, P [86], S [3, 93], Se [77], Br [93], I [92].

Gpa. The resistance transition versus temperature exhibits a drop with a finite temperature width, with onset at 18 K and zero resistance at 8 K. A new simple bcc structure has been observed above 262 GPa [87], giving hope that a similar or higher T_c could be achieved in this phase. It was suggested that this bcc phase of phosphorous might be stabilized at ambient conditions using suitable templates such as V(100), Fe(100), or Cr(100) substrates [88]. This could lead to a breakthrough in technological spintronic applications, where the combined spin and superconducting degrees of freedom will provide a new level of functionality for microelectronic devices.

The first studies of superconductivity of sulfur were performed in 1978 with reports of transitions into the superconducting state at 5.7 K [89] and 9.8 K [90]. Recent studies of compressed sulfur [3, 91] show that the element transforms to a superconductor with T_c increasing with pressure to 17 K at 160 Gpa (Fig. 10). This is the third highest reported transition temperature for an elemental solid. This behavior contrasts with the negative dT_c/dp observed at much lower pressures in the heavier superconducting chalcogens Se and Te [77].

The successful searches for superconductivity in the halogen group were iodine [92] and bromine [93]. In the case of bromine under pressure, a molecular to monoatomic phase transition takes place at 80 GPa. At pressures higher than 90 GPa bromine becomes a superconductor [93].

Oxygen is known to show magnetic properties at low temperatures, so was not expected to superconduct. At pressures exceeding 95 GPa, solid molecular oxygen undergoes a phase transition and becomes metallic. At around 100 GPa solid oxygen becomes superconducting

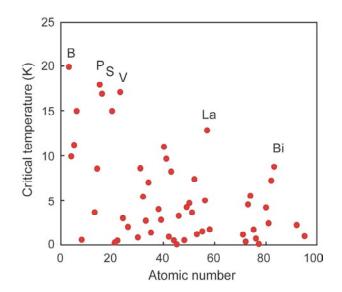


Figure 11. Highest critical temperature of simple elements as a function of the atomic number.

below 0.6 K, as revealed by resistive and magnetic measurements [4]. It seems that the oxygen superconductivity is present even in the molecular metallic state, in contrast with iodine and bromine. The transition temperature of oxygen is rather low compared to other elements in the 16th series: S, Se, and Te which superconduct at 17, 7, and 7.4 K, respectively, in spite of all expectations from both the structural sequence and the increase of T_c for this group.

None of the noble gases (He, Ne, Ar, Kr, Xe, Rn) are known to superconduct. A report on xenon indicates its transforms into a metallic state but without showing signs of superconductivity [20].

5. Critical temperature correlations

As a general trend, the maximum critical temperature of simple elements scales with the atomic number Z, the highest T_c 's being achieved for low Z (Fig. 11), implying that light elements are the best candidates for the utmost critical temperatures. Other correlations of T_c with normal state properties [97], such as bulk modulus, work function, Hall coefficient, Debye temperature, etc. should be re-evaluated in the light of the most recent findings in the critical temperature of simple elements. An interesting path would be a search for possible correlation of T_c with Hall coefficient changes under pressure.

6. Conclusions

As future directions, further theoretical and experimental studies of superconductivity at pressures exceeding 50 GPa for most of the elements are needed.

While applying pressure to a material is an established way of exploring new crystalline structures, recent thin film fabrication methods have shown great utility in growing unique and non-equilibrium crystals through sandwiched epitaxy [54] or control of geometrical effects in vapor aggregation [94, 95]. These methods should be further employed in the search for new superconducting phases.

The study of elemental superconductors has an enormous impact on our understanding of superconductivity. Current work is laying the foundations of elemental superconductor nanowires applications and further elucidation of the low dimensionality effect on their properties. Advances in materials and nanomaterials fabrication and characterization will certainly lead to observation of superconductivity in elements at higher temperatures, creating new opportunities for applications such as spintronics [88] or DNA integrated molecular electronics [96]. As suggested by the fast pace of discoveries in this field of superconductivity, it seems the periodic table of superconducting elements will likely need updating in the near future.

Acknowledgements

We thank I. Pacheco for stimulating discussions and invaluable suggestions, and J. E. Hirsch, J. M. Fraser, M. J. Stott, and K. Shimizu for helpful comments on the text. This research was supported in part by the Natural Sciences and Engineering Research Council of Canada (NSERC).

References

- [1] Nagamatsu J *et al* 2001 Superconductivity at 39 K in magnesium diboride *Nature* **410** 63-64.
- [2] Shimizu K et al 2002 Superconductivity in compressed lithium at 20 K Nature 419 597-599
- [3] Struzhkin V V, Hemley R J, Mao H K and Timofeev Y A 1997 Superconductivity at 10-17 K in compressed sulphur *Nature* 390 382-384
- [4] Shimizu K *et al* 1998 Superconductivity in oxygen *Nature* **393** 767-769.
- [5] Tang Z K *et al* 2001 Superconductivity in 4 angstrom single-walled carbon nanotubes *Science* **292** 2462-2465
- [6] Ekimov E A et al 2004 Superconductivity in diamond Nature 428 542-545
- [7] Shimizu K *et al* 2001 Superconductivity in the nonmagnetic state of iron under pressure *Nature* **412** 316-318
- [8] Eremets M I, Struzhkin V V, Mao H K and Hemley R J

2001 Superconductivity in boron Science 293 272-274

- [9] Vilenkin A and Shellard E P S 1994 Cosmic Strings and Other Topological Defects (Cambridge, Cambridge University Press)
- [10] Hoffberg M, Glassgold A E, Richardson R W and Ruderman M 1970 Anisotropic superfluidity in neutron star matter *Phys. Rev. Lett.* 24 775-777
- [11] Sharma S S and Sharma N K 1994 Q-deformed pairing vibrations *Phys. Rev. C* 50 2323-2331.
- [12] Greiner M, Regal CA and Jin DS 2003 Emergence of a molecular Bose-Einstein condensate from a Fermi gas *Nature* 426 537-540
- [13] Phillips P et al 1998 Superconductivity in a twodimensional electron gas Nature 395 253-257
- [14] Onnes H K 1911 The superconductivity of mercury Comm. Phys. Lab. Univ. Leiden 122 124.
- [15] Kasumov A Yu *et al* 2001 Proximity-induced superconductivity in DNA *Science* **291** 280-282
- [16] Maple M B, Wittig J and Kim K S 1969 Pressure-induced magnetic-nonmagnetic transition of Ce impurities in La *Phys. Rev. Lett.* 23 1375-1377
- [17] Timofeev Y A *et al* 2002 Improved techniques for measurement of superconductivity in diamond anvil cells by magnetic susceptibility *Rev. Sci. Instrum.* **73** 371-377
- [18] Brandt N B and Berman I V 1968 Superconductivity of phosphorus at high pressures *JETP Lett.* 7 323
- [19] Ashcroft N W 1968 Mettalic hydrogen: a hightemperature superconductor? *Phys. Rev. Lett.* 21 1748-1749
- [20] Eremets M I et al 2000 Electrical Conductivity of Xenon at Megabar Pressures Phys. Rev. Lett. 85 2797-2800
- [21] Eremets M I, Hemley R J, Mao H K and Gregoryanz E 2001 Semiconducting non-molecular nitrogen up to 240 GPa and its low-pressure stability *Nature* **411** 170-174
- [22] Wigner E and Huntington H B 1935 On the possibility of a metallic modification of hydrogen J. Chem. Phys. 3 764
- [23] Nellis W J, Weir S T and Mitchell A C 1999 Minimum metallic conductivity of fluid hydrogen at 140GPa (1.4Mbar) Phys. Rev. B 59 3434-3449
- [24] Loubeyre P, Occelli F and LeToullec R 2002 Optical studies of solid hydrogen to 320 GPa and evidence for black hydrogen *Nature* 416 613-617
- [25] Neaton J B and Ashcroft N W 1999 Pairing in dense lithium Nature 400 141-145
- [26] Christensen N E and Novikov D L 2001 Predicted superconductive properties of lithium under pressure *Phys. Rev. Lett.* 86 1861-1864
- [27] Lin T H and Dunn K J 1986 High-pressure and lowtemperature study of electrical resistance of lithium *Phys. Rev. B* 33 807-811
- [28] Eremets M I, Struzhkin V V, Mao H K and Hemley R L 2003 Exploring superconductivity in low-Z materials at megabar pressures *Physica B* **329–333** 1312-1316
- [29] Deemyad S and Schilling J S 2003 Superconducting Phase Diagram of Li Metal in Nearly Hydrostatic Pressures up to 67 GPa *Phys. Rev. B* 91 167001
- [30] Wittig, J 1970 Pressure-induced superconductivity in cesium and yttrium *Phys. Rev. Lett.* **24** 812-815
- [31] Neaton J B and Ashcroft N W 2001 On the constitution

of sodium at higher densities Phys. Rev. Lett. 86 2830-2833

- [32] Falge R L Jr 1967 Superconductivity of hexagonal beryllium Phys. Lett. A 24 579-580
- [33] Grandqvist C G and Claeson T 1974 Superconducting transition temperatures of vapour quenched Beryllium *Phys. Lett. A* **47** 97-98
- [34] McMahan A K 1986 Pressure-induced changes in the electronic structure of solids, *Physica B&C* 139-140 31-41
- [35] Dunn K J and Bundy F P 1981 Electrical-resistance behavior of Ca at high pressures and low temperatures *Phys. Rev. B* 24 1643-1650
- [36] Okada S *et al* 1996 Superconductivity of calcium under high pressures *J. Phys. Soc. Japan* **65** 1924-1926
- [37] Dunn K J and Bundy F P 1982 Pressure-induced superconductivity in strontium and barium *Phys. Rev. B* 25 194-197
- [38] Wittig J and Matthias B T 1969 Superconductivity of barium under pressure *Phys. Rev. Lett.* **22** 634-636
- [39] Il'ina M A and Itskevich E S 1970 Superconductivity of barium at high pressures JETP Lett 11 15-17
- [40] Il'ina M A, Itskevich E S and Dizhur E M 1972 Superconductivity of bismuth, barium, and lead at pressures exceeding 100 kbar Soviet Physics JETP 34 1263-1265
- [41] Moodenbaugh A R and Wittig J 1973 Superconductivity in the high-pressure phases of barium *J. Low. Temp. Phys.* 10 203-206
- [42] Probst C and Wittig J 1977 Superconductivity of bcc barium under pressure *Phys. Rev. Lett.* **39** 1161-1163
- [43] Vasvari B, Animalu A O E and Heine V 1967 Electronic Structure of Ca, Sr, and Ba under Pressure *Phys. Rev. Lett.* 154 535–539
- [44] Wittig J, Probst C, Schmidt F A and Gschneidner K A Jr 1979 Superconductivity in a new high-pressure phase of scandium *Phys. Rev. Lett.* 42 469-472
- [45] Struzhkin V V, Timofeev Y A, Hemley R J and Mao H K 1997 Superconducting T_c and electron-phonon coupling in Nb to 132 GPa: magnetic susceptibility at megabar pressures *Phys. Rev. Lett.* **79** 4262-4265
- [46] Webber R T, Reynolds J M and McGuire T R 1949 Superconductors in alternating magnetic fields *Phys. Rev.* 76 293-295
- [47] Worley R D, Zemansky M W and Boorse H A 1955 Heat capacities of vanadium and tantalum in the normal and superconducting phases *Phys. Rev.* 99 447-458
- [48] Brandt N B and Zarubina O A 1973 Superconductivity of vanadium at pressures up to 250 kbar Sov. Phys. Solid State 15, 3423-3425
- [49] Ishizuka M, Iketani M and Endo S 2000 Pressure effect on superconductivity of vanadium at megabar pressures *Phys. Rev. B* 61 R3823–R3825
- [50] Akahama Y, Kobayashi M and Kawamura H 1995 Pressure effect on superconductivity of V and V-Cr alloys up to 50 GPa J. Phys. Soc. Japan 64 4049-4050
- [51] Smith T S and Daunt J G 1952 Some properties of superconductors below 1K. III. Zr, Hf, Cd, and Ti *Phys. Rev.* 88 1172-1176
- [52] Brandt N B and Ginzburg N I 1964 Effect of high

pressure on the superconducting properties of zirconium Sov. Phys. JETP 19 823-825

- [53] Akahama Y, Kobayashi M and Kawamura H 1990 Superconductivity and phase transition of zirconium under high pressure up to 50 GPa J. Phys. Soc. Japan 59 3843-3845
- [54] Brodsky M S et al 1982 Superconductivity in Au/Cr/Au epitaxial metal film sandwiches (EMFS) Solid State Commun. 42 675-678
- [55] Webb R A et al 1978 Very low temperature search for superconductivity in Pd, Pt, and Rh J. Low Temp. Phys. 32 659-664
- [56] Stritzker B 1979 Superconductivity in irradiated palladium *Phys. Rev. Lett.* **41** 1769-1773
- [57] Wohlfarth E. P. 1979 The possibility that e-Fe is a low temperature superconductor *Phys. Lett. A* **75** 141-143
- [58] Dabrowski B *et al* 1996 Dependence of Superconducting Transition Temperature on Doping and Structural Distortion of the CuO₂ Planes in La_{2-x}M_xCuO₄ (M = Nd, Ca, Sr) *Phys. Rev. Lett.* **76** 1348-1351
- [59] Saxena S S *et al* 2000 Superconductivity on the border of itinerant-electron ferromagnetism in UGe₂ Nature 406 588-592
- [60] Takada K et al 2003 Superconductivity in twodimensional CoO₂ layers Nature 422 53-55
- [61] Sarrao J L et al 2002 Plutonium-based superconductivity with a transition temperature above 18 K Nature 420 297-299
- [62] Gubser D U and Webb A W 1975 High-pressure effects on the superconducting transition temperature of aluminum Phys. Rev. Lett. 35 104-107
- [63] Jennings L D and Swenson C A 1958 Effects of pressure on the superconducting transition temperatures of Sn, In, Ta, Tl, and Hg *Phys. Rev.* **112** 31-43
- [64] Wittig J 1966 Super conductivity of germanium and silicon at high pressure Z. Phys. 195 215-227
- [65] Wittig J 1966 Superconductivity of tin and lead under very high pressure Z. Phys. 195 228-238
- [66] Smith T F and Chu C W 1967 Will pressure destroy superconductivity? Phys. Rev. 159 353-358
- [67] Kohnlein D 1968 Supraleitung von vanadium, niob und tantal unter hohem druck Z. Phys. 208 142
- [68] Moshchalkov V V et al 1994 Intrinsic resistance fluctuations in mesoscopic superconducting wires *Phys. Rev. B* 49 15412-15415
- [69] Buckel W, Bulow H and Hilsh R 1954 Elektronenbeugungs-aufnahmen von dünnen metallschichten bei tifen temperaturen Z. Phys. 138 136
- [70] Moodera J S and Meservey R 1990 Superconducting phases of Bi and ga induced by deposition on a Ni sublayer *Phys. Rev. B* 42 179-183
- [71] Chen T T, Chen J T, Leslie J D and Smith H J T 1969 Phonon Spectrum of Superconducting Amorphous Bismuth and Gallium by Electron Tunneling *Phys. Rev. Lett.* 22 526-530
- [72] Il'ina M A and Itskevich E S Superconductivity of highpressure phases of silicon in the pressure range up to 14 GPa Sov. Phys. Solid State 22 1833-1835
- [73] Chang K J et al 1985 Superconductivity in high-pressure

metallic phases of Si Phys. Rev. Lett. 54 2375-2378

- [74] Lin T H *et al* 1986 Pressure-induced superconductivity in high-pressure phases of Si *Phys. Rev. B* **33** 7820-7822
- [75] Chen A L et al 1992 Superconductivity in arsenic at high pressures Phys. Rev. B 46 5523-5527
- [76] Bermen I V and Brandt N B 1969 Superconductivity of arsenic at high pressures JETP Lett. 10 55-57
- [77] Akahama Y, Kobayashi M and Kawamura H 1992 Pressure induced superconductivity and phase transition in selenium and tellurium *Solid State Commun.* **84** 803-806
- [78] Berman I V, Binzarov Z I and Zhurkin P 1973 Study of superconductivity properties of Te under pressure up to 260 kbar Sov. Phys. State 14 2192-2194
- [79] Bundy F P and Dunn K J 1980 Pressure dependence of superconducting transition temperature of high-pressure metallic Te *Phys. Rev. Lett.* 44 1623-1626
- [80] for a review see Buzea C and Yamashita T 2001 Review of the superconducting properties of MgB₂ Supercond. Sci. Technol. 14 R115–R146 and references therein
- [81] Benedict L X, Crespi V H, Louie S G and Cohen M L 1995 Static conductivity and superconductivity of carbon nanotubes: Relations between tubes and sheets *Phys. Rev. B* 52 14935-14940
- [82] Kociak M et al 2001 Superconductivity in ropes of single-walled carbon nanotubes Phys. Rev. Lett. 86 2416-2419
- [83] Wittig J and Matthias B T 1968 Superconducting phosphorous *Science* 160 994-996
- [84] Shirotani I, Kawamura H, Tsuburaya K and Tachikawa K 1987 Superconductivity of phosphorus and phosphorusarsenic alloy under high pressures *Jpn. J. Appl. Phys. Suppl.* 26 921-922
- [85] Kawamura H, Shirotani I and Tachikawa K 1984 Anomalous superconductivity in black phosphors under high pressures *Solid State Commun.* 49 879-881
- [86] Shirotani I *et al* 1994 Phase transitions and superconductivity of black phosphorus and phosphorus-

arsenic alloys at low temperatures and high pressures *Phys. Rev. B* **50** 16274–16278

- [87] Akahama Y et al 2000 Structural stability and equation of state of simple-hexagonal phosphorus to 280 GPa: Phase transition at 262 GPa Phys. Rev. B 61 3139-3142
- [88] Ostanin S, Trubitsin V, Staunton J B and Savrasov S Y 2003 Density functional study of the phase diagram and pressure-induced superconductivity in P: implications for spintronics *Phys. Rev. Lett.* **91** 087002
- [89] Evdokimova V V and Kuzemskaya I G 1978 Superconductivity in S at high pressure JETP Lett. 28 390-392
- [90] Yakovlev E N, Stepanov G N, Timofeev Y A and Vinogradov B V 1978 Superconductivity of sulfur at high pressures *JETP Lett.* 28 340-342
- [91] Kometani S et al 1997 Observation of pressure induced superconductivity in sulfur J. Phys. Soc. Japan 66 2564-2565
- [92] Shimizu K et al 1994 The pressure induced superconductivity of iodine J. Superconductivity 7 921-924
- [93] Amaya, K et al 1998 Observation of pressure-induced superconductivity in the megabar region J. Phys.: Condens. Matter. 10 111179-111190
- [94] Robbie K et al 2004 Ultrahigh vacuum glancing angle deposition system for thin films with controlled threedimensional nanoscale structure *Rev. Sci. Instrum.* 75 1089-1097 and references therein
- [95] Karabacak T et al 2003 Beta-phase tungsten nanorod formation by oblique-angle sputter deposition Appl. Phys. Lett. 83 3096-3098
- [96] Shigematsu T et al 2003 Transport properties of carrierinjected DNA J. Chem. Phys. 118 4245-4252
- [97] Hirsch J E 1997 Correlations between normal-state properties and superconductivity *Phys. Rev. B* 55 9007-9023