## Vortex arrays in a rotating superfluid Fermi gas

David L. Feder

Department of Physics and Astronomy, University of Calgary, Calgary, Alberta, Canada T2N 1N4 (Dated: November 20, 2018)

The behavior of a dilute two-component superfluid Fermi gas subjected to rotation is investigated within the context of a weak-coupling BCS theory. The microscopic properties at finite temperature are obtained by iterating the Bogoliubov-de Gennes equations to self-consistency. In the model, alkali atoms are strongly confined in quasi-two-dimensional traps produced by a deep one-dimensional optical lattice. The lattice depth significantly enhances the critical transition temperature and the critical rotation frequency at which the superfluidity ceases. As the rotation frequency increases, the triangular vortex arrays become increasingly irregular, indicating a quantum melting transition.

PACS numbers: 03.75.Fi, 05.30.Fk, 67.57.Fg

Great experimental strides have been made over the past year in the goal to form a BCS-like superfluid state with ultracold neutral Fermi gases. Through the use of magnetic field-induced Feshbach resonances [1, 2, 3], strong interactions between quantum degenerate fermions in two different hyperfine states have been induced [4, 5, 6, 7]. Molecules result when the resulting interactions are repulsive [8, 9, 10, 11, 12]; though Cooper pairing at high temperatures (within an order of magnitude of the degeneracy temperature  $T_F$ ) is widely expected for attractive interactions near the Feshbach resonance [13, 14], the state actually produced in recent experiments [15, 16] remains to be fully elucidated.

Another proposed approach to high-temperature superfluidity in these systems is to confine the gases in optical lattices [17, 18]. The flattening of the energy bands as the lattice depth increases ensures that a large number of atoms participate in the pairing even for relatively weak interactions. A deep one-dimensional (1D) lattice corresponds to an array of quasi-2D traps, whose large effective axial confinement can enhance the interaction strength sufficiently [19] to raise the superfluid transition temperature  $T_c$  to within 10% of  $T_F$  [20].

Rotating the superfluid around the optical lattice axis should yield vortex arrays akin to those observed recently in trapped Bose-Einstein condensates [21]. Few clear signatures of superfluidity exist for dilute Fermi gases [22]; the first evidence has been obtained only very recently [23, 24, 25]. The experimental observation of quantized vortices would be a 'smoking gun' for the presence of superfluidity in the system, though significant depletion of particles in the vortex cores is expected only in the strong-coupling limit [26]. Vortices in the array of weakly coupled two-dimensional (2D) traps serve as a clean model of the pancake vortices in strongly layered high- $T_c$  superconductors such as Bi<sub>2</sub>Sr<sub>2</sub>CaCu<sub>2</sub>O<sub>8+ $\delta$ </sub> (BSCCO) [27]. Furthermore, because a small fraction of the total number of atoms reside in any individual lattice site, one might expect to readily access the quantum Hall limit at high rotation frequencies where the number of vortices becomes comparable to the number of atoms [28, 29].

To my knowledge, the calculations presented below constitute the first microscopic determination of vortex arrays in inhomogeneous Fermi superfluids. The central results of the work are: (1) the critical rotation frequency for the cessation of superfluidity (the rotational analogue of the critical velocity  $v_c$  in superconductors) scales with  $T_c$ ; (2) the vortex cores for superfluids in the BCS limit that are confined in 1D optical lattices should be directly visible experimentally at low temperatures; and (3) the vortex lattice is expected to melt at zero temperature at high rotation frequencies approaching the expected quantum Hall transition.

The calculations were inspired by experiments with attractive Fermi gases confined in optical traps [7, 16]. The experiments were performed at magnetic fields above but near the Feshbach resonance at 860 G [30] at which the s-wave scattering length between atoms in the hyperfine states  $\left|F=\frac{1}{2},m_F=\pm\frac{1}{2}\right\rangle$  (labeled  $\sigma=\uparrow,\downarrow$  below) is  $a\sim-10^4a_0$  ( $a_0=0.0529$  nm). With  $N=7.5\times10^4$  atoms in each species [7], the Thomas-Fermi (TF) approximation  $N=\frac{1}{6}\frac{\omega_\rho}{\omega_z}(\frac{\mu_{\rm TF}}{\hbar\omega_\rho})^3$  can be inverted to yield the TF chemical potential  $\mu_{\rm TF}\approx25\hbar\omega_\rho$  and the Fermi momentum at the trap center  $\hbar k_F^0\approx\sqrt{2m\mu_{\rm TF}}$ ; one then obtains  $k_F^0|a|\gg 1$  which implies very strong coupling.

In contrast, the BCS mean-field approximation is applicable only for  $k_F^0|a| \lesssim 0.6$ , beyond which one needs to include pairing fluctuations [31]. The BCS transition temperature is given approximately by the uniform 3D expression [32]  $T_c = (8e^{\gamma-2}/\pi)\mu_{\rm TF} \exp[-\pi/(2k_F^0|a|)]$ , where  $\gamma = 0.5771 \cdots$  is Euler's constant; this does not take into account polarization corrections (not considered in the present work), which lower  $T_c$  by a factor of approximately 2.2 [33]. Decreasing |a| such that  $k_F^0|a| = 0.6$  yields  $T_c \approx 1.1\hbar\omega_\rho \approx 0.06T_F$  which remains too low to easily access experimentally.

This value for  $T_c$  can be substantially increased if the laser were retro-reflected to form a 1D optical lattice, with potential  $V_{\rm lat} = nE_R \sin^2(2\pi z/\lambda)$  where n is the lattice depth in units of the recoil energy  $E_R = \frac{\hbar^2}{2m} (\frac{2\pi}{\lambda})^2$ . Near the center the potential may be approximated as

quadratic in z, with the ratio of the effective axial and radial frequencies  $\alpha \equiv \tilde{\omega}_z/\omega_\rho = \sqrt{n}(2\pi d_\rho/\lambda)^2 = 20 - 80$ where  $d_{\rho} = \sqrt{\hbar/m\omega_{\rho}}$  and the lower and upper limits correspond to  $\lambda = 1064$  nm,  $n \approx 0.4E_R$  [16] and  $\lambda = 10.6 \ \mu \text{m}, \ n \approx 50000 E_R$  [7]. Neglecting inter-well tunneling, all of the atoms occupy the axial oscillator ground state in the quasi-2D limit  $\mu \ll \hbar \tilde{\omega}_z$ . A straightforward calculation [34] gives the superfluid transition temperature for a uniform quasi-2D system  $k_B T_c^{2D} =$  $(2e^{\gamma}/\pi)\mu_{\mathrm{TF}}^{\mathrm{2D}}\exp(-\sqrt{\frac{\pi}{2}}\frac{\tilde{d}_z}{|a|})$  where  $\tilde{d}_z=\sqrt{\hbar/m\tilde{\omega}_z}$ , not including polarization effects which reduce  $T_c^{\text{2D}}$  by a factor of e [20]. In the calculations below,  $\mu = 10\hbar\omega_{\rho}$ ,  $d_{\rho} = 1 \ \mu \text{m}, \ a = -2160 a_0$  (corresponding to the triplet scattering length that would be obtained for an external bias field around 2000 G far above the Feshbach resonance), and  $20 \le \alpha \le 40$ . Choosing  $\alpha = 40$ , one obtains  $T_c^{\rm 2D} \approx 0.16 \ \mu \text{K} \approx T_F/5$ . This significantly improves  $T_c$ while  $k_F^{2D}|a| \approx 0.5$  remains in the weak-coupling limit.

The calculations are based on a BCS mean-field approximation to the full 2D interaction Hamiltonian [35], where the particle density and gap functions are defined by the thermal averages  $n_{\sigma}(\mathbf{x}) = \langle \psi_{\sigma}^{\dagger}(\mathbf{x}) \psi_{\sigma}(\mathbf{x}) \rangle$  and  $\Delta(\mathbf{x}) = -\tilde{g}' \langle \psi_{\uparrow}(\mathbf{x}) \psi_{\downarrow}(\mathbf{x}) \rangle$ , respectively (here and below  $\mathbf{x} = (x, y)$  corresponds to a 2D vector). The ultraviolet divergence in the definition of the superfluid gap is regularized using the pseudopotential method [36, 37], giving rise to a regularized coupling constant  $\tilde{g}'$ . An equal population of the two hyperfine components  $N_{\uparrow} = N_{\downarrow}$  is chosen to maximize  $T_c$  [32]. Diagonalizing the mean-field Hamiltonian in a frame rotating around the lattice axis at angular frequency  $\Omega$ , one obtains the Bogoliubov-de Gennes (BdG) equations [35]

$$\begin{bmatrix} \mathcal{H} - \mu & \Delta(\mathbf{x}) \\ \Delta^*(\mathbf{x}) & -(\mathcal{H} - \mu)^* \end{bmatrix} \begin{bmatrix} u_n(\mathbf{x}) \\ v_n(\mathbf{x}) \end{bmatrix} = E_n \begin{bmatrix} u_n(\mathbf{x}) \\ v_n(\mathbf{x}) \end{bmatrix}. \quad (1)$$

Here  $\mathcal{H} = -\frac{\hbar^2}{2m} \nabla_{\mathbf{x}}^2 + \frac{1}{2} m \omega_\rho^2 \left(x^2 + y^2\right) + g' n_\sigma(\mathbf{x}) - \Omega L_z$ , where  $L_z = i\hbar (y\partial_x - x\partial_y)$ . The density and gap functions are  $n_\sigma(\mathbf{x}) = \sum_n \left[ |u_n|^2 f(E_n) + |v_n|^2 (1 - f(E_n)) \right]$  and  $\Delta(\mathbf{x}) = -\tilde{g}' \sum_n u_n v_n^* (1 - 2f(E_n))$ , respectively, and must be iterated to self-consistency together with the quasiparticle amplitudes  $u_n$  and  $v_n$  appearing in Eqs. (1) to obtain equilibrium solutions; the sums run over positive  $E_n$  and  $f(E_n) = (e^{E_n/k_BT} + 1)^{-1}$ .

The BdG matrix was evaluated numerically using a DVR based on Hermite polynomials with up to 100 functions/points each in x and y. The eigenvectors for energies up to  $E_n(\max)$  were obtained using the routine pzheevx on a 32-processor Xeon cluster. For the largest grid, each diagonalization took approximately 50 minutes. The procedure was deemed converged when the magnitudes of  $\Delta$  and  $n_{\sigma}$  at successive iterations were smaller than some predefined tolerance; for large  $\Omega$  as many as 3000 iterations were required to verify that the ground state had been obtained. The sums over  $E_n$  were found to fully converge for  $E(\max) \sim 3\mu$ .  $N_{\sigma}$  was on the

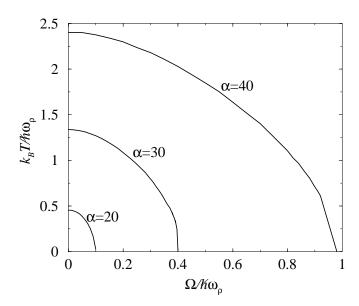


FIG. 1:  $(T,\Omega)$  phase diagram for the quasi-2D system as a function of  $\alpha = \tilde{\omega}_z/\omega_\rho$ . Regions to the left (right) of a given curve correspond to superfluid (normal) states. Note that  $\hbar\omega_\rho/k_B\approx 80$  nK, so that  $T_c(\Omega=0)\approx 200$  nK for  $\alpha=40$ .

order of 3000 for  $\Omega = 0.98\omega_{\rho}$  for  $\alpha = 40$ .

Because the effective coupling strength  $g' \propto \sqrt{\alpha} \propto n^{1/4}$ (where n is the lattice depth in recoils) is a parameter adjustable by varying the trapping laser intensity, it is useful to explore the  $(T,\Omega)$  superfluid phase diagram for various  $\alpha$ , subject to the constraints  $\mu/\hbar\omega_{\rho} < \alpha$  (single axial mode approximation) and  $k_F^0|a| < 1$  (weak coupling). Results for  $\alpha = \{20, 30, 40\}$  are shown in Fig. 1; the superfluid transition was obtained assuming cylindrical symmetry (when  $\Delta = 0$  there are no vortices) with random points checked using the full 2D code. The numerical value of  $T_c$  for  $\Omega = 0$  is comparable to the TF value of  $T_c^{\rm 2D}$  given above, in spite of the small total number of atoms and the inhomogeneous density. Superfluidity also ceases at zero temperature at a critical angular frequency  $\Omega_c$ . This is entirely due to the breaking of Cooper pairs by the quasiparticles' rotational motion, and is the neutral analog of the critical velocity  $v_c$  in uniform superconductors subjected to a voltage drop [35]. In the latter case,  $v_c \propto \Delta(T=0) \propto T_c$ ; the numerical results clearly indicate that while the critical frequency is proportional to  $T_c$ , it is much smaller than  $\omega_{\rho}$  unless  $T_c$ is enhanced by the trap anisotropy.

The immediate question is: can  $\Omega_c$  be made sufficiently large that one or more vortices can be stabilized? If  $\Omega$  is too small, the vortex-free state is energetically favored, and for  $\Omega \sim \Omega_c$  the magnitude and spatial extent of  $\Delta$  are too small to support vortices whose characteristic size is the local healing length  $\xi = \hbar^2 k_F/m\pi\Delta$ . No vortices were observed for  $\alpha = 20$ , while  $\alpha = 30$  yielded a small number, fewer than 10. As shown in Fig. 2, the  $\alpha = 40$ 




FIG. 2: Density plots for the in-trap gap function  $\Delta(\mathbf{x})$  (a-c) and number density  $n_{\sigma}(\mathbf{x})$  (d-f) for  $\alpha=40$  and T=0. Figures (a,d), (b,e), and (c,f) correspond to  $\Omega/\omega_{\rho}=0.4,\,0.5,\,$  and 0.7, respectively. Each box is 16  $\mu$ m on a side.

case, with  $\Omega_c \sim \omega_\rho$ , is able to support large numbers. For small  $\Omega$ , the vortices distribute themselves into a regular triangular pattern; however, for increasing angular frequency the arrays become disordered, so that by  $\Omega=0.7\omega_\rho$  the T=0 lattice has completely melted. These results were independent of the initial guesses for  $\Delta$  and  $n_\sigma$  and of the convergence criterion. The vortices tend to be found on circles defined by the boundary between orbitals of angular momentum m and m+1, and concomitantly exhibit considerable azimuthal distortion (the effect is most noticeable in the number density).

The zero-temperature melting of a 2D vortex array was suggested some time ago in the context of the layered high- $T_c$  superconductors without impurities [38, 39]. According to the Lindemann criterion, melting occurs when the zero-point amplitude of vortex position fluctuations is some critical fraction  $c_L$  of the intervortex separation  $\ell_v$ ; for most materials,  $c_L \approx 0.1 - 0.2$ . The quasiparticle bound states in the vortex core account for




FIG. 3: Density plots for the in-trap gap function  $\Delta(\mathbf{x})$  (a,b) and number density  $n_{\sigma}(\mathbf{x})$  (c,d) for  $\alpha = 40$  and  $\Omega/\omega_{\rho} = 0.4$ , for which  $k_B T_c/\hbar\omega_{\rho} \approx 2.03$ . Figures (a,c) and (b,d) correspond to  $k_B T/\hbar\omega_{\rho} = 1$  and 2, respectively [the T = 0 cases are shown in Fig 2(a,d)]. Each box is 16  $\mu$ m on a side.

the vortex fluctuations, and have a spatial extent  $\sim \xi$ . The vortex separation  $\ell_v$  for a given  $\Omega$  is determined by matching the angular velocity of the normal-state atoms with the average circulation  $\kappa = h/2m$  of the superfluid vortices, which yields the vortex density  $n_v = 2\Omega/\kappa$  or  $\ell_v = 1/\sqrt{n_v} \approx 2d_\rho = 2 \ \mu \text{m}$  which depends only weakly on  $\Omega$ . For  $\Omega = \{0.4, 0.5, 0.7\}$  shown in Fig. 2(a-c), the numerics yield  $\xi/\ell_v \approx \{0.15, 0.17, 0.2\}$ , consistent with the Lindemann criterion. Indeed, visual inspection of the lowest-energy quasiparticle amplitudes  $u_n$  and  $v_n$ reveals that they are highly localized near the vortex cores for  $\Omega = 0.4$  but begin to overlap those of adjacent vortices for larger  $\Omega$ . Furthermore, for systems in the lowest Landau level the relation  $N/N_v \sim c_L^{-1}$  is expected [39]; for the values of  $\Omega$  considered above one obtains  $N_{\sigma}/N_{v} = \{12.6, 8.7, 5.5\}$ . An important question beyond the scope of the present work is to elucidate the relationship (if any) between the vortex array melting observed here and any impending transition into a quantum Hall state (not accessible with the current formalism). Fractions  $N/N_v \lesssim$  6 have been predicted to favor a quantum Hall state in Bose gases [28].

Perhaps the most important result of this work is that the vortex cores are faint but nevertheless clearly visible as depressions in the particle density, particularly for lower  $\Omega$  and T. For  $\Omega=0.4$  and 0.7, the density in the vortex core is reduced by approximately 1/2 and 1/4, respectively. Such large depressions were previously

thought only to occur far from the weak-coupling BCS limit relevant to these calculations [37].

As shown in Fig. 3, the results for a given  $\Omega$  are strongly affected by the temperature. As T increases, only atoms in the vicinity of the trap center participate in the pairing because the local value of  $T_c$  is lowest at the low-density surface of the cloud; alternatively, most of the pair-breaking quasiparticle excitations occur at the surface where the effective potential is lowest and the tangential particle velocities are largest. Similar results have been obtained with a local-density Ginzburg-Landau theory [40]. Because the healing length, which governs the vortex core size, also diverges as the temperature increases, fewer vortices can fit into the reduced superfluid region. The visibility of vortices in the particle density is reduced at finite temperature due to the thermal occupation of core states.

The most important outstanding issue to be addressed in future work is the vortex coherence between the wells of the optical lattice. For deep lattices such as are considered here the Josephson coupling between sites becomes small [41]. In this regime, vortex lines could break up into disconnected 'pancake' vortices in each layer, rendering them unobservable experimentally. In the high- $T_c$ superconductors, this vortex decoupling occurs when the anisotropy parameter  $\gamma = \sqrt{m_z/m_\rho} \gtrsim 150 \ [27, 42] \ (m_z$ and  $m_{\rho}$  are the effective masses perpendicular and parallel to the layers), though a full description of such a decoupling transition is not yet complete [43]. Assuming  $m_z = \hbar^2/\left(\partial^2 \varepsilon_k/\partial k^2\right)$  where  $\varepsilon_k$  is the dispersion of the lowest-lying band near the trap center, the decoupling  $\gamma$  corresponds to an optical lattice depth approaching  $70E_R$ . This value is much lower and higher than those of Refs. 7 and 16, respectively, suggesting that the melting of well-defined vortex lines should be directly observable in experiments employing Nd:YAG (but not  $CO_2$ ) lasers. A full calculation incorporating interwell tunneling remains necessary; the disappearance of vortices observed experimentally could be due not only to vortex decoupling but also to the onset of a quantum Hall phase, which is expected to restore the cylindrical symmetry broken by the vortices.

It is a pleasure to thank G. M. Bruun, Z. Dutton, J.-P. Martikainen, and N. Nygaard for stimulating discussions. This work was supported in part by the Canada Foundation for Innovation and NSERC.

- [1] H. Feshbach, Ann. Phys. (Leipzig) 5, 357 (1958).
- [2] W. C. Stwalley and L. H. Nosanow, Phys. Rev. Lett. 36, 910 (1976).
- [3] E. Tiesinga, B. J. Verhaar, and H. T. C. Stoof, Phys. Rev. A 47, 4114 (1993).
- [4] C. A. Regal and D. S. Jin, Phys. Rev. Lett. 90, 230404 (2003).

- [5] T. Bourdel et al., Phys. Rev. Lett. 91, 020402 (2003).
- 6 S. Gupta et al., Science **300**, 1723 (2003).
- [7] K. M. O'Hara et al., Science 298, 2179 (2002).
- [8] C. A. Regal, C. Ticknor, J. L. Bohn, and D. S. Jin, Nature (London) 424, 47 (2003).
- [9] J. Cubizolles et al., Phys. Rev. Lett. 91, 240401 (2003).
- [10] S. Jochim et al., Science **302**, 2101 (2003).
- [11] K. E. Strecker, G. B. Partridge, and R. G. Hulet, Phys. Rev. Lett. 91, 080406 (2003).
- [12] M. W. Zwierlein et al., Phys. Rev. Lett. 91, 250401 (2003).
- [13] S. J. J. M. F. Kokkelmans et al., Phys. Rev. A 65, 053617 (2002).
- [14] Y. Ohashi and A. Griffin, Phys. Rev. A 67, 063612 (2003)
- [15] M. Greiner et al., Phys. Rev. Lett. 92, 150405 (2004).
- [16] M. W. Zwierlein *et al.*, Phys. Rev. Lett. **92**, 120403 (2004).
- [17] W. Hofstetter et al., Phys. Rev. Lett. 89, 220407 (2002).
- [18] G. Modugno et al., Phys. Rev. A 68, 011601 (2003).
- [19] D. S. Petrov, M. Holzmann, and G. V. Shlyapnikov, Phys. Rev. Lett. 84, 2551 (2000); D. S. Petrov and G. V. Shlyapnikov. Phys. Rev. A 64, 012706 (2001).
- [20] D. S. Petrov, M. A. Baranov, and G. V. Shlyapnikov, Phys. Rev. A 67, 031601(R) (2003).
- [21] See I. Coddington et al., cond-mat/0405240 (May 13, 2004), and references therein.
- [22] G. M. Bruun and G. Baym, cond-mat/0406057.
- [23] J. Kinast et al., Phys. Rev. Lett. 92, 150402 (2004).
- [24] M. Bartenstein et al., Phys. Rev. Lett. 92, 203201 (2004).
- [25] C. Chin et al., Science **305**, 1128 (2004).
- [26] A. Bulgac and Y. Yu, Phys. Rev. Lett. **91**, 190404 (2003).
- [27] J. R. Clem, Superconduct. Sci. Tech. 11, 909 (1998).
- [28] N. R. Cooper, N. K. Wilkin, and J. M. F. Gunn, Phys. Rev. Lett. 87, 120405 (2001).
- [29] M. Popp, B. Paredes, and J. I. Cirac, preprint cond-mat/0405195.
- [30] K. M. O'Hara et al., Phys. Rev. A 66, 041401(R) (2002).
- [31] A. Perali, P. Pieri, L. Pisani, and G. C. Strinati, Phys. Rev. Lett 92, 220404 (2004).
- [32] H. T. C. Stoof et al., Phys. Rev. Lett. 76, 10 (1996).
- [33] L. P. Gorkov and T. K. Melik-Barkhudarov, Sov. Phys. JETP 13, 1018 (1961); H. Heiselberg et al., Phys. Rev. Lett. 85, 2418 (2000).
- [34] For the parameters used in the present calculations, the density dependent correction to the 2D coupling strength [19] is on the order of 10%, and can be neglected.
- [35] P. G. de Gennes, Superconductivity of metals and alloys (Addison-Wesley, New York, 1989).
- [36] G. M. Bruun, Y. Castin, R. Dum, and K. Burnett, Euro. Phys. J. D 7, 433 (1999).
- [37] A. Bulgac and Y. Yu, Phys. Rev. Lett. 88, 042504 (2002).
- [38] E. M. Chudnovsky, Phys. Rev. B 51, 15351 (1995).
- [39] A. Rozhkov and D. Stroud, Phys. Rev. B 54 12697 (1996).
- [40] M. Rodriguez, G.-S. Paraoanu, and P. Törmä, Phys. Rev. Lett. 87, 100402 (2001).
- [41] J.-P. Martikainen and H. T. C. Stoof, Phys. Rev. A 69, 053617 (2004).
- [42] S. Tyagi and Y. Y. Goldschmidt, Phys. Rev. B 70, 024501 (2004).
- [43] A. Zamora, Phys. Rev. B 69, 054506 (2004).