Fundamentals of Nano-Thermodynamics

On the minimal length scales, where temperature exists

M. Hartmann, G. Mahler and O. Hess

Recent progress in the synthesis and processing of nano-structured materials and systems calls for an improved understanding of thermal properties on small length scales. In this context, the question whether thermodynamics and, in particular, the concept of temperature can apply on the nanoscale is of central interest. Here we consider a quantum system consisting of a regular chain of elementary subsystems with nearest neighbour interactions and assume that the total system is in a canonical state with temperature T. We analyse, under what condition the state factors into a product of canonical density matrices with respect to groups of n subsystems each, and when these groups have the same temperature T. In quantum systems the minimal group size n_{\min} depends on the temperature T, contrary to the classical case. As examples, we apply our analysis to a harmonic chain and different types of Ising spin chains. For the harmonic chain, which successfully describes thermal properties of insulating solids, our approach gives a first quantitative estimate of the minimal length scale on which temperature can exist: This length scale is found to be constant for temperatures above the Debye temperature and proportional to T^{-3} below. We finally apply the harmonic chain model to various materials of relevance for technical applications and discuss the results. These show that, indeed, high temperatures can exist quite locally, while low temperatures exist on larger scales only. This has striking consequences: In quasi 1-dimensional systems, like Carbon-Nanotubes, room temperatures (300 Kelvin) exist on length scales of 1 μ m, while very low temperatures (10 Kelvin) can only exist on scales larger than 1 mm.

Contents

L Introduction

I.	Introduction	1
11.	General TheoryA. Thermal State in the Product BasisB. CorrelationsC. Conditions for Local Thermal States	${3 \\ 4 \\ 5 \\ 6 }$
111.	Ising Spin Chain in a Transverse Field A. A coupling with constant Δ_a : $J_y = 0$ B. Fully anisotropic coupling: $J_x = -J_y$ C. Isotropic coupling: $J_x = J_y$	8 9 9 10
IV.	Harmonic Chain	11
v.	Estimates for real materials A. Silicon B. Carbon C. Gallium, Arsen and Indium 	14 14 15 15
VI.	Local temperature measurement	15
VII.	Discussion and Conclusions	16
А.	Diagonalization of the Ising Chain 1. Maxima and minima of E_{μ} and Δ_{μ}^2	17 18
в.	Diagonalization of the Harmonic Chain	19
	References	19

I. INTRODUCTION

Thermodynamics is among the most successfully and extensively applied theoretical concepts in physics. Notwithstanding, the various limits of its applicability are not fully understood (2; 11).

Of particular interest is its microscopic limit. Down to which length scales can its standard concepts meaningfully be defined and employed?

Besides its general importance, this question has become increasingly relevant recently since amazing progress in the synthesis and processing of materials with structures on nanometer length scales has created a demand for better understanding of thermal properties of nanoscale devices, individual nanostructures and nanostructured materials (6; 35; 38; 40). Experimental techniques have improved to such an extent that the measurement of thermodynamic quantities like temperature with a spatial resolution on the nanometer scale seems within reach (4; 10; 31). In particular, the study of thermal transport in nano scale devices has made greate advances from an experimental point of view, while the definition of local temperatures and thus of temperature profiles remains unclear (6). Carbon nanotubes play an important role in nano technology and nano scale thermal transport. According to a recent proposal (10) a carbon nanotube filled with Gallium could be used as a thermometer, which has a spatial extension of only 10nm.

Physical properties of smaller and smaller system sizes have been the subject of several experimental studies in recent years. Some examples are: Investigations of the size dependence of the melting point of atomic clusters (34), the size dependence of the surface ferromagnetism of Pd fine particles (36), existence of large critical currents of superconductors at nanosizes and an exceptional surface energy of Ag nanoparticles (29). Also the system size needed to allow for thermalisation has been investigated. Electrons traveling through a quantum wire only become thermally distributed if the wire has a certain minimum length (31).

To provide a basis for the interpretation of present day and future experiments in nanoscale physics and technology and to obtain a better understanding of the limits of thermodynamics, it is thus indispensable to clarify the applicability of thermodynamical concepts on small length scales starting from the most fundamental theory at hand, i. e. quantum mechanics. In this context, one question appears to be particularly important and interesting: Can temperature be meaningfully defined on nanometer length scales?

The existence of thermodynamical quantities, i. e. the existence of the thermodynamical limit strongly depends on the correlations between the considered parts of a system. For short range interactions, the effective interaction between a region in space and its environment becomes less relevant compared to its internal energy with increasing region size. The volume of the region grows proportional to its diameter cubed, while its surface grows proportional to its diameter squared. This scaling behavior is used to show that correlations between a region and its environment become neglegible in the limit of infinite region size and that therefore the thermodynamical limit exists (9; 26; 33).

To explore the minimal region size needed for the application of thermodynamical concepts, situations far away from the thermodynamical limit should be analysed. On the other hand, effective correlations between the considered parts need to be small enough (12). The scaling of interactions between parts of a system compared to the energy contained in the parts themselves thus sets a minimal length scale on which correlations are still small enough to permit the definition of local temperatures. It is the aim of this chapter to study this connection quantitatively. Typical setups where the minimal length scale, on which temperature exists, becomes relevant are measurements of a temperature profile with very high resolution.

In recent years, some attempts to generalise the theory of thermodynamics such that it applies to small systems, have been made (17; 18; 19; 32). These attempts take into account that the thermodynamic limit does not apply to such small systems. On the other hand, they fail to quantitatively analyse the role of the interactions between adjacent systems.

To analyse the question whether temperature exists locally, one first has to define when temperature is said to exist. We adopt here the convention, that a local temperature exists if the considered part of the system is in a canonical state. The motivation of this convention is twofold:

Following the standard arguments of statistical mechanics, the canonical state is the maximum entropy state of an interacting system and hence its equilibrium state. The entropy of the system S is thus a function of its internal energy U and temperature can be defined via $1/T \equiv \partial S/\partial U$.

A more practical motivation is the following: Temperature is measured via expectation values of observables, their second moments etc. The canonical distribution is an exponentially decaying function of energy characterised by one single parameter, temperature. This implies that there is a one to one mapping between temperature and the expectation values of observables, by which temperature is measured. Temperature measurements via different observables thus yield the same result, contrary to distributions with several parameters. In large systems with a modular structure, the density of states is a strongly growing function of energy (37). If the distribution were not exponentially decaying, the product of the density of states times the distribution would not have a pronounced peak and thus physical quantities like energy would not have "sharp" values.

To determine when temperature exists locally, we thus have to analyse when an equilibrium state exists locally, that is when parts of a large system are in a thermal equilibrium state. The entire system need not be in an equilibrium state itself. However, local equilibrium is not believed to exist if the total system is far from equilibrium (24). It is not very well understood, when local equilibrium exists without a global one and only a few exact results on this topic are known. In our approach, we thus focus on systems which are even globally in an equilibrium state. Nevertheless, our results are expected to be more general, provided the global state is close to an equilibrium one (25).

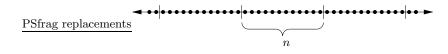


FIG. 1 Groups of n adjoining subsystems are formed.

Based on the above argument and noting that a quantum description becomes imperative at nanoscopic scales, the following approach appears to be reasonable: Consider a large quantum system, brought into a thermal state via interaction with its environment, divide this system into subgroups and analyse for what subgroup-size the concept of temperature is still applicable.

This approach, when applied to concrete models, yields quantitative estimates of minimal length scales on which temperature can exist. Hence, we apply our concept to two classes of models:

Spin chains have recently been subject of extensive studies in condensed matter physics and quantum information theory. Thus correlations and possible local temperatures in spin chains are of interest, both from a theoretical and experimental point of view (22; 39). We thus study spin chains with respect to our present purpose.

Harmonic lattice models are a standard tool for the description of thermal properties of solids. We therefore apply our theory to a harmonic chain model to obtain estimates that are expected to be relevant for real materials and might be tested by experiments.

This chapter is organized as follows: In section II, we present the general theoretical approach which derives two conditions on the effective group interactions and the global temperature. We discuss the relation to correlations and several scenaria that might occur. In the following two sections we apply the general consideration to two concrete models and derive estimates for the minimal subgroup size. Section III considers various types of Ising spin chains, which have a finite energy spectrum and show similar features as fermionic systems (e.g. correlated electrons). Section IV then deals with a harmonic chain, a model with an infinite energy spectrum. Harmonic chains or lattices successfully describe thermal properties of insulating solids. In the following section V we therefore discuss the results for some real materiales modeled by harmonic chains. As a last point, we discuss the measurability of local tempeartures in section VI. In the concluding section VII, we finally compare the results for the different models considered and indicate further interesting topics.

II. GENERAL THEORY

We start by defining the Hamiltonian of our chain in the form (27),

$$H = \sum_{i} H_i + I_{i,i+1} \tag{1}$$

where the index i labels the elementary subsystems. H_i is the Hamiltonian of subsystem i and $I_{i,i+1}$ the interaction between subsystem i and i + 1. We assume periodic boundary conditions.

We now form N_G groups of n subsystems each as illustrated in figure 1, (index $i \to (\mu - 1)n + j$; $\mu = 1, \ldots, N_G$; $j = 1, \ldots, n$) and split this Hamiltonian into two parts,

$$H = H_0 + I, \tag{2}$$

where H_0 is the sum of the Hamiltonians of the isolated groups,

$$H_{0} = \sum_{\mu=1}^{N_{G}} (\mathcal{H}_{\mu} - I_{\mu n, \mu n+1}) \text{ with}$$

$$\mathcal{H}_{\mu} = \sum_{j=1}^{n} H_{n(\mu-1)+j} + I_{n(\mu-1)+j, n(\mu-1)+j+1}$$
(3)

and I contains the interaction terms of each group with its neighbour group,

$$I = \sum_{\mu=1}^{N_G} I_{\mu n, \mu n+1}.$$
 (4)

We label the eigenstates of the total Hamiltonian H and their energies with the greek indices (φ, ψ) and eigenstates and energies of the group Hamiltonian H_0 with latin indices (a, b),

$$H |\varphi\rangle = E_{\varphi} |\varphi\rangle$$
 and $H_0 |a\rangle = E_a |a\rangle.$ (5)

Here, the states $|a\rangle$ are products of group eigenstates

$$|a\rangle = \prod_{\mu=1}^{N_G} |a_{\mu}\rangle,\tag{6}$$

where $(\mathcal{H}_{\mu} - I_{\mu n, \mu n+1}) |a_{\mu}\rangle = E_{\mu} |a_{\mu}\rangle$. E_{μ} is the energy of one subgroup only and $E_a = \sum_{\mu=1}^{N_G} E_{\mu}$.

A. Thermal State in the Product Basis

We assume that the total system is in a thermal state with a density matrix which reads

$$\langle \varphi | \hat{\rho} | \psi \rangle = \frac{e^{-\beta E_{\varphi}}}{Z} \,\delta_{\varphi\psi} \tag{7}$$

in the eigenbasis of H. Here, Z is the partition sum and $\beta = (k_B T)^{-1}$ the inverse temperature with Boltzmann's constant k_B and temperature T. Transforming the density matrix (7) into the eigenbasis of H_0 we obtain

$$\langle a|\hat{\rho}|a\rangle = \int_{E_0}^{E_1} w_a(E) \,\frac{e^{-\beta E}}{Z} \,dE \tag{8}$$

for the diagonal elements in the new basis. Here, the sum over all states $|a\rangle$ has been replaced by an integral over the energy. E_0 is the energy of the ground state and E_1 the upper limit of the spectrum. For systems with an energy spectrum that does not have an upper bound, the limit $E_1 \to \infty$ should be taken. The density of conditional probabilities $w_a(E)$ is given by

$$w_a(E) = \frac{1}{\Delta E} \sum_{\{|\varphi\rangle: E \le E_{\varphi} < E + \Delta E\}} |\langle a|\varphi\rangle|^2 \tag{9}$$

where ΔE is small and the sum runs over all states $|\varphi\rangle$ with eigenvalues E_{φ} in the interval $[E, E + \Delta E)$.

To compute the integral of equation (8) we need to know the distribution of the conditional probabilities $w_a(E)$. Following the proof of the central limit theorem for mixing sequences (20) as a guideline, one can show that the characteristic function of H does not change if a small subset of the \mathcal{H}_{μ} is neglected. Truncating H in a suitable way, the characteristic function of the remainder of H factorises. If the remainder of H then fulfills the conditions for Lyapunov's version of the central limit theorem (5) and $w_a(E)$ converges to a Gaussian normal distribution in the limit of infinite number of groups N_G (14; 16),

$$\lim_{N_G \to \infty} w_a(E) = \frac{1}{\sqrt{2\pi}\Delta_a} \exp\left(-\frac{\left(E - E_a - \varepsilon_a\right)^2}{2\,\Delta_a^2}\right),\tag{10}$$

where the quantities ε_a and Δ_a are defined by

$$\varepsilon_a \equiv \langle a|H|a\rangle - \langle a|H_0|a\rangle \tag{11}$$

$$\Delta_a^2 \equiv \langle a|H^2|a\rangle - \langle a|H|a\rangle^2. \tag{12}$$

Note that ε_a has a classical counterpart while Δ_a^2 is purely quantum mechanical. It appears because the commutator $[H, H_0]$ is nonzero, and the distribution $w_a(E)$ therefore has nonzero width.

The rigorous proof of equation (10) is given in (14) and based on the following two assumptions: The energy of each group \mathcal{H}_{μ} as defined in equation (3) is bounded, i. e.

$$\langle \chi | \mathcal{H}_{\mu} | \chi \rangle \le C \tag{13}$$

for all normalised states $|\chi\rangle$ and some constant C, and

$$\langle a|H^2|a\rangle - \langle a|H|a\rangle^2 \ge N_G C' \tag{14}$$

for some constant C' > 0.

Equation (10) does not only hold for linear chains, but is equally valid for lattice models of two or three dimensions.

In scenarios, where the energy spectrum of each elementary subsystem has an upper limit, such as spins, condition (13) is met a priori. For subsystems with an infinite energy spectrum, such as harmonic oscillators, we restrict our analysis to states where the energy of every group, including the interactions with its neighbours, is bounded. Thus, our considerations do not apply to product states $|a\rangle$, for which all the energy was located in only one group or only a small number of groups. The number of such states is vanishingly small compared to the number of all product states.

If conditions (13) and (14) are met, equation (8) can be computed for $N_G \gg 1$:

$$\langle a|\hat{\rho}|a\rangle = \frac{1}{Z} \exp\left(-\beta \overline{E}_a + \frac{\beta^2 \Delta_a^2}{2}\right) \cdot \frac{1}{2} \left[\operatorname{erfc}\left(\frac{E_0 - \overline{E}_a + \beta \Delta_a^2}{\sqrt{2} \Delta_a}\right) - \operatorname{erfc}\left(\frac{E_1 - \overline{E}_a + \beta \Delta_a^2}{\sqrt{2} \Delta_a}\right)\right]$$
(15)

where $E_a = E_a + \varepsilon_a$ and $\operatorname{erfc}(x)$ is the conjugate Gaussian error function. The second term only appears if the energy is bounded and the integration extends from the energy of the ground state E_0 to the upper limit of the spectrum E_1 .

Note that \overline{E}_a is a sum of N_G terms and that Δ_a fulfills equation (14). The arguments of the conjugate error functions thus grow proportional to $\sqrt{N_G}$ or stronger. If these arguments divided by $\sqrt{N_G}$ are finite (different from zero), the asymptotic expansion of the error function (1) may thus be used for $N_G \gg 1$:

$$\operatorname{erfc}(x) \approx \begin{cases} \frac{\exp\left(-x^2\right)}{\sqrt{\pi}x} & \text{for } x \to \infty\\ 2 + \frac{\exp\left(-x^2\right)}{\sqrt{\pi}x} & \text{for } x \to -\infty \end{cases}$$
(16)

Inserting this approximation into equation (15) and using $E_0 < \overline{E}_a < E_1$ shows that the second conjugate error function, which contains the upper limit of the energy spectrum, can always be neglected compared to the first, which contains the ground state energy.

The same type of arguments show that the normalisation of the Gaussian in equation (10) is correct although the energy range does not extend over the entire real line $(-\infty, \infty)$.

Applying the asymptotic expansion (16), equation (15) can be taken to read

$$\langle a|\hat{\rho}|a\rangle = \frac{1}{Z} \exp\left[-\beta \left(E_a + \varepsilon_a - \frac{\beta \Delta_a^2}{2}\right)\right]$$
(17)

for $(E_0 - E_a - \varepsilon_a + \beta \Delta_a^2) / (\sqrt{2N_G} \Delta_a) < 0$ and

$$\langle a|\hat{\rho}|a\rangle = \frac{\exp\left(-\beta E_0 - \frac{(E_a + \varepsilon_a - E_0)^2}{2\Delta_a^2}\right)}{\sqrt{2\pi} Z \frac{E_0 - E_a - \varepsilon_a + \beta \Delta_a^2}{\Delta_a}},\tag{18}$$

for $(E_0 - E_a - \varepsilon_a + \beta \Delta_a^2) / (\sqrt{2N_G} \Delta_a) > 0.$

The off diagonal elements $\langle a|\rho|b\rangle$ vanish for $|E_a - E_b| > \Delta_a + \Delta_b$ because the overlap of the two distributions of conditional probabilities becomes negligible. For $|E_a - E_b| < \Delta_a + \Delta_b$, the transformation involves an integral over frequencies and thus these terms are significantly smaller than the entries on the diagonal.

B. Correlations

We now analyse when the thermal state is correlated in the product basis. To this end, one usually studies the off diagonal elements $\langle a|\rho|b\rangle$ of the density matrix in the product basis. However, since, in our case, the off diagonal elements can be estimated to be much smaller than the diagonal elements $\langle a|\rho|a\rangle$, some information about correlations may be obtained from the latter ones. For an uncorrelated state, they factorise,

$$\langle a|\rho|a\rangle = \prod_{\mu=1}^{N_G} p_\mu \tag{19}$$

where $p_{\mu} = \text{Tr}_{\overline{\mu}} \langle a | \rho | a \rangle$ and $\text{Tr}_{\overline{\mu}}$ is the trace over all groups except group number μ . Taking the logarithm of both sides of equation (19) one gets

$$\ln\left(\langle a|\rho|a\rangle\right) = \sum_{\mu=1}^{N_G} \ln\left(p_\mu\right) \tag{20}$$

As follows from equations (17) and (18) this can only be the case for $E_a + \varepsilon_a - E_0 > \beta \Delta_a^2$. Furthermore, the terms in the exponential on the rhs of equation (17) must be a sum of terms, each of which depends on the state of one group only. A term depending on the state $|a_{\mu}\rangle$ of group μ must not depend on the state $|a_{\mu+1}\rangle$ of the neighbouring group. In the models we consider here, these conditions coincide with the conditions for the existence of local temperatures because ε_a and Δ_a^2 are sums of terms which depend on two neighbouring groups each.

C. Conditions for Local Thermal States

We now test under what conditions the diagonal elements of the (local) reduced density-matrices are also canonically distributed with some local inverse temperature $\beta_{\text{loc}}^{(\mu)}$ for each subgroup $\mu = 1, \ldots, N_G$. Since the trace of a matrix is invariant under basis transformations, it is sufficient to verify that they show the correct energy dependence. If we assume periodic boundary conditions, all reduced density-matrices are equal ($\beta_{\text{loc}}^{(\mu)} = \beta_{\text{loc}}$ for all μ) and the products of their diagonal elements are of the form $\langle a|\rho|a\rangle \propto \exp(-\beta_{\text{loc}}E_a)$. We thus have to verify that the logarithm of the right hand side of equations (17) and (18) is a linear function of the energy E_a ,

$$\ln\left(\langle a|\hat{\rho}|a\rangle\right) \approx -\beta_{\rm loc} E_a + c,\tag{21}$$

where β_{loc} and c are constants. Note that equation (21) does not imply that the occupation probability of an eigenstate $|\varphi\rangle$ with energy E_{φ} and a product state with the same energy $E_a \approx E_{\varphi}$ are equal. Even if β_{loc} and β are equal with very good accuracy, but not exactly the same, occupation probabilities may differ by several orders of magnitude, provided that the energy range is large enough.

We exclude negative temperatures ($\beta > 0$). Equation (21) can only be true for

$$\frac{E_a + \varepsilon_a - E_0}{\sqrt{N_G} \,\Delta_a} > \beta \frac{\Delta_a^2}{\sqrt{N_G} \,\Delta_a},\tag{22}$$

as can be seen from equations (17) and (18). Furthermore ε_a and Δ_a^2 have to be of the following form:

$$-\varepsilon_a + \frac{\beta}{2} \Delta_a^2 \approx c_1 E_a + c_2 \tag{23}$$

where c_1 and c_2 are constants. Note that ε_a and Δ_a^2 need not be functions of E_a and therefore in general cannot be expanded in a Taylor series.

To ensure that the density matrix of each subgroup μ is approximately canonical, one needs to satisfy (23) for each subgroup μ seperately;

$$\frac{\varepsilon_{\mu-1} + \varepsilon_{\mu}}{2} + \frac{\beta}{4} \left(\Delta_{\mu-1}^2 + \Delta_{\mu}^2 \right) + \frac{\beta}{6} \tilde{\Delta}_{\mu}^2 \approx c_1 E_{\mu} + c_2 \tag{24}$$

where

$$\varepsilon_{\mu} = \langle a | I_{\mu n, \mu n+1} | a \rangle \quad \text{with} \quad \varepsilon_{a} = \sum_{\mu=1}^{N_{G}} \varepsilon_{\mu}$$
(25)

$$\Delta_{\mu}^{2} = \langle a | \mathcal{H}_{\mu}^{2} | a \rangle - \langle a | \mathcal{H}_{\mu} | a \rangle^{2} \quad \text{with} \quad \Delta_{a}^{2} = \sum_{\mu=1}^{N_{G}} \Delta_{\mu}^{2}$$
(26)

$$\tilde{\Delta}^{2}_{\mu} = \sum_{\nu=\mu-1}^{\mu+1} \langle a | \mathcal{H}_{\nu-1} \mathcal{H}_{\nu} + \mathcal{H}_{\nu} \mathcal{H}_{\nu-1} | a \rangle - 2 \langle a | \mathcal{H}_{\nu-1} | a \rangle \langle a | \mathcal{H}_{\nu} | a \rangle.$$
(27)

Temperature becomes intensive, if the constant c_1 vanishes,

$$|c_1| \ll 1 \quad \Rightarrow \quad \beta_{\text{loc}} = \beta. \tag{28}$$

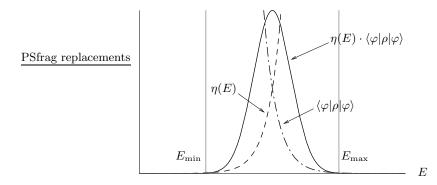


FIG. 2 The product of the density of states $\eta(E)$ times the occupation probabilities $\langle \varphi | \rho | \varphi \rangle$ forms a strongly pronounced peak at $E = \overline{E}$.

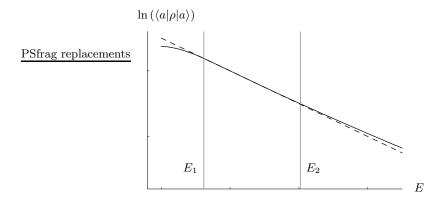


FIG. 3 ln ($\langle a|\rho|a\rangle$) for ρ as in equation (15) (solid line) and a canonical density matrix ρ (dashed line) for a harmonic chain.

If this was not the case, temperature would not be intensive, although it might exist locally.

It is sufficient to satisfy conditions (22) and (24) for an adequate energy range $E_{\min} \leq E_{\mu} \leq E_{\max}$ only.

For large systems with a modular structure, the density of states is typically a rapidly growing function of energy (37). If the total system is in a thermal state, occupation probabilities decay exponentially with energy. The product of these two functions is thus sharply peaked at the expectation value of the energy \overline{E} of the total system $\overline{E} + E_0 = \text{Tr}(H\hat{\rho})$, with E_0 being the ground state energy. The energy range thus needs to be centered at this peak and large enough. On the other hand it must not be larger than the range of values E_{μ} can take on. Therefore a pertinent and "save" choice for E_{\min} and E_{\max} is

$$E_{\min} = \max\left(\left[E_{\mu}\right]_{\min}, \frac{1}{\alpha}\frac{\overline{E}}{N_{G}} + \frac{E_{0}}{N_{G}}\right)$$

$$E_{\max} = \min\left(\left[E_{\mu}\right]_{\max}, \alpha\frac{\overline{E}}{N_{G}} + \frac{E_{0}}{N_{G}}\right)$$
(29)

where $\alpha \gg 1$ and \overline{E} will in general depend on the global temperature. In equation (29), $[E_{\mu}]_{\min}$ and $[E_{\mu}]_{\max}$ denote the minimal and maximal values E_{μ} can take on.

Figure 3 shows the logarithm of equation (15) and the logarithm of a canonical distribution with the same β for a harmonic chain. The actual density matrix is more mixed than the canonical one. In the interval between the two vertical lines, both criteria (22) and (24) are satisfied. For $E < E_1$ (22) is violated and (24) for $E > E_2$. To allow for a description by means of canonical density matrices, the group size needs to be chosen such that $E_1 < E_{\min}$ and $E_2 > E_{\max}$.

For a model obeying equations (13) and (14), the two conditions (22) and (24), which constitute the general result of this article, must both be satisfied. These fundamental criteria will now be applied to some concrete examples.

III. ISING SPIN CHAIN IN A TRANSVERSE FIELD

In this section we consider an Ising spin chain in a transverse field. For this model the Hamiltonian reads

$$H_{i} = -B \sigma_{i}^{z}$$

$$I_{i,i+1} = -\frac{J_{x}}{2} \sigma_{i}^{x} \otimes \sigma_{i+1}^{x} - \frac{J_{y}}{2} \sigma_{i}^{y} \otimes \sigma_{i+1}^{y}$$
(30)

where σ_i^x, σ_i^y and σ_i^z are the Pauli matrices. *B* is the magnetic field and J_x and J_y are two coupling parameters. We will always assume B > 0.

The entire chain with periodic boundary conditions may be diagonalized via succesive Jordan-Wigner, Fourier and Bogoliubov transformations (see appendix A). The relevant energy scale is introduced via the thermal expectation value (without the ground state energy)

$$\overline{E} = \frac{nN_G}{2\pi} \int_{-\pi}^{\pi} dk \, \frac{\omega_k}{\exp\left(\beta \, \omega_k\right) + 1} \tag{31}$$

where ω_k is given in equation (A9). The ground state energy E_0 is given by

$$E_0 = -\frac{nN_G}{2\pi} \int_{-\pi}^{\pi} dk \,\frac{\omega_k}{2}.$$
 (32)

Since $N_G \gg 1$, the sums over all modes have been replaced by integrals.

If one partitions the chain into N_G groups of n subsystems each, the groups may also be diagonalized via a Jordan-Wigner and a Fourier transformation (see appendix A). Using the abbreviations

$$K = \frac{J_x + J_y}{2B} \quad \text{and} \quad L = \frac{J_x - J_y}{2B},\tag{33}$$

the energy E_a reads

$$E_a = 2B \sum_{\mu=1}^{N_G} \sum_k \left[1 - K \cos(k)\right] \left(n_k^a(\mu) - \frac{1}{2}\right),\tag{34}$$

where $k = \pi l/(n+1)$ (l = 1, 2, ..., n) and $n_k^a(\mu)$ is the fermionic occupation number of mode k of group μ in the state $|a\rangle$. It can take on the values 0 and 1.

For the Ising model at hand one has $\varepsilon_a = 0$ for all states $|a\rangle$, while the squared variance Δ_a^2 reads

$$\Delta_a^2 = \sum_{\mu=1}^{N_G} \Delta_\mu^2,\tag{35}$$

with

$$\Delta_{\mu}^{2} = B^{2} \left(\frac{K^{2}}{2} + \frac{L^{2}}{2} - 2 \left(K^{2} - L^{2} \right) \left[\frac{2}{n+1} \sum_{k} \sin^{2}(k) \left(n_{k}^{a}(\mu) - \frac{1}{2} \right) \right] \cdot \left[\frac{2}{n+1} \sum_{p} \sin^{2}(p) \left(n_{p}^{a}(\mu+1) - \frac{1}{2} \right) \right] \right)$$
(36)

where the $n_k^a(\mu)$ are the same fermionic occupation numbers as in equation (34).

The conditions for the central limit theorem are met for the Ising chain apart from two exceptions. Condition (13) is always fulfilled as the Hamiltonian of a single spin has finite dimension. As follows from equation (36), condition (14) is satisfied except for one single state in the case where $J_x = J_y$ (L = 0) and $J_x = -J_y$ (K = 0) respectively. Therefore, for $N_G \gg 1$ the fraction of states where our theory does not apply is neglegible.

We now turn to analyse conditions (22) and (24). Since the spectrum of the Ising chain is limited, there is no approximation analog to the Debye approximation for the harmonic chain and Δ^2_{μ} cannot be expressed in terms of $E_{\mu-1}$ and E_{μ} . We therefore approximate (22) and (24) with simpler expressions.

Let us first analyse condition (22). Since it cannot be checked for every state $|a\rangle$ we use the stronger condition

$$E_{\mu} - \frac{E_0}{N_G} > \beta \left[\Delta_{\mu}^2 \right]_{\max}, \tag{37}$$

instead. This imlies that (22) holds for all states $|a\rangle$. We require that (37) is true for all states with energies in the range (29). It is hardest to satisfy for $E_{\mu} = E_{\min}$, we thus get the condition on n:

$$n > \beta \frac{\left[\Delta_{\mu}^{2}\right]_{\max}}{e_{\min} - e_{0}},\tag{38}$$

where $e_{\min} = E_{\min}/n$ and $e_0 = E_0/(nN_G)$.

We now turn to analyse condition (24). Equation (36) shows that the Δ^2_{μ} do not contain terms which are proportional to E_{μ} . One thus has to determine, when the Δ^2_{μ} are approximately constant. This is the case if

$$\beta \frac{\left[\Delta_{\mu}^{2}\right]_{\max} - \left[\Delta_{\mu}^{2}\right]_{\min}}{2} \ll \left[E_{\mu}\right]_{\max} - \left[E_{\mu}\right]_{\min}, \qquad (39)$$

where $[x]_{\text{max}}$ and $[x]_{\text{min}}$ denote the maximal and minimal value x takes on in all states $|a\rangle$. As a direct consequence, we get

$$|c_1| \ll 1 \tag{40}$$

which means that temperature is intensive. Defining the quantity $e_{\mu} = E_{\mu}/n$, we can rewrite (39) as a condition on n,

$$n \ge \frac{\beta}{2\delta} \frac{\left[\Delta_{\mu}^{2}\right]_{\max} - \left[\Delta_{\mu}^{2}\right]_{\min}}{\left[e_{\mu}\right]_{\max} - \left[e_{\mu}\right]_{\min}} \tag{41}$$

where the accuracy parameter $\delta \ll 1$ is equal to the ratio of the lhs and the rhs of (39).

Since equation (39) does not take into account the energy range (29), its application needs some further discussion. If the occupation number of one mode of a group is changed, say from $n_k^a(\mu) = 0$ to $n_k^a(\mu) = 1$, the corresponding Δ_{μ}^2 differ at most by $4B^2 |K^2 - L^2| / (n+1)$. On the other hand, $[\Delta_{\mu}^2]_{max} - [\Delta_{\mu}^2]_{min} = B^2 |K^2 - L^2|$. The state with the maximal Δ_{μ}^2 and the state with the minimal Δ_{μ}^2 thus differ in nearly all occupation numbers and therefore their difference in energy is close to $[E_{\mu}]_{max} - [E_{\mu}]_{min}$. On the other hand, states with similar energies E_{μ} also have a similar Δ_{μ}^2 . Hence the Δ_{μ}^2 only change quasi continuously with energy and equation (39) ensures that the Δ_{μ}^2 are approximately constant even on only a part of the possible energy range.

To illustrate the scenaria that can occur, we are now going to discuss three special coupling models which represent extremal cases of the possible couplings in our model (15).

A. A coupling with constant Δ_a : $J_y = 0$

If one of the coupling parameters vanishes $(J_x = 0 \text{ or } J_y = 0)$, K = L and $\Delta^2_{\mu} = B^2 K^2$ is constant. In this case only criterion (22) has to be satisfied, which then coincides with (38).

Inserting expressions (31), (32) and (36) with $J_x = J$ and $J_y = 0$ into condition (38), one can now calculate the minimal number of spins per group. Figure 4 shows n_{\min} for weak coupling K = L = 0.1 and strong coupling K = L = 10 with $\alpha = 10$ as a function of T/B. We choose units where Boltzmann's constant k_B is 1.

Note that, since $\Delta_{\mu} = const$, condition (38) coincides with criterion (22), so that using (38) does not involve any further approximations. Figure 5 shows n_{\min} according to eq. (38) as a function of the coupling parameter K and T/B for $\alpha = 10$. The range with K < 1 represents the weak coupling regime, since the local level splitting is larger than the coupling strength. As one would expect, n_{\min} grows with increasing coupling K. At low temperatures, n_{\min} does not smoothly approach 1 for $K \to 0$. This unexpected feature originates from the $N_G \to \infty$ limit, we consider here.

B. Fully anisotropic coupling: $J_x = -J_y$

If both coupling parameters are nonzero, the Δ^2_{μ} are not constant. As an example, we consider here the case of fully anisotropic coupling, where $J_x = -J_y$, i. e. K = 0. Now criteria (38) and (41) have to be met.

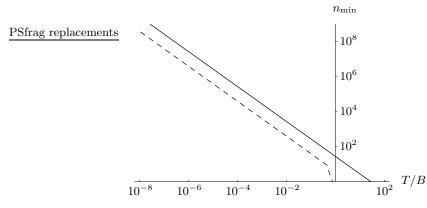


FIG. 4 Log-log-plot of n_{\min} according to eq. (38) for K = L = 0.1 (dashed line) and for K = L = 10 (solid line) as a function of T/B. $\alpha = 10$ is defined in equation (29).

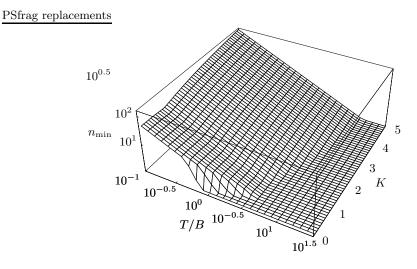


FIG. 5 n_{\min} according to eq. (38) as a function of the coupling parameter K and T/B. $\alpha = 10$ is defined in equation (29).

For K = 0, one has $\left[\Delta_{\mu}^{2}\right]_{\max} = B^{2} L^{2}$, $\left[\Delta_{\mu}^{2}\right]_{\min} = 0$ and $\left[e_{\mu}\right]_{\max} = -\left[e_{\mu}\right]_{\min} = B$. We insert these results into (41) as well as (31) and (32) into (38) and calculate the minimal number of spins per group. Figure 6 shows n_{\min} according to criterion (38) and according to criterion (41) separately, for weak coupling L = 0.1 and strong coupling L = 10 with $\alpha = 10$ and $\delta = 0.01$ as a function of T/B.

In the present case, all occupation numbers $n_k^a(\mu)$ are zero in the ground state. In this state, Δ_{μ}^2 is maximal $(\Delta_{\mu}^2 = B^2 L^2)$ as can be seen from (36). Therefore criterion (38) is equivalent to criterion (22) for K = 0.

Figure 7 shows n_{\min} according to eq. (38) as a function of the coupling parameter K and T/B for $\alpha = 10$. Again, L < 1 represents the weak coupling regime, where the local level splitting is larger than the coupling strength. As in the previous case, n_{\min} is a monotonic increasing function of L but shows a non-smooth transition to the uncoupled (L=0) case. The latter is again due to $N_G \to \infty$ limit.

C. Isotropic coupling: $J_x = J_y$

As a second example of models where both coupling parameters are nonzero, we consider the isotropic coupling

case, where $J_x = J_y$, i. e. L = 0. Again, both criteria (38) and (41) have to be met. The values of $[\Delta^2_{\mu}]_{\max}$, $[\Delta^2_{\mu}]_{\min}$, $[e_{\mu}]_{\max}$ and $[e_{\mu}]_{\min}$ are given in equations (A11), (A12) and (A13). For the present model with L = 0 and |K| < 1 all occupation numbers $n_k^a(\mu)$ are zero in the ground state and thus $\Delta^2_{\mu} = 0$. As a consequence, condition (38) cannot be used instead of (22). We therefore argue as follows: In the ground state $E_{\mu} - E_0/N_G = 0$ as well as $\Delta_{\mu}^2 = 0$ and all occupation numbers $n_k^a(\mu)$ are zero. If one occupation number is then changed from 0 to 1, Δ^2_{μ} changes at most by $4B^2K^2/(n+1)$ and E_{μ} changes at least by 2B(1-|K|).

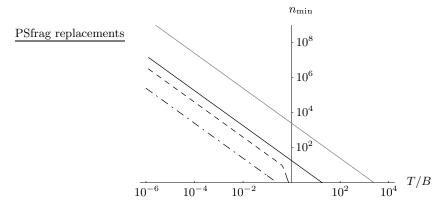


FIG. 6 Log-log-plot of n_{\min} according to eq. (38) for L = 0.1 (dashed line) and for L = 10 (solid line) and n_{\min} according to eq. (41) for L = 0.1 (dash - dot line) and for L = 10 (gray line) as a function of T/B. K = 0, $\alpha = 10$ and $\delta = 0.01$. α and δ are defined in equations (29) and (41) respectively.

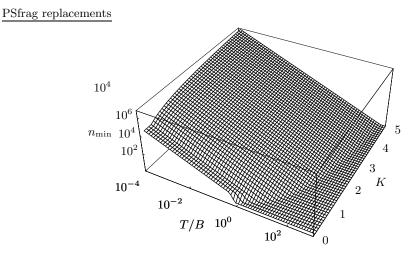


FIG. 7 n_{\min} according to eq. (38) and eq. (41) as a function of the coupling parameter L and T/B. $\alpha = 10$ is defined in equation (29).

Therefore (22) will hold for all states except the ground state if

$$n > 2 B \beta \frac{K^2}{1 - |K|} \tag{42}$$

If |K| > 1, occupation numbers of modes with $\cos(k) < 1/|K|$ are zero in the ground state and occupation numbers of modes with $\cos(k) > 1/|K|$ are one. Δ_{μ}^2 for the ground state then is $\left[\Delta_{\mu}^2\right]_{gs} \approx \left[\Delta_{\mu}^2\right]_{max}/2$ and (38) is a good approximation of condition (22).

Inserting these results into (41) as well as (31) and (32) into (38) for |K| > 1 and using (42) for |K| < 1, the minimal number of spins per group can be calculated. Figure 8 shows n_{\min} according to criteria (42) and (41) for weak coupling K = 0.1 and according to criteria (38) and (41) for strong coupling K = 10 with $\alpha = 10$ and $\delta = 0.01$ as a function of T/B.

IV. HARMONIC CHAIN

As a representative for the class of systems with an infinite energy spectrum, we consider a harmonic chain of $N_G \cdot n$ particles of mass m and spring constant $\sqrt{m}\omega_0$. In this case, the Hamiltonian reads

$$H_i = \frac{m}{2} p_i^2 + \frac{m}{2} \omega_0^2 q_i^2 \tag{43}$$

$$I_{i,i+1} = -m\,\omega_0^2 \,q_i \,q_{i+1},\tag{44}$$

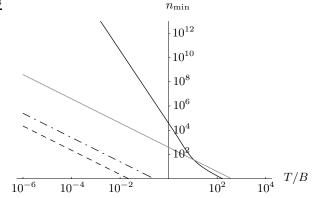


FIG. 8 Log-log-plot of n_{\min} according to eq. (42) for K = 0.1 (dashed line), according to eq. (38) for K = 10 (solid line) and according to eq. (41) for K = 0.1 (dash - dot line) and for K = 10 (gray line) as a function of T/B. L = 0, $\alpha = 10$ and $\delta = 0.01$. α and δ are defined in equations (29) and (41) respectively.

where p_i is the momentum of particle *i* and q_i the displacement from its equilibrium position $i \cdot a_0$ with a_0 being the distance between neighbouring particles at equilibrium. We devide the chain into N_G groups of *n* particles each and thus get a partition of the type considered in section II.

The Hamiltonian of one group is diagonalised by a Fourier transform and the definition of creation and anihilation operators a_k^{\dagger} and a_k for the Fourier modes (see appendix B).

$$E_{a} = \sum_{\mu=1}^{N_{G}} \sum_{k} \omega_{k} \left(n_{k}^{a}(\mu) + \frac{1}{2} \right),$$
(45)

where $k = \pi l/(a_0 (n+1))$ (l = 1, 2, ..., n) and the frequencies ω_k are given by $\omega_k^2 = 4 \omega_0^2 \sin^2(ka/2)$. $n_k^a(\mu)$ is the occupation number of mode k of group μ in the state $|a\rangle$. We chose units, where $\hbar = 1$.

To see that this model satisfies the condition (14) one needs to express the group interaction $V(q_{\mu n}, q_{\mu n+1})$ in terms of a_k^{\dagger} and a_k , which yields $\tilde{\Delta}_{\mu} = 0$ for all μ and therefore

$$\Delta_a^2 = \sum_{\mu=1}^{N_G} \Delta_\mu^2,\tag{46}$$

where Δ_{μ} , the width of one group interaction, reads

$$\Delta_{\mu}^{2} = \left(\frac{2}{n+1}\right)^{2} \left(\sum_{k} \cos^{2}\left(\frac{ka_{0}}{2}\right) \omega_{k} \left(n_{k} + \frac{1}{2}\right)\right) \cdot \left(\sum_{p} \cos^{2}\left(\frac{pa_{0}}{2}\right) \omega_{p} \left(m_{p} + \frac{1}{2}\right)\right).$$

$$(47)$$

 Δ^2_{μ} has a minimum value since all $n_k \ge 0$ and all $m_p \ge 0$. In equation (47), k labels the modes of group μ with occupation numbers n_k and p the modes of group $\mu + 1$ with occupation numbers m_p . The width Δ^2_a thus fulfills condition (14).

Since the spectrum of every single oscillator is infinite, condition (13) can only be satisfied for states, for which the energy of the system is distributed among a relevant fraction of the groups, as discussed in section II.

The expectation values of the group interactions vanish, $\varepsilon_{\mu} = 0$, while the widths Δ_{μ}^2 depend on the occupation numbers n_k and therefore on the energies E_{μ} . We thus apply the conditions (22) and (24). To analyse them, we make use of the continuum or Debye approximation (23), requiring $n \gg 1$, $a_0 \ll l$, where $l = n a_0$, and the length of the chain to be finite. In this case we have $\omega_k = v k$ with the constant velocity of sound $v = \omega_0 a_0$ and $\cos(k a_0/2) \approx 1$. The width of the group interaction (47) thus translates into

$$\Delta_{\mu}^{2} = \frac{4}{n^{2}} E_{\mu} E_{\mu+1} \tag{48}$$

where $n + 1 \approx n$ has been used. The relevant energy scale is introduced by the thermal expectation value of the entire chain

$$\overline{E} = N_G n k_B \Theta \left(\frac{T}{\Theta}\right)^2 \int_0^{\Theta/T} \frac{x}{e^x - 1} \, dx,\tag{49}$$

and the ground state energy is given by

$$\overline{E} = N_G n k_B \Theta \left(\frac{T}{\Theta}\right)^2 \int_0^{\Theta/T} \frac{x}{2} \, dx = \frac{N_G n k_B \Theta}{4} \tag{50}$$

We first consider criterion (22). For a given $E_a = \sum_{\mu} E_{\mu}$, the squared width Δ^2_{μ} is largest if all E_{μ} are equal, $x \equiv E_{\mu} \forall \mu$. Thus (22) is hardest to satisfy for that case, where it reduces to

$$x - \frac{E_0}{N_G} - \frac{4\beta}{n^2} x^2 > 0.$$
(51)

Equation (51) sets a lower bound on n. For $\overline{E} > E_0$, the bound is strongest for high energies, $x = \alpha(\overline{E}/N_G) + (E_0/N_G)$, while for $\overline{E} < E_0$, it is strongest for low energies, $x = (\overline{E}/\alpha N_G) + (E_0/N_G)$. Since condition (24) is a stronger criterion than condition (22) at $\overline{E} > E_0$, we only consider (51) for low energies, where it reads

$$n > 4 \frac{\Theta}{T} \frac{\alpha}{\overline{e}} \left(\frac{\overline{e}}{\alpha} + e_0\right)^2 \tag{52}$$

with $\overline{e} = \overline{E}/(nN_Gk_B\Theta)$ and $e_0 = E_0/(nN_Gk_B\Theta) = 1/4$.

To test condition (24) we take the derivative with respect to E_{μ} on both sides,

$$\frac{\beta}{n^2} \left(E_{\mu-1} + E_{\mu+1} - 2\frac{E_0}{N_G} \right) + \frac{2\beta}{n^2} \frac{E_0}{N_G} \approx c_1 \tag{53}$$

where we have separated the energy dependent and the constant part on the lhs. (53) is satisfied if the energy dependent part is much smaller than one, i.e.

$$\frac{\beta}{n^2} \left(E_{\mu-1} + E_{\mu+1} - 2\frac{E_0}{N_G} \right) \le \delta \ll 1,$$
(54)

Taking $E_{\mu-1}$ and $E_{\mu+1}$ equal to the upper bound in equation (29), this yields

$$n > \frac{2\alpha}{\delta} \frac{\Theta}{T} \overline{e},\tag{55}$$

where the "accuracy" parameter $\delta \ll 1$ quantifies the value of the energy dependent part in (53).

Since the constant part of the lhs of (53) satisfies

$$\frac{2\beta}{n^2} \frac{E_0}{N_G} < \frac{\sqrt{\delta}}{\alpha} \left(\frac{1}{\sqrt{2}} - \frac{\sqrt{\delta}}{\alpha} \right) \ll 1,\tag{56}$$

temperature is intensive.

Inserting equation (49) into equation (52) and (55) one can now calculate the minimal n for given δ, α, Θ and T. Figure 9 shows n_{min} for $\alpha = 10$ and $\delta = 0.01$ given by criterion (52) and (55) as a function of T/Θ .

For high (low) temperatures n_{min} can thus be estimated by (13)

$$n_{min} \approx \begin{cases} 2\alpha/\delta & \text{for } T > \Theta\\ (3\alpha/2\pi^2) (\Theta/T)^3 & \text{for } T < \Theta \end{cases}$$
(57)

Figure 10 shows n_{min} for $\alpha = 10$ and $\delta = 0.01$ given by criterion (52) and (55) as a function of the temperature T and the Debye temperature Θ . As to be expected, n_{min} is a monotonic increasing function of Θ .

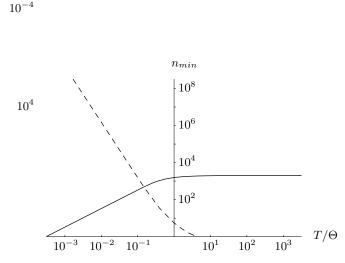


FIG. 9 Log-log-plot of n_{min} according to eq. (52) (dashed line) and n_{min} according to eq. (55) (solid line) for $\alpha = 10$ and $\delta = 0.01$ as a function of T/Θ for a harmonic chain. δ and α are defined in equations (55) and (29), respectively.

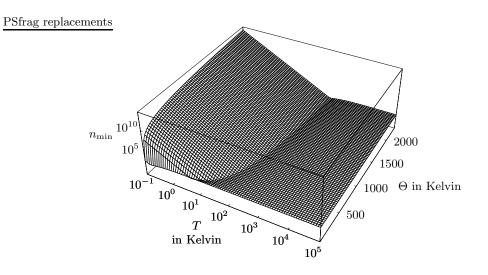


FIG. 10 Log-log-plot of n_{\min} according to eq. (52) and eq. (55) for $\alpha = 10$ and $\delta = 0.01$ as a function of T and the Debye temperature Θ for a harmonic chain. δ and α are defined in equations (55) and (29), respectively.

V. ESTIMATES FOR REAL MATERIALS

Thermal properties of insulating solids can successfully be described by harmonic lattice models. Probably the most well known example of such a successfull modeling is the correct prediction of the temperature dependence of the specific heat based on the Debye theory (23). We therefor expect our approach for harmonic lattice models to give feasible estimates for real existing materials.

The minimal length scale on which intensive temperatures exist in insulating solids, is thus given by

$$l_{\min} = n_{\min} a_0,\tag{58}$$

where a_0 is the lattice constant, the distance between neighbouring atoms.

Let us consider some materials as examples:

A. Silicon

Silicon is used in many branches of technology. It has a Debye temperature of $\Theta \approx 645$ K and its lattice constant is $a_0 \approx 2.4$ Å. Using these parameters, figure 11 shows the minimal length-scale on which temperature can exist in a one-dimensional silicon wire as a function of global temperature.

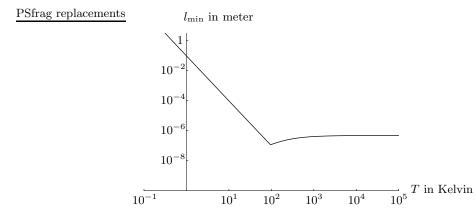


FIG. 11 l_{\min} as a function of temperature T for Silicon.

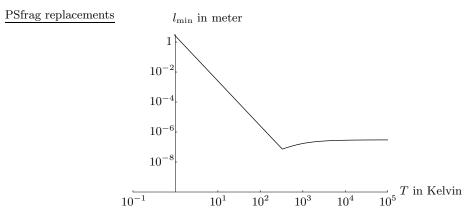


FIG. 12 l_{\min} as a function of temperature T for Carbon.

B. Carbon

Recently, carbon became increasingly important in the fabrication of nano-structured devices (7; 8). It has a Debye temperature of $\Theta \approx 2230$ K and a lattice constant of $a_0 \approx 1.5$ Å.

Figure 12 shows the minimal length-scale on which temperature can exist in a one-dimensional carbon device as a function of global temperature.

Carbon Nanotubes have diameters of only a few nanometers. Figure 12 thus provides a good estimate of the maximal accuracy, with which temperature profiles in such tubes can be meanigfully discussed (6).

C. Gallium, Arsen and Indium

As further representatives of materials which are of central relevance in todays optoelectronics and photonics, Figure 9 shows n_{\min} for $\alpha = 10$ and $\delta = 0.01$ given by criterion (52) and (55) as a function of T/Θ . we consider the semiconductors Gallium ($\Theta \approx 320 \text{ K}, a_0 \approx 2.4 \text{ Å}$), Arsen ($\Theta \approx 282 \text{ K}, a_0 \approx 3.2 \text{ Å}$) and Indium ($\Theta \approx 108 \text{ K}, a_0 \approx 3.3 \text{ Å}$). Figure 13 shows l_{\min} for those materials.

VI. LOCAL TEMPERATURE MEASUREMENT

Having determined the limits on the existence of local temperatures, one is of course interested in whether and under what conditions temperature can be measured locally. We thus discuss this question in the present section.

The standard setup for a temperature measurement consists of the system or a part of it, whose temperature is to be measured and the thermometer. The latter must be significantly smaller than the system and the interaction between the system and the thermometer must be weak, so that the exchange of energy between both cannot significantly alter the proper energy of the system. The thermometer furthermore should have the property, that there exists a

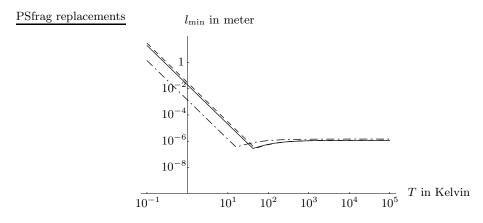
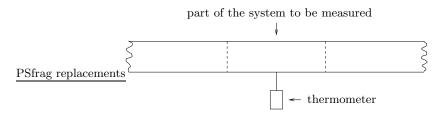
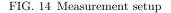


FIG. 13 l_{\min} as a function of temperature T for Gallium (dashed line), Arsen (solid line) and Indium (dash-dotted line)





one to one mapping between its temperature and another quantity, which is easily accessible to the observer, like the height of a meniscus or the pressure of a gas.

If temperature exists for the system or its part of interest, the respective part is in a thermal equilibrium state. The thermometer then relaxes into an equilibrium state of the same temperature and thus measures the latter. From this point of view it is unclear whether the thermometer would measure the local or global equilibrium state.

However, if one views the thermometer as a part of the system, the situation becomes rather obvious. If there exist an equilibrium state in the part of the system which contains the thermometer, this part can be described by a canonical density matrix. Since the interaction between the system (without the thermometer) and the thermometer is very weak this density matrix factorises into two canonical ones of the same temperature, one for the system and one for the thermometer. Therefore, the thermometer measures the temperature on a length scale where the "reduced" density matrix is closest to a canonical one.

For a system in global equilibrium, the thermometer will thus always measure the global temperature. On the other hand, if equilibrium exists only locally, the thermometer measures the local temperature.

The length scales derived in this chapter are thus only measurable, by standard methods, in scenarios of global non-equilibrium. It is therefore important to note that our results, although they are derived for global equilibrium scenarios, should also apply in more general settings.

Whether local temperature can be measured in global equilibrium cases, e.g. via a measurement of occupation probabilities of the phonon spectrum, is an interesting subject of future research.

VII. DISCUSSION AND CONCLUSIONS

In summary, we have analysed the limits of the existence of temperature on the nanoscale. To this end, we have considered a linear chain of particles interacting with their nearest neighbours. We have partitioned the chain into identical groups of n adjoining particles each. Taking the number of such groups to be very large and assuming the total system to be in a thermal state with temperature T we have found conditions (equations (22) and (24)), which ensure that each group is approximately in a thermal state. Furthermore, we have determined when the isolated groups have the same temperature T, that is when temperature is intensive.

The result shows that, in the quantum regime, these conditions depend on the temperature T, contrary to the classical case. The characteristics of the temperature dependence are determined by the energy dependence of Δ_a . The low temperature behavior, in particular, is related to the fact that Δ_a has a nonzero minimal value. This fact does not only appear in the harmonic chain or spin chains but is a general quantum feature of most systems of that

topology. The commutator $[H, H_0]$ is nonzero and the ground state of the total system is energetically lower than the lowest product state, therefore σ_a is nonzero, even at zero temperature (3; 21; 30; 39).

We have then applied the general method to a harmonic chain and several types of Ising spin chains. For concrete models, the conditions (22) and (24) determine a minimal group size and thus a minimal length scale on which temperature may be defined according to the temperature concept we adopt. Grains of size below this length scale are no more in a thermal state. Thus temperature measurements with a higher resolution should no longer be interpreted in a standard way.

The most striking difference between the spin chains and the harmonic chain is that the energy spectrum of the spin chains is limited, while it is infinite for the harmonic chain. For spins at very high global temperatures, the total density matrix is then almost completely mixed, i. e. proportional to the identity matrix, and thus does not change under basis transformations. There are thus global temperatures which are high enough, so that local temperatures exist even for single spins.

For the harmonic chain, this feature does not appear, since the size of the relevant energy range increases indefinitely with growing global temperature, leading to the constant minimal length scale in the high energy range.

Our approach should be seen as a first estimate of these minimal length scales. It is thoroughly derived, nonetheless, the treatement may still be made more precise in some points. On the one hand, an exact treatement of the offdiagonal elements of the density matrix would give more justification to the results. On the other hand, the choice of the relevant energy range (29) could be made more precise, taking into account the shape of the peak (see figure 2).

The results we have obtained for the harmonic chain model allow to make predictions for real existing materials. We have thus considered some materials, which play an important role in fields of current technological interest.

We have then discussed the measurability of local temperatures in a standard scenario and found that a thermometer always measures temperature on a length scale, where the "reduced" density matrix is closest to a canonical one, i.e. closest to an equilibrium state. Hence a thermometer measures the global temperature as long as the total system is in equilibrium, while it measures the local one if equilibrium exist only locally.

The length scales, calculated in this paper, should also constrain the way one can meaningfully define temperature profiles in non-equilibrium scenarios (28). Although, our approach only considers cases where even the total system is in an equilibrium state, the results are expected to be more general.

A typical non-equilibrium scenario would be a heat conduction experiment, where the two ends of a wire are conected to two heat baths at different temperatures. In this setup, a temperature gradient would build up in the wire. If the gradient is small, the density matrix of the wire would be somewhat similar to a canonical one. Applying our approach to this quasi-equilibrium case, would then yield results of the same order of magnitude as the present treatment of the full equilibrium case.

APPENDIX A: Diagonalization of the Ising Chain

The Hamiltonian of the Ising chain is diagonalised via Jordan-Wigner transformation which maps it to a fermionic system.

$$c_{i} = \left(\prod_{j < i} \sigma_{j}^{z}\right) \frac{\sigma_{i}^{x} + i\sigma_{i}^{y}}{2}$$

$$c_{i}^{\dagger} = \left(\prod_{j < i} \sigma_{j}^{z}\right) \frac{\sigma_{i}^{x} - i\sigma_{i}^{y}}{2}$$
(A1)

The operators c_i and c_i^{\dagger} fulfill fermionic anti-commutation relations

$$\{c_i, c_j\} = 0$$

$$\{c_i, c_j^{\dagger}\} = \delta_{ij}$$
(A2)

and the Hamiltonian reads

$$H = B\left[\sum_{j} \left(2c_{j}^{\dagger}c_{j} - 1\right) - K\sum_{j} \left(c_{j}^{\dagger}c_{j+1} + \text{h.c.}\right) - L\sum_{j} \left(c_{j}^{\dagger}c_{j+1}^{\dagger} + \text{h.c.}\right)\right]$$
(A3)

with $K = (J_x + J_y)/(2B)$ and $L = (J_x - J_y)/(2B)$. In the case of periodic boundary conditions a boundary term is neglected in equation (A3). For long chains $(nN_G \to \infty)$ this term is supressed by a factor $(nN_G)^{-1}$. The Hamiltonian now describes Fermions which interact with their nearest neighbours. As for the bosonic system, a Fourier transformations maps the system to noninteracting fermions. For the whole chain with periodic boundary conditions

$$\begin{cases} c_j^{\dagger} \\ c_j \end{cases} = \frac{1}{\sqrt{nN_G}} \sum_k e^{ikj} \begin{cases} d_k^{\dagger} \\ d_k \end{cases}$$
 (A4)

with $k = (2\pi l)/(nN_G)$ where $l = 0, \pm 1, ..., \pm (nN_G - 2)/2, (nN_G)/2$ for nN_G even, and

$$\left\{\begin{array}{c}c_{j}^{\dagger}\\c_{j}\end{array}\right\} = \sqrt{\frac{2}{n+1}}\sum_{k}\sin(kj)\left\{\begin{array}{c}d_{k}^{\dagger}\\d_{k}\end{array}\right\}$$
(A5)

with $k = (\pi l)/(n+1)$ and (l = 1, 2, ..., n) for one single group.

In the case of periodic boundary conditions, fermion interactions of the form $d_k^{\dagger} d_{-k}^{\dagger}$ and $d_k d_{-k}$ remain. Therefore, one still has to apply a Bogoliubov transformation to diagonalize the system, i.e.

$$d_k^{\dagger} = u_k b_k^{\dagger} - i v_k b_{-k}$$

$$d_k = u_k b_k + i v_k b_{-k}^{\dagger}$$
(A6)

where $u_k = u_{-k}$, $v_k = -v_{-k}$ and $u_k^2 + v_k^2 = 1$. With the definitions $u_k = \cos(\Theta_k/2)$ and $v_k = \sin(\Theta_k/2)$ the interaction terms disappear for

$$\cos(\Theta_k) = \frac{1 - K \cos k}{\sqrt{[1 - K \cos k]^2 + [L \sin k]^2}}$$
(A7)

In the case of the finite chain of one group, the Bogoliubov transformation is not needed, since the corresponding terms are of the form $d_k^{\dagger} d_k^{\dagger}$ and $d_k d_k$ and vanish by virtue of equation (A2).

The Hamiltonians in the diagonal form read

$$H = \sum_{k} \omega_k \left(b_k^{\dagger} b_k - \frac{1}{2} \right) \tag{A8}$$

where the frequencies are

$$\omega_k = 2B\sqrt{[1 - K\cos k]^2 + [L\sin k]^2}$$
(A9)

with $k = (2\pi l)/(nN_G)$ for the periodic chain and

$$\omega_k = 2B\left(1 - K\cos k\right) \tag{A10}$$

with $k = (\pi l)/(n+1)$ for the finite chain.

For the finite chain the occupation number operators may also be chosen such that ω_k is always positive. Here, the convention at hand is more convenient, since the same occupation numbers also appear in the group interaction and thus in Δ_{μ} .

1. Maxima and minima of E_{μ} and Δ_{μ}^2

The maximal and minimal values of E_{μ} are given by

$$\left\{ \begin{array}{c} [E_{\mu}]_{\max} \\ [E_{\mu}]_{\min} \end{array} \right\} = \left\{ \begin{array}{c} + \\ - \end{array} \right\} n B,$$
 (A11)

for |K| < 1 and by

$$\left\{ \begin{bmatrix} E_{\mu} \end{bmatrix}_{\max} \\ \begin{bmatrix} E_{\mu} \end{bmatrix}_{\min} \right\} = \left\{ \begin{array}{c} + \\ - \end{array} \right\} n B \frac{2}{\pi} \left[\sqrt{K^2 - 1} + \arcsin\left(\frac{1}{|K|}\right) \right],$$
 (A12)

for |K| > 1, where the sum over all modes k has been approximated with an integral.

The maximal and minimal values of Δ^2_{μ} are given by

$$\left\{ \begin{bmatrix} \Delta_{\mu}^{2} \\ [\Delta_{\mu}^{2}]_{\min} \end{bmatrix} = B^{2} \left\{ \begin{array}{c} \max\left(K^{2}, L^{2}\right) \\ \min\left(K^{2}, L^{2}\right) \end{array} \right\}.$$
(A13)

APPENDIX B: Diagonalization of the Harmonic Chain

The Hamiltonian of a harmonic chain is diagonalised by a Fourier transformation and the definition of creation and anihilation operators.

For the entire chain with periodic boundary conditions, the Fourier transformation reads

$$\begin{cases} q_j \\ p_j \end{cases} = \frac{1}{\sqrt{nN_G}} \sum_k \begin{cases} u_k \exp(ia_0 kj) \\ v_k \exp(-ia_0 kj) \end{cases}$$
(B1)

with $k = 2\pi l/(a_0 n N_G)$ and $(l = 0, \pm 1, ..., \pm (nN_G - 2)/2, (nN_G)/2$, where nN_G has been assumed to be even.

For the diagonalisation of one single group, the Fourier transformation is

$$\left\{ \begin{array}{c} q_j \\ p_j \end{array} \right\} = \sqrt{\frac{2}{n+1}} \sum_k \left\{ \begin{array}{c} u_k \\ v_k \end{array} \right\} \sin(a_0 k j)$$
(B2)

with $k = \pi l / (a_0 (n + 1))$ and (l = 1, 2, ..., n).

The definition of the creation and anihilation operators is in both cases

$$\begin{cases} a_k^{\dagger} \\ a_k \end{cases} = \frac{1}{\sqrt{2m\omega_k}} \left(m\omega_k u_k \left\{ \begin{array}{c} - \\ + \end{array} \right\} i v_k \right)$$
(B3)

where the corresponding u_k and v_k have to be inserted. The frequencies ω_k are given by $\omega_k^2 = 4\omega_0^2 \sin^2(ka_0/2)$ in both cases.

The operators a_k^{\dagger} and a_k satisfy bosonic commutation relations

$$[a_k, a_p] = 0$$

$$[a_k, a_p^{\dagger}] = \delta_{kp}$$
(B4)

and the diagonalised Hamiltonian reads

$$H = \sum_{k} \omega_k \left(a_k^{\dagger} a_k + \frac{1}{2} \right) \tag{B5}$$

References

- [1] M. Abramowitz and I. Stegun. Handbook of Mathematical Functions. Dover Publ., New York, 9th edition, 1970.
- [2] A. E Allahverdyan and Th. M Nieuwenhuizen. Extraction of Work from a Single Thermal Bath in the Quantum Regime. Phys. Rev. Lett., 85:1799–1802, 2000.
- [3] A. E. Allahverdyan and Th. M. Nieuwenhuizen. Testing the Violation of the Clausius Inequality in Nanoscale Electric Circuits. Phys. Rev. B, 66:115309, 2002.
- [4] J. Aumentado, J. Eom, V. Chandrasekhar, P.M. Baldo, and L.E. Rehn. Proximity effect thermometer for local electron temperature measurements on mesoscopic samples. *Appl. Phys. Lett.*, 75:3554, 1999.
- [5] P. Billingsley. Probability and Measure. John Wiley & Sons, New York, 3rd edition, 1995.
- [6] D. Cahill, W. Ford, K. Goodson, G. Mahan, A. Majumdar, H. Maris, R. Merlin, and S. Phillpot. Nanoscale thermal transport. J. Appl. Phys., 93:793, 2003.
- [7] M.S. Dresselhaus, editor. Carbon Nanotubes, volume 80 of Topics in Applied Physics. Springer, Berlin, 2001.
- [8] M.S. Dresselhaus, G. Dresselhaus, and P.C. Eklund. Science of Fullerenes and Carbon Nanotubes. Academic Press, San Diego, 1996.
- [9] M.E. Fisher. The Free Energy of a Macroscopic System. Arch. Ratl. Mech. Anal., 17:377, 1964.
- [10] Y. Gao and Y. Bando. Carbon nanothermometer containing gallium. Nature, 415:599, 2002.
- [11] J. Gemmer, A. Otte, and G. Mahler. Quantum approach to a derivation of the second law of thermodynamics. *Phys. Rev. Lett.*, 86:1927–1930, 2001.
- [12] M. Hartmann, J. Gemmer, G. Mahler, and O. Hess. Scaling behavior of interactions in a modular quantum system and the existence of local temperature. *Euro. Phys. Lett.*, 65:613–619, 2004.
- [13] M. Hartmann, G. Mahler, and O. Hess. Existence of Temperature on the Nanoscale. Phys. Rev. Lett., (accepted), 2004. quant-ph/0312214.
- [14] M. Hartmann, G. Mahler, and O. Hess. Gaussian Quantum Fluctuations in Interacting Many Particle Systems. mathph/0312045, 2004. acc. for publ. in Lett. Math. Phys.

- [15] M. Hartmann, G. Mahler, and O. Hess. Local Versus Global Thermal States: Correlations and the Existence of Local Temperatures. *quant-ph/0404164*, 2004.
- [16] M. Hartmann, G. Mahler, and O. Hess. Spectral densities and partition functions of modular quantum systems as derived from a central limit theorem. cond-mat/0406100, 2004.
- [17] T.L. Hill. A Different Approach to Nanothermodynamics. Nano Lett., 1(5):273, 2001.
- [18] T.L. Hill. Extension of Nanothermodynamics to Include a One-Dimensional Surface Excess. Nano Lett., 1(3):159, 2001.
- [19] T.L. Hill. Perspective: Nanothermodynamics. Nano Lett., 1(3):111, 2001.
- [20] I.A. Ibargimov and Y.V. Linnik. Independent and Stationary Sequences of Random Variables. Wolters-Noordhoff, Groningen/Netherlands, 1971.
- [21] A. N. Jordan and M. Büttiker. Entanglement Energetics at Zero Temperature. Phys. Rev. Lett., 92:247901, 2004. condmat/0311647.
- [22] M. Kenzelmann, R. Coldea, D.A. Tennant, D. Visser, M. Hofmann, R. Smeibidl, and Z. Tylczynski. Order-to-disorder transition in the XY-like quantum magnet Cs2CoCl4 induced by noncommuting applied fields. *Phys. Rev. B*, 65:144432, 2002.
- [23] Ch. Kittel. Quantum Theory of Solids. Wiley, New York, 1963.
- [24] H. J. Kreuzer. Nonequilibrium Thermodynamics and its statistical foundation. Clarandon Press, Oxford, 1981.
- [25] R. Kubo, M. Toda, and N. Hashitsume. Statistical Physics II: Nonequilibrium Statistical Mechanics. Number 31 in Solid-State Sciences. Springer, Berlin, Heidelberg, New-York, 2. edition, 1991.
- [26] J.L. Lebowitz and E.H. Lieb. Existence of Thermodynamics for Real Matter with Coulomb Forces. Phys. Rev. Lett., 22:631, 1969.
- [27] G. Mahler and V.A. Weberruß. Quantum Networks. Springer, Berlin, Heidelberg, 2. edition, 1998.
- [28] M. Michel, M. Hartmann, J. Gemmer, and G. Mahler. Fourier's Law confirmed for a class of small quantum systems. *Euro. Phys. J. B*, 34:325–330, 2003.
- [29] K.K. Nanda, A. Maisels, F.E. Kruis, H. Fissan, and S. Stappert. Higher Surface Energy of Free Nanoparticles. Phys. Rev. Lett., 91:106102, 2003.
- [30] Th. M. Nieuwenhuizen and A. E. Allahverdyan. Statistical Thermodynamics of Quantum Brownian Motion: Construction of Perpetuum Mobile of the Second Kind. Phys. Rev. E, page 036102, 2002.
- [31] H. Pothier, S. Gueron, N.O. Brige, D. Esteve, and M.H. Devoret. Energy Distribution Function of Quasiparticles in Mesoscopic Wires. *Phys. Rev. Lett.*, 79:3490, 1997.
- [32] A.K. Rajagopal, C.S. Pande, and Sumiyoshi Abe. Nanothermodynamics A generic approach to material properties at the nanoscale. cond-mat/0403738, 2004.
- [33] D. Ruelle. Statistical Mechanics. W.A. Benjamin Inc., New York, 1969.
- [34] M. Schmidt, R. Kusche, B. von Issendorf, and H. Haberland. Irregular variations in the melting point of size-selected atomic clusters. *Nature*, 393:238, 1998.
- [35] K. Schwab, E.A. Henriksen, J.M. Worlock, and M.L. Roukes. Measurement of the quantum of thermal conductance. *Nature*, 404:974–976, 2000.
- [36] T. Shinohara, T. Sato, and T. Taniyama. Surface Ferromagnetism of Pd Fine Particles. Phys. Rev. Lett., 91:197201, 2003.
- [37] R.C. Tolman. The Principles of Statistical Mechanics. Oxford Univ. Press, London, 1967.
- [38] J. Varesi and A. Majumdar. Scanning Joule expansion microscopy at nanometer scales. Appl. Phys. Lett., 72:37, 1998.
- [39] X. Wang. Threshold temperature for pairwise and many-particle thermal entanglement in the isotropic heisenberg model. Phys. Rev. A, 66:044305, 2002.
- [40] C.C. Williams and H.K. Wickramasinghe. Scanning thermal profiler. Appl. Phys. Lett., 49:1587, 1986.