

On the Melting of Bosonic Stripes

Guido Schmid⁽¹⁾ and Matthias Troyer^(1,2)

⁽¹⁾ *Theoretische Physik, Eidgenössische Technische Hochschule Zürich, CH-8093 Zürich, Switzerland*

⁽²⁾ *Computation Laboratory, Eidgenössische Technische Hochschule Zürich, CH-8092 Zürich, Switzerland*

(Dated: November 7, 2018)

We use quantum Monte Carlo simulations to determine the finite temperature phase diagram and to investigate the thermal and quantum melting of stripe phases in a two-dimensional hard-core boson model. At half filling and low temperatures the stripes melt at a first order transition. In the doped system, the melting transitions of the smectic phase at high temperatures and the superfluid smectic (supersolid) phase at low temperatures are either very weakly first order, or of second order with no clear indications for an intermediate nematic phase.

PACS numbers: 05.30.Jp, 74.25.Dw, 75.10.Jm, 61.30.Cz

Stripe phases of lattice models with broken rotational and translational symmetry can melt in two qualitatively different ways. One scenario is that both symmetries can be restored at a single first or second order transition, and the stripes melt directly into a normal fluid or superfluid phase. The other scenario is that first the translational symmetry is restored when the striped solid melts into a nematic (liquid crystal) phase with broken rotational symmetry. The rotational symmetry is then restored in a second melting transition of the nematic phase.

This quantum lattice problem shows similarities to the long standing problem of the melting of a two dimensional crystal into a continuum model, where there is also either a first order melting or the Kosterlitz-Thouless-Halperin-Nelson-Young (KTHNY) scenario of two Kosterlitz-Thouless transitions with an intervening hexactic phase [1]. Clear results for the classical version of this continuum problem were obtained only recently in a simple model of hard disks [2].

Current interest in quantum mechanical stripe phases and their melting stems from the experimental observation of stripes in some high- T_c superconductors [3] and from the question whether and how they are related to the occurrence of high temperature superconductivity. Numerically, stripe phases have been found to be competitive ground states of t - J -like models [4, 5]. Analytically some theories of high temperature superconductivity are closely linked to the existence of stripe and nematic phases [6]. While it is hard to study stripe phases in strongly correlated fermionic models, because of the negative sign problem of quantum Monte Carlo, we can more accurately investigate bosonic stripes using modern quantum Monte Carlo algorithms [7, 8]. Such bosonic models can appear as effective low energy models neglecting nodal quasiparticles [5, 9]. Like the cuprates, these bosonic models show competition and in some models coexistence of superfluidity and charge order.

In this Letter we focus on the simplest bosonic quantum model exhibiting stripe order and determine its finite temperature phase diagram. We carefully investigate its thermal and quantum melting transitions to address the

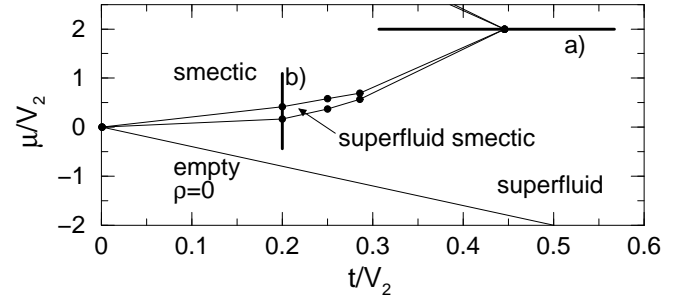


FIG. 1: Ground-state phase diagram of the hard-core boson Hubbard model Eq. (1) as function of t/V_2 and μ/V_2 . Due to particle-hole symmetry, the phase diagram is symmetric around the half filling line (density $\rho = 1/2$ at $\mu = 2V_2$) and the lower half is shown. The thick lines 1) and 2) indicate the cuts along which we show the finite-temperature phase diagrams in Fig. 2.

question of how stripe melting occurs in a quantum model of bosonic stripes. The particular hard-core boson Hubbard Hamiltonian we study on a two-dimensional square lattice is

$$H = -t \sum_{\langle i,j \rangle} (a_i^\dagger a_j + a_j^\dagger a_i) + V_2 \sum_{\langle\langle i,j \rangle\rangle} n_i n_j - \mu \sum_i n_i, \quad (1)$$

where a_i^\dagger (a_i) is the creation (annihilation) operator for hard-core bosons, $n_i = a_i^\dagger a_i$ the number operator, $V_2 \geq 0$ the next nearest neighbor Coulomb repulsions and μ the chemical potential. The Hamiltonian (1) is equivalent to an anisotropic spin-1/2 model with a nearest neighbor XY-like interaction $J_{xy} = 2t$ and next nearest neighbor Ising interaction $J'_z = V_2$ in a magnetic field $h = 2V_2 - \mu$.

In Fig. 1 we review the ground-state phase diagram of this model which was previously studied by mean-field, renormalization group and local-update quantum Monte Carlo simulations [10, 11, 12]. At half filling (density $\rho = 1/2$ at $\mu = 2V_2$) the ground state is a smectic for $t/V_2 < 0.446 \pm 0.006$ and the quantum melting transition at low temperatures was found to be of first order (translation symmetry is broken only in one dimension, perpendicular

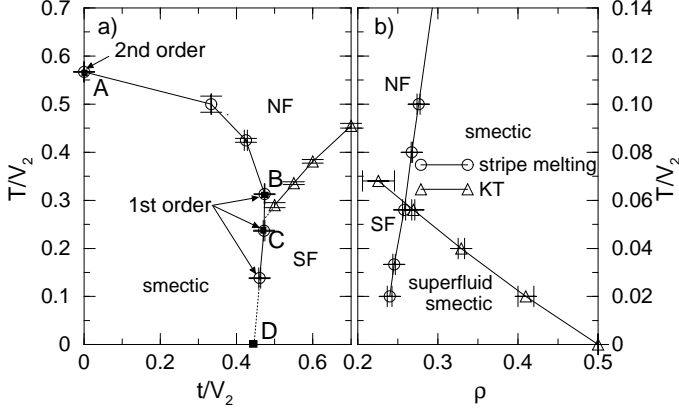


FIG. 2: (a) Finite temperature phase diagram as function of t/V_2 of the half filled model and (b) as function of the density ρ along the respective lines of Fig. 1. The normal fluid and superfluid phases are denoted by the symbols NF and SF.

to the stripes, hence this phase is a smectic).

Doping this smectic stripe crystal a stable “supersolid” phase with coexisting stripe order and superfluidity was found, in which the vacancies doped into the stripes form a superfluid.

Before going into details we summarize our key results by presenting the finite temperature phase diagrams along the lines indicated in the ground state phase diagram Fig. 1. At half filling (see Fig. 2a) we find that the transition between smectic and superfluid is of first order at all temperatures. At higher temperatures the transition between smectic and normal fluid is of first order around $t/V_2 \approx 0.5$, but then becomes very weakly first order, before turning second order as $t/V_2 \rightarrow 0$. In the doped system (see Fig. 2b) coexistence between the smectic phase and superfluidity can be observed at low temperatures around half filling. Here the phase transitions are all either very weakly first order or of second order. Rotational and translational symmetry breaking occur, within the accuracy of our simulations, at the same point.

To determine the finite-temperature phase diagram we have used quantum Monte Carlo simulations, employing a directed loop quantum Monte Carlo algorithm in the in the stochastic series expansion (SSE) representation [7]. The simulations were performed in the grand canonical ensemble and do not suffer from any systematic errors apart from finite size effects. In contrast to the loop algorithm [8] the directed loop algorithm remains effective away from half filling where the loop algorithm slows down exponentially.

We determine stripe order by measuring the order parameter

$$O_S = S_n(\pi, 0) + S_n(0, \pi) \quad (2)$$

where $S_n(k_x, k_y)$ is the charge structure factor at the

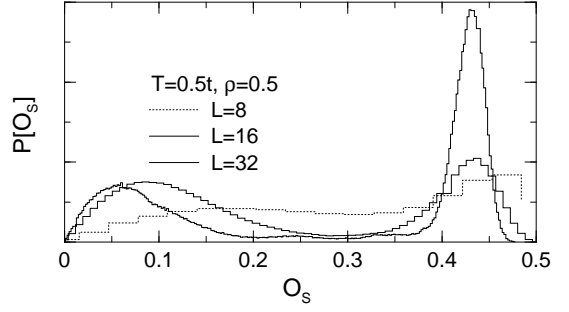


FIG. 3: Histograms of the stripe order parameter O_S clearly show the double-peak structure of a first order transition which gets more pronounced as the system size is increased.

wave vector (k_x, k_y) . To investigate a nematic phase, we have to look for rotational symmetry breaking in the kinetic energy or in the local charge correlations, using as order parameters

$$O_k = \frac{1}{V} \sum_{(x,y)} a_{(x,y)}^\dagger a_{(x+1,y)} - a_{(x,y)}^\dagger a_{(x,y+1)} + H.c. \quad (3)$$

or alternatively

$$O_N = \sum_{(x,y)} n_{(x,y)} n_{(x+1,y)} - n_{(x,y)} n_{(x,y+1)} \quad (4)$$

where $n_{(x,y)} = a_{(x,y)}^\dagger a_{(x,y)}$ is the boson number operator at lattice site (x, y) and $H.c.$ denotes the Hermitian conjugate.

The extent of the superfluid phase is determined by measuring the superfluid (number) density

$$\rho_s = mT \langle W^2 \rangle \quad (5)$$

where W is the winding number in one of the directions and m the mass of a boson. ρ_s is finite in the superfluid phase and jumps to zero from a universal value $\frac{2}{\pi} m T_c$ at the Kosterlitz-Thouless transition.

We now discuss the phase diagrams and the nature of the phase transitions in more detail, starting with the *half filled* system at $\mu = 2V_2$, where a first order quantum phase transition was found at $V_2/t = 2.24 \pm 0.03$, improving the previous estimate [12]. When raising the temperature we find that the transition remains of first order as the histograms for both the stripe order parameter O_S and the rotational symmetry breaking order parameter O_N show two clearly separated peaks corresponding to the two coexisting phases (see Fig. 3). Careful finite size scaling of the peak distances on system sizes $L = 8$ up to $L = 32$ show that the two peaks stay separate as expected for a first order transition and do not merge as in a second order one. For both order parameters we find the same phase transition line, confirming a melting in a single strong first order transition up to at least $T/t = 2/3$ [from point (D) to (B) in Fig. 2a].

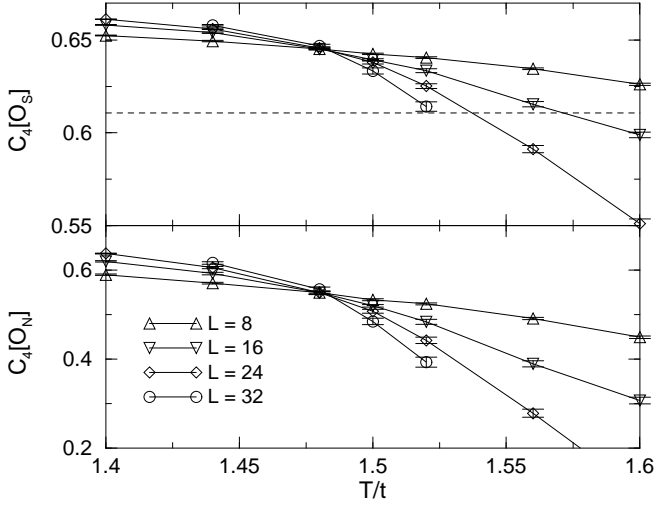


FIG. 4: Fourth order cumulants for O_S and O_N as function of the temperature ($V_1 = 0$, $V_2 = 3t$). The dashed horizontal line shows the critical value for a second order transition in the Ising universality class. The crossing point of the 4-th order cumulant ratios for O_S is not consistent with this value.

To investigate whether the stripes melt into a superfluid or normal fluid we measure the superfluid density ρ_s at the coexistence line for configurations in the fluid phase (determined by their value of O_S). At a temperature $T/t = 2/3$ [point (B)], ρ_s drops below the universal jump value $\frac{2}{\pi}mT$ as a function of system size L and will thus scale to zero in the infinite system. Hence the transition at this temperature is of first order to a normal fluid phase in contrast to $T = 0.5t$ [point (C)] where ρ_s is well above the universal value for all system sizes indicating a direct first order transition between the smectic and a superfluid phase [13]. There is thus a tricritical point between points B and C where the Kosterlitz-Thouless phase transition of the superfluid becomes first order.

At higher temperatures and larger repulsion V_2 it becomes harder to determine the order of the phase transition. At $V_2 = 3t$ no double-peak structure could be seen in the histograms for lattice sizes up to $L = 32$ and the transition is thus either second order or a very weak first order transition. In the limit of infinite repulsion V_2 the lattice decouples into two sub-lattices, each of which is equivalent to an Ising antiferromagnet with a second order melting transition. We thus explore the possibility of a second order transition. For a second order transition the 4-th order cumulant ratios $C_4 = 1 - \langle O^4 \rangle / 3 \langle O^2 \rangle^2$ have a size independent value at the transition point, which can be found as the crossing points of the cumulants for different system sizes. Our results (see Fig. 4) show that we indeed observe such crossings, which is an indication for second order transition. Both the 4-th order cumulant ratios for both O_N and O_S cross at the same temperature within the accuracy of our results, indicating that

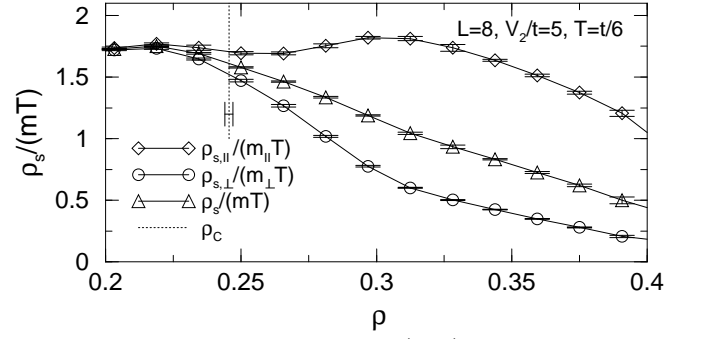


FIG. 5: Superfluid density parallel ($\rho_{s,||}$) and perpendicular ($\rho_{s,\perp}$) to the stripes for $L = 8$, $V_2/t = 5$ and $T = t/6$.

translational symmetry breaking (measured by O_S) and rotational symmetry breaking (measured by O_N) happen at the same or at very close temperatures.

The phase diagram of the *doped system* away from half filling shows an additional “supersolid” phase where the vacancies doped into the stripes form a superfluid smectic with broken translational and rotational symmetry as well as a finite superfluid density. Since the rotational symmetry is spontaneously broken in the smectic phase, the superfluid becomes anisotropic and Eq. (5) for the superfluid density needs to be modified. The geometric mean of the superfluid densities perpendicular and parallel to the stripes $\rho_s = \sqrt{\rho_{s,||} \cdot \rho_{s,\perp}}$ is the quantity exhibiting the universal jump at the Kosterlitz-Thouless transition and was used in the determination of the phase transition. Care was taken that the anisotropy did not become too large to introduce systematic errors as pointed out by Prokof’ev and Svistunov [14]. The superfluid densities parallel ($\rho_{s,||}$) and perpendicular ($\rho_{s,\perp}$) to the stripe order were measured for each configuration from the winding numbers in either x or y direction depending on whether $S_n(0, \pi)$ was larger or smaller than $S_n(\pi, 0)$.

Although superfluidity coexists with smectic order, it is strongly suppressed and T_c and ρ_s vanish linearly as half filling is approached. Using $m_{||} = 1/2t$ and $m_{\perp} = \frac{1}{2t^2/(4V_2)}$ as the boson masses parallel and perpendicular to the stripes, respectively, we obtain $\rho_s = (0.78 \pm 0.07)|\rho - \frac{1}{2}|$ consistent with the value obtained previously for a dilute gas of bosons [15].

In order to investigate the nature of the doping-driven melting of the smectic phase we repeat a similar procedure as at half filling. In contrast to the half filled case, with a clear jump in the values of O_S and O_N at the phase transition, or in the doped case of the nearest neighbor model with a jump in density ρ at the doping-driven melting transition [16], no such jump or double-peak structure was observed here. We checked the order parameters O_S , O_N , O_k , and the density ρ in systems with size up to $L = 48$. Repeating the simulations of Ref. [12], where a local update algorithm was used instead of our nonlocal algorithm we cannot reproduce the

jump in the superfluid density seen there. Instead we find the smooth behavior shown in Fig. 5 for the same system, which is also in agreement with analytical considerations using mean-field and spin-wave analysis [10] or renormalization group calculations [11]. Since our results are well converged and do not suffer from any systematic error, we believe the differences to be due to the method used to calculate the superfluid densities in Ref. [12].

At $T = t/6$ we checked whether rotational and translational symmetry breaking occur at the same critical density by comparing estimates obtained using Binder cumulant ratios for O_S and O_N as well as a determination of the critical point from the maxima of the susceptibility associated with O_k . The estimates agree within the error bars: $\rho_c = 0.2468 \pm 0.0025$ at $T = t/6$.

Finally we want to discuss our results in view of the three possibilities for the nature of the melting transitions of i) a first order transition, ii) a single second order transition or iii) two separate second order transitions. Close to half filling and at low temperatures we have very clear evidence for a single first order transition. The results for thermal melting at higher temperatures and for the doping-driven melting at low temperatures are not as clear-cut. While a very weak first order transition is always possible, it is more likely that we have second order transitions, especially in view of the fact that in the limit $t/V_2 \rightarrow \infty$ there will be a second order transition in the Ising universality class. One way to distinguish between the scenarios (ii) of one single transition or (iii) of two second order transitions with an intervening nematic phase is that in the latter case both transitions should be in the Ising universality class since they each break a Z_2 symmetry. At the transition we would thus expect that the Binder cumulant ratios at T_c takes on the value $C_4 = 0.6106900(1)$ [17]. The fact that our results for the cumulant ratio of O_S are close but not identical to this universal value for an Ising transition rather indicates scenario (ii), a single second order transition in a different universality class. In the doped system our data both for the cumulant ratios and the scaling of the susceptibility of O_k are actually closer to the three dimensional XY universality class predicted by Ref. [11] than the Ising universality class. More extensive simulations on larger systems, using newly developed flat histogram methods for quantum systems [18] will be needed to more accurately determine the universality class of this phase transition.

While the exact order and universality class of the melting transition are hard to determine – which is not surprising given the difficulties known from the similar classical problem in the continuum – our results are interesting also with respect to the existence of a nematic phase. Such a phase must be restricted to a very narrow temperature and doping regime, smaller than the resolution of our simulations. It might be possible to stabilize a

nematic phase with additional terms in the Hamiltonian. One suggestion [19] is to add a term proportional to the square of the nematic order parameter $-VO_k^2$, to stabilize a nematic phase. This term gives two contributions: a nearest neighbor repulsion $2V \sum_{\langle i,j \rangle} n_i n_j$ and an additional next nearest neighbor hopping term $V \sum_{\langle\langle i,j \rangle\rangle} (a_i^\dagger a_j + a_j^\dagger a_i)$. These frustrating terms, the second of which unfortunately causes a negative sign problem for quantum Monte Carlo simulations, might be important for the stability of an extended nematic phase. It is interesting to compare this model with the related frustrated Heisenberg model on a square lattice which however exhibits translational and rotational symmetry breaking only in the ground state at $T = 0$ [20].

We are grateful for stimulating discussions with G. Batrouni, S. Kivelson and S. Todo and acknowledge support of the Swiss National Science Foundation. The simulations were performed on the Asgard Beowulf cluster at ETH Zürich, using a parallelizing C++ library for Monte Carlo simulations [21].

-
- [1] J.M. Kosterlitz and D.J. Thouless, J. Phys. C **6**, 1181 (1973); B.I. Halperin and D.R. Nelson, Phys. Rev. Lett. **41**, 121 (1978); D.R. Nelson and B.I. Halperin, Phys. Rev. B **19**, 2457 (1979); A.P. Young, Phys. Rev. B **19**, 1855 (1979);
 - [2] S. Sengupta *et al.*, Phys. Rev. E **61**, 6294 (2000).
 - [3] J.M. Tranquada *et al.*, Nature **375**, 561 (1995).
 - [4] S.R. White and D.J. Scalapino, Phys. Rev. Lett. **80**, 1272 (1998); S.R. White, Phys. Rev. B **60**, R753 (1999).
 - [5] H. Tsunetsugu *et al.*, Phys. Rev. B **51**, 16456 (1995).
 - [6] S. Kivelson *et al.*, Nature **393**, 550 (1998).
 - [7] A.W. Sandvik, Phys. Rev. B **59**, 14157 (1999); A. Dorneich and M. Troyer, Phys. Rev. E **64**, 066701 (2001).
 - [8] H.G. Evertz *et al.*, Phys. Rev. Lett. **70**, 875 (1993); B. B. Beard and U.-J. Wiese, Phys. Rev. Lett. **77**, 5130 (1996).
 - [9] M. Troyer *et al.*, Phys. Rev. B **53**, 251 (1996); S. Zhang *et al.*, Phys. Rev. B **60**, 13070 (1999); T. Siller *et al.*, Phys. Rev. B **63**, 195106 (2001); Phys. Rev. B **65**, 205109 (2002); A. Dorneich *et al.*, Phys. Rev. Lett. **88**, 057003 (2002).
 - [10] C. Pich and E. Frey, Phys. Rev. B **57**, 13712 (1997).
 - [11] E. Frey and L. Balents, Phys. Rev. B **55**, 1050 (1996).
 - [12] F. Hebert *et al.*, Phys. Rev. B **65**, 014513 (2002).
 - [13] D.R. Nelson and J.M. Kosterlitz, Phys. Rev. Lett. **39**, 1201 (1997).
 - [14] N. V. Prokof'ev and B. Svistunov, Phys. Rev. B **61**, 11282 (2000).
 - [15] K. Bernardet *et al.*, Phys. Rev. B **65**, 104519 (2002).
 - [16] G. Schmid *et al.*, Phys. Rev. Lett. **88**, 167208 (2002).
 - [17] G. Kamieniarz and H. Blöte, J. Phys. A: Math Gen. **26**, 201 (1993).
 - [18] M. Troyer *et al.*, Phys. Rev. Lett. **90**, 120201 (2003).
 - [19] S. Kivelson, private communications.
 - [20] R.R.P. Singh *et al.*, cond-mat/0303075.
 - [21] M. Troyer *et al.*, Lec. Notes. in Comp. Sci. **1505**, 191 (1998); see also <http://www.comp-phys.org/>.