A low-dimensional spin S = 1/2 system at the quantum critical limit: Na₂V₃O₇

J. L. Gavilano¹, D. Rau ¹, S. Mushkolaj¹, H. R. Ott¹, P. Millet², and F. Mila³

¹ Laboratorium für Festkörperphysik, ETH-Hönggerberg, CH-8093 Zürich, Switzerland

² Centre d'Elaboration des Matériaux et d'Etudes Structurales, 29, rue J. Marvig, 31055 Toulouse Cedex, France

³ Institut de Physique Théorique, Université de Lausanne, CH - 1015 Lausanne, Switzerland

We report the results of measurements of the dc-susceptibility and the ²³Na-NMR response of Na₂V₃O₇, a recently synthesized, non metallic low dimensional spin system. Our results indicate that upon reducing the temperature to below 100 K, the V⁴⁺ moments are gradually quenched, leaving only one moment out of 9 active. The NMR data reveal a phase transition at very low temperatures. With decreasing applied field H, the critical temperature shifts towards T = 0 K, suggesting that Na₂V₃O₇ may be regarded as an insulator reaching a quantum critical point at H = 0.

PACS numbers: 75.30.Et, 75.30.kz, 76.60.-k

Low dimensional spin systems have recently been the subject of interest in a large number of research projects. The interest in these systems is manifest in many theoretical studies and much progress has been made in the synthesis of new compounds, which may be considered to be physical realizations of systems with one- and twodimensional arrays of spins in the form of spin chains and ladders [1]. Prominent examples include Cuprates and ternary Vanadium oxides [2,3]. The physical properties of ladder compounds are largely determined by the number of legs of the individual ladders. Less clear is the influence of the topology of a system on its physical properties. It has been suggested [4,5] that the topology, specifically the periodic boundary conditions in the rung direction, is essential for the low temperature properties of some ladder compounds.

In this respect, new opportunities emerged from recognizing that variations in the composition of some twodimensional layered compounds result in microscopic tubular structures [6–8]. In 1999 Millet and coworkers [9] reported the synthesis of $Na_2V_3O_7$, a material whose structure may be considered as composed by nanotubes oriented along the c-axis of the crystal lattice (space group P31c). The individual nanotubes, with an inner diameter of approximately 5 Å, are formed by VO_5 square pyramids, joined at their edges and corners. The Na ions, occupying different sites inside and around individual nanotubes, are bonded to the O ions of up to three nanotubes. From our experimental data we infer that, upon reducing the temperature from 100 to 10 K, the effective moment of the V^{4+} ions in $Na_2V_3O_7$ is reduced by one order of magnitude. Below 20 K our data reveal that for H = 0, this material is close to a phase transition at T = 0 K.

Our Na₂V₃O₇ samples consisted of ensembles of randomly oriented small crystals, with typical dimensions of 10μ m×10 μ m×1mm. The material was grown under vacuum from melts with a starting composition of Na_{1.9}V₃O₇ [9]. The susceptibility was measured using a commercial SQUID magnetometer and the NMR measurements employed standard spin-echo techniques. In

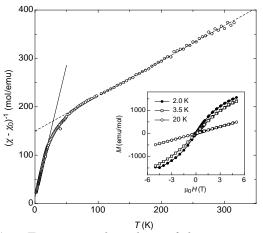


FIG. 1. Temperature dependence of the inverse magnetic susceptibility measured at 0.1 T. Below 20 K, also data measured in an applied field of 1 T are included (the two data sets cannot be distinguished). The broken and solid line represent the best fits to a Curie-Weiss type behavior at high and low temperature, respectively. Inset: Magnetization M(H) curves at three different temperatures.

Fig. 1 we display the temperature dependence of the molar magnetic susceptibility $\chi(T)$ of Na₂V₃O₇, at temperatures between 1.9 and 315 K. Curie-Weiss type features of $\chi(T)$ of the form

$$\chi(T) = \chi_{dia} + \frac{C}{(T - \Theta)} . \tag{1}$$

are discernible in two different temperature regimes. The background χ_{dia} was extracted from the high temperature data. Above 100 K, the best fit to the data, represented by the broken line in Fig. 1, yields $C \approx 1.4$ emu·K/mol and $\Theta = -200 \pm 30$ K. These values imply an effective magnetic moment of 1.9 μ_B per V ion, close to the expected value for V ions in their tetravalent configuration, and substantial antiferromagnetic interac-

tions between them. Below approximately 100 K, $\chi(T)$ changes gradually and at much lower temperatures, between 20 K and 1.9 K, the straight solid line in Fig. 1 implies that, with respect to the high-temperature values, C and Θ are reduced by approximately one and two orders of magnitude, respectively. These results confirm those obtained previously in higher external fields [10]. Considering these data and magnetization curves M(H)displayed in the inset of Fig. 1, $Na_2V_3O_7$ exhibits neither a phase transition to a magnetically ordered state nor spin freezing phenomena at temperatures above 2 K. The reduction of the effective magnetic moment is most likely due to a gradual process of moment compensation via the formation of singlet spin configurations with most but not all of the ions taking part in the process. This may be the result of antiferromagnetic interactions and geometrical frustration. It is tempting to conjecture the compensation of 8 out of the 9 V spins along the "circumference" of the individual nanotubes of Na₂V₃O₇. This is natural if the dominant interactions are between edgesharing VO_5 pyramids, but more difficult to understand if the dominant interactions are between corner-sharing pyramids, as suggested in Ref. [11].

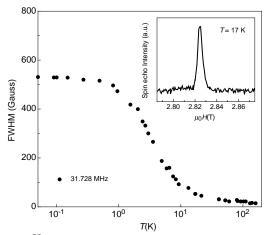


FIG. 2. ²³Na-NMR line width (FWHM) as a function of temperature measured at 31.728 MHz. A rather large (and field dependent) increase of the linewidth is observed below 30 K. Inset: ²³Na-NMR spectrum measured at 17 K.

The ²³Na-NMR response of Na₂V₃O₇ was measured in different external magnetic fields. An example of the ²³Na-NMR spectra is displayed in the inset of Fig. 2, measured at a fixed Larmor frequency of 31.728 MHz. No quadrupolar wings appear in our data because their intensity is distributed over a broad frequency range [12]. In the inset of Fig. 2, only the unresolved signals of the Zeeman central transitions $(+1/2 \leftrightarrow -1/2)$ from the 4 Na sites are observed near 2.825 T, suggesting rather modest differences, if any, in the hyperfine fields at the different Na sites. This is is consistent with a direct dipolar coupling between the V^{4+} moments and the Na nuclei (see below).

In the main frame of Fig. 2 we display the temperature evolution of the 23 Na-NMR linewidth (FWHM), measured at a fixed frequency of 31.728 MHz. Between 50 to 150 K the NMR linewidth increases gradually with decreasing temperature by approximately a factor of 2. A more dramatic change occurs at lower temperatures where an increase of more than one order of magnitude is observed as the temperature is reduced to below 1 K. This type of behavior usually reflects magneticordering or spin-freezing phenomena. In our case, the temperature-independent linewidth at low temperatures increases with increasing applied field (data not shown), not consistent with either a simple ferro- or antiferromagnetic order.

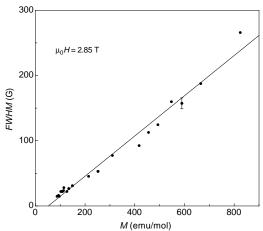


FIG. 3. FWHM as a function of the molar magnetization M, at the chosen field and at different temperatures. The linear relation between FWHM and M indicates that the increase of the linewidth is of magnetic origin.

In Fig. 3 we display the full ²³Na NMR linewidth at half maximum (FWHM) as a function of the molar magnetization M for temperatures above 3.5 K. Note the linear relation $FWHM = (-16 + 0.308 \cdot M)$ Gauss. The NMR linewidth is caused by a distribution of internal static fields at the four inequivalent Na sites in randomly oriented grains. These fields arise from the polarization of the V moments in an external field and therefore, we assume $FWHM \approx \Delta A_{hf}(M/\mu_B N_A)$ where M is the molar magnetization, ΔA_{hf} is the width of the distribution of hyperfine field couplings, μ_B and N_A are the Bohr magneton and Avogadro's number, respectively. From the slope of the straight solid line in Fig. 3 we infer that $\Delta A_{hf} = 1.7$ kOe per μ_B of V moment.

In order to gain a numerical estimate we have calculated the dipolar fields at the 4 Na sites generated by equally polarized V moments of 1 μ_B , with the polarization along several directions. The results [14] suggest that for a randomly oriented powdered sample, the total width of the ²³Na-NMR signal ought be of the order of 2.5 kOe. The experimental value $\Delta A_{hf} = 1.7$ kOe per μ_B of V moment is thus consistent with a direct dipolar hyperfine coupling between the V moments and the Na nuclei. The quoted result still applies, if the formation of singlet states occurs for most of the V moments in clusters of ions, as long as the uncompensated spins are mobile in these clusters. The characteristic frequencies of this motion need to exceed the NMR Larmor frequencies. If, however, after the singlet formation the arrangements of spins are static, the dipolar fields are expected to vary depending on the details of the arrangement. Preliminary estimates indicate that although the fields at individual Na sites change substantially, the spread of their values is of the same order of magnitude as mentioned above. This analysis suggests that the S=1/2 groundstate of the 9-spin ring, with one S=1/2 spin delocalized into a sea of four singlets, is the relevant effective degree of freedom at low energy.

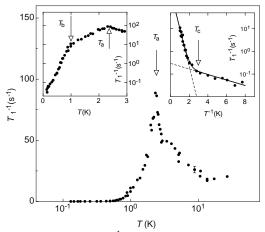


FIG. 4. Main frame: $T_1^{-1}(T)$ measured at 76.5 MHz below 40 K. A peak is observed at $T_a = 2.35$ K. Inset left: A slope change in $T_1^{-1}(T)$ is revealed at $T_b = 1$ K. Inset right: A third anomaly in $T_1^{-1}(T)$ appears at $T_c = 0.43$ K. The solid line represents the sum of two exponential functions.

We now turn to the results of measurements of the spin-lattice relaxation rate T_1^{-1} as a function of temperature in various external fields. The values of T_1^{-1} were extracted from fits to nuclear magnetization recovery curves m(t), obtained as follows. First the populations of the central ²³Na nuclear Zeeman levels (I = +1/2, -1/2) were equalized by applying a long comb of rf-pulses. After a variable delay $t a \pi/2 - \pi$ spin-echo sequence was applied and the corresponding spin-echo intensity, m(t), was recorded. In the main frame of Fig. 4 we display $T_1^{-1}(T)$ measured in a magnetic field of 68.13 kOe below 40 K. The complete data set, covering temperatures up to 300 K gives no indication of a gap in the spin excitation spectrum at temperatures above the liquid He

temperature range. Besides the peak at $T_a = 2.3$ K (see Fig. 4), two additional significant anomalies in $T_1^{-1}(T)$ appear at $T_b = 1$ K (left inset) and at $T_c = 0.43$ K (right inset). Below T_b , $T_1^{-1}(T) \propto exp(-\Delta/k_B T)$ with values Δ/k_B of 3.8 and 0.28 K above and below T_c , respectively. The evolution of these features with magnetic field below 10 K is depicted in Fig. 5. This suggests a small gap in the spin excitation spectrum at these temperatures. Since we are dealing with an S = 1/2 spin system any anisotropy indicates some coupling to other degrees of freedom. The anomalies in $T_1^{-1}(T)$ are indicated by arrows at T_a , and by the two dotted lines for T_b and T_c . Substantial field-induced changes in $T_1^{-1}(T)$ are observed at low temperatures, confirming that the state below T_a involves spin degrees of freedom. As is shown in the inset of Fig. 5, the transition temperature T_a , the onset of the spin gap at T_b and the manifestation of the anisotropy by the feature at T_c are all smoothly shifting to zero upon reducing the external field to zero. This indicates that $Na_2V_3O_7$, an insulator, may be considered as being close to or at a quantum critical point at H = 0.

Features of $T_1^{-1}(T)$ as those shown in the main frame of Fig. 4 are usually associated with a cooperative phase transition which, in magnetic systems, involves spin (and in some cases lattice) degrees of freedom. At this point we assume that a cooperative phase transition occurs at T_a . From $\chi(T)$ at temperatures between 2 and 20 K, the related paramagnetic Curie temperature for $Na_2V_3O_7$ is $\Theta = -2.5$ K. Hence it is tempting to conclude that a transition to an antiferromagnetic state occurs at T_a . However, as stated above, the behaviour of the line width is not consistent with antiferromagnetic ordering. Besides, the temperature dependence of T_1^{-1} below T_a is not consistent with expectations for a common magnetically ordered system. In particular, the change of slope in $T_1^{-1}(T)$ at T_b suggests that the formation of a gap in the spin excitation spectrum of the ordered state does not occur at the transition, T_a , but only at the lower temperature T_b . This clearly does not match with $T_1^{-1}(T)$ of ordinary varieties of ferro- or antiferromagnetically ordered systems.

These and previous arguments lead to the conclusion that in the observed phase transition, degrees of freedom other than those of the spin system are involved. The coupling of spins to lattice distortions often leads to complications. A recent example is $Cu_2(C_5H_{12}N_2)_2Cl_4$, a spin ladder system [15] where magnetoelastic effects are believed to influence a rather rich [H, T] phase diagram at low temperatures [16,17]. In this case, two quantum critical points at two different external magnetic fields H_{c1} and H_{c2} have been identified [17]. Since our data suggest a quantum critical point at or very close to H = 0, any intrinsic gap in the V spin excitation spectrum of the paramagnetic phase ought to be tiny. This is compatible with the topology of the spin arrangement in $Na_2V_3O_7$ and the observed reduction to one effective spin 1/2 per turn around the tubes at low temperatures. This type of spin tubes is generically expected to have a much smaller

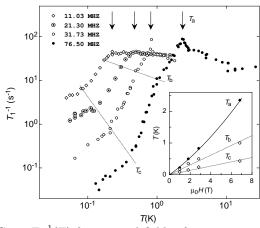


FIG. 5. $T_1^{-1}(T)$ for external fields of 9.8, 18.1, 28.25 and 68.13 kOe, corresponding to Larmor frequencies of 11.03, 21.30 31.728 and 76.5 MHz, respectively. Anomalies in $T_1^{-1}(T)$ are emphasized by arrows at T_a and by two broken lines indicating T_b and T_c . Inset: Magnetic field dependence of T_a , T_b and T_c . The different lines are to guide the eye.

gap than even-leg ladders. This is particularly clear in the limit where the rung coupling J_{\perp} is much larger than the leg coupling J_{\parallel} , presumably the relevant one for both systems: In two-leg ladders, the gap opens on each rung and scales with J_{\perp} [1], while in odd-leg ladders with periodic boundary conditions, the gap opens due to a dimerization along the tube and scales with J_{\parallel} [4,5].

In summary, from the results of our dc-susceptibility and 23 Na-NMR measurements on Na₂V₃O₇, we conclude that at high temperatures, all the V ions are in a tetravalent state and all related moments contribute to the magnetic susceptibility. This situation changes gradually below 100 K. Below 20 K a different paramagnetic state is established with only 1 out of 9 of the V magnetic moments contributing to the susceptibility. At much lower temperatures and in the presence of modest external magnetic fields, a phase transition occurs at a field-dependent transition temperature T_a . In the ordered phase, an anisotropic gap Δ forms at temperatures distinctly below T_a . All energy scales characterizing this ordered state, *i.e.*, T_a , T_b and T_c , shift towards T = 0 K with decreasing external field H. We therefore conclude that $Na_2V_3O_7$ may be considered as being very close to or at a quantum critical point at H = 0. It is conceivable that this quantum critical point is analogous to the one that appears in gapped systems when the field is large enough to close the gap.

This work was financially supported by the Schweizerische Nationalfonds zur Förderung der Wissenschaftlichen Forschung.

- E. Dagotto and T.M. Rice, Science 271, 618 (1996), and references cited therein.
- [2] Y. Ueda, Chem. Mater. 10, 2653 (1998).
- [3] P. Millet, C. Satto, J. Bonvoisin, B. Normand, K. Penc, M. Albrecht, F. Mila, Phys. Rev. B 57, 5005 (1998).
- [4] H.J. Schulz, in "Correlated Fermions and Transport in Mesoscopic Systems", ed. T. Martin, G. Montambaux, J. Tran Than Van (Editions Frontiers, Gif-sur-Yvette, 1996) p.81.
- [5] K. Kawano and M. Takahashi, J. Phys. Soc. Jap. 66, 4001 (1997).
- [6] R. Tenne, L. Margulis, M. Genut, G. Hodes, Nature 360, 444 (1992).
- [7] G.L. Frey, S. Elani, M. Homyonfer, Y. Feldman, R. Tenne, Phys. Rev. B 57, 6666 (1998).
- [8] G. Seifert, T. Frauenheim T. Koehler, H.M. Urbassek, Phys. Status Solidi B 225, 393 (2001).
- [9] P. Millet, J.Y. Henry, F. Mila, J. Galy, J. Solid State Chem. 147, 676 (1999).
- [10] J.L. Gavilano, D. Rau, Sh. Mushkolaj, H.R. Ott, P. Millet, F. Mila, Physica B, **312-313**, 622 (2002).
- [11] M.-H. Whangbo and H.J. Koo, Solid State Commun. 115, 675 (2000).
- [12] To estimate the field gradient we have used a point charge model with ionic charges appropriate for Na⁺¹, V⁺⁴ and O⁻² and an antishielding Sternheimer factor of $\gamma_{\infty} = -5.3$ [13].
- [13] G. Klösters and M. Jansen, Solid Sate Nucl. Mag. Res., 16, 279 (2000).
- [14] For the considered site configurations the extremal values of the dipolar magnetic fields are 1630 and -770 Oe, respectively.
- [15] G. Chaboussant *et al*, Phys. Rev. B **55**, 3046 (1997); see also P. R. Hammar and D. H. Reich, J. Appl. Phys. **79**, 5392 (1996).
- [16] M. B. Stone, Y. Chen, J. Rittner, H. Yardimci, D. H. Reich, C. Broholm, D. V. Ferraris, and T. Lectka, Phys. Rev. B 65, 064423 (2002).
- [17] H. Mayaffre, M. Horvatic, C. Berthier, M.-H. Julien, P. Segransan, L. Levy, and O. Piovesana, Phys. Rev. Lett. 85, 4795 (2000).