## Novel Colloidal Crystalline States on Two Dimensional Periodic Substrates

C. Reichhardt and C.J. Olson

Center for Nonlinear Studies, Theoretical, and Applied Physics Divisions, Los Alamos National Laboratory, Los Alamos, NM

87545

(October 28, 2018)

We show using numerical simulations that a rich variety of novel colloidal crystalline states are realized on square and triangular two dimensional periodic substrates which can be experimentally created using crossed laser arrays. When there are more colloids than potential substrate minima, multiple colloids are trapped at each substrate minima and act as a single particle with a rotational degree of freedom, giving rise to a new type of orientational order. We call these states colloidal molecular crystals. A two-step melting can also occur in which individual colloidal molecules initially rotate, destroying the overall orientational order, followed by the onset of inter-well colloidal hopping. PACS numbers: 73.50.-h

Colloidal particles are an ideal system for studying 2D ordering and melting as the individual particle positions and dynamics can be directly visualized. Colloidal melting has been extensively studied for systems with smooth substrates, where evidence for defect-mediated melting transitions has been found [1-3]. Another avenue of study has been the examination of colloidal crystallization and melting in the presence of a 1D periodic substrate, which are typically created with laser arrays [4–9]. These studies have revealed a novel laser-induced freezing, as well as a reentrant laser induced melting as a function of substrate strength [5,7]. A far less studied case is colloidal crystallization on 2D periodic substrates. Here numerous commensuration effects can be expected when the periodicity of the colloidal lattice matches with the substrate lattice constant. Several recent experimental studies have demonstrated that it is possible to create a 2D substrate for colloids using optical tweezer arrays [10], templating [8,11], and 2D crossed laser arrays [12]. Almost nothing is known, however, about what type of colloidal crystalline states could occur and what types of melting can occur in this system. Although colloids interacting with 1D substrates have been investigated theoretically [6,7] and numerically [6], the case of a 2D substrate has not. The study of colloidal crystals with 2D substrates may also lend insight into other condensed matter systems which can be described as elastic particles on 2D substrates. Examples of such systems include atoms on atomic surfaces [13] and vortices in superconductors with periodic pinning arrays [14]. It should also be possible to realize entirely new states in the colloidal system, since when there are more colloids than substrate minima, each minima will contain multiple colloids which can have their own internal degrees of freedom. In addition, the control of different types of colloidal crystal geometries can be of technological importance for the construction of certain devices, such as photonic band-gap materials.

In this work we examine colloidal ordering and melting on 2D periodic square and triangular substrates using Langevin simulations. We find that a rich variety of novel colloidal crystalline states can be achieved. We focus on the case of filling fractions at which there are an integer number of colloids per substrate minima. When there are more colloids than potential substrate minima, multiple colloids are trapped at each minima. The colloids within each of these minima can act as a single particle with internal degrees of rotational freedom, forming trimer and dimer states that have an additional long-range orientational order with respect to neighboring minima. These states are similar to molecular crystals; hence, we term them colloidal molecular crystals or CMC's. These crystalline states also exhibit a novel multi-stage melting where, for low T, the colloidal molecules possess both orientational and translational order. At higher T, the orientational order is lost as the colloidal molecules in each minima began to rotate, but individual colloidal diffusion does not occur and the colloids are still confined in each substrate minima. For large enough temperature, individual colloidal diffusion occurs. We map out the phase diagram for temperature vs substrate strength and find that two stage melting only occurs for sufficiently strong substrates, and that the transition temperature from the solid to the disordered solid in the presence of a substrate is lower than the same transition temperature for a sample without a substrate. In addition, for fixed temperature and increasing substrate strength, we observe a transition from the ordered solid phase to a partially ordered solid phase, similar to the reentrant melting seen for colloids interacting with 1D periodic substrates.

We simulate a 2D system of  $N_c$  colloids with periodic boundary conditions in the x and y directions, using Langevin dynamics as employed in previous colloidal simulations [2,15]. The equation of motion for a colloid *i* is:

$$\frac{d\mathbf{r}_i}{dt} = \mathbf{f}_{ij} + \mathbf{f}_s + \mathbf{f}_T \tag{1}$$

Here  $\mathbf{f}_{ij} = -\sum_{j \neq i}^{N_c} \nabla_i V(r_i j)$  is the interaction force from the other colloids. The colloid-colloid interaction between colloids *i* and *j* is a Yukawa or screened Coulomb potential,  $V(r_{ij}) = (Q^2/|\mathbf{r}_i - \mathbf{r}_j|) \exp(-\kappa |\mathbf{r}_i - \mathbf{r}_j|)$ , where




FIG. 1. The colloid configurations (black dots) at T = 0.0for a square 2D periodic substrate with A = 2.5, for different densities of colloids with a fixed substrate period. (a) One colloid per potential minima with the colloids forming a square commensurate lattice. (b) Two colloids per minima form a colloidal dimer state, with each dimer perpendicular to neighboring dimers. (c) Three colloids per minima form a trimer state with orientational ordering. (d) Four colloids per minima produce an aligned quadrimer state.

Q is the charge of the particles,  $1/\kappa$  is the screening length, and  $\mathbf{r}_{i(j)}$  is the position of particle i (j). The length of the system is measured in units of the lattice constant  $a_0$  and we take the screening length  $1/\kappa = a_0/2$ . For the force from the 2D substrate,  $\mathbf{f}_{S}$ , we consider both square and triangular substrates with strength A, period fixed at  $a_0$ , and  $N_m$  minima. For square substrates,  $\mathbf{f}_s = A\sin(2\pi x/a_0)\hat{\mathbf{x}} + A\sin(2\pi y/a_0)\hat{\mathbf{y}}, \text{ and for triangular} \\ \text{substrates}, \mathbf{f}_s = \sum_{i=1}^3 A\sin(2\pi p_i/a_0)[\cos(\theta_i)\hat{\mathbf{x}} - \sin(\theta_i)\hat{\mathbf{y}}],$ where  $p_i = x \cos(\theta_i) - y \sin(\theta_i) + a_0/2$ ,  $\theta_1 = \pi/6$ ,  $\theta_2 = \pi/2$ , and  $\theta_3 = 5\pi/6$ . The thermal force  $\mathbf{f}_T$  is a randomly fluctuating force from random kicks. We start the system at a temperature where all the colloids are diffusing rapidly and gradually cool to T = 0.0. We define the melting temperature at zero substrate strength as  $T_m^0$ . In this model, we do not take into account hydrodynamic effects or possible long-range attractions between colloids. We have conducted a wide variety of simulations for different system sizes,  $a_0$  values, and screening lengths  $1/\kappa$ , and find that all qualitative results are robust.

In Fig. 1 we show the colloidal positions for a system with a square substrate. In Fig. 1(a) the colloidal periodicity matches one to one with the substrate periodicity,  $N_c = N_m$ , so that each colloid is located at the center of




FIG. 2. The colloidal configuration (black dots) at T = 0.0 after annealing a triangular 2D periodic substrate with A = 2.5 for an increasing density of colloids and a fixed substrate period. (a) One colloid per substrate minima forms a commensurate triangular lattice. (b) Two colloids per minima form an orientationally ordered dimer state, with the same dimer orientation in every other row. (c) Three colloids per minima form an orientationally ordered trimer state. (d)Four colloids per minima form a pattern of aligned diamonds.

the potential minima and a square colloidal crystal forms. In Fig. 1(b), for twice as many colloids  $N_c = 2N_m$ , each minima now captures two colloids. Neither colloid is located at the exact minima; instead, they are offset from it due to the colloid-colloid repulsion. The states inside the minima can be regarded as a colloidal dimer with a rotational degree of freedom. Fig. 1(b) also shows that there are two types of ordering occurring: one arising from the square substrate, and the other due to the specific rotational orientation of the colloidal dimers, with neighboring dimers perpendicular to one another. The orientational ordering of the dimers is due to the colloidal repulsion, and allows the distance between the colloids to be maximized under the constraint of the square substrate. If the colloid interaction range is short, such that one dimer pair does not interact with the neighboring pair, the orientational dimer ordering seen in Fig. 1(b) does not occur. In Fig. 1(c), the colloidal configuration for  $N_c = 3N_m$  again shows two types of ordering, with each minima capturing three colloids that form a trimer state. The trimers have a specific orientational order in which trimers in adjacent columns of minima are rotated by  $60^{\circ}$ , due to the repulsion of neighboring trimers. In

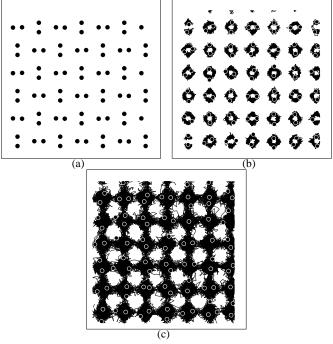


FIG. 3. The colloidal positions (black dots) and trajectories (lines) over fixed time intervals at different temperatures for the case of the dimer state on a square substrate shown in Fig. 1(b). (a)  $T/T_m^0 = 0.25$ , where  $T_m^0$  is the melting temperature at zero substrate strength. The system is in the ordered solid phase and only small vibrations of the colloids around their equilibrium positions occur. (b)  $T/T_m^0 = 1.5$ . The dimers rotate within the substrate minima, destroying the orientational order of the dimers, but the colloids remain trapped inside each minima so the system is still in a solid phase. (c)  $T/T_m^0 = 4.0$ . Individual colloidal diffusion occurs throughout the sample and the system is in the liquid phase.

Fig. 1(d),  $N_c = 4N_m$  also has an ordered superlattice structure with orientational ordering. The colloidal quadrimer states are all aligned in the same direction. For increasing colloidal densities  $N_c = nN_m$  one can expect even more orderings with each potential minima capturing *n* colloids. Since the colloids in each minima act as a single object with an internal degree of freedom, similar to a molecular dimer or trimer, and since these states are confined in a lattice, we call these states colloidal molecular crystals (CMC's).

In Fig. 2 we illustrate the CMC's on a triangular substrate. For one colloid per minima,  $N_c = N_m$ , shown in Fig. 2(a), the colloids form a commensurate triangular lattice with each colloid located at the center of the potential minima. For  $N_c = 2N_m$ , a dimer state occurs in each minima as seen in Fig. 2(b). As in the square pinning case, an additional orientational ordering of the dimers occurs. The dimers in each row have the same orientation, which is rotated 45° with respect to the adjacent rows. For  $N_c = 3N_m$ , illustrated in Fig. 2(c), a timer state forms and an orientational ordering occurs in which, unlike the square case [Fig. 1(c)], all the trimers have the *same* orientation. In Fig. 2(d) a superlattice state also occurs with the colloid molecules forming a diamond substructure with a triangular superstructure.

We find that it is also possible to create partially ordered and disordered states at fractional filling fractions, such as 1.5 colloids per minima,  $N_c = 1.5N_m$ . In this case, for the square substrates every other minima forms a colloidal dimer state; however, the dimers do not have long range orientational order. Similarly, for the triangular substrates it is not possible to arrange a state such that minima with only one colloid will be between every other dimer, so again dimer ordering is not observed at fractional filling.

In Fig. 3 we show a representative example of the two stage melting of the CMC, in the dimer state for the square substrate [Fig. 1(b)]. As illustrated in Fig. 3(a) at low temperatures  $T/T_m^0 < 0.25$  (where  $T_m^0$  is the melting temperature at zero substrate strength), both orientational and translational order are present and the system is frozen. We label this phase the ordered solid. In Fig. 3(b), at  $T/T_m^0 = 1.5$ , the dimensible begin to rotate within the minima; however, diffusion of individual colloids throughout the sample does not occur so the system is still frozen with the dimer orientational order lost. We label this phase the partially ordered solid. For a higher temperature  $T/T_m^0 = 4.0$  [Fig. 3(c)], the system enters a modulated liquid phase. Here the colloids began to diffuse throughout the system. We have observed this same type of multi-stage melting for the other CMC's in Figs. 1 and 2.

In Fig. 4 we show the phase diagram of the temperature  $T/T_m^0$  vs substrate strength A for the case of a square substrate and  $N_c = 2N_m$ . The melting line is determined from the onset of diffusion, and the solid to disordered solid transition line is determined from the correlation between the dimers as well as the onset of dimer rotation, measured using the average particle displacements. For zero substrate A = 0, the colloids form a triangular lattice and the clean melting temperature  $T_m^0$  is determined from the onset of particle diffusion. For increasing A the melting temperature monotonically increases. The ordered solid melts directly to the liquid for A < 2.0. For A > 2.0 an intermediate rotational melting transition between the ordered solid and partially ordered solid occurs. The rotational melting temperature is always less than the clean melting line, since both these melting temperatures are determined by the elastic properties of the colloids, which is maximum for a triangular lattice in the zero substrate limit. The ordered solid is not triangular and hence should have less elasticity. In addition, the phase diagram shows that for increasing A the transition line from the ordered solid to partially ordered solid decreases in temperature. This occurs since, as A is increased, the dimer length decreases, the dimers become effectively further apart, and the dimer-dimer interaction strength goes down. This result also implies that at fixed

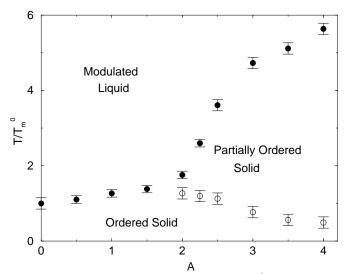


FIG. 4. Phase diagram of temperature  $T/T_m^0$  vs substrate strength, for the square substrate with two colloids per potential minima.  $T_m^0$  is the melting temperature for a sample with no substrate. Black circles: The melting line as determined from the onset of diffusion. Open circles: The transition to the partially ordered or rotating dimer phase as determined from the orientational correlation of the dimers.

temperature it is possible to observe a transition from the ordered to partially ordered solid by increasing the strength of the substrate. This is similar to the reentrant melting observed for increasing substrate strength for colloids in 1D periodic substrates [5,7]. We find qualitatively similar phase diagrams for square and triangular substrates for both the dimer and trimer states. For the trimers the onset of rotational melting occurs at weaker substrate strengths than for the dimers, due to the decreased anisotropy of the trimer state compared to the dimers. In addition for stronger screening the transition from the ordered solid to the partially ordered solid occurs for both lower temperature and substrate strength. An interesting issue is the nature of the melting transitions, which is beyond the scope of this work.

To summarize, we have demonstrated that a rich variety of novel colloidal crystalline states can be achieved with square and triangular two dimensional substrates. We find that when there are more colloids than substrate potential minima, certain colloidal molecular crystals appear in which each minima captures an equal number of colloids. The colloids in these traps can act as a single particle with a rotational degree of freedom, such as a dimer or trimer. We also show that CMC states exhibit a multi-stage melting for sufficiently strong substrates, where the orientational order of the colloidal molecule states is lost first followed by the translational order. We map out the phase diagram and show that the solid to disordered solid transition occurs for temperatures lower than the clean melting temperature. It is also possible to have a transition at fixed temperature for increasing substrate strength from a ordered solid to a partially ordered solid, similar to the reentrant melting observed for colloids on 1D periodic substrates. Since the colloids within a minima can act as a single particle with a rotational degree of freedom, our results also suggest that certain canonical statistical mechanics models, such as Ising, XY, Potts, and frustrated models, may be realized with colloids on two dimensional periodic substrates. The states predicted here should be observable for colloids interacting with crossed laser arrays or optical tweezer arrays, dusty plasmas in 2D with periodic potentials, and vortices in superconductors with periodic substrates.

We thank, C. Bechinger, D.G. Grier, P. Korda, S. Ling, A. Persinidis, and G. Spalding for useful discussions. This work was supported by the US Department of Energy under contract W-7405-ENG-36.

- C.A. Murray and D.H. VanWinkle, Phys. Rev. Lett. 58, 1200 (1987); C.A. Murray, W.O. Sprenger, and R.A. Wenk, Phys. Rev. B 42, 688 (1990); A.E. Larsen and D.G. Grier, Phys. Rev. Lett. 76, 3862 (1996); A.H. Marcus and S.A. Rice, Phys. Rev. Lett. 77, 2577 (1996).
- [2] K.J. Naidoo and J. Schnitker, J. Chem. Phys. 100, 3114 (1994).
- [3] For a review of colloidal matter see: H. Lowen, J. Phys. Cond. Matt, 13, R415 (2001).
- [4] A. Chowdhury, B.J. Ackerson, and N.A. Clark, Phys. Rev. Lett. 55, 833 (1985); K. Loudiyi and B.J. Ackerson, Physica A, 184, 1 (1992); Q.H. Wei *et al.*, Phys. Rev. Lett. 81, 2606 (1998); C. Bechinger and E. Frey, J. Phys. Cond. Matt, 13, R321 (2001).
- [5] C. Bechinger, M. Brunner, and P. Leiderer, Phys. Rev. Lett. 86, 930 (2001).
- [6] J. Chakrabarti, H.R. Krishnamurthy, and A.K. Sood, Phys. Rev. Lett. **73**, 2923 (1994); J. Chakrabarti *et al.*, Phys. Rev. Lett. **75**, 2232 (1995).
- [7] L. Radzihovsky, E. Frey, and D.R. Nelson, Phys. Rev. E 63, 031503 (2001).
- [8] K-H. Lin et al., Phys. Rev. Lett. 85, 1770 (2000).
- [9] Y.H. Ye et al., Appl. Phys. Lett. 79, 872 (2001).
- [10] E.R. Dufrense and D.G. Grier, Rev. Sci. Instr. 69, 1974 (1998); E.R. Dufrense *et al.*, Rev. Sci. Instr. 72, 1810 (2001); P. Korda, G.C. Spalding, and D.G. Grier, to be published.
- [11] A. Pertsinidis and X.S. Ling (unpublished).
- [12] C. Bechinger *et al.* (unpublished).
- [13] V.L. Porkrovsky, *Theory of Incommensurate Crystals* (Harwood, New York, 1984).
- [14] M. Baert *et al.*, Phys. Rev. Lett. **74**, 3269 (1995);
  K. Harada *et al.*, Science **271**, 1393 (1996); J.I. Martín *et al.*, Phys. Rev. Lett. **79**, 1929 (1997); C. Reichhardt,
  C.J. Olson, and F. Nori, Phys. Rev. B **57**, 7937 (1998).
- [15] I.V. Schweigert, V.A. Schweigert, and F.M. Peeters, Phys. Rev. Lett. 84, 4381 (2000).