DC Josephson Effect in SNS Junctions of Anisotropic Superconductors

Yasuhiro Asano*

Department of Applied Physics, Hokkaido University, Sapporo 060-8628, Japan

(Dated: October 28, 2018)

A formula for the Josephson current between two superconductors with anisotropic pairing symmetries is derived based on the mean-field theory of superconductivity. Zero-energy states formed at the junction interfaces is one of basic phenomena in anisotropic superconductor junctions. In the obtained formula, effects of the zero-energy states on the Josephson current are taken into account through the Andreev reflection coefficients of a quasiparticle. In low temperature regimes, the formula can describe an anomaly in the Josephson current which is a direct consequence of the exsitence of zero-energy states. It is possible to apply the formula to junctions consist of superconductors with spin-singlet Cooper pairs and those with spin-triplet Cooper pairs.

PACS numbers: 74.80.Fp, 74.25.Fy, 74.50.+r

I. INTRODUCTION

The discoveries of the high- T_c superconductors¹ have stimulated an intensive research in this field. A symmetry of a Cooper pair is an important information to understand the mechanism of high- T_c superconductivity. The Josephson effect in anisotropic superconductors has attracted considerable interst in recent years because high- T_c superconductors may have the $d_{x^2-y^2}$ -wave pairing symmetry^{2,3}. So far, transport properties in various junctions of the *d*-wave superconductors have been discussed in a number of studies 4,5,6,7,8,9,10,11,12,13,14,15,16,17,18,19,20 . In anisotropic superconductors, a sign of the pair potential depends on a direction of a quasiparticle's motion. As a consequence, zero-energy states $(ZES's)^{21}$ are formed at the normal metal/ superconductor (NS) interface when the potential barrier at the interface is large enough. The ZES's have been seen in the conductance spectra of tunnel junctions 22,23 . It is known that the ZES's cause a lowtemperature anomaly of the Josephson current in SIS junctions of the *d*-wave superconductor^{9,10}.

The anisotropic superconductivity itself has been an important topic in condensed matter physics since unconventional superconductivity was found in heavy-fermion materials such as, $CeCu_2Si_2$, UBe_{13} and $UPt_3^{25,26,27}$. In a recent study, the anisotropic superconductivity was reported in a layered perovskite Sr₂RuO₄²⁸. Some of interesting effects of the anisotropy in the pairing symmetry on Josephson current are revealed in previous work^{29,30,31}. However, in order to study the contribution of the ZES's to the Josephson current, we have to pay careful attention to a boundary condition of a wavefunction at the junction interface 32 . Thus an expression of the Josephson current that describes the effects of the ZES's is desirable to study an aspect of transport properties in anisotropic supercondutor junctions. So far, such formular for the Josephson current is obtained in SIS junctions of $d_{x^2-y^2}$ superconductors¹⁰. However there is no general fomula which can be applied to junctions of spin-triplet superconductors.

In this paper, we derive a formula for the Josephson current in junctions of anisotropic superconductors with spin-singlet and spin-triplet Cooper pairs. The results are an extension of the Furusaki-Tsukada formula for *s*-wave superconductor junctions³³. Effects of the ZES's on the Josephson current is naturally taken into account in the obtained formula through the Andreev reflection³⁵ coefficients (ARC's) of a quasiparticle. The low-temperature anomaly in the Josephson current is described by the dependence of the ARC's on temperatures. Throughout this paper, we take the units of $\hbar = k_B = 1$, where k_B is the Boltzmann constant.

This paper is organized as follows. In Sec. II, we derive the Josephson current formula based on the mean-field theory of superconductivity. In Sec. III, the formula is applied to junctions of superconductors with spin-singlet and spin-triplet Copper pairs. The conclusion is given in Sec. IV.

II. JOSEPHSON CURRENT FORMULA I

Let us consider SNS junctions as shown in Fig. 1, where the length of the normal metal is L_N and the cross section of the junction is S_J . The (BCS) Hamiltonian in the mean-field approximation reads

$$H_{MF} = \frac{1}{2} \int d\mathbf{r} \int d\mathbf{r}' \left[\tilde{c}^{\dagger}(\mathbf{r}) \delta(\mathbf{r} - \mathbf{r}') \hat{h}_{0}(\mathbf{r}') \tilde{c}(\mathbf{r}') \right. \\ \left. - \tilde{c}^{t}(\mathbf{r}) \delta(\mathbf{r} - \mathbf{r}') \hat{h}_{0}^{*}(\mathbf{r}') \left\{ \tilde{c}^{\dagger}(\mathbf{r}') \right\}^{t} \\ \left. + \tilde{c}^{\dagger}(\mathbf{r}) \hat{\Delta}(\mathbf{r} - \mathbf{r}') \left\{ \tilde{c}^{\dagger}(\mathbf{r}') \right\}^{t} \\ \left. - \tilde{c}^{t}(\mathbf{r}) \hat{\Delta}^{*}(\mathbf{r} - \mathbf{r}') \tilde{c}(\mathbf{r}') \right], \qquad (2.1)$$

$$\hat{h}_0(\boldsymbol{r}) = \left[-\frac{\nabla^2}{2m} + V_0(\boldsymbol{r}) - \mu_F\right]\hat{\sigma}_0 + \boldsymbol{V}(\boldsymbol{r})\cdot\hat{\boldsymbol{\sigma}},\qquad(2.2)$$

$$\tilde{c}(\boldsymbol{r}) \equiv \begin{pmatrix} c_{\uparrow}(\boldsymbol{r}) \\ c_{\downarrow}(\boldsymbol{r}) \end{pmatrix}, \qquad (2.3)$$

where $c_{\sigma}(\mathbf{r})$ is the annihilation operator of an electron at \mathbf{r} with spin $\sigma = \uparrow$ or \downarrow , $\{\tilde{c}(\mathbf{r})\}^t$ is the transpose of Eq. (2.3), $\hat{\sigma}_0$ is the unit matrix of 2×2 , and μ_F is the Fermi energy. Spin-independent potential is represented by $V_0(\mathbf{r})$ which includes the barrier potential at the two NS interfaces given by $V_b \{\delta(z) + \delta(z - L_N)\}$. Spin-orbit scattering in the normal metal is denoted by $\mathbf{V}(\mathbf{r}) \cdot \hat{\boldsymbol{\sigma}}$. A pair potential between an electron with (σ, \mathbf{r}) and that with (σ', \mathbf{r}') is described by $\Delta_{\sigma,\sigma'}(\mathbf{r} - \mathbf{r}')$. In the normal segment $(0 < z < L_N)$, the pair potential is taken to be zero. In what follows, 2×2 matrices are indicated by $\widehat{\cdots}$. The pair potential is given by

$$\hat{\Delta}(\mathbf{r}) = \begin{cases} i d_0(\mathbf{r}) \hat{\sigma}_2 & \text{singlet} \\ i (\mathbf{d}(\mathbf{r}) \cdot \hat{\boldsymbol{\sigma}}) \hat{\sigma}_2 & \text{triplet} \end{cases}$$
(2.4)

where $\hat{\sigma}_j$ with j = 1, 2 and 3 are the Pauli's matrices. The pair potential satisfies a relation

$$-\hat{\Delta}^{t}(\mathbf{r}'-\mathbf{r}) = \hat{\Delta}(\mathbf{r}-\mathbf{r}'). \qquad (2.5)$$

The Hamiltonian in Eq.(2.1) is diagonalized by the Bogoliubov transformation,

$$\begin{bmatrix} \tilde{c}(\boldsymbol{r}) \\ \{\tilde{c}^{\dagger}(\boldsymbol{r})\}^{t} \end{bmatrix} = \sum_{\lambda} \begin{bmatrix} \hat{u}_{\lambda}(\boldsymbol{r}) & \hat{v}_{\lambda}^{*}(\boldsymbol{r}) \\ \hat{v}_{\lambda}(\boldsymbol{r}) & \hat{u}_{\lambda}^{*}(\boldsymbol{r}) \end{bmatrix} \begin{bmatrix} \tilde{\alpha}_{\lambda} \\ \{\tilde{\alpha}_{\lambda}^{\dagger}\}^{t} \end{bmatrix}, \quad (2.6)$$

$$H_{MF} = \sum_{\lambda} \tilde{\alpha}^{\dagger} \hat{E}_{\lambda} \, \tilde{\alpha}_{\lambda}, \qquad (2.7)$$

$$\hat{E}_{\lambda} = \begin{bmatrix} E_{\lambda,1} & 0\\ 0 & E_{\lambda,2} \end{bmatrix}, \qquad (2.8)$$

where

$$\tilde{\alpha}_{\lambda} \equiv \begin{pmatrix} \alpha_{\lambda,\uparrow} \\ \alpha_{\lambda,\downarrow} \end{pmatrix}, \qquad (2.9)$$

denotes the annihilation operator of a Bogoliubov quasiparticle. The wavefunctions satisfy the Bogoliubov-de

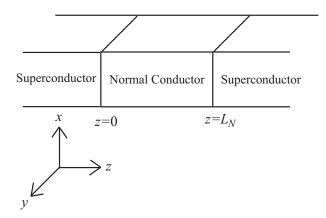


FIG. 1: The SNS junction of anisotropic superconductors is illustrated. The phase of the pair potential on the left (right) superconductor is φ_L (φ_R).

Gennes (BdG) equation³⁶,

$$\int d\mathbf{r}' \begin{bmatrix} \delta(\mathbf{r} - \mathbf{r}') \hat{h}_0(\mathbf{r}') & \hat{\Delta}(\mathbf{r} - \mathbf{r}') \\ -\hat{\Delta}^*(\mathbf{r} - \mathbf{r}') & -\delta(\mathbf{r} - \mathbf{r}') \hat{h}_0^*(\mathbf{r}') \end{bmatrix} \\ \times \begin{bmatrix} \hat{u}_{\lambda}(\mathbf{r}') \\ \hat{v}_{\lambda}(\mathbf{r}') \end{bmatrix} = \begin{bmatrix} \hat{u}_{\lambda}(\mathbf{r}) \\ \hat{v}_{\lambda}(\mathbf{r}) \end{bmatrix} \hat{E}_{\lambda}.$$
(2.10)

When the wavefunction

$$\begin{bmatrix} \hat{u}_{\lambda}(\boldsymbol{r}) \\ \hat{v}_{\lambda}(\boldsymbol{r}) \end{bmatrix}, \qquad (2.11)$$

is belonging to a positive eigenvalue \hat{E}_{λ} , the wavefunction

$$\begin{bmatrix} \hat{v}_{\lambda}^{*}(\boldsymbol{r}) \\ \hat{u}_{\lambda}^{*}(\boldsymbol{r}) \end{bmatrix}, \qquad (2.12)$$

is belonging to $-\hat{E}_{\lambda}$. They satisfy the following relations

$$\int_{\boldsymbol{r}} d\boldsymbol{r} \left\{ \hat{u}^{\dagger}_{\lambda}(\boldsymbol{r}) \hat{u}_{\lambda'}(\boldsymbol{r}) + \hat{v}^{\dagger}_{\lambda}(\boldsymbol{r}) \hat{v}_{\lambda'}(\boldsymbol{r}) \right\} = \delta_{\lambda,\lambda'} \hat{\sigma}_{0}, \quad (2.13)$$

$$\int d\boldsymbol{r} \left\{ \hat{u}^{\dagger}_{\lambda}(\boldsymbol{r}) \hat{v}^{*}_{\lambda'}(\boldsymbol{r}) + \hat{v}^{\dagger}_{\lambda}(\boldsymbol{r}) \hat{u}^{*}_{\lambda'}(\boldsymbol{r}) \right\} = \hat{0}, \qquad (2.14)$$

$$\sum_{\lambda}' \left\{ \hat{u}_{\lambda}(\boldsymbol{r}) \hat{u}_{\lambda}^{\dagger}(\boldsymbol{r}') + \hat{v}_{\lambda}^{*}(\boldsymbol{r}) \hat{v}_{\lambda}^{t}(\boldsymbol{r}') \right\} = \delta(\boldsymbol{r} - \boldsymbol{r}') \hat{\sigma}_{0},$$
(2.15)

$$\sum_{\lambda}' \left\{ \hat{u}_{\lambda}(\boldsymbol{r}) \hat{v}_{\lambda}^{\dagger}(\boldsymbol{r}') + \hat{v}_{\lambda}^{*}(\boldsymbol{r}) \hat{u}_{\lambda}^{t}(\boldsymbol{r}') \right\} = \hat{0}, \qquad (2.16)$$

where \sum_{λ}' is a summation over λ with positive eigenvalues. The local charge density is defined by

$$P(\boldsymbol{r},\tilde{t}) = -e\,\tilde{c}^{\dagger}(\boldsymbol{r},\tilde{t})\,\tilde{c}(\boldsymbol{r},\tilde{t}),\qquad(2.17)$$

where \tilde{t} is a time. The current conservation low implies,

$$\frac{\partial}{\partial \tilde{t}} P(\boldsymbol{r}, \tilde{t}) + \nabla \cdot \boldsymbol{J}(\boldsymbol{r}, \tilde{t}) = 0.$$
(2.18)

The Josephson current between the two superconductors is calculated from the expectation value of Eq. (2.18)

$$\boldsymbol{J}(\boldsymbol{r}) = \frac{e}{4mi} \lim_{\boldsymbol{r}' \to \boldsymbol{r}} \left(\nabla_{\boldsymbol{r}'} - \nabla_{\boldsymbol{r}} \right) T \sum_{\omega_n} \operatorname{Tr} \check{\mathcal{G}}_{\omega_n}(\boldsymbol{r}, \boldsymbol{r}'), \tag{2.19}$$

$$\tilde{\mathcal{G}}_{\omega_n}(\boldsymbol{r},\boldsymbol{r}') = \sum_{\lambda}' \left[\begin{bmatrix} \hat{u}_{\lambda}(\boldsymbol{r}) \\ \hat{v}_{\lambda}(\boldsymbol{r}) \end{bmatrix} \begin{bmatrix} i\omega_n \hat{\sigma}_0 - \hat{E}_{\lambda} \end{bmatrix}^{-1} \begin{bmatrix} \hat{u}_{\lambda}(\boldsymbol{r}') \\ \hat{v}_{\lambda}(\boldsymbol{r}') \end{bmatrix}^{\dagger} + \begin{bmatrix} \hat{v}_{\lambda}^*(\boldsymbol{r}) \\ \hat{u}_{\lambda}^*(\boldsymbol{r}) \end{bmatrix} \begin{bmatrix} i\omega_n \hat{\sigma}_0 + \hat{E}_{\lambda} \end{bmatrix}^{-1} \begin{bmatrix} \hat{v}_{\lambda}^*(\boldsymbol{r}') \\ \hat{u}_{\lambda}^*(\boldsymbol{r}') \end{bmatrix}^{\dagger} \right], \quad (2.20)$$

where T is a temperature, $\check{\mathcal{G}}_{\omega_n}(\boldsymbol{r}, \boldsymbol{r}')$ is the Matsubara Green function of the SNS junctions and $\check{\cdots}$ indicates 4×4 matrices. On the derivation of Eq. (2.19), we have assumed that the amplitude of the pair potential is much smaller than the Fermi energy μ_F .

In the superconductors, we assume that the all potentials are uniform. Thus the BdG equation in Eq. (2.10) is given in the Fourier representation,

$$\begin{bmatrix} \xi_{k} \hat{\sigma}_{0} & \hat{\Delta}(k) \\ -\hat{\Delta}^{*}(-k) & -\xi_{k} \hat{\sigma}_{0} \end{bmatrix} \begin{bmatrix} \hat{u}_{k} \\ \hat{v}_{k} \end{bmatrix} = \begin{bmatrix} \hat{u}_{k} \\ \hat{v}_{k} \end{bmatrix} \hat{E}_{k}, \qquad (2.21)$$

where $\xi_{\boldsymbol{k}} = \boldsymbol{k}^2/(2m) - \mu_F$ and

$$\hat{\Delta}(\boldsymbol{r}-\boldsymbol{r}') = \sum_{\boldsymbol{k}} \hat{\Delta}(\boldsymbol{k}) e^{i\boldsymbol{k}\cdot(\boldsymbol{r}-\boldsymbol{r}')}, \qquad (2.22)$$

$$\hat{\Delta}(\mathbf{k}) = \begin{cases} i d_0(\mathbf{k}) \hat{\sigma}_2 & \text{singlet} \\ i (\mathbf{d}(\mathbf{k}) \cdot \hat{\boldsymbol{\sigma}}) \hat{\sigma}_2 & \text{triplet} \end{cases}$$
(2.23)

Since relations

$$d_0(-\boldsymbol{k}) = d_0(\boldsymbol{k}),\tag{2.24}$$

$$\boldsymbol{d}(-\boldsymbol{k}) = -\boldsymbol{d}(\boldsymbol{k}),\tag{2.25}$$

are satisfied in the momentum space, one finds

$$-\hat{\Delta}^t(-\boldsymbol{k}) = \hat{\Delta}(\boldsymbol{k}). \tag{2.26}$$

When $z < z' \le 0$, the Green function can be calculated as

$$\tilde{\mathcal{G}}_{\omega_{n}}(\boldsymbol{r},\boldsymbol{r}') = -im\omega_{n}\sum_{\boldsymbol{p}}\chi_{\boldsymbol{p}}(\boldsymbol{\rho})\,\chi_{\boldsymbol{p}}^{*}(\boldsymbol{\rho}')\check{\Phi}_{L} \\
\times \left[\left\{ \begin{pmatrix} \hat{u}_{+}^{e} \\ \hat{v}_{+}^{e} \end{pmatrix}\hat{K}_{p}(k_{+}^{e},z) + \begin{pmatrix} \hat{u}_{+}^{h} \\ \hat{v}_{+}^{h} \end{pmatrix}\hat{K}_{p}(k_{+}^{h},z)\hat{a}_{1} + \begin{pmatrix} \hat{u}_{-}^{e} \\ \hat{v}_{-}^{e} \end{pmatrix}\hat{K}_{p}(-k_{-}^{e},z)\hat{b}_{1} \right\}\hat{K}_{p}(-k_{+}^{e},z')\left(\begin{pmatrix} k_{1,+}^{e} & 0 \\ 0 & k_{2,+}^{e} \end{pmatrix}^{-1}\hat{\Omega}_{+}^{-1}\left(\begin{pmatrix} \hat{u}_{+}^{e} \\ \hat{v}_{+}^{e} \end{pmatrix}^{\dagger} \\
+ \left\{ \begin{pmatrix} \hat{u}_{-}^{h} \\ \hat{v}_{-}^{h} \end{pmatrix}\hat{K}_{p}(-k_{-}^{h},z) + \begin{pmatrix} \hat{u}_{-}^{e} \\ \hat{v}_{-}^{e} \end{pmatrix}\hat{K}_{p}(-k_{-}^{e},z)\hat{a}_{2}\left(\begin{pmatrix} \hat{u}_{+}^{h} \\ \hat{v}_{+}^{h} \end{pmatrix}\hat{K}_{p}(k_{+}^{h},z)\hat{b}_{2} \right\}\hat{K}_{p}(k_{-}^{h},z')\left(\begin{pmatrix} k_{1,-}^{h} & 0 \\ 0 & k_{2,-}^{h} \end{pmatrix}^{-1}\hat{\Omega}_{-}^{-1}\left(\begin{pmatrix} \hat{u}_{-}^{h} \\ \hat{v}_{-}^{h} \end{pmatrix}^{\dagger} \right] \\
\times \check{\Phi}_{L}^{*},$$
(2.27)

with

$$\boldsymbol{q}_{\pm} = i\boldsymbol{d}_{\pm} \times \boldsymbol{d}_{\pm}^{*}, \qquad (2.35)$$

$$k_{l,\pm}^e = \sqrt{2m(\mu_F - \epsilon(\boldsymbol{p}) + i\Omega_{l,\pm})}, \qquad (2.28)$$

$$k_{l,\pm}^{h} = \sqrt{2m(\mu_F - \epsilon(\mathbf{p}) - i\Omega_{l,\pm})}, \qquad (2.29)$$

$$\Omega_{l,\pm} = \sqrt{\omega_n^2 + |\Delta_{l,\pm}|^2}, \qquad (2.30)$$

$$\epsilon(\mathbf{p}) = \frac{\mathbf{p}}{2m},\tag{2.31}$$

$$d_{0,\pm} = d_0(\boldsymbol{p}, \pm k_z), \qquad (2.32)$$

$$d_{\pm} = d(\boldsymbol{p}, \pm k_z), \qquad (2.33)$$

$$\hat{\Delta}_{\pm} = \begin{cases} id_{0,\pm}\hat{\sigma}_2 & \text{singlet} \\ i(\boldsymbol{d}_{\pm}\cdot\hat{\boldsymbol{\sigma}})\hat{\sigma}_2 & \text{triplet} \end{cases},$$
(2.34)

$$\hat{K}_p(k,z) = \begin{pmatrix} e^{ik_1 z} & 0\\ 0 & e^{ik_2 z} \end{pmatrix}, \qquad (2.36)$$

0

ik1 2

$$\hat{\Omega}_{\pm} = \begin{pmatrix} \Omega_{1,\pm} & 0\\ 0 & \Omega_{2,\pm} \end{pmatrix}, \qquad (2.37)$$

$$\check{\Phi}_j = \begin{pmatrix} e^{i\varphi_j}\hat{\sigma}_0 & 0\\ 0 & e^{-i\varphi_j}\hat{\sigma}_0 \end{pmatrix}, \qquad (2.38)$$

$$\chi_{\boldsymbol{p}}(\boldsymbol{\rho}) = \frac{\exp(i\boldsymbol{p} \cdot \boldsymbol{\rho})}{\sqrt{S_J}},\tag{2.39}$$

where φ_j for j = L or R is the phase of the superconductor, $\boldsymbol{p} = (k_x, k_y)$ and $\boldsymbol{\rho} = (x, y)$. The amplitude of the pair potential for unitary states is defined by

$$|\Delta_{l,\pm}| = |\Delta_{\pm}| = \begin{cases} |d_{0,\pm}| & \text{singlet} \\ |\boldsymbol{d}_{\pm}| & \text{triplet} \end{cases}.$$
 (2.40)

In unitary states, these amplitudes are independent of l, where l indicates the spin configuration of a quasiparticle. The amplitude of the pair potential depends on the spin configuration of a quasiparticle in nonunitary states,

$$|\Delta_{l,\pm}| = \begin{cases} \sqrt{|\mathbf{d}_{\pm}|^2 + |\mathbf{q}_{\pm}|} & (l=1) \\ \sqrt{|\mathbf{d}_{\pm}|^2 - |\mathbf{q}_{\pm}|} & (l=2) \end{cases}.$$
 (2.41)

In Eqs. (2.28) and (2.29), $k_{l,\pm}^{e(h)}$ is the wavenumber in the electron (hole) branch for *l*-th spin state. In the following, we approximately describe these wavenumbers as $k_{l,\pm}^{e(h)} \approx k_z = \sqrt{2m(\mu_F - \epsilon(\mathbf{p}))}$ as shown in Eqs.(2.32) and (2.33), where $(\mathbf{p}, \pm k_z)$ is the wavenumber on the Fermi surface. The *l*-th column of

$$\begin{pmatrix} \hat{u}_{\pm}^{e(h)} \\ \hat{v}_{\pm}^{e(h)} \end{pmatrix}, \qquad (2.42)$$

corresponds to the wavefunction of l-th spin state in the electron (hole) branch. The reflection coefficients from the left superconductor to the left superconductor are defined in a matrix form³³

$$\hat{a}_{j=1,2} = \begin{pmatrix} a_j(1,1) & a_j(1,2) \\ a_j(2,1) & a_j(2,2) \end{pmatrix}, \qquad (2.43)$$

$$\hat{b}_{j=1,2} = \begin{pmatrix} b_j(1,1) & b_j(1,2) \\ b_j(2,1) & b_j(2,2) \end{pmatrix}.$$
 (2.44)

The ARC from the *l*-th spin state in the electron (hole) branch to the *l'*-th spin state in the hole (electron) branch is denoted by $\hat{a}_1(l', l)$, $(\hat{a}_2(l', l))$. In the same way, $\hat{b}_1(l', l)$ $(\hat{b}_2(l', l))$ is the normal reflection coefficient from the *l*th spin state in the electron (hole) branch to the *l'*-th spin state in the electron (hole) branch. These reflection coefficients depend on \boldsymbol{p} which indicates the propagating channel at the left NS interface. Substituting Eq. (2.27) into Eq. (2.19), the Josephson current becomes

$$J = \frac{ie}{2} \sum_{\mathbf{p}} T \sum_{\omega_n} \operatorname{Tr} \omega_n$$
$$\times \left[\begin{pmatrix} \hat{u}_+^h \\ \hat{v}_+^h \end{pmatrix} \hat{a}_1 \hat{\Omega}_+^{-1} \begin{pmatrix} \hat{u}_+^e \\ \hat{v}_+^e \end{pmatrix}^{\dagger} - \begin{pmatrix} \hat{u}_-^e \\ \hat{v}_-^e \end{pmatrix} \hat{a}_2 \hat{\Omega}_-^{-1} \begin{pmatrix} \hat{u}_-^h \\ \hat{v}_-^h \end{pmatrix}^{\dagger} \right]. \quad (2.45)$$

The expression of the Josephson current in Eq. $(2.45)^{34}$ is an extension of the Furusaki-Tsukada formula³³ for *s*-wave junctions.

Throughout this paper, we use a representation

$$\begin{pmatrix} \hat{u}^{e}_{\pm} \\ \hat{v}^{e}_{\pm} \end{pmatrix} = \begin{pmatrix} u_{\pm} \hat{\sigma}_{0} \\ \lambda^{\dagger}_{\pm} \\ v_{\pm} \frac{\hat{\Delta}^{\dagger}_{\pm}}{|\Delta_{\pm}|} \end{pmatrix}, \qquad (2.46)$$

$$\begin{pmatrix} \hat{u}_{\pm}^{h} \\ \hat{v}_{\pm}^{h} \end{pmatrix} = \begin{pmatrix} v_{\pm} \frac{\hat{\Delta}_{\pm}}{|\Delta_{\pm}|} \\ u_{\pm} \hat{\sigma}_{0} \end{pmatrix}, \qquad (2.47)$$

$$u_{\pm} = \sqrt{\frac{1}{2} \left(1 + \frac{\Omega_{\pm}}{\omega_n} \right)}, \qquad (2.48)$$

$$v_{\pm} = \sqrt{\frac{1}{2} \left(1 - \frac{\Omega_{\pm}}{\omega_n} \right)}, \qquad (2.49)$$

for unitary states. In unitary states, $\Delta_{l,\pm}$ is independent of *l* because of q = 0. For nonunitary states³¹, we use

$$\begin{pmatrix} \hat{u}^{e}_{\pm} \\ \hat{v}^{e}_{\pm} \end{pmatrix} = \begin{pmatrix} \hat{u}_{\pm} \\ \hat{\Delta}^{\dagger}_{\pm} \hat{v}_{\pm} \end{pmatrix}, \qquad (2.50)$$

$$\begin{pmatrix} \hat{u}_{\pm}^{h} \\ \hat{v}_{\pm}^{h} \end{pmatrix} = \begin{pmatrix} \hat{\Delta}_{\pm} \hat{v}_{\pm}^{*} \\ \hat{u}_{\pm}^{*} \end{pmatrix}, \qquad (2.51)$$

$$\hat{u}_{\pm} = Q_{\pm} \sum_{l=1}^{2} u_{l,\pm} \hat{S}_{l,\pm}, \qquad (2.52)$$

$$\hat{v}_{\pm} = Q_{\pm} \sum_{l=1}^{2} v_{l,\pm} \frac{\hat{S}_{l,\pm}}{|\Delta_{l,\pm}|}, \qquad (2.53)$$

$$u_{l,\pm} = \sqrt{\frac{1}{2} \left(1 + \frac{\Omega_{l,\pm}}{\omega_n} \right)}, \qquad (2.54)$$

$$v_{l,\pm} = \sqrt{\frac{1}{2} \left(1 - \frac{\Omega_{l,\pm}}{\omega_n} \right)}, \qquad (2.55)$$

$$(Q_{\pm})^{-2} = 8|\mathbf{q}_{\pm}|(|\mathbf{q}_{\pm}| + q_{3,\pm}), \qquad (2.56)$$

$$S_{l,\pm} = P_{l,\pm} \cdot t_l, \qquad (2.57)$$

$$P_{1,\pm} = |\boldsymbol{q}_{\pm}| \hat{\sigma}_0 + \boldsymbol{q}_{\pm} \cdot \hat{\boldsymbol{\sigma}}, \qquad (2.58)$$

$$P_{2,\pm} = |\boldsymbol{q}_{\pm}| \hat{\sigma}_0 - \boldsymbol{q}_{\pm} \cdot \hat{\boldsymbol{\sigma}}, \qquad (2.59)$$

$$\hat{t}_1 = \hat{\sigma}_0 + \hat{\sigma}_3,$$
 (2.60)

$$\hat{t}_2 = \hat{\sigma}_0 - \hat{\sigma}_3.$$
 (2.61)

In this paper, we consider four reflection processes to calculate \hat{a}_1 and \hat{a}_2 as shown in Fig. 2 (a) and neglect all higher-order terms. This approximation is justified when the potential barrier at the NS interfaces is large enough and the transmission probability in the normal segment is low enough. Thus in the normal segment, insulators or dirty normal metals are assumed. In order to estimate \hat{a}_1 and \hat{a}_2 , we calculate the transmission and the reflection coefficients at the single NS interface for fixed \boldsymbol{p} as shown in Appendix A. The ARC's in Fig. 2 (a) are given by

$$\hat{a}_{1}^{(1)}(\boldsymbol{p}) = \sum_{\boldsymbol{p}'} \hat{t}_{SN}^{hh}(\boldsymbol{p}, L) \cdot \hat{t}_{\boldsymbol{p}, \boldsymbol{p}'}^{h} \cdot \hat{r}_{NN}^{he}(\boldsymbol{p}', R) \cdot \hat{t}_{\boldsymbol{p}', \boldsymbol{p}}^{e} \cdot \hat{t}_{NS}^{ee}(\boldsymbol{p}, L),$$
(2.62)

$$\hat{a}_{1}^{(2)}(\boldsymbol{p}) = \sum_{\boldsymbol{p}'} \hat{t}_{SN}^{he}(\boldsymbol{p}, L) \cdot \hat{t}_{\boldsymbol{p}, \boldsymbol{p}'}^{e} \cdot \hat{r}_{NN}^{eh}(\boldsymbol{p}', R) \cdot \hat{t}_{\boldsymbol{p}', \boldsymbol{p}}^{h} \cdot \hat{t}_{NS}^{he}(\boldsymbol{p}, L),$$
(2.63)

$$\hat{a}_{2}^{(1)}(\boldsymbol{p}) = \sum_{\boldsymbol{p}'} \hat{t}_{SN}^{ee}(\boldsymbol{p}, L) \cdot \hat{t}_{\boldsymbol{p}, \boldsymbol{p}}^{e} \cdot \hat{r}_{NN}^{eh}(\boldsymbol{p}', R) \cdot \hat{t}_{\boldsymbol{p}', \boldsymbol{p}}^{h} \cdot \hat{t}_{NS}^{hh}(\boldsymbol{p}, L), \qquad (2.64)$$

$$\hat{a}_{2}^{(2)}(\boldsymbol{p}) = \sum_{\boldsymbol{p}'} \hat{t}_{SN}^{eh}(\boldsymbol{p}, L) \cdot \hat{t}_{\boldsymbol{p}, \boldsymbol{p}'}^{h} \cdot \hat{r}_{NN}^{he}(\boldsymbol{p}', R) \cdot \hat{t}_{\boldsymbol{p}', \boldsymbol{p}}^{e} \cdot \hat{t}_{NS}^{eh}(\boldsymbol{p}, L),$$
(2.65)

where $\hat{t}_{p',p}^{e(h)}$ is the transmission coefficient of the electronlike (holelike) quasiparticle in the normal conductor, and p' indicates the propagating channel at the right NS interface. The transmission coefficients in the normal metal are described by

$$\hat{t}^{e}_{\boldsymbol{p}',\boldsymbol{p}} = iv_{\boldsymbol{p}} e^{-ik'_{z}L_{N}} \int d\boldsymbol{\rho} \int d\boldsymbol{\rho}' \hat{\mathcal{G}}^{N,e}_{\omega_{n}}(\boldsymbol{\rho}', L_{N}; \boldsymbol{\rho}, 0) \chi^{*}_{\boldsymbol{p}'}(\boldsymbol{\rho}') \chi_{\boldsymbol{p}}(\boldsymbol{\rho}), \qquad (2.66)$$

$$\hat{t}^{h}_{\boldsymbol{p},\boldsymbol{p}'} = i v_{\boldsymbol{p}'} e^{i k'_{z} L_{N}} \int d\boldsymbol{\rho} \int d\boldsymbol{\rho}' \, \hat{\mathcal{G}}^{N,h}_{\omega_{n}}(\boldsymbol{\rho},0;\boldsymbol{\rho}',L_{N}) \chi^{*}_{\boldsymbol{p}}(\boldsymbol{\rho}) \chi_{\boldsymbol{p}'}(\boldsymbol{\rho}'), \qquad (2.67)$$

where $\hat{\mathcal{G}}_{\omega_n}^{N,e(h)}(\boldsymbol{r},\boldsymbol{r}')$ is the Green function of the normal conductor in the electron (hole) branch³⁷. The velocity of a quasiparicle in the z direction is $v_{\mathbf{p}}$ for the propagating channel with \boldsymbol{p} . We assume that the NS interface is sufficiently clean so that \boldsymbol{p} and \boldsymbol{p}' are conserved while the transmission and the reflection at the interfaces. In $\hat{a}_1^{(1)}$ in Eq. (2.62), a quasiparticle-wave is initially incident into the normal segment from the left superconductor through the channel specified by \boldsymbol{p} . After the Andreev reflection at the right NS interface, we assume that the reflected wave transmits to the left superconductor through the initial channel of \boldsymbol{p} . This is because a quasiparicle in the normal segment has the retro property under the time reversal symmetry³⁸. The two ARC's in Eq.(2.45) are given by $\hat{a}_1 = \hat{a}_1^{(1)} + \hat{a}_1^{(2)}$ and $\hat{a}_2 = \hat{a}_2^{(1)} + \hat{a}_2^{(2)}$.

By using Eqs. (2.45) and (2.62)-(2.65), we can derive a general expression of the Josephson current

$$J = ie \sum_{\boldsymbol{p}} \sum_{\boldsymbol{p}'} T \sum_{\omega_n} \operatorname{Tr} \\ \times \left[\hat{r}_{NN}^{eh}(\boldsymbol{p}, L) \cdot \hat{t}_{\boldsymbol{p}, \boldsymbol{p}'}^{h} \cdot \hat{r}_{NN}^{he}(\boldsymbol{p}', R) \cdot \hat{t}_{\boldsymbol{p}', \boldsymbol{p}}^{e} \\ - \hat{r}_{NN}^{he}(\boldsymbol{p}, L) \cdot \hat{t}_{\boldsymbol{p}, \boldsymbol{p}'}^{e} \cdot \hat{r}_{NN}^{eh}(\boldsymbol{p}', R) \cdot \hat{t}_{\boldsymbol{p}', \boldsymbol{p}}^{h} \right].$$
(2.68)

The reflection processes in Eq. (2.68) are summarized in Fig. 2 (b). Since the relations

$$\hat{t}^{e}_{-\boldsymbol{p},-\boldsymbol{p}'} = \left[\hat{t}^{h}_{\boldsymbol{p},\boldsymbol{p}'}\right]^{*},$$
 (2.69)

$$\hat{t}^{h}_{-\boldsymbol{p}',-\boldsymbol{p}} = \left[\hat{t}^{e}_{\boldsymbol{p}',\boldsymbol{p}}\right]^{*},$$
 (2.70)

$$\hat{r}_{NN}^{eh}(-\boldsymbol{p},R) = \left\{ \hat{r}_{NN}^{he}(\boldsymbol{p},R) \right\}^*,$$
 (2.71)

$$\hat{r}_{NN}^{he}(-\boldsymbol{p},L) = \left\{ \hat{r}_{NN}^{eh}(\boldsymbol{p},L) \right\}^*,$$
 (2.72)

are satisfied (see Appendices A and B), the Josephson current results in

$$J = -2e \operatorname{Im} \sum_{\boldsymbol{p}} \sum_{\boldsymbol{p}'} T \sum_{\omega_n} \operatorname{Tr} \\ \times \left[\hat{r}_{NN}^{eh}(\boldsymbol{p}, L) \cdot \hat{t}_{\boldsymbol{p}, \boldsymbol{p}'}^{h} \cdot \hat{r}_{NN}^{he}(\boldsymbol{p}', R) \cdot \hat{t}_{\boldsymbol{p}', \boldsymbol{p}}^{e} \right].$$
(2.73)

The formula in Eq. (2.73) can be applied to various Josephson junctions. For instance, it is possible to calculate the Josephson current in clean SIS junctions by using a relation $\hat{t}_{\boldsymbol{p},\boldsymbol{p}'}^{e(h)} \propto \delta_{\boldsymbol{p},\boldsymbol{p}'} \hat{\sigma}_0$. We also note that the two superconductors are not necessary to be identical to each other.

III. JOSEPHSON CURRENT FORMULA II

In this section, we show the ARC's of the superconductors in spin-singlet, spin-triplet unitary and spin-triplet nonunitary states because the Josephson current is described by the ARC's at the NS interfaces in Eq. (2.73).

Firstly, we consider the superconductor with the spinsinglet Copper pairs. The ARC's are given by

$$\hat{r}_{NN}^{eh}(\boldsymbol{p},L) = -i\hat{\Gamma}_{su}(\boldsymbol{p},L) e^{i\varphi_L}, \qquad (3.1)$$

$$\hat{r}_{NN}^{he}(\boldsymbol{p},R) = -i\hat{\Gamma}_{su}^{\dagger}(\boldsymbol{p},R) e^{-i\varphi_R}, \qquad (3.2)$$

$$\Gamma_{su}(\boldsymbol{p}, j) = i\Gamma_{su}(\boldsymbol{p}, j)\hat{\sigma}_2, \qquad (3.3)$$

$$\Gamma_{su}(\mathbf{p}, j) = \frac{k_z^2 K_+ d_{0,-}}{\Xi_{su}} \Big|_j, \qquad (3.4)$$

$$\Xi_{su} = (H^2 + \bar{k}_z^2) d_{0,+} d_{0,-} + H^2 K_+ K_-, \quad (3.5)$$

$$K_{\pm} = \Omega_{\pm} - |\omega_n|, \qquad (3.6)$$

$$\bar{k}_z = k_z / k_F \tag{3.7}$$

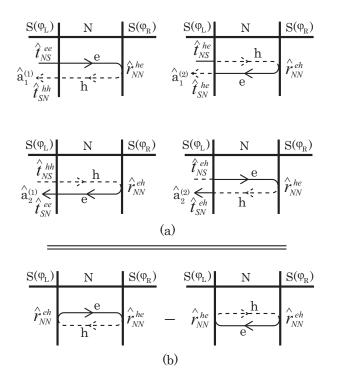


FIG. 2: Four reflection processes in (a) contribute to the Josephson current. The Josephson current calculated from the four reflection processes in (a) is summarized in the reflection processes in (b).

where $H = mV_b/k_F$ represents the strength of the potential barrier at the NS interface and j = L or R symbolically denote the character of the superconductors such as symmetries of the pair potential and orientation angles.

Secondly, the ARC's in spin-triplet unitary states are given by

$$\hat{r}_{NN}^{eh}(\boldsymbol{p},L) = -i\hat{\Gamma}_{tu}(\boldsymbol{p},L) e^{i\varphi_L}, \qquad (3.8)$$

$$\hat{r}_{NN}^{he}(\boldsymbol{p},R) = -i\hat{\Gamma}_{tu}^{\dagger}(\boldsymbol{p},R) e^{-i\varphi_R}, \qquad (3.9)$$

$$\hat{\Gamma}_{tu}(\boldsymbol{p},j) = i \boldsymbol{\Gamma}_{tu}(\boldsymbol{p},j) \cdot \hat{\boldsymbol{\sigma}} \, \hat{\sigma}_2, \qquad (3.10)$$

$$\Gamma_{tu}(\boldsymbol{p}, j) = \bar{k}_z^2 K_+ \\ \times \frac{\Xi_{tu} \boldsymbol{d}_- - (H^2 + \bar{k}_z^2) (\boldsymbol{d}_+^* \times \boldsymbol{d}_-) \times \boldsymbol{d}_-}{2} \Big| \quad , \quad (3.11)$$

$$\times \frac{\Xi_{tu}^2 - D_{tu} \cdot D_{tu}}{\Xi_{tu}^2 - \overline{D_{tu}} \cdot D_{tu}} \Big|_{j}, \quad (3.11)$$

$$\Xi_{tu} = (H^{-} + k_{\bar{z}}) d_{+} \cdot d_{-} + H^{-} K_{+} K_{-}, \qquad (3.12)$$

$$\boldsymbol{D}_{tu} = -i(\boldsymbol{H} + \boldsymbol{\kappa}_z)(\boldsymbol{a}_+ \times \boldsymbol{a}_-). \tag{3.13}$$

In unitary states, d_\pm often has a single component. In such case, one finds

$$\Gamma_{tu}(\boldsymbol{p}, j) = \bar{k}_z^2 K_+ \left. \frac{\boldsymbol{d}_-}{\Xi_{tu}} \right|_j, \qquad (3.14)$$

because of $d_+^* \times d_- = 0$.

Finally we show the ARC's in nonunitary states,

$$\hat{r}_{NN}^{eh}(\boldsymbol{p},L) = -i\hat{\Gamma}_{nu}(\boldsymbol{p},L) e^{i\varphi_L}, \qquad (3.15)$$

$$\hat{r}_{NN}^{eh}(\boldsymbol{p},R) = -i\Gamma_{nu}^{\dagger}(\boldsymbol{p},R) \,\mathrm{e}^{-i\varphi_R},\tag{3.16}$$

$$\Gamma_{nu} = i \Gamma_{nu}(\boldsymbol{p}, j) \cdot \hat{\boldsymbol{\sigma}} \, \hat{\sigma}_2, \qquad (3.17)$$

$$\Gamma_{nu}(\boldsymbol{p},j) = \bar{k}_z^2 \left. \frac{\boldsymbol{D}_{nu}}{\boldsymbol{D}_{nu} \cdot \boldsymbol{D}_{nu}} \right|_j, \qquad (3.18)$$

$$\boldsymbol{D}_{nu} = (H^2 + \bar{k}_z^2) \left\{ \frac{1}{2} \sum_l \frac{\boldsymbol{D}_{l,+}}{K_{l,+}} \right\} + H^2 \left\{ \frac{1}{2} \sum_l \frac{K_{l,-} \boldsymbol{D}_{l,+}}{|\Delta_l - |^2} \right\}, \quad (3.19)$$

$$D_{1,\pm} = d_{\pm}^* + i \frac{d_{\pm}^* \times q_{\pm}}{|q_{\pm}|},$$
 (3.20)

$$\boldsymbol{D}_{2,\pm} = \boldsymbol{d}_{\pm}^* - i \frac{\boldsymbol{d}_{\pm}^* \times \boldsymbol{q}_{\pm}}{|\boldsymbol{q}_{\pm}|}, \qquad (3.21)$$

$$K_{l,\pm} = \Omega_{l,\pm} - |\omega_n|. \tag{3.22}$$

Detail of the calculation is shown in Appendix A, where we derive the ARC's of the superconductors in nonunitary states. We do not show the derivation for unitary states because it is much simpler than that in nonunitary states. As shown in above equations, the expression of the ARC's in nonunitary states is very complicated. However if a relation

$$\boldsymbol{d} = \boldsymbol{d}_{+} = \boldsymbol{\nu} \boldsymbol{d}_{-}, \qquad (3.23)$$

$$\nu = 1 \text{ or } -1,$$
 (3.24)

is satisfied, the ARC's can be reduced to a rather simple expression

$$\hat{r}_{NN}^{eh}(\boldsymbol{p},L) = -i \left\{ \frac{\bar{k}_z^2}{2|\boldsymbol{q}|} \sum_{l=1}^2 \frac{\hat{P}_l}{\Xi_{nu}(l)} \right\} \hat{\Delta} \bigg|_L e^{i\varphi_L}, \qquad (3.25)$$

$$\hat{r}_{NN}^{he}(\boldsymbol{p},R) = -i\hat{\Delta}^{\dagger} \left\{ \frac{\bar{k}_z^2}{2|\boldsymbol{q}|} \sum_{l=1}^2 \frac{\hat{P}_l}{\Xi_{nu}(l)} \right\} \bigg|_R e^{-i\varphi_R}, \quad (3.26)$$

$$\Xi_{nu}(l) = H^2 \{ (1-\nu) |\omega_n| + (1+\nu)\Omega_l \} + \bar{k}_z^2 (|\omega_n| + \Omega_l).$$
(3.27)

The effects of the ZES's on the ARC's can be easily confirmed in Eqs. (3.5), (3.12) and (3.27). For instance in Eq. (3.27), we find in the limit of H >> 1 and $\omega_n \to 0$,

$$\Xi_{nu}(l) \to \begin{cases} 2H^2 |\Delta_l| & (\nu = 1) \\ \bar{k}_z^2 |\Delta_l| & (\nu = -1) \end{cases}.$$
(3.28)

In the absence of the ZES's ($\nu = 1$), the reflection coefficients proportional to $1/H^2$. On the other hand in the presence of the ZES's ($\nu = -1$), the reflection coefficients are independent of the barrier height. In this way, the low-temperature anomaly of the Josephson current is described by the ARC's. In the normal metal, the two Green functions in Eqs. (2.66) and (2.67) satisfy a relation as shown in Appendix B,

$$\mathcal{G}_{\omega_n}^{N,h}(\boldsymbol{r}',\boldsymbol{r}) = -\hat{\sigma}_2 \left[\hat{\mathcal{G}}_{\omega_n}^{N,e}(\boldsymbol{r},\boldsymbol{r}') \right]^{\dagger} \hat{\sigma}_2, \qquad (3.29)$$

because of the time reversal symmetry. The transmission coefficients can be parameterized by

$$\hat{\tau}(\boldsymbol{p}',\boldsymbol{p}) \equiv \tau_0(\boldsymbol{p}',\boldsymbol{p})\hat{\sigma}_0 + \boldsymbol{\tau}(\boldsymbol{p}',\boldsymbol{p})\cdot\hat{\boldsymbol{\sigma}}, \qquad (3.30)$$
$$= \sqrt{v_{\boldsymbol{p}}v_{\boldsymbol{p}'}} \int d\boldsymbol{\rho} \int d\boldsymbol{\rho}' \chi^*_{\boldsymbol{p}'}(\boldsymbol{\rho}')\chi_{\boldsymbol{p}}(\boldsymbol{\rho})$$
$$\times \hat{\mathcal{G}}^{N,e}_{\omega_n}(\boldsymbol{\rho}',L_N;\boldsymbol{\rho},0). \qquad (3.31)$$

Since the amplitude of the spin-orbit scattering is much smaller than that of the spin-independent transmission probability, we assume that

$$|\tau_0| \gg |\boldsymbol{\tau}|. \tag{3.32}$$

The conductance of the normal metal at T = 0 is given by

$$G_N = \lim_{\omega_n \to 0} \frac{e^2}{h} \operatorname{Tr} \sum_{\boldsymbol{p}, \boldsymbol{p}'} \hat{\tau}(\boldsymbol{p}', \boldsymbol{p}) \hat{\tau}^{\dagger}(\boldsymbol{p}', \boldsymbol{p}), \qquad (3.33)$$

$$\simeq \lim_{\omega_n \to 0} \frac{2e^2}{h} \sum_{\boldsymbol{p}, \boldsymbol{p}'} |\tau_0(\boldsymbol{p}', \boldsymbol{p})|^2.$$
(3.34)

By using Eq.(3.30), the Josephson current is rewritten as

$$J = -2e \operatorname{Im} \sum_{\boldsymbol{p}} \sum_{\boldsymbol{p}'} T \sum_{\omega_n} \operatorname{Tr} \\ \times \left[\hat{r}_{NN}^{eh}(\boldsymbol{p}, L) \cdot \hat{\sigma}_2 \{ \tau_0^* \hat{\sigma}_0 + \boldsymbol{\tau}^* \cdot \hat{\boldsymbol{\sigma}} \} \hat{\sigma}_2 \\ \cdot \hat{r}_{NN}^{he}(\boldsymbol{p}', R) \cdot \{ \tau_0 \hat{\sigma}_0 + \boldsymbol{\tau} \cdot \hat{\boldsymbol{\sigma}} \} \right].$$
(3.35)

Firstly we consider Josephson junctions where the two superconductors have the spin-singlet Cooper pairs. The Josephson current is given by

$$J_{SS} = 4e \sin \varphi T \sum_{\omega_n} \sum_{\boldsymbol{p}, \boldsymbol{p}'} \\ \times \Gamma_{su}(\boldsymbol{p}', R) |\tau_0(\boldsymbol{p}', \boldsymbol{p})|^2 \Gamma_{su}(\boldsymbol{p}, L), \qquad (3.36)$$

where $\varphi = \varphi_L - \varphi_R$.

Secondly we consider junctions where spin-triplet and spin-singlet superconductors are on the left and on the right hand sides, respectively. The Josephson current results in

$$J_{TS} = 4eT \sum_{\omega_n} \sum_{\boldsymbol{p}, \boldsymbol{p}'} \operatorname{Im} \times \left[e^{i\varphi} \Gamma_{su}(\boldsymbol{p}', R) \boldsymbol{W}(\boldsymbol{p}', \boldsymbol{p}) \cdot \boldsymbol{\Gamma}_t(\boldsymbol{p}, L) \right], \quad (3.37)$$
$$\boldsymbol{W}(\boldsymbol{p}', \boldsymbol{p}) = \left(\tau_0^* \boldsymbol{\tau} + \tau_0 \boldsymbol{\tau}^* + i \boldsymbol{\tau}^* \times \boldsymbol{\tau} \right) (\boldsymbol{p}', \boldsymbol{p}), \qquad (3.38)$$

where Γ_t represents Γ_{tu} in Eq. (3.11) or Γ_{nu} in Eq. (3.18). As shown in Eq. (3.38), the J_{TS} vanishes in the absence of the spin-orbit scattering in the normal metal^{29,30,31}.

Finally when the two superconductors have spin-triplet Cooper pairs, the Josephson current is given by

$$J_{TT} = 4eT \sum_{\omega_n} \sum_{\boldsymbol{p}, \boldsymbol{p}'} \operatorname{Im} \times \left[e^{i\varphi} \boldsymbol{\Gamma}_t(\boldsymbol{p}, L) \cdot \boldsymbol{\Gamma}_t^*(\boldsymbol{p}', R) |\tau_0(\boldsymbol{p}', \boldsymbol{p})|^2 \right].$$
(3.39)

The obtained formula in Eqs. (3.36), (3.37) and (3.39) are essentially the same as those in the previous results³¹ when the ZES's are not formed at the NS interfaces. However in the presence of the ZES's, the dependence of the Josephson current on temperatures in our results is drastically different from that in the previous one's. This is because the ARC's (Γ_{su} , Γ_{tu} and Γ_{nu}) describe the low-temperature anomaly of the Josephson current in the SNS junctions of anisotropic superconductors.

IV. CONCLUSION

On the basis of the mean-field theory of the superconductivity, we derive a formula for the Josephson current between two anisotropic superconductors. The Josephson current is expressed by the Andreev reflection coefficients at the junction interfaces. The contribution of the zero-energy bound states formed at the NS interfaces to the Josephson current is taken into account through these Andreev reflection coefficients. The formula can be applied to SIS and SNS junctions of the anisotropic superconductors with spin-singlet and spin-triplet Copper pairs.

Acknowledgements

The author is indebted to N. Tokuda, H. Akera and Y. Tanaka for useful discussion. We also thank N. Hatakenaka for sending their preprint.

APPENDIX A: TRANSMISSION AND REFLECTION COEFFICIENTS AT THE NS INTERFACE

We derive the transmission and the reflection coefficients at the left NS interface (z = 0), where the superconductor is in spin-triplet nonunitary states as shown in Fig. 3. In what follows, we calculate the coefficients after the analytic continuation (i.e., $E \rightarrow i\omega_n$) for $\omega_n > 0$. In the normal metal, a wavefunction of a quasiparticle can be described by

$$\Psi_{\boldsymbol{p}}^{N}(\boldsymbol{\rho},z) = \left[\begin{pmatrix} \hat{\alpha} \\ \hat{0} \end{pmatrix} e^{-ik_{z}z} + \begin{pmatrix} \hat{0} \\ \hat{\beta} \end{pmatrix} e^{ik_{z}z} + \begin{pmatrix} \hat{A} \\ \hat{0} \end{pmatrix} e^{ik_{z}z} + \begin{pmatrix} \hat{0} \\ \hat{B} \end{pmatrix} e^{-ik_{z}z} \right] \chi_{\boldsymbol{p}}(\boldsymbol{\rho}), \tag{A1}$$

where $\hat{\alpha}$ and $\hat{\beta}$ (\hat{A} and \hat{B}) are the amplitudes of incoming (outgoing) waves in the electron and the hole branches, respectively. In the same way, a wavefunction in the superconductor is given by

$$\begin{split} \Psi_{\boldsymbol{p}}^{S}(\boldsymbol{\rho},z) = \check{\Phi}_{L} \left[\begin{pmatrix} \hat{u}_{+} \\ \hat{\Delta}_{+}^{\dagger} \hat{v}_{+} \end{pmatrix} e^{ik_{z}z} \hat{\gamma} + \begin{pmatrix} \hat{\Delta}_{-} \hat{v}_{-}^{*} \\ \hat{u}_{-}^{*} \end{pmatrix} e^{-ik_{z}z} \hat{\delta} + \begin{pmatrix} \hat{u}_{-} \\ \hat{\Delta}_{-}^{\dagger} \hat{v}_{-} \end{pmatrix} e^{-ik_{z}z} \hat{C} \\ &+ \begin{pmatrix} \hat{\Delta}_{+} \hat{v}_{+}^{*} \\ \hat{u}_{+}^{*} \end{pmatrix} e^{ik_{z}z} \hat{D} \right] \chi_{\boldsymbol{p}}(\boldsymbol{\rho}), \end{split}$$
(A2)

where $\hat{\gamma}$ and $\hat{\delta}$ (\hat{C} and \hat{D}) are the amplitudes of incoming (outgoing) waves in the electron and the hole branches, respectively. We note that $\hat{\alpha}$, $\hat{\beta}$, $\hat{\gamma}$ and $\hat{\delta}$ have only diagonal elements.

Γ

The two wavefunctions satisfy a continuity-condition at the left NS interface,

$$\boldsymbol{\Psi}_{\boldsymbol{p}}^{N}(\boldsymbol{\rho},0) = \boldsymbol{\Psi}_{\boldsymbol{p}}^{S}(\boldsymbol{\rho},0), \tag{A3}$$

$$\frac{\partial}{\partial z} \Psi_{\boldsymbol{p}}^{N}(\boldsymbol{\rho}, z) \bigg|_{z=0} - 2m V_{b} \Psi_{\boldsymbol{p}}^{N}(\boldsymbol{\rho}, 0) = \frac{\partial}{\partial z} \Psi_{\boldsymbol{p}}^{S}(\boldsymbol{\rho}, z) \bigg|_{z=0}.$$
(A4)

From Eqs. (A3) and (A4), we obtain the transmission and the reflection coefficients

$$\hat{t}_{SN}^{ee}(\boldsymbol{p},L) = \bar{k}_z \,\kappa \,\hat{u}_-^{-1} \,\hat{Z}_2^{\dagger} \,\hat{\xi}_{2,+}^{\dagger} \,\,\mathrm{e}^{-i\varphi_L/2},\tag{A5}$$

$$\hat{t}_{SN}^{eh}(\boldsymbol{p},L) = \bar{k}_z H \,\hat{u}_{-}^{-1} \,\hat{Z}_2^{\dagger} \,\,\mathrm{e}^{i\varphi_L/2}, \tag{A6}$$

$$\hat{t}_{SN}^{he}(\boldsymbol{p},L) = -k_z H \left(\hat{u}_+^*\right)^{-1} Z_1 e^{-i\varphi_L/2}, \qquad (A7)$$

$$\hat{t}_{SN}^{hh}(\boldsymbol{p},L) = \bar{k} \kappa^* \left(\hat{u}_+^*\right)^{-1} \hat{Z} \hat{\xi} e^{i\varphi_L/2} \qquad (A8)$$

$$\begin{aligned} t_{SN}^{ee}(\boldsymbol{p},L) &= k_z \,\kappa^* \, \left(u_+^* \right) \qquad Z_1 \,\xi_{2,-} \, \mathrm{e}^{i\varphi_L/2}, \end{aligned} \tag{A8} \\ \hat{r}_{SS}^{eh}(\boldsymbol{p},L) &= - \,\hat{u}_-^{-1} \hat{\Delta}_- \, \hat{v}_-^* \end{aligned}$$

$$-i\frac{H^2}{\omega_n}\hat{u}_{-}^{-1}\hat{Z}_2^{\dagger} (\hat{u}_{-}^t)^{-1}\hat{\Omega}_{-}, \qquad (A9)$$

$$\hat{r}_{SS}^{he}(\boldsymbol{p},L) = -\left(\hat{u}_{+}^{*}\right)^{-1}\hat{\Delta}_{+}^{\dagger}\hat{v}_{+} \\ -i\frac{H^{2}}{\omega_{n}}\left(\hat{u}_{+}^{*}\right)^{-1}\hat{Z}_{1}\left(\hat{u}_{-}^{\dagger}\right)^{-1}\hat{\Omega}_{+}, \qquad (A10)$$

$$\hat{r}_{NN}^{eh}(\boldsymbol{p},L) = -i\bar{k}_z^2 \hat{Z}_2^{\dagger} e^{i\varphi_L}, \qquad (A11)$$

$$\hat{r}_{NN}^{he}(\boldsymbol{p},L) = -i\bar{k}_z^2 \hat{Z}_1 \ \mathrm{e}^{-i\varphi_L},$$
 (A12)

$$\hat{t}_{NS}^{ee}(\boldsymbol{p},L) = \frac{\bar{k}_{z}\kappa}{\omega_{n}} \hat{Z}_{2}^{\dagger} \hat{\xi}_{2,+}^{\dagger} \left(\hat{u}_{+}^{\dagger}\right)^{-1} \hat{\Omega}_{+} e^{i\varphi_{L}/2}, \quad (A13)$$

$$\hat{t}_{NS}^{eh}(\boldsymbol{p},L) = -\frac{\bar{k}_z H}{\omega_n} \hat{Z}_2^{\dagger} \left(\hat{u}_-^t\right)^{-1} \hat{\Omega}_- e^{i\varphi_L/2}, \quad (A14)$$

$$\hat{t}_{NS}^{he}(\boldsymbol{p},L) = \frac{k_z H}{\omega_n} \hat{Z}_1 \left(\hat{u}_+^{\dagger} \right)^{-1} \hat{\Omega}_+ \ \mathrm{e}^{-i\varphi_L/2} \qquad (A15)$$

$$\hat{t}_{NS}^{hh}(\boldsymbol{p},L) = \frac{k_z \kappa^*}{\omega_n} \hat{Z}_1 \,\hat{\xi}_{2,-} \left(\hat{u}_+^t\right)^{-1} \hat{\Omega}_- \,\mathrm{e}^{-i\frac{\varphi_L}{2}}, \quad (A16)$$

$$\hat{r}_{NN}^{he}(-\boldsymbol{p},L) = \left[\hat{r}_{NN}^{eh}(\boldsymbol{p},L)\right]^*.$$
(A17)

Here we define

$$\hat{\xi}_{1,\pm} = \left(\frac{1}{2|\boldsymbol{q}_{\pm}|} \sum_{l=1}^{2} \frac{K_{l,\pm}}{|\Delta_{l,\pm}|^2} \hat{P}_{l,\pm}\right) \hat{\Delta}_{\pm}, \quad (A18)$$

$$\hat{\xi}_{2,\pm} = \left(\frac{1}{2|\boldsymbol{q}_{\pm}|} \sum_{l=1}^{2} \frac{\hat{P}_{l,\pm}}{K_{l,\pm}}\right) \hat{\Delta}_{\pm}, \tag{A19}$$

$$\hat{Z}_1 = \left[H^2 \hat{\xi}_{1,+} + |\kappa|^2 \hat{\xi}_{2,-} \right]^{-1}, \qquad (A20)$$

$$\hat{Z}_2 = \left[H^2 \hat{\xi}_{1,-} + |\kappa|^2 \hat{\xi}_{2,+} \right]^{-1}, \qquad (A21)$$

$$\kappa = \bar{k}_z + iH. \tag{A22}$$

In the same way, the ARC's at the right NS interface are given by

$$\hat{r}_{NN}^{he}(\boldsymbol{p},R) = -i\bar{k}_{z}^{2}\hat{Z}_{2} e^{-i\varphi_{R}},$$
 (A23)

$$\hat{r}_{NN}^{eh}(-\boldsymbol{p},R) = \left[\hat{r}_{NN}^{he}(\boldsymbol{p},R)\right]^{*}.$$
 (A24)

On the derivation, we use identities,

$$\hat{S}_{l,\pm}^{\dagger} \cdot \hat{S}_{l',\pm} = \frac{t_l}{2Q_{\pm}^2} \,\delta_{l,l'}, \qquad (A25)$$

$$\hat{S}_{l,\pm} \cdot \hat{S}_{l',\pm}^{\dagger} = \frac{\hat{P}_{l,\pm}}{2|\boldsymbol{q}_{\pm}|Q_{\pm}^2} \,\delta_{l,l'}, \qquad (A26)$$

$$\hat{P}_{l,\pm} \cdot \hat{P}_{l',\pm} = 2|\boldsymbol{q}_{\pm}| \hat{P}_{l,\pm} \,\delta_{l,l'},$$
 (A27)

$$\hat{S}_{l,\pm}^{\dagger} \cdot \hat{\Delta}_{\pm} \cdot \hat{\Delta}_{\pm}^{\dagger} \cdot \hat{S}_{l',\pm} = \frac{|\Delta_{l,\pm}|^2}{2Q_{\pm}^2} \hat{t}_l \,\delta_{l,l'},\tag{A28}$$

$$\hat{\Delta}_{\pm}^{\dagger} \cdot \hat{S}_{l,\pm} \cdot \hat{S}_{l',\pm}^{\dagger} \cdot \hat{\Delta}_{\pm} = \frac{|\Delta_{l,\pm}|^2}{2|\boldsymbol{q}_{\pm}|Q_{\pm}^2} \hat{P}_{l,\pm}^* \,\delta_{l,l'}, \qquad (A29)$$

$$\hat{\Delta}_{\pm} \cdot \hat{P}_{l,\pm}^* = \hat{P}_{l,\pm} \cdot \hat{\Delta}_{\pm}, \qquad (A30)$$

$$\hat{P}_{l,\pm} \cdot \hat{\Delta}_{\pm} \cdot \hat{\Delta}_{\pm}^{\dagger} = |\Delta_{l,\pm}|^2 \hat{P}_{l,\pm}.$$
(A31)

The ARC's of superconductors in unitary states can be calculated in the same way. The derivation of the ARC's in unitary states is much simpler than that in nonunitary states.

Superconductor

 ϕ_{L}

Normal Conductor

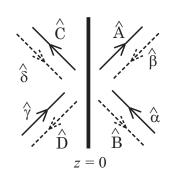
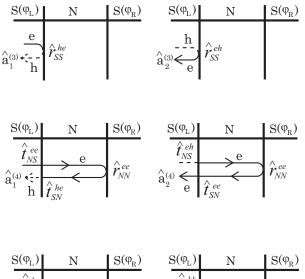


FIG. 3: Amplitudes of incoming and outgoing waves at the left NS interface.

In addition to the four reflection processes shown in Fig. 2(a), six reflection processes can be considered for \hat{a}_1 and \hat{a}_2 as shown in Fig. 4. By using the coefficients in Eqs. (A5)-(A16), it is possible to show that these six processes do not contribute to the Josephson current.



D(+L)	IN	$O(\Psi_R)$	D(+L)	IN	$O(\Psi_R)$
\hat{t}_{NS}^{he} $\hat{a}_{1}^{(5)} \leftarrow \hat{t}_{NS}$ h	\dot{t}_{SN}^{hh}	$\hat{\mathcal{V}}_{NN}^{hh}$	\hat{t}_{NS}^{hh} $\hat{a}_{2}^{(5)} \stackrel{\leftarrow}{\leftarrow} e$	\hat{t}_{SN}^{eh}	$\hat{\mathcal{V}}_{NN}^{hh}$

FIG. 4: Reflection processes included in the coefficients \hat{a}_1 and \hat{a}_2 . These processes, however, do not contribute to the Josephson current.

APPENDIX B: TRANSMISSION COEFFICIENTS IN NORMAL METAL

Since the amplitude of the pair potential in the normal metal is taken to be zero, the BdG equation in Eq.(2.10) is decoupled into two equations,

$$\hat{h}_0(\boldsymbol{r})\hat{u}_\lambda = \hat{u}_\lambda \hat{E}_\lambda \tag{B1}$$

$$-\hat{h}_0^*(\boldsymbol{r})\hat{v}_\lambda = \hat{v}_\lambda \hat{E}_\lambda. \tag{B2}$$

The Green function in the normal metal obeys the equation,

$$i\omega_n\hat{\sigma}_0 - \hat{h}_0(\boldsymbol{r}))\hat{\mathcal{G}}^{N,e}_{\omega_n}(\boldsymbol{r},\boldsymbol{r}') = \delta(\boldsymbol{r}-\boldsymbol{r}')\hat{\sigma}_0,$$
 (B3)

$$(i\omega_n\hat{\sigma}_0 + \hat{h}_0^*(\boldsymbol{r}))\hat{\mathcal{G}}^{N,h}_{\omega_n}(\boldsymbol{r},\boldsymbol{r}') = \delta(\boldsymbol{r}-\boldsymbol{r}')\hat{\sigma}_0.$$
(B4)

The Green function in the two branch are represented by

$$\hat{\mathcal{G}}^{N,e}_{\omega_n}(\boldsymbol{r},\boldsymbol{r}') = \sum_{\lambda} \hat{u}_{\lambda}(\boldsymbol{r}) \left[i\omega_n \hat{\sigma}_0 - \hat{E}_{\lambda} \right]^{-1} \hat{u}^{\dagger}_{\lambda}(\boldsymbol{r}'), \quad (B5)$$

$$\hat{\mathcal{G}}^{N,h}_{\omega_n}(\boldsymbol{r},\boldsymbol{r}') = -\left[\hat{\mathcal{G}}^{N,e}_{\omega_n}(\boldsymbol{r},\boldsymbol{r}')\right]^*, \qquad (B6)$$

where we use the complex conjugate of Eq. (B1) for the Green function in the hole branch. By using Eqs.(2.66) and (2.67), we can show relations

$$\hat{t}^e_{-\boldsymbol{p},-\boldsymbol{p}'} = \left[\hat{t}^h_{\boldsymbol{p},\boldsymbol{p}'}\right]^*, \qquad (B7)$$

$$\hat{t}^{h}_{-\boldsymbol{p}',-\boldsymbol{p}} = \left[\hat{t}^{e}_{\boldsymbol{p}',\boldsymbol{p}}\right]^{*}.$$
 (B8)

When the time-reversal symmetry holds in the normal metal, we find

$$\hat{h}_0^*(\boldsymbol{r})i\hat{\sigma}_2\hat{u}_\lambda = i\hat{\sigma}_2\hat{u}_\lambda\hat{E}_\lambda.$$
(B9)

The Green function in the hole branch is described by that in the electron branch,

$$\hat{\mathcal{G}}^{N,h}_{\omega_n}(\boldsymbol{r}',\boldsymbol{r}) = -\hat{\sigma}_2 \left[\hat{\mathcal{G}}^{N,e}_{\omega_n}(\boldsymbol{r},\boldsymbol{r}') \right]^{\dagger} \hat{\sigma}_2.$$
(B10)

- * Electronic address: asano@eng.hokudai.ac.jp
- ¹ J. G. Bednorz ans K. A. Müller, Z Phys. B **64**, 189 (1986).
- ² M. Sigrist and T. M. Rice, J. Phys. Soc. Jpn. **61**, 4283 (1992); Rev. Mod. Phys. **67**, 503 (1995).
- ³ D. A. Wollman, D. J. Van Harlingen, W. C. Lee, D. M. Ginsberg, and A. J. Leggett, Phys. Rev. Lett. **71**, 2134 (1993).
- ⁴ S. Kashiwaya and Y. Tanaka, Rep. Prog. Phys. **63**, 1641 (2001).
- ⁵ T. Löfwander, V. S. Shumeiko, and G. Wendin, Supercond. Sci. Technol. **14** R53 (2001).
- ⁶ S. Yip, Phys. Rev. B **52**, 3087 (1995).
- ⁷ C. Bruder, A. van Otterlo, and G. T. Zimanyi, Phys. Rev. B **51**, 12 904 (1995).
- ⁸ A. B. Kuklov, Phys. Rev. B **52**, 6729 (1995).
- ⁹ Y. S. Barash, H. Burkhardt, and D. Rainer, Phys. Rev. Lett. **77**, 4070 (1996).
- ¹⁰ Y. Tanaka and S. Kashiwaya, Phys. Rev. B **53**, R11957 (1996).
- ¹¹ M. P. Samanta and S. Datta, Phys. Rev. B 55, R8689 (1997).
- ¹² R. A. Riedel and P. F. Bagwell, Phys. Rev. B 57, 6084 (1998).
- ¹³ A. A. Golubov, M. Y. Kupriyanov, Pis'ma Zh. Eksp. Teor. fiz **69**, 242 (1999). [Sov. Phys. JETP Lett. **69**, 262 (1999).]
- ¹⁴ M. Fogelstöm, S. Yip, and J. Kurkijärvi, Physica C 294, 289 (1998).
- ¹⁵ W. Zhang, Phys. Rev. B **52**, 3772 (1995).
- ¹⁶ J. -X. Zhu, Z. D. Wang, and H. X. Tang, Phys. Rev. B 54, 7354 (1996).
- ¹⁷ Y. Ohashi, J. Phys. Soc. Jpn. **65**, 823 (1996).
- ¹⁸ M. Matsumoto and H. Shiba, J. Phys. Soc. Jpn. **64**, 4867 (1995).
- ¹⁹ Y. Nagato and K. Nagai, Phys. Rev. B **51**, 16254 (1995).
- ²⁰ Y. Asano, Phys. Rev. B, **63**, 052512 (2001); Phys. Rev. B, **64**, 014511 (2001).
- ²¹ C. R. Hu, Phys. Rev. Lett. **72**, 1526 (1994).
- ²² J. Y. T. Wei, N. -C. Yeh, D. F. Garrigus, and M. Strasik, Phys. Rev. Lett. 81, 2542 (1998).
- ²³ I. Iguchi, W. Wang, M. Yamazaki, Y. Tanaka, and S. Kashiwaya, Phys. Rev. B **62**, R6131 (2000); Y. Tanaka

and S. Kashiwaya, Phys. Rev. Lett. 74, 3451 (1995).

- ²⁴ E. Il'ichev, V. Zakosarenko, R. P. J. IJsselsteijn, V. Schultze, H. -G. Meyer, H. E. Hoenig, H. Hilgenkamp, and J. Mannhart, Phys. Rev. Lett. **81**, 894 (1998); E. Il'ichev, M. Grajcar, R. Hlubina, R. P. J. IJsselsteijn, H. E. Hoenig, H. -G. Meyer, A. Golubov, M. H. S. Amin, A. M. Zagoskin, A. N. Omelyanchouk, and M. Yu. Kupriyanov, Phys. Rev. Lett. **86**, 5369 (2001).
- ²⁵ F. Steglich, J. Aarts, C. D. Bredl, W. Lieke, D. Meschede, W. Franz, and H. Schäfer, Phys. Rev. Lett. 43, 1892 (1979).
- ²⁶ H. R. Ott, H. Rudigier, Z. Fisk, and J. L. Smith, Phys. Rev. Lett. **50**, 1595 (1983).
- ²⁷ G. R. Stewart, Z. Fisk, J. O. Willis, and J. L. Smith, Phys. Rev. Lett. **52**, 679 (1984).
- ²⁸ Y. Maeno, H. Hashimoto, K. Yoshida, S. Nishizaki, T. Fujita, J. G. Bednorz, and F. Lichtenberg, Nature **372**, 532 (1994).
- ²⁹ V.B. Geshkenbein and A.I. Larkin, Pis'ma Zh. Eksp. Teor. Fiz. 43, 306 (1986) [JETP Lett. 43, 395 (1986)].
- ³⁰ A. Millis, D. Rainer, and J. A. Sauls, Phys. Rev. B 38, 4504 (1988).
- ³¹ M. Sigrist and K. Ueda, Rev. Mod. Phys. **63**, 239 (1991).
- ³² Y. Tanaka ans S. Kashiwaya, J. Phys. Soc. Jpn. **69**, 1152 (2000).
- ³³ A. Furusaki and M. Tsukada, Solid State Commun. 78, 299 (1991).
- ³⁴ After submission, we knew a theory reporting the Josephson current formula in a similar system of unitary states. M. Nishida, N. Hatakenaka, and S. Kurihara, condmat/0108368.
- ³⁵ A. F. Andreev, Zh. Eksp. Theor. Fiz, **46**,1823 (1964) [Sov. Phys. JETP **19**, 1228 (1964)].
- ³⁶ P. G. de Gennes, Superconductivity of Metals and Alloys, (Benjamin, New York, 1966).
- ³⁷ A. D. Stone and A. Szafer, IBM J. Res. Develop. **32**, 384 (1988).
- ³⁸ C. W. J. Beenakker, J. A. Melsen, and P. W. Brouwer, Phys. Rev. B **51**, 13883 (1995).