Phase transitions and noise crosscorrelations in a model of directed polymers in a disordered medium

Abhik Basu[§]

Centre for Condensed Matter Theory, Department of Physics, Indian Institute of Science, Bangalore 560012, India

and

Poornaprajna Institute of Scientific Research, Bangalore, India.

We show that effective interactions mediated by disorder between two directed polymers can be modelled as the crosscorrelation of noises in the Kardar-Parisi-Zhang (KPZ) equations satisfied by the respective free energies of these polymers. When there are two polymers, disorder introduces attractive interactions between them. We analyze the phase diagram in details and show that these interactions lead to new phases in the phase diagram. We show that, even in dimension d = 1, the two directed polymers see the attraction only if the strength of the disorder potential exceeds a threshold value. We extend our calculations to show that if there are m polymers in the system then m-body interactions are generated in the disorder averaged effective free energy.

PACS no.64.60.Ak,05.40.+j,75.10.Nr,36.20.-r

I. INTRODUCTION

A. Background

Studies of phase transitions in presence of disorder have opened up new problems in statistical mechanics. Phase transitions in spin glasses and polymers in disordered media are typical examples [1-5]. Various attempts have been made to understand such transitions see, e.g., Ref. [6,7]. In Ref. [6] replica trick has been used while in Ref. [5,7,9] dynamic renormalisation group has been used and the relevant exponents (see Section II) have been calculated. The nature of overlaps, if there are more than one polymer, in the system has also been examined [7]. However whether directed polymers (DP) can interact via disorder in the absence of any *direct* interaction has not yet been studied. In this paper we ask: If there are more than one DPs in the disordered medium, can they interact through disorder in absence of any direct mutual interaction? We find that in the absence of any direct interactions disorder mediates effective attractive interactions between the DPs which lead to binding transitions between them, which are qualitatively similar to [7].

A directed polymer in d + 1 dimensions is just a directed string stretched along one particular direction with free fluctuations in all other d transverse directions. The Hamiltonian of a directed polymer in a quenched random potential is

$$\frac{H}{k_B T} = \int_0^t d\tau \left[\frac{\nu}{2} \left(\frac{d\mathbf{x}}{d\tau}\right)^2 + \frac{\lambda}{2\nu} V[\mathbf{x}(\tau), \tau]\right],\tag{1}$$

where x(t) is the *d*-dimensional transverse spatial coordinate of the directed polymer at length *t*. The first term is the energy due to transverse fluctuations (elastic energy) and the second one is the potential energy due to disorder. In a random environment there is a competetion between the potential energy due to randomness and the elastic energy. The random potential *V* is chosen to be Gaussian-distributed, zero mean with a correlation given by

$$\langle V(\mathbf{k},t)V(\mathbf{k}',t')\rangle = 2D\delta^d(\mathbf{k}+\mathbf{k}')\delta(t-t').$$
(2)

The elastic term $\nu(\frac{d\mathbf{x}}{d\tau})^2$ attempts to smoothen out the DP (minimum $\nu(\frac{d\mathbf{x}}{d\tau})^2$ everywhere), while the disorder potential favours the DP to take a rough profile so that the DP can go through the low energy paths. At a low enough temperature the second option is energitically favourable and a disorder-dominated super diffusive phase is produced [2,5,6,10,11]. At d > 2 a transition is observed from low temperature strong disorder phase to high temperature smooth phase [5,12,13], which is described by an unstable fixed point to $O(\epsilon)$ in a dynamic RG calculation [5,10]. There is a one-to-one mapping between the problem of a directed polymer in a random medium and the nonequilibrium surface growth problem described by the Burgers/Kardar-Parisi-Zhang (KPZ) equation. Burgers equation is the simplest non-linear generalisation of the diffusion equation [14]. This equation is used to describe diverse phenomena: structure formation in astrophysical situations, turbulence etc. This can be mapped into the Kardar-Parisi-Zhang (KPZ) equation which is a prototype model for nonequilibrium growth surfaces:

$$\frac{\partial h}{\partial t} + \frac{\lambda}{2} (\nabla h)^2 = \nu \nabla^2 h + \eta.$$
(3)

The Gaussian noise satisfies

$$\langle \eta(\mathbf{x},t)\eta(\mathbf{x}',t')\rangle = D\delta^d(\mathbf{x}-\mathbf{x}')\delta(t-t').$$
(4)

The long wavelength and long time properties of this equation have been studied extensively using dynamic renormalisation group method [1].

Interestingly, this equation can be transformed into a linear equation by Cole-Hopf transformation [1]:

$$h(x,t) = (2\nu/\lambda)\ln W \equiv k_B T \ln W.$$
(5)

The resultant linear equation is a diffusion equation with a multiplicative noise:

$$\frac{\partial W}{\partial t} = \nu \nabla^2 W + \frac{\eta}{2\nu} W \tag{6}$$

The partition function Z of a directed polymer satisfies the above equation with t being the coordinate parametrising the length of the polymer. It immediately follows that the free energy of the DP, $h \equiv k_B T \ln Z$ satisfies the KPZ Eq. 3. The corresponding Hamiltonian is the Hamiltonian of a directed polymer as given in 1. The dictionary between the surface growth problem described by the KPZ equation and the directed polymer problem described the Hamiltonian (1) is as follows: The temperature scale of the polymer has been set to one; hence the elastic modulus of the polymer is given by $c \equiv \frac{1}{2\nu}$, and the height variable h of the KPZ equation gives the free energy of the polymer problem. The probability distribution of the quench random potential $V(\mathbf{x}, t)$ is same as that of the noise $f(\mathbf{x}, t)$ in the KPZ equation 3. The relevant exponents are χ and $\zeta = 1/z$. χ describes the free energy fluctuations $f \sim t^{\chi/z}$ (χ is also the roughness exponent of the height field h. z is given by $\langle [x(t) - x(0)]^2 \rangle \sim t^{2/z}$ and is also the dynamic exponent of h. Due to the Galilean invariance of the KPZ equation there is an exact exponent relation

$$\chi + z = 2. \tag{7}$$

B. Results

In this paper we investigate if there are two DPs in a random medium, whether the medium can induce interactions leading to phase transitions, in absence of any direct mutual interactions between the polymers. We find that disorder indeed induces effective attractive interactions between the a polymers which causes phase transitions in the system. In terms of the KPZ descriptions this implies that noises in the individual KPZ equations satisfied by the free energies of the respective polymers have nonzero crosscorrelations. In section II, we show that if there are two polymers in the system, then crosscorrelations of the random potentials seen by them may lead to a binding-unbinding transition of them. We analyze the phase diagram and show that new phases appear, which do not exist when there is only one polymer in the medium. We calculate the crossover exponent (defined below). In Section III, we generalise our calculations and show that effective *m*-polymer interactions are also generated. We summarise our results in Section IV.

II. TWO DIRECTED POLYMERS IN A RANDOM MEDIUM

A. Model

In absence of any direct interactions the Hamiltonian of two DPs in a random medium becomes just of the sum of the individual Hamiltonians H_1 and H_2 :

$$H = H_1 + H_2 = \int_0^\tau \left[\frac{\nu}{2} \left(\frac{d\mathbf{x}_1}{dt}\right)^2 + \frac{\nu}{2} \left(\frac{d\mathbf{x}_2}{dt}\right)^2 + V_1(\mathbf{x}_1, t) + V_2(\mathbf{x}_2, t)\right],\tag{8}$$

In two papers [7] Mukherjee and Bhattacharjee have studied overlap of directed polymers in a random medium (see also [8] for a related problem on a lattice). They calculated the overlap of polymers by introducing new interactions in the Hamiltonian (8) and calculated the scaling behaviour using a dynamic renormalisation group approach. Their modified Hamiltonian is given by [7]

$$H_m = \sum_{i=1}^m H_i + (\lambda/2\gamma) v_m \int_o^t d\tau \Pi_{i=1}^{m-1} \delta[\mathbf{x}_{i,i+1}(\tau)],$$
(9)

where H_i is the Hamiltonian (1) for the *i*th polymer and $\mathbf{x}_{i,i+1} = \mathbf{x}_i - \mathbf{x}_{i+1}$. The presence of the additional δ -functions interactions ensure that the overlap between N-polymers is nonzero. Here H_m is the Hamiltonian (9). However, due to the additional terms in their Hamiltonian representing the overlap, the equation that is satisfied by the corresponding total free energy is not quite the usual KPZ equation; it has an additional term as noise:

$$\frac{\partial h}{\partial t} = \sum_{j=1}^{m} [\gamma \nabla_j^2 h + \frac{\lambda}{2} (\nabla_j h)^2] + g_o, \tag{10}$$

where

$$g_o = \sum_{j=1}^{m} [\gamma V(x_j, t) + v_m \Pi_{j=1}^{m-1} \delta[x_{j,j+1}(\tau)].$$
(11)

Due to this unusual looking noise term, although Eq.(10) looks like a higher (md) dimensional KPZ equation, it is not really so. With this modified Hamiltonian/KPZ equation the crossover exponents ϕ_m for overlap of m chains for $v_m \to 0$ have been calculated in Ref. [7]. We however do not include additional interactions and work with the Hamiltonian 8.

B. Effective interactions between two directed polymers: The phase diagram

Let us again consider the Hamiltonian for two DPs in a disordered medium:

$$H = H_1 + H_2 = \sum_{i=1,2} \int_o^t d\tau [\frac{\nu}{2} (\frac{d\mathbf{x}_i}{d\tau})^2 + \frac{\lambda}{2\nu} V[\mathbf{x}_i(\tau), \tau]],$$
(12)

where H_1 and H_2 are the Hamiltonians for the two DPs respectively, \mathbf{x}_1 and \mathbf{x}_2 are their transverse fluctuations. We take the total Hamiltonian to be additive (i.e. a sum of H_1 and H_2) as there are no direct mutual interactions between the polymers. $V_1 = V(\mathbf{x}_1)$ and $V_2 = V(\mathbf{x}_2)$ are the potential energies. The total partition function Z is the product of the individual partition functions: $Z = Z_1 Z_2 = \int \mathcal{D}x_1 \mathcal{D}x_2 \exp[-\beta(H_1 + H_2)]$. Z_1 and Z_2 satisfy

$$\frac{\partial Z_1}{\partial t} = \nu \nabla^2 Z_1 + Z_1 V_1, \tag{13}$$

$$\frac{\partial Z_2}{\partial t} = \nu \nabla^2 Z_2 + Z_2 V_2,\tag{14}$$

while the free energies h_1 and h_2 satisfy (as $Z_{1,2} = \exp(-\beta h_{1,2})$)

$$\frac{\partial h_1}{\partial t} = \frac{\lambda}{2} (\nabla h_1)^2 + \nabla^2 h_1 + f_1, \tag{15}$$

$$\frac{\partial h_2}{\partial t} = \frac{\lambda}{2} (\nabla h_2)^2 + \nabla^2 h_2 + f_2.$$
(16)

Let us calculate (the (cross)-correlation function of the transverse fluctuations of the two polymers) $\int \mathcal{D}\mathbf{x}_1 \mathcal{D}\mathbf{x}_2 \mathbf{x}_1(t_1)\mathbf{x}_2(t_2)(\exp[-\beta(H_1 + H_2)]/Z)$. A '——' indicates averaging over disorder realisations. We may evaluate it in lowest order in λ in a perturbation expansion. Expanding the Boltzmann factor in powers of λ , we obtain

$$\overline{\int \mathcal{D}\mathbf{x}_{1}\mathcal{D}\mathbf{x}_{2} \,\mathbf{x}_{1}\mathbf{x}_{2} \exp[-\beta(H_{1}+H_{2})]/Z} = \int \Pi \mathcal{D}\mathbf{x}_{i} \,\mathbf{x}_{i} \exp[-\beta(\sum_{i=1,2} \frac{d\mathbf{x}_{i}^{2}}{d\tau}) \\ [1+\lambda\overline{V}_{1c} + \lambda^{2}\overline{V}_{2c} + \lambda^{2}\overline{(V_{1}^{2}/2)_{c}} + \lambda^{2}\overline{(V_{2}^{2}/2)_{c}} + \lambda^{2}\overline{(V_{1}V_{2})_{c}} + \dots], \quad (17)$$

In the right hand side a subscript c indicates cumulants, i.e., contributions only from the connected diagrams should be considered. We take

$$\langle V(\mathbf{x}_{1},t)V(\mathbf{x}'_{1},t') = 2D_{1}\delta(\mathbf{x}_{1} - \mathbf{x}'_{1})\delta(t - t'), \langle V(\mathbf{x}_{2},t)V(\mathbf{x}'_{2},t') = 2D_{2}\delta(\mathbf{x}_{2} - \mathbf{x}'_{2})\delta(t - t').$$
(18)

These we call as 'autocorrelations' in a sense that in Eq.18 coordinates refer to the same DP. It is clear that unless $\langle V_1(\mathbf{x_1},t)V_2(\mathbf{x_2},t)\rangle$ is nonzero the crosscorrelation function (as defined above) vanishes identically. We choose

$$\langle V_1(\mathbf{x}_1, t) V_2(\mathbf{x}_2, t') \rangle = 2D\delta(\mathbf{x}_1 - \mathbf{x}_2)\delta(t - t'), \tag{19}$$

where D may differ from D_1 or D_2 as the two polymers may be distinguishable. We want to investigate the effect of this on the phase diagram of the polymers. We give a physical interpretation of this shortly below. Let us see what this condition means in terms of the KPZ description: The free energies h_1 and h_2 of the two polymers satisfy usual KPZ equations. Without any loss of generality we put $D_1 = D_2 = D$. We have (see Eq.18)

$$\langle f_1(k,t)f_1(k',t')\rangle = 2D\delta^d(k+k')\delta(t-t'),$$
(20)

$$\langle f_2(k,t)f_2(k',t')\rangle = 2D\delta^d(k+k')\delta(t-t'). \tag{21}$$

Such a choice, with $\langle f_1 f_2 \rangle = 0$ would automatically guarantee that h_1 and h_2 represent the free energies of two *identical*, mutually noninteracting polymer in a disordered medium. It is clear that having a nonzero $\langle V_1(k,t)V_2(k',t') \rangle$ implies a nonzero $\langle f_1(k,t)f_2(k',t') \rangle$:

$$\langle f_1(k,t)f_2(k',t')\rangle = 2\dot{D}\delta^d(k+k')\delta(t-t') \tag{22}$$

If $\langle f_1(x,t)f_2(x',t')\rangle = 0$ or $\langle V_1(x,t)V_2(x',t')\rangle = 0$ then after averaging over disorder the effective Hamiltonian is just the sum of two noninteracting single chain Hamiltonians. Obviously there is no attractive interaction between the two polymers. However since both the polymers are in the same random medium, there are of course correlations between the random potentials seen by the two polymers, which, as we will see, mediate interactions between the polymers. Equivalently saying, the polymers interact through the disordered medium. Mathematically, on averaging over the disorder distribution, due to the non-zero cross-correlations of the noises, a new term $\propto \tilde{D}\delta^d(x_1(\tau) - x_2(\tau))$ is generated in the effective Hamiltonian. This new 'effective potential' can be interpreted as an attractive interaction felt by one of the polymers when it is in contact with the other (see Fig.1). This will cause, as we have seen before, quantities like $\langle \mathbf{x}_1 \mathbf{x}_2 \rangle$ to be nonzero for certain strength of the interactions. We show below that this effective attractive interaction leads to a phase transition involving the two DPs.

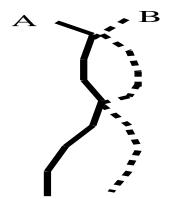


FIG. 1. A schematic diagram showing an effective contact interactions between two polymers that arises due to crosscorrelation of the random potential (see text).

The total free energy F of the two DPs after averaging over disorder distribution is a function of the couplings $\tilde{D}:F \equiv F(\tilde{D},t)$. We define, as in [7] the order parameter as the derivative of the quenched free energy with respect to the appropriate coupling constant:

$$q(t) = \frac{1}{t} \int_0^t d\tau \delta(x_1(\tau) - x_2(\tau)) = -\frac{1}{t} \frac{dF(\tilde{D}, t)}{d\tilde{D}}|_{\tilde{D}=0},$$
(23)

Here $F(\tilde{D}, t)$ is the scaling part of the effective free energy for the for the two polymers. Following Ref. [7] we start with a scaling form

$$F(\tilde{D},t) = t^{\chi/z} f(\tilde{D}t^{-\phi_2/z}).$$
(24)

Here ϕ_2 is the crossover exponent. This gives [7]

$$q = t^{\Sigma_2} Q(Dt^{-\phi_2/z}) \tag{25}$$

where $\Sigma_2 = (\chi - \phi_2 - z)/z$. We calculate the crossover exponent in a one-loop dynamic renormalisation group calculation.

Renormalisation group flow equations for the parameters of a single KPZ equation (namely, for ν , D, and λ) have already been calculated [1]. We present the calculation for \tilde{D} : The following diagram will contribute at the one-loop level (Fig.2).

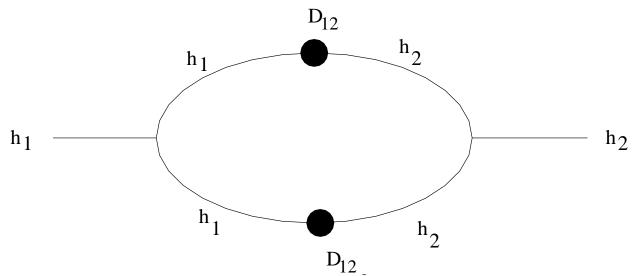


FIG. 2. The 1-loop diagram, contributing to the renormalisation of \tilde{D} ; continuous lines indicate h_1 or h_2 lines as mentioned in the figure and the small filled circles indicate bare $\tilde{D} = D_{12}$.

The one-loop integral, after frequency integration becomes $\tilde{D}^2 \int \frac{d^d q}{(2\pi)^d} \frac{1}{\nu^3 q^2} \sim \Lambda^{d-2}$, where Λ is some momentum scale coming from the lower limit of the one-loop integral. We see that this integral has the same infra-red behaviour as the usual one-loop integral that comes in for the renormalisation of the noise correlations in a single KPZ equation. Under rescaling of space and time, different parameters scale according to their naive dimensions: $\nu \to b^{z-2}\nu, \lambda \to b^{z+\chi-2}\lambda, D \to b^{z-d-2\chi}D$ and $\tilde{D} \to b^{z-d-2\chi}\tilde{D}$. The flow equation for different coupling constants are:

$$\frac{d\nu}{dl} = [z - 2 + k_d g(2 - d)/4d]\nu,$$
(26)

$$\frac{d\lambda}{dl} = [z + \chi - 2]\lambda,\tag{27}$$

$$\frac{dD}{dl} = [z - d - 2\chi + gk_d/4]D,$$
(28)

$$\frac{dD}{dl} = [z - d - 2\chi + \tilde{g}k_d/4]\tilde{D},\tag{29}$$

where a is the smalest length scale in the problem, and $k_d^{-1} = 2^{d-1}\pi^{d/2}\Gamma(d/2)$ and $g = (a/\pi)^{2-d}D\lambda^2/\nu^3$ and $\tilde{g} = (a/\pi)^{2-d}\tilde{D}\lambda^2/\nu^3$ are the dimensionless coupling constants. It is easy to obtain the flow equations for the coupling constants:

$$\frac{dg}{dl} = (2-d)g + k_d \frac{2d-3}{2d}g^2,$$
(30)

$$\frac{d\tilde{g}}{dl} = \tilde{g}(2 - d + k_d \frac{\tilde{g}}{4} - 3k_d g \frac{2 - d}{4d}).$$
(31)

These equations have fixed point solutions $O: [g_0 = 0 \tilde{g} = 0], X: [g = 2d(d-2)/k_d(2d-3) \equiv g_c, \tilde{g} = 0], Y: [g = 0, \tilde{g} = d-2], A: [g = g_c, \tilde{g} = g_c].$ We show the flows in a fixed point diagram in Fig.3.

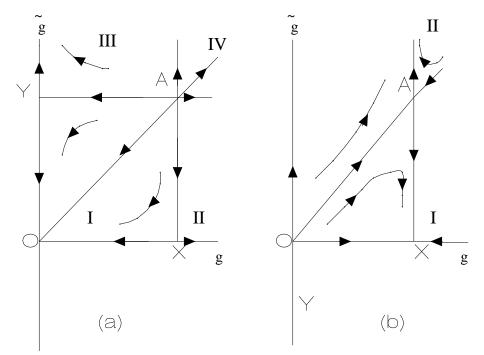


FIG. 3. A diagram indicating the flow around the fixed points in $g - \tilde{g}$ plane:(a) $d = 2 + \epsilon$,(b)d = 1.

Among these values, O: (0,0) for $d \equiv 2 + \epsilon$ are stable and correspond to Gaussian polymers. At d = 1, $g = g_c$ and $\tilde{g} = \tilde{g}_c$ are the stable fixed points implying that any small amount of disorder makes the polymer non-Gaussian. At $d = 2 + \epsilon$, $Y \equiv (g = 0, \tilde{g} = d - 2)$, $X \equiv (g = g_c, \tilde{g} = 0)$, $A \equiv (g = g_c, \tilde{g} = g_c)$ are all unstable. A is unstable along both the directions, X is unstable along g direction, and Y is unstable along \tilde{g} direction. Hence they indicate second order phase transitions. At d = 1, A is still unstable along \tilde{g} direction. Y takes a negative ordinate, reflecting presumably a bound state not describable by a fixed point. So if one moves along AX one always encounters a second order phase transition. The disorder averaged Hamiltonian has potential terms of the forms $-g\delta(\mathbf{x}_1 - \mathbf{x}'_1), -g\delta(\mathbf{x}_2 - \mathbf{x}'_2), -\tilde{g}\delta(\mathbf{x}_1 - \mathbf{x}_2)$. The last term comes from the crosscorrelation effects. Due to the negative sign it is attractive in nature. Recall that in d = 1 X is stable along g direction indicating that any small amount of disorder is relevant in d = 1. However, X is unstable along \tilde{g} direction which shows that unless the disorder strength exceeds a minimum value, the two polymers don't attract each other. We obtain the following phases in the phase diagram (see Fig.3) characterised by stable fixed points:

- 1. In Fig.3(a), i.e., for $d = 2 + \epsilon$
 - (a) free Gaussian polymers characterised by the stable fixed point O(0,0) (denoted by I).
 - (b) free 'strong disorder/KPZ' polymers, i.e., polymers don't attract each other but their individual fluctuations are influenced by the disorder (denoted by II). This phase is characterised by a stable fixed point of the form $(G_1, 0)$, not accessible in perturbation theory.
 - (c) bound Gaussian polymers: individual polymer fluctuations are unaffected by disorder but they are bound due to the effective attarctive interaction (denoted by III). This phase is characterised by a stable fixed point of the form $(0, \tilde{G}_1)$, not accessible in perturbation theory.
 - (d) bound KPZ polymers: individual polymer fluctuations are affected by disorder, also they form a bound pair due an effective attractive interaction (denoted by IV). This phase is characterised by a stable fixed point of the (G, \tilde{G}) again not accessible in perturbation theory.
- 2. In Fig.3(b), i.e., for d = 1,
 - (a) free 'strong-dosorder/KPZ' polymers described by stable fixed point (2,0) (denoted by I), Exponents are known *exactly*.

(b) bound KPZ polymers (denoted by II) by a stable fixed point not accessible in perturbation theory.

Note that in Fig.3, the line $g = \tilde{g}$ is invariant under the RG transformation; this is just a reflection of the fact that if the two DPs are indistinguishable, they remain so in a coarse grained description.

In [7] overlaps have been calculated at $(g = g_c, \tilde{g} = g_c)$. We, however, investigate the nature of the phase transitions considering \tilde{g} as the ordering field at $g = \epsilon$ and g = 0. Hence our definitions of order parameter is given by

$$q \sim \frac{dF}{dD^*}|_{D^*=0}.\tag{32}$$

where D^* is an effective coupling constant which are functions of \tilde{g} . In other words we wish to calculate the crossover exponent ϕ_2 for the two polymers at the fixed point $(g_c, 0)$ in the $g - \tilde{g}$ plane. It is given by

$$\phi_2 = 2\chi + d - z + \delta_{12} = 0 \tag{33}$$

Hence we obtain $\Sigma_2 = (\chi - z)/z$ in all dimension. In particular in d = 1, $\Sigma_2 = -1/2$ and in $d = 2 + \epsilon$, $\Sigma_2 = -1$ (since $\chi = 0$ in $O(\epsilon)$). The length scale exponent ν at the unstable fixed points A and Y in Fig.3(a) (i.e., for d > 2) is same, however at O in Fig.3(b) (i.e., d = 1) it is different from A.

III. EFFECTIVE INTERACTIONS INVOLVING ARBITRARY NUMBER OF POLYMERS

In this section, we generalise our previous calculations to show that when there are m DPs the effective free energy can have any arbitrary n-polymer ($n \leq m$) interactions. We show that these interaction terms naturally arise in the free energy after disorder averaging. Let us examine the quantity $\int \prod_{i=1,m} \mathcal{D} \mathbf{x} \mathbf{x}_i \exp[-\beta H]$ where $H = H_1 + \ldots + H_m$ sum of the Hamiltonians of m polymers [each being same as (1)]. Following our calculations of the previous Section we write

$$\overline{\int \Pi_i \mathcal{D} \mathbf{x} \mathbf{x}_i \exp(-\beta H)/Z} = \int \Pi \mathcal{D} \mathbf{x} \mathbf{x}_i \exp(\sum_i \frac{d \mathbf{x}_i^2}{d\tau}) [1 + \dots + \lambda^m (V_1 \dots V_m)]$$
(34)

It is clear that *m*-point crosscorrelation function of transverse fluctuations is nonzero is nonzero only if $\langle V_1...V_m \rangle_c$ is nonzero. We calculate $\langle V_1...V_m \rangle$ to $O(\lambda^m)$ (\equiv one-loop) in the KPZ description of the problem. As we shall see later,

$$\langle V_1(\mathbf{k_1}, t_1) \dots V_m(\mathbf{k_m}, t_m) \rangle \propto D_m \delta(\mathbf{k_1} + \dots + \mathbf{k_m}) \delta(t_1 - t_m) \dots \delta(t_{m-1} - t_m).$$
(35)

We find out the scaling dimension of D_m in a one-loop approximation. We examine below the nature of the transition due to D_m an effective interaction which makes many point correlation functions $\langle x_1...x_m \rangle$ nonvanishing. Now the effective free energy (averaged over random potential) of the *m*-polymers is a function of all these effective couplings:

$$F \equiv F(\tilde{D}, ..., D_m). \tag{36}$$

Following the usual definiton of order parameter as the derivative of the free energy with respect to the appropriate coupling constant we obtain [7]

$$q_m = -\frac{1}{t} \frac{dF(D_m t^{-\phi_m/z})}{dD_m}|_{D_m=0}.$$
(37)

It is easy to see that, in our approach, each of the m polymers' free energy will satisfy the usual KPZ equation separately. As in Section II we assume noises present in these m KPZ equations will have non-zero cross-correlations between them:

$$\frac{\partial}{\partial t}h_1 + \frac{\lambda}{2}(\nabla h_1)^2 = \nu \nabla^2 h_1 + f_1 \tag{38}$$

$$\frac{\partial}{\partial t}h_2 + \frac{\lambda}{2}(\nabla h_2)^2 = \nu \nabla^2 h_2 + f_2 \tag{39}$$

$$\frac{\partial}{\partial t}h_m + \frac{\lambda}{2}(\nabla h_m)^2 = \nu \nabla^2 h_m + f_m, \tag{40}$$

.....

with noise correlations given as in Section II

$$\langle f_i(k,t)f_i(k',t') \rangle = D\delta(k+k')\delta(\omega+\omega')$$
(42)

$$\langle f_i(k,t)f_j(k',t')\rangle = D\delta(k+k')\delta(\omega+\omega'); i \neq j$$
(43)

(44)

We define the relevant order parameter as

$$q_m = -\frac{1}{t} \int_0^t d\tau \langle \Pi_{i=1}^{m-1} \delta(x_i(\tau) - x_m(\tau)) \rangle.$$
(45)

We note that even though our definition of order parameter is actually different from the defined in [7], physically it measures the same thing. For m = 2 the two definitions are identical. It is evident that $\langle V_1 ... V_m \rangle \propto \langle f_1 ... f_m \rangle$.

A. Effective interactions between three polymers

Let us consider a situation where we have three polymers. Due to the Gaussian statistics of the random potential, $\langle h_1(\mathbf{x_1}, t)h_2(\mathbf{x_2}, t)h_3(\mathbf{x_3}, t)\rangle$ is zero at the bare level. However, due to the nonlinearity in the equation, $\langle h_1(\mathbf{x_1}, t)h_2(\mathbf{x_2}, t)h_3(\mathbf{x_3}, t)\rangle$ is nonzero at the one-loop level. In Fig.2 we show the one-loop diagrams.

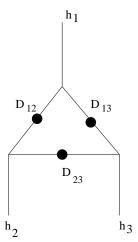


FIG. 4. A diagram showing all the 1-loop contributions to $\langle h_1 h_2 h_3 \rangle$. The filled circles refer to $D_{12} = D_{13} = D_{23} = \tilde{D}$.

Each of the above one-loop diagram scales as

$$\sim \tilde{D}^3 \lambda^3 \int \frac{d^d q}{\nu^5 q^4} \sim \tilde{D}^3 \lambda^3 \Lambda^{d-4} \sim g_c^{5/3} \Lambda^{d-4},\tag{46}$$

where Λ is the lower cutoff of the momentum integral. We see that even though the bare noise is Gaussian the effective noise has nonzero third cumulant (which arises due to the nonlinear term in the KPZ equation):

$$\langle f_1(\mathbf{k}_1, t_1) f_2(\mathbf{k}_2, t_2) f_3(\mathbf{k}_3, t_3) \rangle = D_3 \delta(\mathbf{k}_1 + \mathbf{k}_2 + \mathbf{k}_3) \delta(t_1 - t_2) \delta(t_1 - t_3)$$
(47)

Naive dimension of D_3 is $z - 2d - 3\chi$ and anomalous dimension is 4 - d (see Eq.46). Hence

$$\phi_3 = -(z - 2d - 3\chi + 4 - d) = -(4 - 3d) = 3\epsilon.$$
(48)

at $d = 2 + \epsilon$ and (since $z = 2 + O(\epsilon^2)$ and $\chi = O(\epsilon^2)$) consequently

$$\Sigma_3 = (\chi - \phi_3 - z)/z = (-3\epsilon - 2)/2 \tag{49}$$

at $d = 2 + \epsilon$. We notice that $\Sigma_3 < 0$ indicating that in the thermodynamic limit i.e., when $t \to \infty$, $q_3 \sim t^{\Sigma_3} \sim |T - T_c|^{-\nu\Sigma} \to 0$ as $T \to T_{c^-}$. Here ν is the correlation length exponent.

B. Effective interactions between four polymers

Let us consider a situation when we have four polymers in the medium. We define the order parameter

$$q_4 \equiv -\frac{1}{t} \int_o^t d\tau \langle \delta(\mathbf{x}_1 - \mathbf{x}_2) \delta(\mathbf{x}_1 - \mathbf{x}_3) \delta(\mathbf{x}_1 - \mathbf{x}_4) \rangle \tag{50}$$

Similar to our analysis of three polymers, we calculate $\langle f_1(\mathbf{x}_1, t_1) f_2(\mathbf{x}_2, t_2) f_3(\mathbf{x}_3, t_3) f_4(\mathbf{x}_4, t_4) \rangle$ in a one-loop perturbation theory. The one-loop diagrams are shown in Fig.3. The one-loop integrals scale as $\sim \frac{\tilde{D}^4}{\nu^7} \Lambda^{d-6} \sim \epsilon^{7/3} \Lambda^{d-6} \sim D_4$ and disappears if \tilde{D} vanishes. Like our previous analysis, this can be interpreted as if the free energies $h_1, ..., h_4$ satisfy a linear equation and the noises have four-point crosscorrelations given by

$$\langle f_1 f_2 f_3 f_4 \rangle \equiv D_4 \delta(\mathbf{x}_1 - \mathbf{x}_2) \delta(\mathbf{x}_1 - \mathbf{x}_3) \delta(\mathbf{x}_1 - \mathbf{x}_4).$$
(51)

We calculate q_4 from the relation

$$q_4 = -\frac{1}{t} \frac{dF(D_4 t^{-\phi_4/z})}{D_4}|_{D_4=0} \sim t^{\Sigma_4}.$$
(52)

We find $\phi_4 = -(z - 3d - 4\chi + 6 - d) = 4\epsilon$. Hence, we obtain $\Sigma_4 = (-4\epsilon - 2)/2$, i.e., $q_4 \sim t^{(-3\epsilon - 2)/2}$.

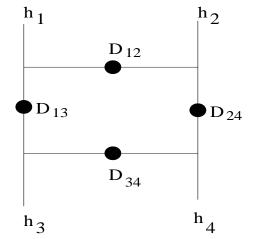


FIG. 5. A schematic one-loop diagram contributing to $\langle f_1 f_2 f_3 f_4 \rangle$. $D_{12} = D_{23} = D_{34} = D_{14} = \tilde{D}$.

C. effective interactions between of m polymers

It is easy to convince oneself that any higher point correlation of the random potential is non-zero. Notice that these m-body effective interactions are built from the pairwise crosscorrelations. Since the two chain effective interaction is attractive, these m-chain interactions constructed out of that are also attractive. Fig.(6) is a typical diagram which contributes at $O(\lambda^m)$ (\equiv one-loop) to $\langle V_1...V_m \rangle$ or to $\langle f_1...f_m \rangle$. A nonzero value of this ensures phase transitions involving m-polymers The one-loop integrals scale as $\sim \Lambda^{\epsilon+4-2m}$. We immediately obtain

$$\phi_m = -[z - (m-1)d - m\chi + 2m - 4 - \epsilon] = m\epsilon.$$
(53)

This leads to

$$q_m \sim t^{\Sigma_m}, \quad \Sigma_m = [-(m)\epsilon - 2]/2, \tag{54}$$

at $d = 2 + \epsilon$. Naturally the effective free energy contains all the interaction terms which are generated due to disorder averaging. Equivalently the disorder mediates interactions betweens arbitrary number of polymers.

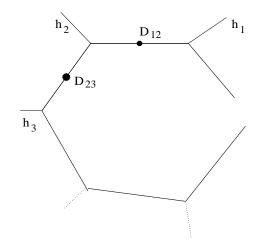


FIG. 6. Diagramatic contribution to $\langle f_1 f_2 \dots f_m \rangle$ up to one-loop order.

AT d = 1, along AX, $\phi_m = -1/2 - m/2 < 0$, (m > 2), hence the effective *m*-point coupling disappears in the large length scale limit. Thus there is now *m*-body interaction in that limit. However, $\phi_2 = 0$, i.e., effective two body attactive interaction is marginal causing two polymers to attract.

IV. TRANSITIONS ALONG THE LINE YO

So far we focussed on transitions at $g \sim \epsilon$, i.e., along the line AX. But one could have followed a different path in the $(g - \tilde{g}$ plane: In particular if one follows the line g = 0 then the unstable fixed point $(0, \tilde{g}^*)$ gives rise to transitions with different exponents. Along this line $g^* = 0$, hence *individual* polymers are free (i.e., randomness of the medium is irrelevant as far as their transverse fluctuations are concerned. These fluctuations are still described by z = 2 and $\chi = d/2$ in *d*-dimensions). However these free polymers still see attractive contact interactions in presence of one another which causes these transitions. At dimension $d = 2 + \epsilon$, $g^* = 0$, z = 2 and $\chi = d/2$; hence at this fixed point

$$\phi_m = -[z - (m-1)d - m\chi + 2m - 4 - \epsilon] = (\frac{3}{2}m - 1)\epsilon,$$
(55)

$$\Sigma_m = (\chi - \phi_m - z)/z = \left[\frac{3}{2}m\epsilon - 2\right]/2.$$
(56)

Physically along this line polymers are individually free (described by Gaussian polymer exponents), no matter what the value of \tilde{g} is. If the value of \tilde{g} is higher than a critical value then Gaussian polymers attract each other due to contact interactions induced by disorder between different them.

V. SUMMARY

In this paper we have discussed how disorder generates attarcative interactions between two directed polymers in a disordered medium. We show that due to these attarctive interactions the polymers undergo a binding-unbinding transition. We argue that in terms of the KPZ language this is due to the crosscorrelations of noises in the two KPZ equations satisfied by the respective free energies of the two polymers. We present a detailed analyis of the phase diagram. The strength of the cross correlation (i.e., the strength of the effective attaractive interaction) appears as a new parameter in the problem. This is relevant, in an RG sense, above a threshold value in any space dimension d. In $d = 2 + \epsilon$ we get a new nontrivial unstable fixed point signalling a second order binding-unbinding transition. At $d = 2 + \epsilon$ we get four different phases, two of which are new arising due to the crosscorrelation only. Similarly in 1d two phases appear, one of them is new. These effects can be realised by putting different kinds of polymers in the medium. Notice that if the two DPs are identical then $g = \tilde{g}$ and there is no independent variation of g or \tilde{g} . In that case the system is described by the line $g = \tilde{g}$. It will be very interesting to examine this issue of disorder induced phase transitions of DPs by using a variational replica approach [15] or a replica Bethe ansatz approach [16]. In a typical replica calculation, the *n*-replica Hamiltonian H_n becomes a function of the replica-replica interaction terms. In the present case, in a replica calculation H_n will be the replica hamiltonian for 2n DPs. It will involve 'cross-replica' interaction terms arising due to the crosscorrelation of the random potential. It will be interesting to see how the results obtained in this paper can be obtained in a replica approach.

VI. ACKNOWLEDGEMENT

The author wishes to thank S. M. Bhattacharjee for drawing his attention to this problem and many discussions, and S. Ramaswamy, J. K. Bhattacharjee, and M. Lässig for critical comments.

- [§] email:abhik@physics.iisc.ernet.in
- [1] A.Barabasi and H.E.Stanley, Fractal Concepts in Surface Growth, Cambridge University Press, Cambridge, 1995.
- [2] T.Halpin-Healy and Y.C.Zhang, Phys. Rep., 254, 215, (1995).
- [3] M. Mezard et al., Spin Glass Theory and Beyond (World Scientific, Singapore, 1987).
- [4] K. Barat and B.K.Chakrabarti, Phys. Rep. 258, 377 (1995).
- [5] Lei-Hun Tang et al Phys. Rev. Lett. 65,2422 (1990).
- [6] G.Parisi, J. Phys. (Paris) 51, 1595 (1990).
- [7] S. Mukherji, Phys. Rev. E, 50, R2407 (1994); S. Mukherji and S. M. Bhattacharjee, Phy. Rev. B, 53, R6002 (1996).
- [8] J. Cook and B. Derrida, J. Stat. Phys. 57, 89 (1989).
- [9] D. Forster et al, Phys. Rev. A 16, 732 (1977).
- [10] M.Kardar, G.Parisi and Y.C.Zhang, Phys. Rev. Lett., 56, 889 (1986).
- [11] M.Mezard, J.Phys. (Paris)51,1831 (1990); L-H.Tang, J.Stat.Phys. 77,581 (1994).
- [12] B.Derrida and O.Golinelli, Phys. Rev. A41,4160 (1990); J.M.Kim et al, ibid 44, R4782 (1991).
- [13] C.A.Doty and J.M.Kosterlitz, Phys. Rev. Lett.69, 1979 (1992).
- [14] J.M. Burgers, The Nonlinear Diffusion Equation, Reidel, Boston, 1977.
- [15] J.P. Bouchaud, M. Mézard, and G. Parisi, Phys. Rev. E 52, 3566 (1995).
- [16] M. Kardar, Nucl. Phys. B290, 582 (1987).