Telescope	Area Covered (sq. degrees)	Limiting Magnitude $(R/I)$
CWRU Schmidt	3.2	21.5/20.5
MHO 1.2m	1.1	22.0/20.7
m KPNO~0.9m	0.5	21.5/20.5
KPNO 4.0m	1.3	22.4/21.0
KPNO 4.0m $^{\rm a}$	(2.5)	$\approx 24/\approx 23$

 TABLE 1

 Summary of Optical Imaging for Alpha Persei

<sup>a</sup>Bouvier et al. (1999)

TABLE 2 Photometry of Alpha Persei Stars

Star	$\alpha$ (J2000)	$\delta(J2000)$	$I_c$	$R - I_c$	K	$I_c - K$
AP300	$3\ 17\ 27.6$	$49 \ 36 \ 53.0$	17.85	2.18	14.62	3.23
AP301	$3\ 18\ 09.2$	$49\ 25\ 19.0$	17.75	2.22	14.14	3.61
AP302	$3\ 19\ 08.4$	$48 \ 43 \ 48.5$	17.63	2.08		
AP303	$3\ 19\ 10.9$	$48 \ 42 \ 20.0$	16.98	1.88		
AP304	$3\ 19\ 13.2$	$48 \ 31 \ 55.0$	18.83	2.40		
AP305	$3\ 19\ 21.7$	$49 \ 23 \ 32.0$	18.48	2.34		
AP306	$3\ 19\ 41.8$	$50 \ 30 \ 42.0$	18.40	2.34	14.9	3.5
AP307	$3\ 20\ 20.9$	$48 \ 01 \ 05.0$	17.08	2.01	• • •	•••
AP308	$3\ 20\ 59.7$	$48\ 18\ 37.0$	16.71	1.89	• • •	•••
AP309	$3\ 22\ 40.6$	$48 \ 00 \ 36.0$	16.57	1.88	• • •	
AP275 $^{\rm a}$	$3\ 23\ 03.3$	$48 \ 53 \ 07.0$	17.25	2.20	• • •	
AP310	$3\ 23\ 04.7$	$48 \ 16 \ 13.0$	17.80	2.33	14.55	3.25
AP311	$3\ 23\ 08.4$	$48 \ 04 \ 52.5$	17.70	2.12	14.30	3.40
AP312	$3\ 23\ 14.8$	$48\ 11\ 56.0$	18.60	2.41	15.21	3.39
AP313	$3\ 24\ 08.1$	$48 \ 48 \ 30.0$	17.55	2.13	• • •	
AP314	$3\ 25\ 19.6$	$49\ 17\ 58.0$	18.20	2.26	15.15	3.05
AP315	$3\ 26\ 34.5$	$49\ 07\ 46.0$	18.20	2.34	14.80	3.40
AP316	$3\ 27\ 01.3$	$49 \ 14 \ 40.0$	17.75	2.18	14.48	3.27
AP317	$3\ 28\ 06.0$	$48 \ 45 \ 13.5$	17.85	2.29	15.0	2.85
AP318	$3 \ 30 \ 42.5$	$48\ 21\ 27.0$	17.45	2.16	14.10	3.35
AP319	$3 \ 31 \ 03.2$	$49 \ 02 \ 58.0$	16.89	1.95	• • •	•••
AP320	$3 \ 31 \ 25.3$	$49 \ 02 \ 52.0$	16.79	1.90	• • •	•••
AP321	$3 \ 32 \ 18.7$	$49 \ 32 \ 18.0$	17.75	2.20	• • •	•••
AP322	$3 \ 33 \ 08.3$	$49 \ 37 \ 56.5$	17.60	2.14	14.57	3.03
AP323	$3 \ 33 \ 20.7$	$48 \ 45 \ 51.0$	17.50	2.13	14.33	3.17
AP324	$3 \ 33 \ 48.2$	$48 \ 52 \ 30.5$	18.10	2.36	14.68	3.42
AP325	$3 \ 35 \ 47.2$	$49\ 17\ 43.0$	17.65	2.30	14.14	3.51
AP326	$3 \ 38 \ 55.2$	48 57 31.0	18.70	2.40	15.09	3.61

 $^{\rm a}{\rm AP275}$  is from Prosser (1994). We include it here because it happened to fall in one of our fields and because it is one of three stars with Keck spectra from BM99

		ıre stren		)		$W_{\lambda}(\mathrm{H}\alpha)$	$FWHM(H\alpha)$	r.v.	$W_{\lambda}(\text{Li I})$	$W_{\lambda}(\text{Na I})$
Star	PC2	V0	C81	$R - I_c$	Sp.Type	(Å)	(Å)	$(\mathrm{km}\ \mathrm{s}^{-1})$	(Å)	(Å)
AP165	1.40	1.003		1.52	M3.3 <sup>c</sup>	3.8	3.1	-6.	< 0.1	
AP284	1.57	0.995		1.82	$M4.6^{c}$	6.3	3.2	-3.	< 0.1	
AP296	1.59	1.006		1.87	$M4.7^{c}$	5.8	3.1	5.	< 0.1	
AP268	1.61	1.009		1.91	M5	3.4	3.1	-12	< 0.05	
AP322	1.73	1.017	1.40	1.95	M5.5	5.8	3.3	-19.	< 0.15	7.0
AP312	1.79	1.018	1.49	2.00	M5.5	9.6				8.1
AP313	1.83	1.019		2.03		5.8	3.7		< 0.10	
AP314	1.78	1.012	1.63	2.03	M5.5	< 2.				7.1
AP310	1.87	1.025	1.64	2.06	M6	3.8	3.1	8.	< 0.10	7.6
AP311	1.92	1.010	1.60	2.10	M6	5.7				5.8
AP275	1.92	1.022		2.10		9.3	3.3	-3.	< 0.20	
AP318	1.94	1.021	1.70	2.11	M6	8.7	4.4	-2.	< 0.10	5.7
AP316	1.95	1.031	1.71	2.12	M6	5.8				6.1
AP323	1.98	1.034		2.14		7.7	2.8	-1.	0.6	
AP300	2.05	1.022	1.76	2.18	M6:	7.4	3.3	-2.	0.5	6.2
AP324	2.02	1.04	1.78	2.19	M6.5	5.5	3.3	-14.	1.0	6.8
AP317	2.12	1.056		2.24		5.3	5.2		0.5:	
AP315	2.16	1.05	1.86	2.26	M6.5	5.9	4.1	-13.	0.4	5.9
AP301	2.13	1.057	1.90	2.27	M6.5	7.8				6.2
AP325	2.25	1.07	2.06	2.34	M7	6.5	3.1	-14.	0.9	6.1
AP326	2.43	1.09	2.27	2.44	M7.5	7.:				7.5
AP306	2.31	1.15	2.37	2.45	M8	10.5	2.9	3.		6.2

TABLE 3 Spectroscopy of Alpha Persei Stars<sup>a</sup>

<sup>a</sup>Spectral type, H $\alpha$  FWHM,  $W_{\lambda}({\rm Li}~{\rm i})$  and rv only given if 1200 l/mm spectra taken

<sup>b</sup>See text for definition. <sup>c</sup>Spectral types from Prosser (1992,1994)

# Keck Spectra of Brown Dwarf Candidates and a Precise Determination of the Lithium Depletion Boundary in the Alpha Persei Open Cluster<sup>1</sup>

John R. Stauffer<sup>2</sup>

Smithsonian Astrophysical Observatory, 60 Garden St., Cambridge, MA 02138 (stauffer@cfa.harvard.edu)

David Barrado y Navascués

Max-Planck Institut für Astronomie, Heidelberg, D-69117 Germany (barrado@mpia-hd.mpg.de)

Jerome Bouvier

Laboratoire d'Astrophysique, Observatoire de Grenoble, Université Joseph Fourier, B.P. 53,

38041 Grenoble Cedex 9, France, bouvier@gag.observ-gr.fr

(jerome.bouvier@obs.ujf-grenoble.fr)

Heather L. Morrison<sup>3</sup>

Department of Astronomy, Case Western Reserve University, Cleveland, OH 44106

(heather@vegemite.astr.cwru.edu)

<sup>1</sup>Based on observations obtained at the W.M. Keck Observatory, which is operated jointly by the University of California and the California Institute of Technology and at the Burrell Schmidt telescope of the Warner and Swasey Observatory, Case Western Reserve University

<sup>2</sup>Visiting Astronomer, Kitt Peak National Observatory, National Optical Astronomy Observatories, operated by the Association of Universities for Research in Astronomy, Inc., under cooperative agreement with the National Science Foundation

<sup>3</sup>Heather Morrison is a Cottrell Scholar of Research Corporation and an NSF Career Fellow

## Paul Harding

Steward Observatory, University of Arizona, Tucson, AZ 85726 (harding@as.arizona.edu)

K. L. Luhman

Smithsonian Astrophysical Observatory, 60 Garden St., Cambridge, MA 02138 (kluhman@cfa.harvard.edu)

Thomas Stanke and Mark McCaughrean

Astrophysikalisches Institut Potsdam, An der Sternwarte 16, D14482 Potsdam Germany (tstanke@aip.de; mjm@aip.de)

Donald M. Terndrup

Astronomy Dept., Ohio State University, Columbus, OH 43210 (terndrup@payne.mps.ohio-state.edu)

Lori Allen<sup>2</sup>

Smithsonian Astrophysical Observatory, 60 Garden St., Cambridge, MA 02138 (leallen@cfa.harvard.edu)

Patrick Assouad

International Space University, Parc d'Innovation, Blvd. Gonthier d'Andernach, 67400 Illkirch, France (assouad@mss.isunet.edu)

Received \_

accepted \_

\_;

## ABSTRACT

We have identified twenty-seven candidate very low mass members of the relatively young Alpha Persei open cluster from a six square degree CCD imaging survey. Based on their I magnitudes and the nominal age and distance to the cluster, these objects should have masses less than 0.1  $\mathcal{M}_{\odot}$  if they are cluster members. We have subsequently obtained intermediate resolution spectra of seventeen of these objects using the Keck II telescope and LRIS spectrograph. We have also obtained near-IR photometry for many of the stars. Our primary goal was to determine the location of the "lithium depletion boundary" and hence to derive a precise age for the cluster. Most of our program objects have radial velocities consistent with cluster membership, moderately strong H $\alpha$  emission, and spectral types M5.5 to M8 as expected from their (R-I)<sub>C</sub> colors. We detect lithium with equivalent widths greater than or equal to 0.4 Å in five of the program objects.

We have constructed a color-magnitude diagram for the faint end of the Alpha Persei main sequence, including stars for which high S/N spectra in the region of the lithium  $\lambda 6708$ Å absorption line have been obtained. These data allow us to accurately determine the Alpha Persei single-star lithium depletion boundary at M(I<sub>C</sub>) = 11.47, M(Bol) = 11.42, (R-I)<sub>C0</sub> = 2.12, spectral type M6.0. By reference to theoretical evolutionary models, this converts fairly directly into an age for the Alpha Persei cluster of 90 ± 10 Myr. That age is considerably older than most previously quoted ages for the cluster, but consistent with ages estimated from the upper-main sequence turnoff using recent models which include a moderate amount of convective core overshoot. At this age, the two faintest of our spectroscopically confirmed members should be sub-stellar (i.e., brown dwarfs) according to theoretical models.

Subject headings: stars: low mass, brown dwarfs; open clusters and associations: individual (Alpha Persei)

#### 1. Introduction

Open clusters provide the best means to calibrate stellar age scales. Traditionally, this has meant comparing a color-magnitude diagram of the upper main sequence and red giant branch of a given cluster to theoretical evolutionary isochrones for high mass stars (cf. Sandage 1957; Patenaude 1978; Meynet et al. 1990). While this method is certainly valid qualitatively, it is subject to uncertainties with respect to the rotation rates and duplicity of the upper-main sequence turnoff stars, problems related to the fact that the form of the initial mass function insures that in most cases the number of stars defining the turnoff region will be small, and - perhaps most importantly - the uncertainty regarding the amount of mixing of hydrogen rich matter into the convective core (normally parameterized as "convective core overshoot"). Uncertainty in this latter issue has led to differences in the quoted ages of such well-known clusters as the Pleiades and Hyades by up to a factor of two, with the age of the Pleiades in particular ranging from  $\sim$ 75 Myr to  $\sim$ 150 Myr (Mermilliod 1981; Mazzei & Pigatto 1988).

An alternative means to estimate open cluster ages is to use the location of the pre-main sequence isochrone instead. This has the advantage of completely avoiding the uncertainty in the convective core overshoot parameter and also takes advantage of the form of the IMF (i.e., there are expected to be many more low mass, pre-main sequence stars than high mass post-main sequence stars in a typical open cluster of age  $\leq 200$  Myr). Of necessity, this method can only be applied to young, nearby clusters, where the pre-main sequence turn-on point occurs at relatively bright absolute magnitudes and where the apparent magnitude of the stars defining the pre-main sequence isochrone are within the range accessible for observation. For ages older than about 50 Myr, the method becomes difficult to apply because the displacement of the pre-main sequence isochrone above the ZAMS becomes small when compared to the possible systematic errors in locating

the cluster isochrone relative to an appropriate ZAMS relation. Recent examples of the application of this method to derive age estimates for NGC2547 and IC 2391 are provided in Jeffries & Tolley (1998) and Stauffer et al. (1997a), respectively.

A new way to estimate the age of open clusters has recently been proposed by Basri, Marcy & Graham (1996=BMG), Bildsten et al. (1997), Ushomirsky et al. (1998), Ventura et al. (1998) and others. The idea behind this method is that for stars near the substellar mass limit, the age at which stars become hot enough in their cores to burn lithium is a sensitive function of mass. Furthermore, it is argued that the physics required to predict the location of the "lithium depletion boundary" as a function of age is very well understood and not subject to significant uncertainty (cf. Bildsten et al. 1997). In the mass range of interest, stars are fully convective, and the core lithium abundance will be directly reflected in the surface lithium abundance - and the latter can be be determined by use of the 6708Å Li I doublet. Because the atmospheres of these quite cool stars are complicated (Allard & Hauschildt 1995), it is not vet possible to derive accurate lithium abundances from such spectra even if the lithium doublet can be detected at high signal-to-noise. However, the lithium depletion boundary is expected to be very sharp, with essentially no lithium just above the boundary and essentially cosmic lithium abundance just below the boundary. Therefore, it should suffice to simply detect the point at which the lithium doublet is solidly detected in order to derive a precise age for the cluster.

BMG and Rebolo et al. (1996) were the first to successfully apply this test by detecting lithium in three substellar objects in the Pleiades. However, it was later determined (Basri & Martín 1998) that the exact location of the lithium boundary (and hence the Pleiades age) was uncertain because the brightest of the three objects (PPL15) is a nearly equal mass binary. This problem was resolved by Stauffer, Schultz & Kirkpatrick (1998=SSK), who obtained spectra of an additional 10 faint Pleiades members, five of which still retain their lithium. By providing measurements of a large number of stars near the lithium boundary, SSK were able to determine the absolute magnitude of the lithium depletion boundary to an accuracy of about 0.1 mag, corresponding to an age uncertainty of about 8 Myr. The age derived for the Pleiades by SSK was 125 Myr.

Basri & Martín (1999=BM99) recently reported Keck HIRES spectra of the faintest several candidate Alpha Per members from Prosser (1994). They detected lithium in one of those stars (AP270,  $I_C \simeq 17.9$ ), failed to detect it in another somewhat brighter star thought to be a cluster member (AP275,  $I_C \simeq 17.2$ ), and also failed to detect lithium in a star of uncertain membership status with luminosity intermediate between the other two stars (AP281,  $I_C \simeq 17.6$ ). Based on these data, BM99 determined the cluster age to be in the range 58 to 90 Myr. We have now obtained spectra of a large number of new candidate Alpha Per low mass members; we report the results of the analysis of those spectra here and provide a new, more precise age estimate for the cluster. In a separate paper, we report the probable identification of the lithium depletion boundary in an even younger cluster, IC 2391 (Barrado y Navascués et al. 1999).

## 2. Observations and Data Reduction

## 2.1. Identification of Candidate Faint Members from a CCD Imaging Survey

The primary published source lists for low mass members of Alpha Per are papers by Stauffer et al. (1985, 1989) and Prosser (1992, 1994). Most of the proposed members in these papers were identified from proper motion data; however, the faintest candidates were selected solely on the basis of having locations in a V vs. V-I color-magnitude diagram that are consistent with cluster membership, with followup low-resolution spectroscopy when possible. BM99 observed the faintest published candidate members of Alpha Per. In order to determine a more precise age for the Alpha Persei cluster and to identify truly substellar cluster members, it was necessary for us to create a new list of fainter candidate cluster members. We have addressed that need by obtaining imaging photometry in R and I of about six square degrees of the cluster deep enough to allow us to identify cluster members to  $I_C \simeq 19$ . The telescopes we used and the individual areal coverage are indicated in Table 1. The last dataset indicated in Table 1 was obtained too late to be included in the preparation for the Keck spectroscopy run, and we have not included those data in estimating the areal coverage attained for the current program.

The CCD frames obtained by us fell within a region approximately bounded by 03h15m < RA(2000) < 03h40m and  $48^{\circ} < DEC(2000) < 50^{\circ}30^{\circ}$ . For each of the datasets described in Table 1, we used standard tools within IRAF <sup>4</sup> to calibrate the images, and we used DAOPHOT aperture photometry to obtain magnitudes for the stars in each region. Standard stars from Landolt (1992) were observed to place the photometry on the Cousin's photometric system. In most cases, the internal errors in our photometry for the stars of interest should be of order 0.05 mag (1 $\sigma$ ) or less. The external errors may be larger due to difficulties in placing our photometry on the Cousin's system (our program stars are redder than any of the Landolt standard stars used, in most cases) and due to the expected variability of the program stars (due to starspots). Comparison of multiple observations for a few stars suggests an external accuracy of order 0.1 mag for our photometry.

Candidate Alpha Persei cluster members were defined as those falling above a ZAMS line shifted to the distance and reddening of Alpha Per (assumed to be  $(m-M)_o = 6.23$ ,

<sup>&</sup>lt;sup>4</sup>IRAF is distributed by National Optical Astronomy Observatories, which is operated by the Association of Universities for Research in Astronomy, Inc., under contract to the National Science Foundation, USA

 $A_V = 0.30$  - cf. Pinsonneault et al. 1998;  $A_I = 0.17$ ;  $E(R-I)_C = 0.07$ ). In practice, this corresponds to simply selecting the reddest stars in each field in the I magnitude range of interest. Because our primary goal was simply to identify a set of good candidate cluster members near the lithium depletion boundary, we did not attempt to insure that our search was complete nor did we push our object identifications to the faintest limit possible. In a separate paper, we will report the results of a more complete, deeper search for Alpha Persei members (Bouvier et al. 1999).

We illustrate the technique used to select candidate Alpha Persei members in Figure 1, where we show the I vs.  $(R-I)_C$  color-magnitude diagram for one of the fields observed with the CWRU Burrell Schmidt telescope. The ZAMS shown in Figure 1 is the same as that utilized in Bouvier et al. (1998). We have only retained stars for further consideration with  $16.25 < I_C < 18.75$  and with R-I colors such that they are displaced significantly above (or redward) from the ZAMS due to our narrow focus on defining the lithium depletion boundary in Alpha Per - other Alpha Per members are presumably present in Figure 1 both brighter and fainter than this range, but were not of interest here. The same method was applied to each of our datasets, yielding a total of 27 candidate Alpha Per members. A color-magnitude diagram for the entire set of candidate faint Alpha Per members is shown in Figure 2, where we also include the faintest candidate Alpha Per members from Prosser (1992, 1994). Table 2 provides coordinates and magnitudes for these stars; finding charts are provided in the appendix. The coordinates were derived either using the "ccmap" routine in IRAF (with previously known Alpha Per members providing the input data) or by using the world coordinate system imposed on the image by the telescope operating system with a zero point correction determined from cataloged Alpha Per members. Based on the rms provided by the ccmap routine and checks we have made when we have more than one position estimate for a given star, we expect the positions to be accurate to better than 2 arcseconds. The names for our candidates are a continuation of the series used by

Stauffer et al. (1984,1989) and Prosser (1992, 1994), except that we have left a short gap between the last catalog entry of Prosser (1994) and our first candidate. We have left the gap in case one or two candidate Alpha Per members have been proposed by others between 1994 and 1999, though we are unaware of any such candidates. Because the AP catalog includes stars which were later found not to be Alpha Per members, we do not believe that the existence of this gap in the numbering system should have any deleterious effect.

## 2.2. Spectroscopic Observations

We obtained spectra for some of our Alpha Per candidate members on September 6 and November 24-26, 1998, using the Keck II telescope and the Low-Resolution Imaging Spectrograph (LRIS) (Oke et al. 1996). We used the 400 l/mm grating to obtain quick, low-resolution spectra in the wavelength range  $\lambda\lambda 6250$ -9900Å in order to identify probable field star interlopers in our sample based on their lack of H $\alpha$  emission or spectral type inappropriate for our measured photometry. Integration times for these spectra were typically of order eight minutes. For the most promising candidates, we subsequently obtained higher signal-to-noise spectra using the 1200 l/mm grating, with typical integration times of order 90-120 minutes. The wavelength range covered with these spectra was  $\lambda\lambda 6430$ -7650Å. The spectral resolutions for the two gratings were 7.0Å and 2.5Å, respectively.

In total, we obtained low-resolution spectra of 14 of our candidate Alpha Per members, and high resolution spectra of 11 of these stars. We also obtained spectra of a set of M dwarf spectral standards and a small number of brighter candidate Alpha Per members selected from Prosser (1992,1994).

In a previous paper (SSK) we have analysed Keck spectra of a set of Pleiades brown

- 11 -

dwarf candidates in order to define the lithium depletion boundary in that cluster. We have applied the same analysis techniques to our new Alpha Per spectra. H $\alpha$  equivalent widths were determined using the SPLOT utility in IRAF via both Gaussian fits and direct integration over the profile. Radial velocity estimates from the H $\alpha$  fits were determined by using nearby OH emission lines in the sky spectrum to provide an in-situ flexure correction to the wavelength scale. Based on our previous experience using this technique (cf. SSK) and on the scatter of the derived radial velocities for the Gliese M dwarfs we observed, we believe these radial velocities should have  $1\sigma$  errors of 5-10 km-s<sup>-1</sup>. A number of indices sensitive to the continuum slope and to molecular band strengths (TiO, VO, CaH) were calculated for each spectrum in order to yield accurate estimates of the intrinsic  $(R-I)_C$ color for the program objects, using the Gliese catalog M dwarfs to calibrate the indices. The primary indices measured for this purpose were PC2, a narrow-band color between 7000Å and 7500Å (Martín et al. 1996); the strength of the VO band at 7440 Å (Kirkpatrick et al. 1995); and a measure of the height of the continuum peak at 8100Å relative to the molecular "valleys" on either side which we call 'C81'. We have defined this index as: C81 = 2.0 \* f81/(f79+f85), where f79, f81 and f85 are the summed counts in a 50Å bandpass centered on 7890Å, 8140Å and 8515Å, respectively. We also measured equivalent widths for the NaI doublet at 8200 Å for stars observed with the low resolution grating, and the Li I 6708 Å doublet for stars measured with the high resolution grating. Table 3 provides the results of our spectroscopic data analysis.

Figure 3 provides a montage of the high resolution spectra of four of our target stars where we have detected lithium, in order to illustrate that the  $\lambda$ 6708Å lithium detection is reliable. Figure 4 shows the low resolution spectra of our two latest type candidate Alpha Persei members, which according to the discussion in the next section should have masses below the substellar boundary for the inferred age of Alpha Persei. We estimate the spectral types of these stars to be M7.5 and M8.

## 2.3. Infrared Photometry

We have obtained K-band photometry for most of the objects observed spectroscopically using near-IR cameras attached to the Keck-I, Calar Alto 3.5m, IRTF and Mt. Hopkins 1.2m telescopes. In all cases, magnitudes were derived from aperture photometry. Standard stars were selected either from the faint-standards list of Persson et al. (1998) or the UKIRT faint standards list of Casali (1992). The nominal  $1\sigma$  photometric errors were usually of order 0.05 magnitudes or slightly better. One object - AP306 – had two very discrepant measurements obtained at widely different times; we have adopted the fainter of the two measurements on the assumption that the other observation may have been obtained while the star was flaring.

The K band photometry is provided in Table 2.

## 3. Discussion

#### 3.1. Cluster Membership

Before we can consider the implications of the new data, we must first establish which of the stars we have observed are in fact probable members of the Alpha Persei cluster. Traditionally, cluster membership comes primarily from proper motions and secondarily from radial velocities, color-magnitude diagrams, color-color diagrams and spectral indices (metallicity, chromospheric activity, lithium abundance, etc.). For the magnitude range of interest to us, proper motions are not possible at present due to lack of suitably deep first epoch images. In any case, proper motions are only of limited use in Alpha Per because the cluster motion is not significantly displaced from the centroid of field star motions in that direction (cf. Prosser 1992). By selection, all of our stars are consistent with being cluster members based on their location in a color-magnitude diagram using the photometry we derived from our CCD images. How do the other data we have obtained affect the assessment of cluster membership for these stars?

Figure 5 shows two color-magnitude diagrams for our program stars. For the  $I_C$  vs.  $(R-I)_C$  diagram, we have used the spectroscopically estimated  $(R-I)_C$  color rather than the color from aperture photometry because we believe the former estimate provides a more accurate and homogeneous measure of the star's color, and one that is reddening free. Two stars - AP312 and AP314 - fall well below the lower envelope of the locus of most of the program objects in both diagrams, and we consider them to be nearly certain non-members. AP314 is also the only object observed which does not have H $\alpha$  in emission, thus adding confidence that it is in fact a much older, field dM star. One other star - AP322 - falls a few tenths of a magnitude low in both figures, and has the most discrepant radial velocity of all of the stars observed at high resolution. We consider it to be a probable non-member. AP317 falls well below the locus of the other stars in the I-K diagram, but within the main locus in the R-I diagram - either the measured K magnitude is about 0.4 mag too faint or this is likely to be a background, reddened field star; we consider it to be just a possible member. Finally, two stars - AP301 and AP325 - are displaced well above the locus of the others in both diagrams; because their spectral properties are consistent with cluster membership, we consider them to be probable binary members of Alpha Per.

With the exception of AP314, all of the program objects have  $H\alpha$  in emission with equivalent widths ranging from 3 to 10 Å. We expect the  $H\alpha$  emission equivalent widths in the late M dwarf members of Alpha Per to be like that found for similar stars in the Pleiades and Hyades based on evidence that the rotational velocities for these stars should be quite high (Jones, Fischer & Stauffer 1996; Stauffer et al. 1997b; Oppenheimer et al. 1997).

Many field dM stars in this spectral type range also have H $\alpha$  emission with these strengths, so this is a necessary but not sufficient condition for cluster membership. Field dM stars in this spectral type range with the lithium 6708Å doublet strongly in absorption are, however, extremely rare. We therefore argue that the five program objects with prominent lithium absorption features are nearly certain Alpha Per members. The radial velocities we have derived are consistent with Alpha Per membership for all of our targets except for AP322 given that  $\langle v_r \rangle \simeq -2$  km-s<sup>-1</sup> for Alpha Per (Prosser 1992) and that our  $1\sigma$  measurement error is 5-10 km-s<sup>-1</sup>. Finally, the fact that the NaI 8200Å doublet equivalent widths for our program stars are greater than 5 Å indicates that they are neither giants nor  $\sim 1$  Myr old PMS stars. When compared in detail with the small number of Gliese M dwarfs we have observed, the NaI equivalent widths for the Alpha Per members are slightly smaller than for Gliese M dwarfs of the same spectral type. A similar effect has been noted in the Pleiades by Steele & Jameson (1995) and Martín et al. (1996) and in IC 2391 by Barrado y Navascués et al. (1999); those authors attribute the result to lower gravity for the slightly PMS cluster stars. This is plausibly the right explanation for our Alpha Per sample also, and thus argues that we have indeed isolated a set of young M dwarfs.

Given the above considerations, we believe that all but a few of the stars we have observed spectroscopically are probable Alpha Per members. The likely non-members are AP312, AP314 and AP322, and we will exclude those stars from further discussion. AP317 has uncertain membership, and in the remaining discussion we will consider it as only a possible member.

#### 3.2. The Lithium Depletion Boundary and the Age of Alpha Per

We are now in a position to obtain our estimate of the location of the lithium depletion boundary. Figure 6 shows an  $I_C$  vs.  $(R-I)_C$  plot of our probable cluster members, where we highlight the stars where lithium has been detected. We also include AP270 in the plot, since AP270 was the one star with a lithium detection from Basri & Martín (1999). As before, the x-axis is derived from our spectra and so is reddening free; the y-axis has been corrected for a uniform assumed extinction of  $A_I = 0.17$ . The figure shows a clearly delineated boundary between the stars with and without lithium. The Alpha Per lithium boundary occurs at  $(R-I)_C = 2.12$ , with an uncertainty of only a few hundredths of a magnitude, largely dependent on possible systematic errors in the conversion from spectral indices to intrinsic R-I color. One concern might be that the gravity difference between the slightly PMS Alpha Per stars and the main-sequence Gliese M dwarf calibrators might lead to a different relation between spectral index and color, thus causing our inferred R-I colors to be systematically in error. We believe that the actual errors from this cause are small for several reasons: (a) our spectra cover essentially exactly the wavelength region sampled by the R and I photometric bands, and so whatever is acting to affect the broadband colors will also be affecting our spectra; (b) our spectral indices include both measures of local continuum color - e.g. the PC indices from Martín et al. (1996)- and measures of the depth of molecular bands. There is good agreement between the colors inferred from both types of indices; (c) the expected gravity difference between the Alpha Per stars and ZAMS star at the color of the boundary is not large - using the Baraffe et al. (1998 = BCAH) models and the age we derive below, log g for a star at the boundary at Alpha Per age is  $\sim 4.85$  vs. 5.2 on the ZAMS; and - perhaps most importantly - (d) we have a test of our assumption from the Bouvier et al. (1998) and Stauffer et al. (1998) Pleiades papers. That is, Bouvier et al. obtained photometric  $(R-I)_C$  colors for a set of very low mass Pleiades stars, and Stauffer et al. measured spectroscopic estimates of  $(R-I)_C$  in exactly the same way we have for Alpha Per. After correcting for the small and nearly uniform reddening in the Pleiades,

the mean difference between the photometric and spectroscopic estimates of R-I is only 0.01 mag (for seven stars). Since the Pleiades is only slightly older than Alpha Persei, we believe this demonstrates that the spectroscopic R-I estimates we derive in Alpha Per are not significantly in error due to the slight gravity difference compared to the calibrators. There is similarly good agreement between the photometric and spectroscopic measures of (R-I)<sub>C</sub> in IC 2391 (Barrado y Navascués et al. 1999).

The R-I color of the lithium boundary that we have derived for Alpha Per is ~0.08 magnitudes bluer than for the Pleiades (see SSK), as qualitatively expected given the assumed younger age for Alpha Per. In order to estimate the I magnitude of the lithium depletion boundary, we have fit an illustrative single-star locus to the lower envelope of the observed stars, as indicated by the dashed curve in Figure 6. Using this curve as a guide, we estimate that the lithium depletion boundary is at  $I_{C,0} \sim 17.70$ . The boundary is very well defined in terms of the R-I color, but more poorly defined in terms of the I magnitude - presumably due to a combination of differential reddening, unresolved binaries and measurement errors. We adopt 0.15 mag as a somewhat arbitrary estimate of the possible one sigma error in our location of the I magnitude of the lithium depletion boundary.

To derive an age, we must adopt a distance to the Alpha Per cluster. Based on his analysis of the existing membership studies and photometry available for Alpha Per, Prosser(1992,1994) advocated a distance modulus of  $(m-M)_o = 6.15$ . The most recent analysis of the Hipparcos data for the Alpha Per cluster yields a distance modulus of  $(m-M)_o = 6.31$  (van Leeuwen 1999). Pinsonneault et al. (1998) derived  $(m-M)_o = 6.23$ based on intercomparing main-sequence fits for the open clusters analysed by the Hipparcos teams. We adopt  $(m-M)_o = 6.23$  as a convenient average of the above results, with the realization that there is an uncertainty of order 0.1 mag in this estimate.

With the above distance, the absolute I magnitude of the lithium depletion boundary

in Alpha Per is  $M(I_C) = 11.47$ . Figure 3 of our paper on the lithium depletion boundary in the Pleiades (Stauffer et al. 1998) - based on the models of Baraffe et al. (1998) provides a direct calibration to convert the absolute I magnitude of the lithium boundary to an age for a cluster. Using that calibration, we derive an age for the Alpha Persei cluster of 90 Myr. Adding the uncertainty in the Alpha Per distance and the uncertainty in the measured location of the lithium depletion boundary in quadrature, we crudely put an error bar of 0.18 mag on our estimate of the absolute I magnitude of the lithium depletion boundary. Folding that error into Figure 3 of Stauffer et al. (1998), the uncertainty in our age estimate from this method is approximately  $\pm 8$  Myr.

Because the lithium depletion boundary is much more precisely defined in terms of its R-I color, it would be useful to be able to use the BCAH model predictions of the R-I colors as a function of age to derive an age estimate for Alpha Persei. Unfortunately, the current status of the models precludes that - for the cool dwarfs of interest, the models do not yet accurately reproduce V-I or R-I colors, presumably due to inaccuracies in the molecular line lists. It is believed that the BCAH models are accurate at K, and so we can derive alternate age estimates using both the absolute K magnitude of the lithium boundary and the I-K color of the boundary. We are limited in our ability to do that because there are fewer stars with measured K photometry and because the I and K photometry are not contemporaneous, which is significant since we expect most of these stars to be photometric variables. As can be inferred from Figure 5b and Table 2, the lithium boundary in the K vs. I-K diagram is defined by AP323 (the bluest star in the diagram with lithium, but probably a binary), AP310 (the reddest apparently single, Alpha Per member without lithium in this diagram), and AP300 (the bluest apparently single member with lithium). Our best estimate is that the lithium boundary is at about  $M(K) \sim 8.3$  and  $(I-K)_0 \sim 3.07$ . Those values correspond to ages of about 80 Myr and 100 Myr, respectively, using the BCAH models.

Finally, it is also possible to use the theoretical models by D'Antona & Mazzitelli (1997) or Burrows et al. (1997) to estimate the cluster age from the location of the lithium boundary. For these models, we convert the I magnitude of the boundary to a bolometric magnitude using an average of the bolometric corrections inferred from Monet et al. (1992) and Leggett et al. (1996). We derive  $M(Bol) \sim 11.40$  in that fashion. Using that bolometric magnitude and the theoretical models we can then estimate the age. The resultant ages for the two models are  $\simeq 85$  Myr for D'Antona & Mazzitelli and about 90 Myr for the Burrows et al. models.

From the above considerations, we believe the best current estimate for the age of the Alpha Persei cluster based on our lithium data and the current models is  $90 \pm 10$  Myr. An improved estimate will be possible when either additional photometry becomes available (in particular, more and better near-IR colors) or when the theoretical models can be improved to predict better the R-I or V-I colors of stars in this spectral type range.

As noted previously, BM99 derived an age estimate for Alpha Persei using the lithium depletion boundary method of 65 Myr. However, this was essentially the minimum age for the cluster that was compatible with their data. They quoted a maximum age compatible with their data of  $\sim$ 90 Myr, corresponding to locating the lithium depletion boundary essentially at the magnitude of the one star where they detected lithium (AP270). We believe, based on our larger sample of stars, that the Alpha Per lithium depletion boundary is in fact essentially just at (or slightly brighter than) AP270, and therefore there is little real disagreement between the two results.

## 3.3. Substellar Members of the Alpha Persei Cluster

If we adopt an age of 90 Myr for Alpha Persei, then the mass corresponding to the lithium depletion boundary is ~0.085  $\mathcal{M}_{\odot}$  according to the BCAH models, and an object currently at that absolute magnitude is destined to be a hydrogen burning, main sequence star. At that age, the I magnitude corresponding to 0.075  $\mathcal{M}_{\odot}$  according to their models is ~18.2 (at the Alpha Per distance and reddening). Using the D'Antona & Mazzitelli (1997) models, we estimate this point to be at  $I_C \sim 18.0$ . Taking the fainter of the two estimates (the BCAH estimate), we infer that the faintest two of our probable members for which we have both spectroscopic and photometric information are likely to be substellar. The inferred mass of the faintest of these stars (AP326) based on the BCAH models is ~ 0.063  $\mathcal{M}_{\odot}$ .

#### 4. Summary and Implications

We have used an imaging survey of six square degrees of the Alpha Persei cluster to identify about a dozen highly probable cluster members with estimated masses near the hydrogen burning mass limit. Spectra and photometry of these stars has allowed us to determine the location of the lithium depletion boundary in the cluster to be at  $M(I_C) =$ 11.47, corresponding to an age of 90 Myr according to the theoretical models of Baraffe et al. (1998). The two coolest probable members for which we have spectra have masses below the hydrogen burning mass limit for this age, and are therefore brown dwarfs.

All three clusters with ages derived from the lithium depletion boundary (Pleiades -Stauffer et al. 1998; Alpha Persei; and IC 2391 - Barrado y Navascués et al. 1999) have lithium ages which are significantly older than that which would be derived from theoretical models which do not include convective core overshoot at high masses. The lithium depletion ages for the Pleiades and Alpha Persei are in good agreement, however, with upper-main sequence turnoff ages derived from theoretical models by Ventura et al. (1998) which incorporate convective core overshoot and modern opacities (they derive ages of 120 Myr and 80 Myr for the Pleiades and Alpha Persei, respectively). The ratio of the age derived from the lithium boundary to that derived from the upper-main sequence turnoff using older non-overshoot models (e.g., Mermilliod 1981) is approximately the same in all three cases, suggesting a similar amount of core overshoot is needed to normalize the ages - and hence that the amount of convective core overshoot is not a strong function of mass.

It will be important to extend the determination of the lithium depletion boundary ages to clusters of other ages in order to continue to refine the open cluster age scale and to constrain the mass dependence of the convective core overshoot parameter. The amount of effort required to do this should not be underestimated, however. For a cluster older than those where the boundary has so far been determined, the absolute magnitude of the lithium depletion boundary is fainter, making spectroscopy more difficult. The Hyades - at an age of 600 Myr or older - is too old for the test to be applicable because the lithium boundary becomes fixed at ~0.06  $\mathcal{M}_{\odot}$  for all clusters older than about 250 Myr (i.e., the cores of brown dwarfs less massive than that never become hot enough to burn lithium). Given the realities of what clusters exist within 500 pc from the Sun, perhaps the best target cluster for the purpose would be NGC2516 with a nominal distance of order 380 pc and a nominal age of about 140 Myr (Jeffries, Thurston & Pye 1997). Assuming the real age is slightly older (say 150 or 160 Myr), the lithium depletion boundary would be at about I  $\sim 20.6$  according to the BCAH models, which is faint enough that detection of the lithium  $\lambda 6708$ Å feature would be a challenge even with a 10m class telescope. At the other end of the age range, the lithium depletion boundary method is not applicable for very young clusters (ages less than about 10 Myr) because lithium burning will not have begun throughout the mass range of interest. For clusters between 10 and 50 Myr old, the lithium depletion boundary should occur at relatively bright absolute magnitudes, but successful

implementation of the method will still not be a simple exercise. The primary difficulty is a lack of known, or at least known and well-studied, clusters in this age range and the concomittant need to do a significant amount of "spade" work. We nevertheless expect that the work in this area will bear fruit in the near future, and that other lithium depletion ages will become available for clusters younger than IC 2391.

The spectra reported here were obtained at the W. M. Keck Observatory. The W. M. Keck Observatory is operated as a scientific partnership between the California Institute of Technology and the University of California. It was made possible by the generous financial support of the W.M. Keck Foundation. JRS acknowledges support from NASA Grants NAGW-2698 and NAGW-3690. DBN acknowledge the fellowship by the *Instituto Astrofísico de Canarias*, Spain, and the *Deutsche Forschungsgemeinschaft*, Germany. DMT and HM thank the NSF for support through NSF Grants AST-9731621 and AST-9624542. We thank Lee Hartmann, Cesar Briceño, Michael Pahre, Andrew Connelly, Ben Oppenheimer, Andrea Ghez and Russel White for obtaining data used in the preparation of this paper. We also thank NASA for making the Keck telescopes available to the community for this type of research.

#### A. Finding Charts for New Candidate Alpha Persei Cluster Members

We provide finding charts for our new Alpha Persei candidate members in Figure 7. Each chart is 3' x 3', with North to the top and East to the left. The candidate member is indicated by a circle. The charts were created from several different telescope/camera systems, and so the pixel scale varies from chart to chart - but the field of view is the same in all cases.

#### REFERENCES

- Allard, F. & Hauschildt, P. H. 1995, ApJ, 445, 433.
- Baraffe, I., Chabrier, G., Allard, F., & Hauschildt, P. 1998, A&A, 337, 403.
- Barrado y Navascués et al. 1999, in preparation.
- Basri, G., & Martín, E. L. 1998, in ASP Conf. Ser. 134, Brown Dwarfs and Extrasolar Planets Proceedings, ed. R. Rebolo, E. L. Martín, M. R. Zapatero-Osorio (San Francisco: ASP), 284
- Basri, G. & Martín, E.L. 1999, ApJ, 510, 266.
- Basri, G., Marcy, G. & Graham, J. 1996, ApJ, 458, 600.
- Bildsten, L., Brown, E., Matzner, C., & Ushomirski, G. 1997, ApJ, 482, 442.
- Bouvier, J., Stauffer, J., Martín, E., Barrado y Navascués, D., Wallace, B., & Béjar, V. 1998, A&A, 336, 490.
- Bouvier et al. 1999, in preparation.
- Burrows, A., Marley, M., Hubbard, W., Lunine, J., Guillot, T., Saumon, D., Freedman, R., Sudarsky, D., & Sharp, C. 1997, ApJ, 491, 856.
- Casali, M. 1992, JCMT UKIRT Newsletter 4, 33.
- Chabrier, G., & Baraffe, I. 1997, A&A, 327, 1039.
- D'Antona, F. & Mazzitelli, I. 1997, priv. comm.
- Jeffries, R. D., Thurston, M. R., & Pye, J. P. 1997, MNRAS, 287, 350.
- Jeffries, R.D. & Tolley, A.J. 1998, MNRAS, 300, 331.
- Jones, B.F., Fischer, D., & Stauffer, J. 1996, AJ, 112, 1562.
- Kirkpatrick, J.D., Henry, T. & Simons, D. 1995, AJ, 109, 797.

- Landolt, A. U. 1992, AJ, 104, 340.
- Leggett, S. 1992, ApJS, 82, 351.
- Leggett, S., Allard, F., Berriman, G., Dahn, C., & Hauschildt, P. 1996, ApJS, 104, 117.
- van Leeuwen, F. 1999, A&A, 341, 71.
- Marcy, G., Basri, G. & Graham, J. 1994, ApJ, 428, L57.
- Martín, E.L., Rebolo, R. & Zapatero-Osorio, M.R. 1996, ApJ, 469, 706.
- Mazzei, P., & Pigatto, L. 1988, A&A, 193, 148.
- Mermilliod, J.-C. 1981, A&A, 97, 235.
- Meynet, G., Mermilliod, J.-C., & Maeder, A. 1993, A&AS, 98, 477.
- Monet, D., et al. 1992, AJ, 103, 638.
- Oke, J.B., Cohen, J.G., Carr, M., Cromer, J., Dingizian, A., Harris, F., Labrecque, S., Lucinio, R. Schaal, W., Epps, H. & Miller, J. 1995, PASP, 107, 375.
- Oppenheimer, B., Basri, G., Nakajima, T., & Kulkarni, S. 1997, AJ, 113, 296.
- Patenaude, M. 1978, A&A, 66, 225.
- Persson, S.E., Murphy, D., Krzeminski, W., Roth, M. & Rieke, M. 1998, AJ, 116, 2475.
- Pinsonneault, M., Stauffer, J., Soderblom, D., King, J., & Hanson, R. 1998, ApJ, 504, 170.
- Prosser, C. F. 1992, AJ, 103 488.
- Prosser, C. F. 1994, AJ, 107, 1422.
- Rebolo, R., Zapatero-Osorio, M., & Martín, E. 1995, Nature, 377, 129.
- Rebolo, R., Martín, E.L., Basri, G., Marcy, G. & Zapatero-Osorio, M.R. 1996, ApJ, 469, L53.
- Sandage, A. 1957, ApJ, 126, 326.

- Stauffer, J., Hartmann, L., Burnham, J.N., & Jones, B.F. 1985, ApJ, 289, 247.
- Stauffer, J., Hartmann, L., & Jones, B.F. 1989, ApJ, 346, 160.
- Stauffer, J., Schultz, G., & Kirkpatrick, J.D. 1998, ApJ, 499, L199 (SSK).
- Stauffer, J., Hartmann, L., Prosser, C. Randich, S., Balachandran, S., Patten, B., Simon, T., & Giampapa, M. 1997a, ApJ, 479, 776.
- Stauffer, J. R., Balachandran, S., Krishnamurthi, A., Pinsonneault, M., Terndrup, D. M., & Stern, R. A. 1997b, ApJ, 475, 604.
- Steele, I. & Jameson, R. 1995, MNRAS, 272, 630.
- Ushomirsky, G., Matzner, C., Brown, E., Bildsten, L., Hilliard, V., & Schroeder, P. 1998, ApJ, 497, 253.
- Ventura, P., Zeppieri, A., Mazzitelli, I., & D'Antona, F. 1998, A&A, 334, 953.

This manuscript was prepared with the AAS  $IAT_EX$  macros v3.0.

## FIGURE CAPTIONS

Figure 1: Color-magnitude diagram for an approximately 1.5 square degree region of the Alpha Persei cluster based on data from the CWRU Schmidt telescope. The vast majority of the stars are background dwarfs in the galactic disk. The large solid dots indicate objects that we have identified as possible cluster members. The solid line is an empirical main sequence shifted to the distance (r=176 pc) and reddening of the cluster (A<sub>I</sub> = 0.17;  $E(R-I)_C = 0.07$ ).

Figure 2: Color-magnitude diagram for all of the candidate Alpha Per members identified in our imaging survey. Also shown are a number of probable Alpha Per members identified by Prosser (1992,1994).

Figure 3: A small portion of the Keck LRIS 1200 l/mm spectra for four of the Alpha Per members where lithium was detected. The  $\lambda 6708$ Å feature is identified by the arrow. The Alpha Per member is shown as a solid line; a scaled spectrum of a field M dwarf of the same spectral type with no detected lithium is overplotted as a dashed line.

Figure 4: Low resolution spectra of our two latest type probable Alpha Per members. AP326 has spectral type  $\sim$ M7.5 and AP306 has spectral type  $\sim$ M8; their inferred masses are of order 0.065  $\mathcal{M}_{\odot}$ .

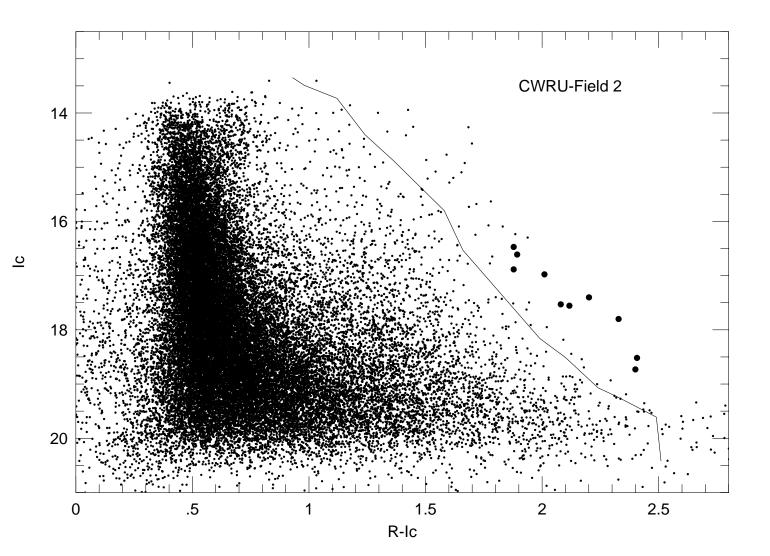
Figure 5a:  $I_C$  vs.  $(R-I)_C$  plot for our Alpha Per sample. The y-axis is the observed I magnitudes from our photometry, whereas the x-axis values are the intrinsic  $(R-I)_C$  colors estimated from our spectra.

Figure 5b: K vs. (I-K) plot for the stars with such data in our sample.

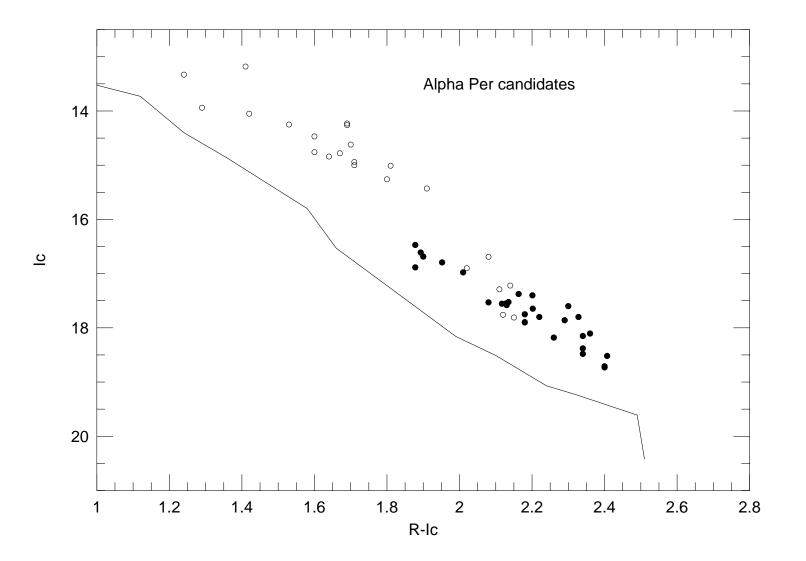
Figure 6:  $I_{C0}$  vs  $(R-I)_C$  plot for the Alpha Per stars in our sample believed to be probable

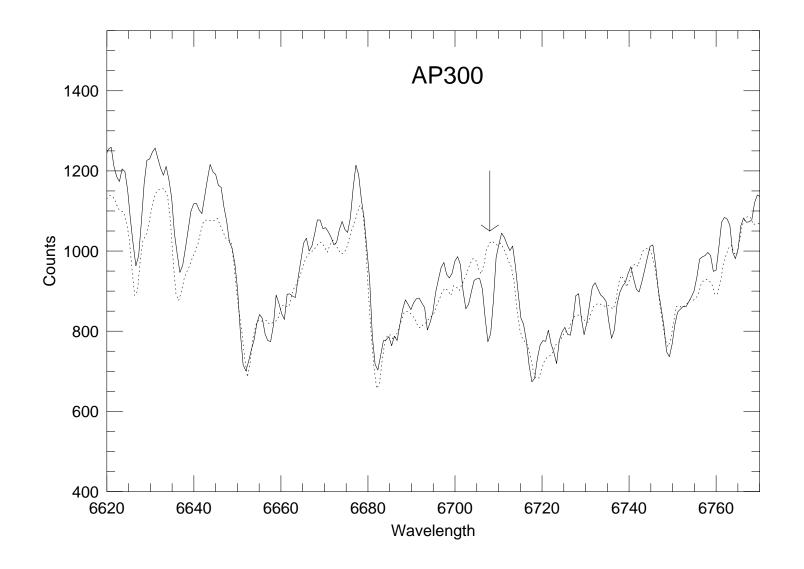
or possible members. The I magnitudes have been corrected for an assumed uniform extinction of  $A_I = 0.17$ . The  $(R-I)_C$  colors are our spectroscopic estimates and so are inherently reddening free. Also included are probable members from Prosser (1992,1994). The different symbol types are identified within the body of the figure. The solid curve is our empirical main sequence, and the dashed curve is a plausible single-star Alpha Per locus near the region of the lithium depletion boundary. AP270 is plotted using photometry from Prosser (1994), with the measured V-I color transformed to R-I using data in Leggett (1992). The assumed distance modulus is  $(m-M)_o = 6.23$ .

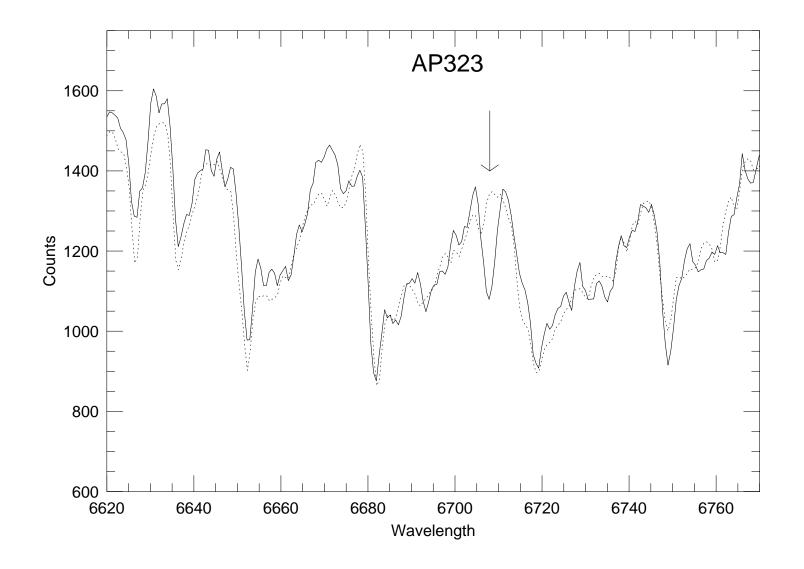
Figure 7: Finding charts for the new candidate Alpha Persei members from Table 1.

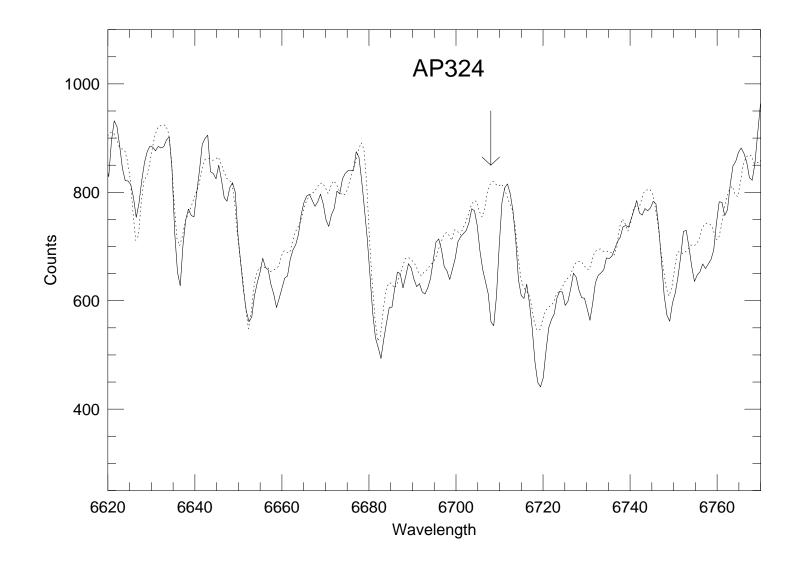


- 27 -

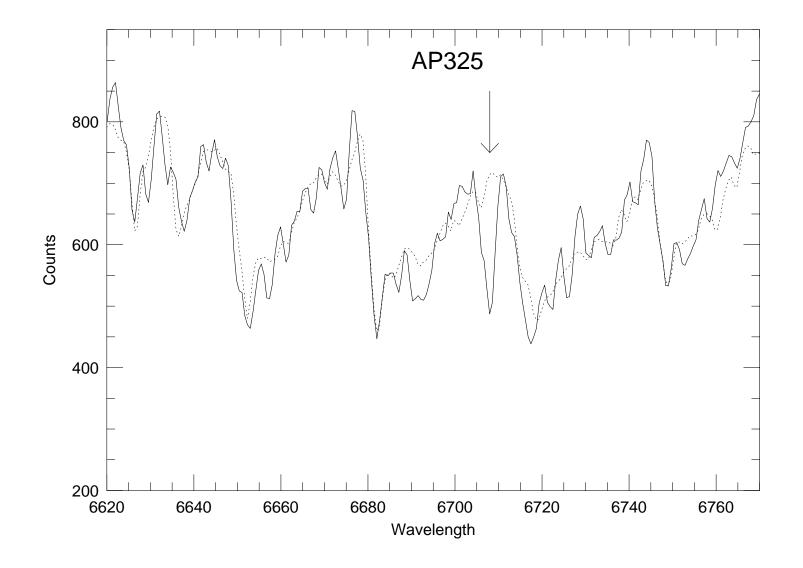








 $^{-} 31 -$ 



-32 -

