$\begin{array}{l} \mathrm{DSF}-29/99\\ \mathrm{astro}-\mathrm{ph}/9907420 \end{array}$

Primordial Nucleosynthesis: Accurate Predictions

S. Esposito, G. Mangano, G. Miele, and O. Pisanti^{a*}

^aDipartimento di Fisica, Universitá di Napoli "Federico II", and INFN, Sezione di Napoli, Mostra D'Oltremare Pad. 20, I-80125 Napoli, Italy

Big Bang Nucleosynthesis (BBN) represents a key subject of modern cosmology since it is a powerful tool to study fundamental interactions. In the recent years, the improvement on the measurement accuracy of light primordial nuclei abundances allowed BBN to enter in a sort of precision era. In view of this, a great theoretical effort has been devoted to make theoretical predictions comparably accurate. Unfortunately, as far as D, ${}^{3}He$ and ${}^{7}Li$ are concerned, the theoretical uncertainty on their primordial abundances is greatly dominated by a poor knowledge of many nuclear reactions involved in their production. On the contrary, the ${}^{4}He$ abundance results into a robust prediction and thus an effort to reduce at less than 1% its theoretical uncertainty is meaningful.

To improve the accuracy on the prediction of ${}^{4}He$ abundance in Ref. [1] we performed a thoroughly analysis of all corrections to the proton/neutron conversion rates, $\nu_{e} + n \leftrightarrow e^{-} + p$, $e^{+} + n \leftrightarrow \overline{\nu}_{e} + p$, $n \leftrightarrow e^{-} + \overline{\nu}_{e} + p$ which fix at the freeze out temperature ~ 1 MeV the neutron to proton density ratio. The Born rates, obtained in the tree level V-A limit and with infinite nucleon mass, have been corrected to take into account three classes of relevant effects: electromagnetic radiative corrections, finite nucleon mass corrections and plasma effects.

1. The total corrections to Born rates

Let us consider for example, the averaged rate per nucleon for process $n \to e^- + \overline{\nu}_e + p$. In the simple V - A tree level, and in the limit of infinite nucleon mass (*Born approximation*), one has

$$\omega_B = \frac{G_F^2 \left(C_V^2 + 3C_A^2 \right)}{2\pi^3} \int_0^\infty d|\mathbf{p}'| |\mathbf{p}'|^2 q_0^2 \\ \times \Theta(q_0) \left[1 - F_\nu(q_0) \right] \left[1 - F_e(p'_0) \right], \tag{1}$$

 \mathbf{p}' and p'_0 are the electron momentum and energy, and q_0 the neutrino energy. The functions F_{ν} and F_e denote the neutrino (antineutrino) and electron (positron) Fermi distributions, respectively [1,2].

The accuracy of Born approximation can be tested by comparing, for example, the prediction for neutron lifetime obtained from (1) in the limit of vanishing temperature, $\tau_n \simeq 961 \ s$, with the experimental value $\tau_n^{ex} = (886.7\pm1.9) \ s$ [3]. To recover the experimental value, a correction of about 8% is expected to come from radiative and/or finite nucleon mass effects. In Figure 1 the Born rates for $n \to p$ processes are reported. In Figure 2 the total corrections, listed above, to Born rates are shown. They are essentially dominated by radiative and *kinetic* corrections which at low temperature amount to 8% of the total rates.

2. The set of equations for BBN

The BBN equations [2] can be transformed in a set of $N_{nuc} + 1$ differential equations for

^{*}Talk given by G. Miele at the International Workshop on Particles in Astrophysics and Cosmology: From Theory to Observation, Valencia 1999.

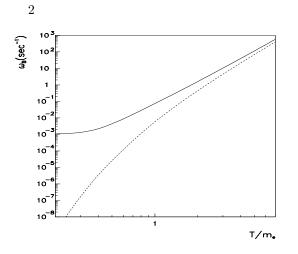


Figure 1. The total Born rates, ω_B , for $n \to p$ (solid line) and $p \to n$ transitions (dashed line).

 $\hat{h} \equiv n_B/T^3$ and the nuclide relative abundances X_i with $z = m_e/T$ as the evolution parameter. In terms of these new variables the BBN set of equations becomes

$$\frac{d\hat{h}}{dz} = \left[1 - \hat{H} \ G\right] \frac{3\hat{h}}{z},\tag{2}$$

$$\frac{dX_i}{dz} = G \frac{\widehat{\Gamma}_i}{z} \qquad i = 1, ..., N_{nuc} \quad , \tag{3}$$

where $(\Theta = \Theta(z_D - z))$

$$G = \left[\sum_{\alpha} (4\hat{\rho}_{\alpha} - z\frac{\partial\hat{\rho}_{\alpha}}{\partial z}) + 4\Theta\hat{\rho}_{\nu} + \frac{3}{2}\hat{h}\sum_{j}X_{j}\right] \times \left\{3\left[\sum_{\alpha} (\hat{\rho}_{\alpha} + \hat{p}_{\alpha}) + \frac{4}{3}\Theta\hat{\rho}_{\nu} + \hat{h}\sum_{j}X_{j}\right]\hat{H} + \hat{h}\sum_{j} \left(z\Delta\widehat{M}_{j} + \frac{3}{2}\right)\hat{\Gamma}_{j}\right\}^{-1} (4)$$

In the previous equations $z_D = m_e/T_D$ (T_D is the neutrino decoupling temperature), $\alpha = e, \gamma$, and the dimensionless Hubble parameter $\hat{H} = H/m_e$ reads

$$\widehat{H} = \sqrt{\frac{8\pi}{3}} \frac{m_e}{M_P} \frac{1}{z^2} \left[\hat{\rho}_{\gamma} + \hat{\rho}_e + \hat{\rho}_{\nu} \right]$$

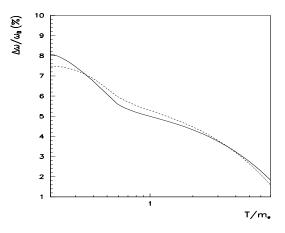


Figure 2. The total corrections to Born rates for $n \leftrightarrow p$ transitions (the same notation of Figure 1 is adopted).

$$+ \hat{h} \left(z \widehat{M}_u + \sum_j \left(z \Delta \widehat{M}_j + \frac{3}{2} \right) X_j \right) \right]^{1/2}.$$
 (5)

The quantities $\widehat{M}_u = M_u/m_e$, $\Delta \widehat{M}_j = \Delta M_j/m_e$, $\widehat{\Gamma}_j = \Gamma_j/m_e$ are the dimensionless atomic mass unit, mass excess and rate, respectively.

The initial value for (2) is provided in terms of the final baryon to photon density ratio η according to the equation

$$\hat{h}_{in} = \frac{2\zeta(3)}{\pi^2} \eta_{in} = \frac{11}{4} \frac{2\zeta(3)}{\pi^2} \eta \quad . \tag{6}$$

The condition of Nuclear Statistical Equilibrium (NSE), very well satisfied at the initial temperature $T_{in} = 10 \ MeV$, fixes the initial nuclide relative abundances. From NSE one gets

$$X_{i}(T_{in}) = \frac{g_{i}}{2} \left(\zeta(3) \sqrt{\frac{8}{\pi}} \right)^{A_{i}-1} A_{i}^{\frac{3}{2}} \eta^{A_{i}-1} \\ \times \left(\frac{T_{in}}{M_{N}} \right)^{\frac{3}{2}(A_{i}-1)} X_{p}^{Z_{i}} X_{n}^{A_{i}-Z_{i}} e^{\frac{B_{i}}{T_{in}}},$$
(7)

where B_i denotes the binding energy.

3. Light Element Abundances

By using in the BBN equations the corrected rates for $n \leftrightarrow p$ processes one can predict, with

high accuracy, the primordial values for D, ${}^{3}He$, ${}^{4}He$ and ${}^{7}Li$

$$Y_{2} = \frac{X_{3}}{X_{2}}, \qquad Y_{3} = \frac{X_{5}}{X_{2}},$$
$$Y_{4} = \frac{M_{6} X_{6}}{\sum_{j} M_{j} X_{j}}, \qquad Y_{7} = \frac{X_{8}}{X_{2}}.$$
(8)

Using the results of [4] to quantify the uncertainties coming from nuclear reaction processes, on can observe that only for Y_4 the correction to Born rates affects result on Y_4 by an amount larger than the theoretical uncertainties, including nuclear reactions. For D, ³He and ⁷Li the uncertainty, due to the poor knowledge of nuclear reaction rates, is estimated to be of the order of $(10 \div 30)\%$ [4], thus much less than the effects of radiative/thermal correction on $n \leftrightarrow p$ rates.

In Fig. 3 the predictions on Y_4 are shown versus η for $N_{\nu} = 2, 3, 4$ and for a 1 σ variation of τ_n^{ex} . The two experimental estimates for the primordial ⁴He mass fraction, $Y_4^{(l)} =$ $0.234\pm0.002\pm0.005$ and $Y_4^{(h)} = 0.243\pm0.003$ (see for example [5]) are the horizontal bands. Fig.s 4 and 5 show the predictions for D and ⁷Li abundances. Note that, due to the negligible variation of Y_2 and Y_7 on small τ_n changes, no splitting of predictions for 1 σ variation of τ_n^{ex} is present.

4. Conclusions

A detailed study of the effects on primordial abundances of the radiative, finite nucleon mass, thermal and plasma corrections to Born rates $n \leftrightarrow p$ has been recently carried out [2]. This analysis which has reduced the uncertainty on Y_4 to less than 1% has been performed using an update version of the BBN standard code [6].

REFERENCES

- S. Esposito, G. Mangano, G. Miele, and O. Pisanti, Nucl. Phys. B540 (1999) 3.
- S. Esposito, G. Mangano, G. Miele, and O. Pisanti, astro-ph/9906232.
- 3. C. Caso et al., Eur. Phys. Jour. C3 (1998) 1.
- G. Fiorentini, E. Lisi, S. Sarkar, and F.L. Villante, *Phys. Rev.* D58 (1998) 063506.
- 5. S. Sarkar, astro-ph/9903183.

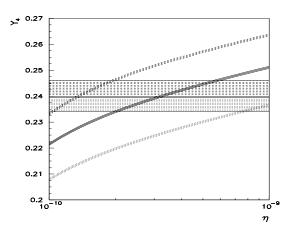


Figure 3. The ⁴He mass fraction, Y_4 , versus η . The three solid lines are, from larger to lower values of Y_4 , the predictions corresponding to $N_{\nu} = 3$ and $\tau_n^{ex} = 888.6 \ s$, 886.7 s, 884.8 s, respectively. Analogously, the dashed lines correspond to $N_{\nu} = 4$ and the dotted ones to $N_{\nu} = 2$. The dotted and dashed horizontal band are the experimental values $Y_4^{(l)}$ and $Y_4^{(h)}$

 R.V. Wagoner, W.A. Fowler, and F. Hoyle, *Astrophys. J.* **148** (1967) 3; R.V. Wagoner, *Astrophys. J. Suppl.* **18** (1969) 247; R.V. Wagoner, *Astrophys. J.* **179** (1973) 343; L. Kawano, preprint FERMILAB-Pub-88/34-A; preprint FERMILAB-Pub-92/04-A.

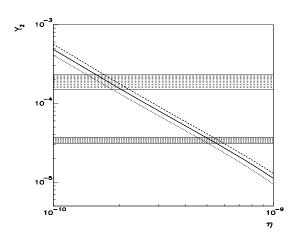


Figure 4. The quantity Y_2 versus η is reported. The same notation of Fig. 3 is used. The horizontal bands dashed and dotted are the experimental values (see for example [5]).

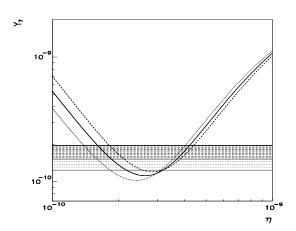


Figure 5. The quantity Y_7 versus η . The same notation of Fig. 3 is used. The horizontal bands dashed and dotted are the experimental values (see for example [5]).