Observations of accretion disks in X-ray binaries

Frank Verbunt

Astronomical Institute, Utrecht University, Postbox 80.000, 3507 TA Utrecht, the Netherlands; email verbunt@phys.uu.nl

Abstract. A brief overview is given of the observations of accretion disks in X-ray binaries, discussing their geometry, their effect on the rotation period of the accreting object, their optical and X-ray spectra, time variability, and radio emission and jets. Some outstanding questions for disk theory are listed.

1. Introduction

The bright X-ray sources in the sky are located around the galactic plane. X-ray and optical studies show that most of them are binaries in which a neutron star or a black hole accretes matter from a companion. Our knowledge of X-ray binaries is reviewed in Lewin et al. (1995b), Tanaka & Shibazaki (1996) and Chen et al. (1997).

In the high-mass X-ray binaries the mass donor is an O or B star with mass $M \gtrsim 10 M_{\odot}$. Since high-mass stars have short life times, these binaries must be young, $\lesssim 10^7$ yr. The neutron star in such a binary has a strong magnetic field, $B \simeq 10^{12}$ G, which funnels the accretion stream towards the magnetic poles, and causes these sources to show X-ray pulses with the rotation period of the neutron star. In high-mass X-ray binaries with short orbital periods, $P_b \lesssim 10$ d, the accretion onto the magnetosphere is thought to occur via an accretion disk; in wider systems accretion may occur directly from the stellar wind of the Be donor onto the magnetosphere.

In low-mass X-ray binaries the mass donor is a star with mass $M \leq 1 M_{\odot}$. Such binaries can be very old, $\geq 10^9$ yr. Accretion generally occurs via a disk right onto a neutron star with a low magnetic field, as derived from the absence of X-ray pulses, or onto a black hole. Quite a few low-mass X-ray binaries are soft X-ray transients, i.e. they appear suddenly as bright X-ray sources, and then gradually disappear again on a time scale of weeks to months. The compact star in many transients is thought to be a black hole, but some transients are known to contain a neutron star. Neutron stars in low-mass X-ray binaries can be identified as such when an X-ray burst is observed, a flash of X-rays that lasts tens of seconds.

This article reviews observations of accretion disks in X-ray binaries. The geometry of disks is discussed in Section 2, X-ray spectra in Section 3, variability in Section 4, and radio emission and jets in Section 5. Remaining questions for theory are discussed in Section 6. This review is far from complete, but tries to indicate how observations help us study accretion disks.

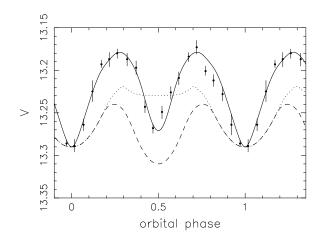


Figure 1. The observed orbital lightcurve of SMC X-1 (•) together with the predicted variations due to ellipsoidal variation only (--), due to ellipsoidal variation plus X-ray heating (\cdots) , and due to these two effects plus an accretion disk (-). After Tjemkes et al. (1986).

2. Geometry of accretion disks

2.1. High-mass systems

A star in a close binary is deformed from a spherical shape, due to the orbital revolution and to the gravitational attraction of its companion. Equipotential surfaces inside each star are further apart on the side facing the other star; as a result that side has a lower effective temperature. The so-called ellipsoidal lightcurve of a binary star therefore shows two maxima and two minima in each orbit, as the elongated and foreshortened sides are observed in turn. The deeper minimum occurs when we observe the side facing the companion. If the companion is a very bright source, however, the surface of the star facing it will be heated, and the corresponding minimum is filled in. In extreme cases the heating dominates, and the orbital lightcurve shows a single maximum that occurs when we observe the heated side. The combination of ellipsoidal variation and heating cannot explain the observed orbital lightcurve of some X-ray binaries, like SMC X-1 (Figure 1).

The presence of an accretion disk affects the lightcurve in two ways: the disk is a source of light by itself, and it shields part of the surface of the companion from the X-ray heating. In the case of SMC X-1 a satisfactory explanation of the observed optical lightcurve is obtained if one assumes an accretion disk around the neutron star, whose outer edge has a thickness equal to some 20% of the disk radius, $H_d \simeq 0.2R_d$, and with a surface temperature $T_d \simeq 30000$ K. Only few high-mass X-ray binaries have been studied in sufficient detail to estimate disk parameters (Tjemkes et al. 1986).

A strong magnetic field of a neutron star dominates the mass flow close to the neutron star. A simple estimate of the radius r_m of the magnetosphere is found by assuming that the magnetic pressure at $r = r_m$ equals the ram pressure, $B^2/8\pi = \rho v^2$; that the magnetic field is a dipole, $B(r) = B_o(R/r)^3$; and that the density can be estimated from spherical inflow, $\rho = \dot{M}/(4\pi r^2 v)$, at freefall velocity $v = \sqrt{2GM/r}$. This gives

$$r_m = R \left(\frac{B_o^2 R^{5/2}}{2\dot{M}\sqrt{2GM}}\right)^{2/7} \propto B_o^{4/7} L_x^{-2/7} \tag{1}$$

where the latter proportionality uses $L_x = GM\dot{M}/R$. In these equations M and R are the mass and radius of the neutron star, B_o is the magnetic field strength at the surface of the neutron star, and L_x is the X-ray luminosity due to an accretion rate \dot{M} onto the neutron star. It can be argued that the magnetic field disrupts a disk at a radius near r_m , and that the torque exerted by the accreting matter on the neutron star is given by $N \simeq \dot{M}\sqrt{GMr_m}$. For the rate of period change this implies

$$\dot{P} \propto N \propto \dot{M}^{6/7} \propto L_x^{-6/7} \tag{2}$$

The spinup of the neutron star stops when the rotation velocity of the magnetosphere exceeds the Keplerian circular velocity at r_m , i.e.: $\Omega r_m \equiv 2\pi r_m/P \geq \sqrt{GM/r_m}$, at which point matter is flung out rather than accreted. The equilibrium period is found with the equal sign in the last equation:

$$P_{eq} = 2\pi \left(\frac{B_o^2 R^6}{2\sqrt{2}\dot{M}}\right)^{3/7} \left(\frac{1}{GM}\right)^{5/7} \propto B_o^{-6/7} L_x^{-3/7}$$
(3)

From these equations it was argued in the 1970s that systems with short (~ 1 s), secularly decreasing pulse periods, like SMC X-1 and Cen X-3, contain accretion disks, and are close to the equilibrium period P_{eq} according to Eq. 3, whereas systems with long pulse periods with no obvious secular change, like Vela X-1, were thought to accrete directly from a wind. This agreed with the observations of optical orbital lightcurves, discussed above, which show a disk in SMC X-1 and Cen X-3, but not in Vela X-1.

This simple picture must now be modified following the much more detailed observations of spin evolution of some X-ray pulsars obtained with BATSE on the Compton Gamma Ray Observatory (Bildsten et al. 1997). These observations show that the slow long-term spinup of a system like Cen X-3 is composed of periods of much more rapid spinup alternated by periods of almost equally fast spindown. Furthermore, systems thought to accrete from a stellar wind occasionally show fast spin changes. And during the decline of transients the derivative of the pulse period scales with X-ray luminosity as $\dot{P} \propto L_x^n$, with 0.9 < n < 1.2. The order of magnitude of the spinup and spindown torques is as estimated from Eq. 2. However, the changeovers from spinup to spindown at intervals varying from 10-100 days in Cen X-3 to 20 years in 4U 1626-67 and GX 1+4 are not understood. The short epochs of rapid spinup of the wind fed system GX 301-2 are interpreted as due to the formation of a temporary accretion disk (Bildsten et al. 1997).

2.2. Low-mass X-ray binaries

The capability of the EXOSAT satellite to observe X-ray sources without interruption for a period up to 4 days led to the discovery of orbital variations in the X-ray flux from several low-mass X-ray binaries (Figure 2). White & Holt (1982) show that the X-ray lightcurve of 4U 1822-371 can be explained by the obscuration of an extended X-ray source centered on the neutron star by an accretion disk which varies in height around its outer edge. A partial eclipse of the extended X-ray source by the companion star is also observed. The disk

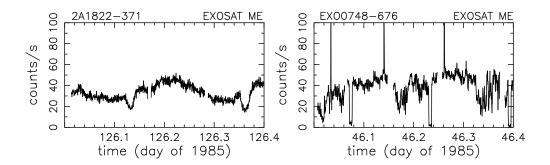


Figure 2. Orbital X-ray lightcurves of two low-mass X-ray binaries as observed with the medium-energy detector (1-10 keV) of EXOSAT. The smooth variation of the flux of 2A 1822-371 (Hellier & Mason 1989) is due to variable occultation of an extended source by the outer edge of the accretion disk; the events near day 126.13 and 126.36 are occultations of the same X-ray source by the companion star. The flux of EXO 0748-676 shows modulation caused by a disk of variable thickness, three complete eclipses by the companion star, and three X-ray bursts (which exceed the scale; Parmar et al. 1986).

has a radius $R_d \simeq 0.6 R_{\odot}$ (about 1/3 the distance between the two stars) and a maximum thickness at the outer edge $H_{max} \simeq 0.15 R_d$. The orbital X-ray lightcurve of EXO 0748-676 shows a complete eclipse of the X-ray source by the companion star and discrete absorption events, 'dips', in addition to smooth variation. The depth and location of the dips vary between orbits, which indicates a disk thickness that varies in time. 4U 1820-30, an 11 min binary in the globular cluster NGC 6624, shows long-term variations in its orbital X-ray lightcurve, and therefore presumably in the structure of the outer rim of the accretion disk (Van der Klis et al. 1993).

4U 1822-371 has also been studied in the optical and infrared. The lightcurves at these wavelengths can be modelled with a flat accretion disk surrounded by a vertical rim which radiates from the inside and (about 4 times less) from the outside, combined with a heated face of the companion star. The disk radius and rim height agree with the values found from the X-ray analysis (Mason & Córdova 1982).

The X-rays from near the neutron star do not only heat the companion but also the surface of the outer regions of the accretion disk. The Xrays impinging on these regions are partially reflected, and partially absorbed after which the energy is re-emitted at optical and ultraviolet wavelengths. The effective temperature T_e of the emission is set by the absorbed energy: $\sigma T_e^4 = (1 - \epsilon)(L_x/4\pi r^2)\cos\xi$ where ϵ is the X-ray albedo, L_x the X-ray luminosity and ξ the angle between the normal to the disk surface and the line connecting the disk surface to the X-ray source. In the observed range of temperatures, $T_e \sim 3 \times 10^4$ K, the emitted flux in the V band (5500Å) scales as $S_V \propto T_e^2$, hence $S_V \propto L_x^{1/2}/r$. As the total surface of the disk scales with r^2 , the total visual flux of the disk scales as $L_V \propto L_x^{1/2} r \propto L_x^{1/2} P_b^{2/3}$, where the last proportionality uses Kepler's third law (and ignores the small dependence

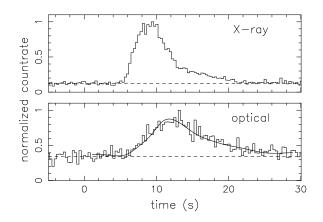


Figure 3. Lightcurve of an X-ray burst in 4U 1636-53 and its reprocessing in the accretion disk observed by Trümper et al. (1985). The dashed lines indicate the level before the burst, the smooth curve a model fit of reprocession in the disk *and* on the surface of the companion star. After Bunk (1992).

on the masses of the stars). This relation gives a fair description of the observed absolute visual magnitudes of low-mass X-ray binaries as a function of their X-ray luminosities and orbital periods, which indicates that the visual emission of these binaries is indeed dominated by reprocession of X-rays (Van Paradijs & McClintock 1994).

An X-ray burst on the neutron star heats the inner regions of the disk first, and the outer regions later, due to the difference in light travel time. As a result the optical flash following an X-ray burst is both delayed and broadened with respect to the X-ray burst. Bunk (1992) has shown that a disk with radius $0.64 R_{\odot}$ and height $H(r) \propto r^{9/7}$ can reproduce the optical burst observed to follow an X-ray burst in 4U 1636-53 (see also Matsuoka et al. 1984), provided reprocessing of the burst by the companion star is also taken into account (see Figure 3).

When the X-ray emission of a soft X-ray transient has faded, the reprocessed optical light has faded with it, and in several systems the mass donor can then be detected. In Cen X-4 and in A 0620-00 the spectrum of the donor can be identified, with that of a K7 V and K5 V star respectively. Subtraction of the stellar spectrum from the observed spectrum shows a flat spectrum with Balmer emission lines, which indicates that the accretion disk is still present and active when the transient X-ray source is in the low state (Figure 4). In both systems the disk luminosity indicates a mass flow through the outer disk $\dot{M}_{opt} \sim 10^{-10} M_{\odot}/\text{yr}$ (Chevalier et al. 1989, McClintock et al. 1995). This is in marked contrast with the very low X-ray luminosity in the low state, 10^{33} erg/s in Cen X-4 and 6×10^{30} ergs/s in A 0620-00, which translate into accretion rates onto the central objects of $\sim 10^{-13} M_{\odot}/\text{yr}$ and $< 6 \times 10^{-15} M_{\odot}/\text{yr}$ respectively (Van Paradijs et al. 1987, McClintock et al. 1995).

2.3. A special case: Her X-1

Her X-1 is an X-ray pulsar in an orbit of $P_b = 1.7$ d with a donor of $2 M_{\odot}$, and thus neither a high-mass nor a low-mass system. Its optical lightcurve is dominated by the heated face of the donor, with an eclipse of the accretion disk at minimum. The X-rays show a period of 35 d, during ten of which the X-rays are on, followed by 25 days of off state. Interestingly, the donor is heated – as shown by the optical lightcurve – also in the X-ray off state. Detailed analysis of

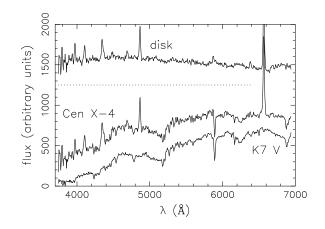


Figure 4. Quiescent optical spectra of Cen X-4, together with that of a K7V star. The difference between the two, also shown, is the spectrum of the quiescent accretion disk. For clarity the disk spectrum is shifted, its zero level indicated with the dotted line. After Chevalier et al. (1989).

complicated but regular variations in the optical lightcurve show that these can be explained with an accretion disk around the pulsar which is tilted 30° with respect to the orbital plane and which precesses with a 35 d period. The disk has a radius $R_d \simeq 2.3 R_{\odot}$ (a third of the distance between the two stars), and a height at the outer edge $H_d \simeq 0.3 R_d$. The off state of the X-rays occurs when the disk obscures the pulsar for us, but not for the companion star (Gerend & Boynton 1976).

3. X-ray spectra

The X-ray spectrum of an X-ray pulsar arises from the gas accreting along the magnetic field lines close to the magnetic poles, and is characterized by broadband emission with small features, like K-shell Fe emission near 7 keV and cyclotron lines at higher energies. The spectrum thus holds little information about the accretion disk, which is disrupted at larger distances from the neutron star (Eq. 1).

X-ray spectra of systems with disks that approach the compact object more closely have been reviewed by Tanaka (1997). The following discussion owes much to that review. The satellites that provides the data for such studies are GINGA and EXOSAT. At high luminosities $(L_x \gtrsim 10^{37} \, \mathrm{erg/s})$ the X-ray spectra of black hole binaries may be described with a sum of black body spectra at different temperatures. These different temperatures are interpreted as corresponding to different radii in an accretion disk, where according to simple theory $T_{eff} \propto r^{-3/4}$. (Note that irradiation of the disk may be ignored close to the compact star; and that a correction term related to the inner boundary condition is ignored here. Note also that one doesn't expect the disk surface to emit black-body-like spectra in the presence of strong electron scattering, as already argued by Shakura & Sunyaev 1973.) Typical inner disk radii r_{in} derived by fitting this model to the observed X-ray spectra are $\sim 50 \,\mathrm{km}$, of the order of the innermost stable orbit around a black hole. Remarkably, r_{in} doesn't change when the X-ray luminosity of the black hole system changes by up to four orders of magnitude.

X-ray spectra of neutron star systems have the same multi-temperature disk component, but with an inner radius $r_{in} \sim 10$ km, or the order of the radius of the neutron star. In addition these sources show a soft black body spectrum modified by electron scattering, with a colour temperature $kT_c \sim 2.4$ keV. This soft component is assigned to the neutron star surface.

When the X-ray luminosity drops below ~ 10^{37} erg/s a power-law component appears in the spectra both of black hole and of neutron star systems. At lower luminosities the photon number spectrum is dominated by the power law, $N(E) \propto E^{-n}$, with $n \simeq 1.6$ for black hole systems and $n \simeq 1.8$ for neutron star systems. The transition from a multi-temperature spectrum to a power law is thought to occur when the accretion disk changes from an optically thick gas to a hot optically thin plasma. The thin plasma spreads over a larger volume. Hence, a burster whose burst spectrum corresponds to a pure black-body atmosphere at high L_x , shows burst spectra with a significant Comptonization tail at lower L_x when the persistent emission is dominated by the power-law spectrum (Nakamura et al. 1989).

Direct evidence of the spatial extent of the power-law component has been found from the analysis of the specta during the dips in the orbital X-ray lightcurves (Sect. 2.2). The variation of the spectrum of EXO 0748-676 observed with ASCA can be described as due to variable absorption of the point-like blackbody component and of part of the power-law component; part of the power law component remains unabsorbed. The variable absorption is presumably due to matter near the disk edge; the 2.2 keV black body to the neutron star; and the power law component, with index n = 1.7, must be sufficiently extended that part of it escapes eclipse. A Gaussian line at 0.65 keV is affected by the same partial absorption as the power-law component (Church et al. 1998).

In low-mass X-ray binaries with a neutron star, subtle differences in spectral changes as a function of luminosity were found by Hasinger & Van der Klis (1989) to be correlated with differences in (the Fourier transforms describing) the rapid variability, and led these authors to discriminate Z- and Atoll sources. They also hypothesized that the difference between these two classes is due to a slightly higher magnetic field of the neutron stars in the Z-sources. However, no direct evidence for a magnetic field has been found in any of these systems. The relation between the spectral changes that discriminate Z- and Atoll sources to the spectral changes as a function of luminosity reviewed by Tanaka (1997) – who does not discriminate between these two classes – deserves closer enquiry. White et al. (1988) discuss X-ray spectra observed with EXOSAT, and criticize the models based on optically thick multi-temperature disks; they show that Comptonization of soft photons gives a more consistent description of the observations, also at high luminosities.

As the X-ray luminosity drops below ~ 10^{36} erg/s further spectral changes take place. ROSAT observations show that the soft part of the spectrum of both neutron-star and black-hole systems can be described with a black body spectrum (e.g. for Aql X-1, Verbunt et al. 1994; for A 0620-00, McClintock et al. 1995). The black body describes the X-ray spectrum in a remarkable range of luminosities, from 10^{35} to 10^{32} erg/s in Aql X-1. The associated emission area is small, ~ km², at the lowest luminosities. ASCA observations of Cen X-4 show that the spectrum at energies above ~ 2 keV is dominated by a power law (Asai et al. 1996). The ASCA spectrum also shows that the black body component does not show strong lines, i.e. that it arises in optically thick emission (Tanaka 1997).

The spectral fits discussed above all use rather simple spectral forms as black bodies and power laws. High-quality spectra of the brightest sources show spectral features that belie these simple descriptions. Clear evidence for spectral lines and edges have been found e.g. with the Einstein satellite for Sco X-1 and with EXOSAT for Cyg X-2 (Vrtilek et al. 1991a, Chiappetti et al. 1990). Hopefully, high-quality spectra obtained with AXAF and XMM will allow more sophisticated modelling.

4. Variability

X-ray binaries are variable on many time scales. The orbital variability reflects the changing aspect of the binary as it revolves. The variability discussed in this section is intrinsic, and refers to real changes in the binary.

It has been mentioned above that many low-mass X-ray binaries are transients, appearing as bright X-ray sources on a time scale of days and gradually becoming fainter again on a time scale of weeks to months. The variation in X-ray luminosity is accompanied by variation in the X-ray spectrum (Sect. 3). It has been argued that the flux decline accelerates at $L_x \leq 10^{36}$ erg/s in Aql X-1, and that this is due to prohibition of accretion by centrifugal forces exerted by the magnetic field of the neutron star (Campana et al. 1998). The problem with this explanation is that black hole systems show rather similar lightcurves (e.g. GRS J 1655-40, Méndez et al. 1998). Kuulkers et al. (1996) show that the outburst lightcurve of A 0620-00 is remarkably similar to that of a class of dwarf novae with very strong outbursts, e.g. in showing a rapid drop at the end of the outburst, followed by several less bright and shorter outbursts.

In the low state, variability of the flux by factors ~ 3 on a a time scale of hours has been detected both in the optical (e.g. Cen X-4, Chevalier et al. 1989) and in X-rays (Campana et al. 1997), indicating a variation of the mass flow onto both in the outer disk and in the inner disk. (Note that irradiation of the disk is not important at these low X-ray luminosities.) The average interval between outbursts of Aql X-1 varied from ~ 125 d in the 1970s, as observed with the Vela satellites, to ~ 310 d in the 1980s, as observed with GINGA (Kitamoto et al. 1993).

Variability on a very short time scale is displayed by the 'Rapid Burster', a recurrent transient X-ray source in the globular cluster Liller 1. When active, this source emits its X-rays in discrete events, bursts. These bursts were fast and frequent when the source was discovered, giving it its name; at other times the bursts were much longer and less frequent (Figure 5). The source has also been detected in a state of persistent emission. The rapid bursts are interpreted as discrete accretion events; that the accreting star is a neutron star is shown by occasional thermonuclear bursts. For a review of this remarkable source, see Lewin et al. (1995a). A stupendous range of variability is also displayed by the transient GRS 1915+105 in observations obtained with XTE (Figure 5). Multi-temperature disk models are fitted to the X-ray spectrum of the June 1997 observations by Belloni et al. (1997) who derive an inner disk radius $r_{in} \sim 20$ km

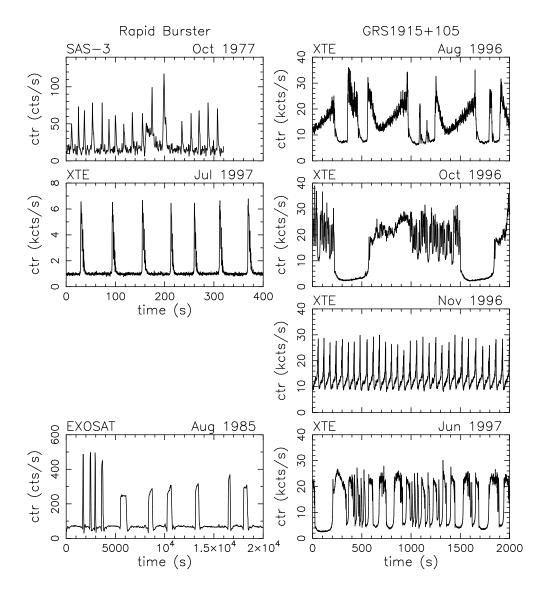


Figure 5. Long term variations in the X-ray lightcurves of the Rapid Burster (left, top two frames on same time scale) and of GRS 1915+105 (right, all frames on same scale). A thermonuclear burst shows up between the rapid bursts of Oct 1977 at t = 160 s. After Hoffman et al. (1977), Guerriero et al. (1998), Belloni et al. (1997).

for the high state, and $r_{in} \sim 80 \,\mathrm{km}$ for the low state. Again, it should be cautioned that the physical meaning of multi-temperature black-body spectra is unclear (Section 3; White et al. 1988).

Sensitive study of variability in low-mass X-ray binaries with use of Fourier transforms discovered white noise, red noise and quasi-periodic oscilations, related to subtle changes in the X-ray spectra. With XTE quasi-periodic oscillations were discovered at kHz frequencies, occasionally at two frequencies

simultaneously. The most commonly considered explanation for quasi-periodic oscillations considers them to be the result of a beat between the rotation frequency of the neutron star and the revolution frequency of a gas blob in the accretion disk close to the magnetospheric radius. This model predicts a constant distance, corresponding to the frequency of the rotation of the neutron star, between the frequencies of the two high-frequency oscillations. The observation that the difference is in fact variable has thrown this theoretical model into some disarray (Psaltis et al 1998).

5. Radio emission and jets

Radio emission by low-mass X-ray binaries is quite common, as reviewed by Hjellming & Han (1995). A spectacular case is SS 433, which emits two opposite jets with velocities $v \simeq 0.26c$ which precess with a period of 164 d. The jets are also detected in the optical (where they were first discovered) and in X-rays. Their precession is deemed to arise from the precession of the accretion disk from which they are launched. SS 433 is reviewed by Margon (1984).

Two radio jets emitted by GRS 1915+105 expand superluminally with an intrinsic flow velocity of 0.92c (Mirabel & Rodriguez 1994). A 2.2 μ m flare followed ~ 15 min later by a radio flare was observed to start during the low flux level of the repeating X-ray variability pattern in September 1997 (Mirabel et al. 1998). It would be tempting to conclude that the accretion energy is spent in the emission of a hot expanding plasma cloud rather than in X-rays at the the low X-ray flux level; perhaps one should await more instances of correlated X-ray, μ m and radio emission before drawing definite conclusions.

6. Conclusions

It may be clear from the above that there is no dearth of observations of accretion disks in X-ray binaries, albeit that most of them are tantalizingly indirect, thus giving the theorists a longer leash than is perhaps good for them. An important guide in judging theoretical explanations is the discrimination of properties common to many systems and those of only some systems, occasionally even of one unique system. Thus, explanations of properties of black hole systems that make essential use of the black hole presence are suspect if the same properties are also observed in neutron star systems. Conversely, an explanation that does not use parameters unique to a system like the Rapid Burster, SS 433 or GRS 1915 + 105 cannot be used to explain the unique properties of such a system.

I will end this review by mentioning some of the more pressing questions raised by the observations of accretion disks in X-ray binaries.

Why is the accretion disk thicker in a low-mass X-ray binary than in a cataclysmic variable? Is this related to the mass flow through the disk, as suggested by variations in disk thickness in the dwarf nova OY Car (Marsh, these proceedings) or to the effect of irradiation (Vrtilek et al. 1991b)? What causes the disk to precess in Her X-1 and SS 433 and several other systems (Pringle, Larwood, these proceedings)? How can the interaction between a disk and the magnetic field of a neutron star lead to alternating periods of spinup

and spindown of very similar magnitude, switching on times scale ranging from weeks in some systems to decades in others (Pringle, Yi, these proceedings).

What is the nature of the X-ray spectra and how does the spatial extent of the power law component arise? Why do the spectra change with X-ray luminosity (Yi, these proceedings)? Why does the average interval between outbursts vary in one system (125 to 309 days in Aql X-1) and how can it range from such short intervals for Aql X-1 to ~ 50 yr in other transients (Livio, these proceedings)? The semi-regular variability of the Rapid Burster and of GRS 1915 + 105 as well as quasi-periodic oscillations in many low-mass X-ray binaries have not been convincingly explained. Are these variations related to the emission of radio jets (Blandford, these proceedings)?

Acknowledgments. I am grateful to Wolfram Bunk, Claude Chevalier, Tomaso Belloni, Walter Lewin and Derek Fox for sending me data used in Figures 3, 4 and 5.

References

Asai, K., Dotani, T., Mitsuda, K., et al. 1996, Publ. Astr. Soc. Japan, 48, 257

Belloni, T., Méndez, M., King, A., et al. 1997, ApJ, 488, L109

Bildsten, L., Chakrabarty, D., Chiu, J., et al. 1997, ApJS, 113, 367

Bunk, W. 1992, Ph.D. thesis, Ludwig Maximilians Universität München

Campana, S., Colpi, M., Mereghetti, S., et al. 1998, A&A Review, 8, 279

Campana, S., Mereghetti, S., Stella, L., Colpi, M. 1997, A&A, 324, 941

Chen, W., Shrader, C., Livio, M. 1997, ApJ, 491, 312

Chevalier, C., Ilovaisky, S., van Paradijs, J., Pedersen, H., van der Klis, M. 1989, A&A, 210, 114

Chiappetti, L., Treves, A., Branduardi-Raymont, G., et al. 1990, ApJ, 361, 596

Church, M., Balucińska-Church, M., Dotani, T., Asai, K. 1998, ApJ, 504, in press

Gerend, D., Boynton, P. 1976, ApJ, 209, 562

Guerriero, R., Fox, D., Kommers, J., et al. 1998, MNRAS, in press

Hasinger, G., van der Klis, M. 1989, A&A, 225, 79

Hellier, C., Mason, K. 1989, MNRAS, 239, 715

Hjellming, R., Han, X. 1995, in Lewin et al. 1995b, p. 308

Hoffman, J., Marshall, H., Lewin, W. 1978, Nat, 271, 630

Kitamoto, S., Tsunemi, H., Miyamoto, S., Roussel-Dupré, D. 1993, ApJ, 403, 315

Kuulkers, E., Howell, S., van Paradijs, J. 1996, ApJ (Letters), 462, L87

Lewin, W., van Paradijs, J., Taam, R. 1995a, in Lewin et al. 1995b, p. 175

- Lewin, W., van Paradijs, J., van den Heuvel, E. (eds.) 1995b, X-ray binaries, Cambridge U.P., Cambridge
- Margon, B. 1984, ARA&A, 22, 507
- Mason, K., Córdova, F. 1982, ApJ, 262, 253
- Matsuoka, M., Mitsuda, K., Ohashi, T., et al. 1984, ApJ, 283, 774
- McClintock, J., Horne, K., Remilard, R. 1995, ApJ, 442, 358
- Méndez, M., Belloni, T., van der Klis, M. 1998, ApJ (Letters), 499, L187
- Mirabel, I., Dhawan, V., Chaty, S., et al. 1998, A&A, 330, L9
- Mirabel, I., Rodríguez, L. 1994, Nat, 371, 46
- Nakamura, N., Dotani, T., Inoue, H., et al. 1989, Publ. Astr. Soc. Japan, 41, 617
- Parmar, A., White, N., Giommi, P., Gottwald, M. 1986, ApJ, 308, 199
- Psaltis, D., Méndez, M., Wijnands, R., et al. 1998, ApJ (Letters), 501, L95
- Shakura, N., Sunyaev, R. 1973, A&A, 24, 337
- Tanaka, Y. 1997, in E. Meyer-Hofmeister, H. Spruit (eds.), Accretion disks -New Aspects, Springer, Berlin, p. 1
- Tanaka, Y., Shibazaki, N. 1996, ARA&A, 34, 607
- Tjemkes, S., Zuiderwijk, E., van Paradijs, J. 1986, A&A, 154, 77
- Trümper, J., van Paradijs, J., Sztajno, M., et al. 1985, Space Sci. Rev., 40, 249
- van der Klis, M., Hasinger, G., Verbunt, F., van Paradijs, J., Belloni, T., Lewin, W. 1993, A&A, 279, L21
- van Paradijs, J., McClintock, J. 1994, A&A, 290, 133
- van Paradijs, J., Verbunt, F., Shafer, R., Arnaud, K. 1987, A&A, 182, 47
- Verbunt, F., Belloni, T., Johnston, H., van der Klis, M., Lewin, W. 1994, A&A, 285, 903
- Vrtilek, S., McClintock, J., Seward, F., Kahn, S., Wargelin, B. 1991a, ApJS, 76, 1127
- Vrtilek, S., Penninx, W., Raymond, J., et al. 1991b, ApJ, 376, 278
- White, N., Holt, S. 1982, ApJ, 257, 318
- White, N., Stella, L., Parmar, A. 1988, ApJ, 324, 363