On the airbursts of large meteoroids in the Earth's atmosphere

The Lugo bolide: Reanalysis of a case study

Luigi Foschini CNR - Institute FISBAT Via Gobetti 101, I-40129 Bologna, Italy email: L.Foschini@fisbat.bo.cnr.it

> 30 March 1998 Revised 15 May 1998

Abstract

On January 19, 1993, a very bright bolide (peak magnitude -23) crossed the sky of Northern Italy, ending with an explosion approximately over the town of Lugo (Emilia Romagna, Italy). The explosion (14 kton of energy) generated shock waves which were recorded by six local seismic stations. A reanalysis of the available data leads us to the hypothesis that the meteoroid was a porous carbonaceous chondrite, somehow similar in constitution to the asteroid 253 Mathilde.

PACS 96.50.Kr: Meteors and meteoroids PACS 47.40.-x: Shock-wave interactions and shock effects PACS 96.30.Ys: Asteroids (minor planets)

Submitted to Astronomy and Astrophysics

1 Introduction

The atmospheric interaction of large meteoroids provides our primary tool to characterize their population, physical and chemical features, and dynamical evolution. In turn, this can lead to a better understanding of the diverse populations of small bodies of the Solar System. Currently, our knowledge is still quite limited, although, especially after after the impact of comet D/Shoemaker–Levy 9 on Jupiter, the research efforts in this field have been intensified. In particular, in 1994, the US Department of Defense made of public domain its records on energetic bolides over a time span of about twenty years [19]. These data indicate that, from 1975 to 1992, there were 136 airburst of energy greater than 1 kton, but the real number was probably at least 10 times higher, because the satellite system does not cover the entire Earth surface.

Both data and theories are required to assess the impact hazard and to understand very bright bolides. From this point of view, the Lugo bolide is a very interesting event, because the airburst was detected by several seismic stations. The corresponding data allow us to characterize the meteoroid and to draw some tentative inferences about its nature and origin. We have carried out a reanalysis of this event and we found that the data are most consistent with the hypotesis that the involved meteoroid was a porous carbonaceous chondrite, somehow similar to the asteroid 253 Mathilde.

2 The Lugo bolide

On 1993 January 19 at 00:33:29 UT a large meteoroid entered the atmosphere approximately over the town of Lugo, in Emilia Romagna, Italy. The impact was recorded by the National Research Council (CNR) forward-scatter meteor radar and by six seismic stations, three of them belonging to the Microseismic Network of Ferrara (Pontisette, Cà Fornasina, Fiorile d'Albero) and the others to the National Institute of Geophysics (Barisano, Santa Sofia, Poggio Sodo). The event was also observed by several eyewitnesses, as it lit an extremely large area (almost all Italy), and they reported a visual magnitude in the range -22 to -25. Preliminary calculations were carried out based on eyewitnesses reports, although they were fragmentary and sometime contradictory [11], [14]. Only at a later time, we found seismic data which enabled us to infer the location of the explosion [12]. This analysis indicated that a meteoroid of initial radius in the range 1.5 to 3 m impacted the Earth's atmosphere at a velocity of about 26 km/s, with an inclination of the trajectory to the horizon of $8^{\circ} \div 20^{\circ}$. By means of the seismic data, it was possible to calculate height (30 ± 3 km), latitude ($44.48^{\circ} \pm 0.01^{\circ}$ N) and longitude ($11.91^{\circ} \pm 0.01^{\circ}$ E) of the explosion.

3 The reanalysis: aerodynamics

Here we will assume that the only reliable data are those recorded by the seismic stations, which, in general, are a very useful tool for understanding this kind of airbursts (e.g. [2]). Therefore, we assume as valid the height, latitude and longitude of the explosion only, i.e. those data calculated from seismic data [12].

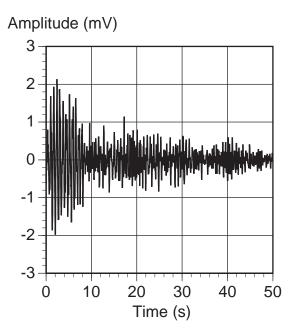


Figure 1: Seismic plot recorded at the Pontisette station. Time starts from 00:36:37.3 UT. Further plots of this type can be found in [12].

The aerodynamics of large meteoroids/small asteroids impacts has been studied by several authors, sometimes with special reference to the 1908 Tunguska explosion (e.g. [8], [9], [10], [13], [15]). Although the details may vary, there is a consensus that a 30 km explosion height is typical for a carbonaceous chondrite or a cometary body. Therefore, we calculate the final velocity (V_e) of the cosmic body by equating the ram pressure at the stagnation point in front of the meteoroid ($P_{max} = \rho_0 V_e^2$) to the material strenght S [13]:

$$V_e = \sqrt{\frac{S}{\rho_0}} \exp[\frac{h_e}{H}] \tag{1}$$

where ρ_0 is the atmospheric density at the sea level [kg/m³]; h_e is the explosion height [km] and H is the atmospheric scale height (about 8 km). For the strenght, we assume $S = 10^7$ Pa, that is an intermediate value between those appropriate for carbonaceous chondrites and for cometary bodies. We obtain $V_e = 18 \pm 3$ km/s, that is a value much lower than that derived previously (about 26 km/s). It is worth noting that Eq. (1) contains the height of first fragmentation. In our case, observing the seismic plots, we can conclude that there was a single explosion (for a comparison with nuclear explosions, see [17]). Thus, for the Lugo bolide, Eq. (1) can be used assuming by assuming that the first fragmentation corresponded to the airburst.

In order to calculate the flight path angle, we have to solve two equations:

$$\frac{dh}{dt} = V \cdot \sin\theta \tag{2}$$

$$\frac{d\theta}{dt} = -\frac{\cos\theta}{V} \left(g - \frac{V^2}{R+h}\right) \tag{3}$$

where g is the gravity acceleration $[m/s^2]$; R is the Earth's radius (we assume R = 6367 km, for about 45° latitude), and θ is the flight path angle, measured from the horizontal. We assume that the meteoroid lift can be neglected. For the Tunguska cosmic body, Chyba et al. [10] assumed a value of 10^{-3} and found that its influence on the results of these calculations is only about 1%. With all these assumptions, we obtain that the flight path angle during the final part of the atmospheric trajectory was $\theta = 5.0^{\circ} \pm 0.3^{\circ}$. Again, we have some disagreement with the previous results (8° ÷ 20°). This is probably due to the uncertainty of visual observations in these conditions: for such an event the surprise can reduce significantly the skills and reliability of eyewitnesses.

4 The reanalysis: explosion energy

To obtain an estimate of the explosion energy, we can use the relationship for the maximum velocity of the displacement of the solid rocks, obtained from studies on underground nuclear explosions [1]. We rearrange their equation in order to calculate the energy, when the distance and the displacement velocity are known:

$$E = k \cdot D^3 \left(\frac{v}{240}\right)^{12/7} \tag{4}$$

where E is the explosion energy in kton of TNT; D is the distance of the sensor from explosion [km]; v is the displacement velocity [mm/s]. This formula is valid for D <100 km: in our case, seismic stations were located at distances smaller than 70 km. The coupling coefficient k is introduced to take into account that, in order to produce rocks displacements, an airburst is less effective than an undergroud nuclear explosion (at least by a factor 100). Moreover, there is a difference in effective energy, because the explosion of a meteoroid in the atmosphere does not involve nuclear fission and this contributes about another factor 10. Finally, there is some increase of the wave amplitude with the height of burst up to 40 km [17], which typically exceeds a factor 2; we assume a power increase by a factor 5. Overall, we estimate $k = 100 \cdot 10 \cdot \frac{1}{5} = 200$.

We have data from six seismic stations (for a complete set of plots and other information, see [12]), but transfer functions are available only for the three stations belonging to the Microseismic Network of Ferrara. We have performed a Fourier analysis of the waveform and found a peak at 1.4 Hz, for both Pontisette and Cà Fornasina, corresponding to the airburst (see Fig. 2 and Fig. 3). We have not taken into account data from the Fiorile d'Albero station, because they show a strong background noise overlapping the shock wave and preventing a reliable Fourier analysis. The transfer function has a nominal value of 175 mV·s/mm for all stations and for frequencies greater than 2 Hz. Below the cutoff frequency, the transfer function is drastically reduced, down to a value of 10 mV·s/mm for 0.5 Hz. For a frequency of 1.4 Hz, we have a transduction factor of 52 mV·s/mm. The final results of our calculations for the explosion energy from the seismic data with Eq. (4) are shown in Table 1.

We consider a mean value of 14 ± 2 kton, that is $(5.9 \pm 0.8) \cdot 10^{13}$ J. It is worth noting that we might have obtained more accurate values, but the saturation of the Barisano sensor introduced an error of 9% in the burst height calculations [12], which propagates

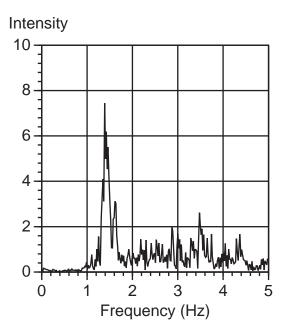


Figure 2: Fourier analysis of Pontisette seismic plot.

sie if Enpresion energy carculated from the seising a			
Station	$D [\mathrm{km}]$	$v \; [\mu m/s]$	E [kton]
Pontisette	59 ± 3	41.040 ± 0.002	14 ± 2
Cà Fornasina	63 ± 3	35.369 ± 0.002	13 ± 2

Table 1: Explosion energy calculated from the seismic data.

to our results. On the other hand, had we not considered the Barisano plot, the available data would have been insufficient for a meaningful analysis.

When a cometary body or a carbonaceous chondrite enters the atmosphere, almost all the kinetic energy is released in the explosion. Then we can calculate the meteoroid mass, taking into account that, during the path preceding the explosion, the cosmic body undergoes a limited mass loss:

$$m = \frac{2E}{V^2} = (4 \pm 1) \cdot 10^5 \, [\text{kg}] \tag{5}$$

In order to calculate the visual magnitude of the airburst, we have to solve the equation:

$$L = -\tau \frac{dm}{dt} \frac{V^2}{2} \tag{6}$$

where τ is the dimensionless coefficient for the meteor luminous efficiency. This coefficient mainly depends on the meteoroid speed and is quite uncertain [8]. Some authors think that for very bright bolides τ ranges from 10% to 30% [4],[16]. Others put τ values between 1.5 and 6.1% [3], [7]. Here we assume $\tau = 4.5\%$.

Moreover, we assume that the meteoroid dissipated almost all of its energy within a scale height. Then, solving Eq. (2) for the time during which the meteoroid exploded, we

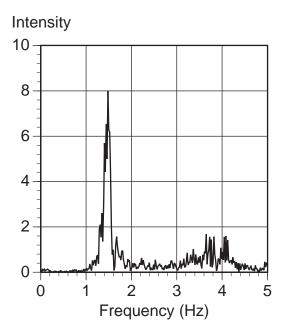


Figure 3: Fourier analysis of Cà Fornasina seismic plot.

obtain 5.1 ± 0.8 s. The corresponding value for the airburst luminosity is $(5 \pm 1) \cdot 10^{11}$ W. In order to express the luminosity in terms of absolute magnitude (i.e., the magnitude as observed at a 100 km distance), we can use the equation:

$$M = -2.5 \cdot (\log_{10} L - 2.63) \tag{7}$$

where we have rearranged the classical relationship in order to use the SI unit system. From Eq. (7) we obtain $M = -22.7 \pm 0.5$, a value consistent with visual observations $(-22 \div -25)$. We stress the importance of the coefficient τ : assuming a value of 10%, as suggested by McCord et al. [16], we would obtain $M \simeq -24$.

5 Others data and discussion

We can derive other properties of the Lugo bolide. To estimate the atmospheric entry speed, we can use the equation for mass loss during the path [9]:

$$V_0 = \sqrt{V_e^2 - \frac{2}{\sigma} \ln \frac{m_e}{m}} \tag{8}$$

where m_e is the residual mass, for which we take a small value, say 10^{-6} kg, and σ is the ablation coefficient [s²/km²], depending on the meteoroid material. Also in this case, there value of this coefficient is very uncertain, since it would require a knowledge of the temperature distribution and of the shock layer. We can take into account the values obtained for several bolides [3], [18] and, in particular, the results obtained by Ceplecha [6] and Ceplecha et al. [9]. The Lugo bolide probably was on the border between a carbonaceous chondrite and a cometary body, but if it was porous (see below), it should have experience a greater ablation. Thus we assume $\sigma = 0.2 \div 0.3 \text{ s}^2/\text{km}^2$. With these value we obtain a mean entry speed of $23\pm2 \text{ km/s}$ and a trajectory inclination of $9.4^{\circ}\pm0.1^{\circ}$.

It is also interesting to check how the results are sensitive to the assumed value of the strenght S. If we take $S = 10^6$ Pa, that is typical for cometary bodies, we end up with a cosmic body entering in the atmosphere at a speed of about 23 km/s, but ended its path with a speed of about 6 km/s and an inclination of 2°. The mass would be about $3 \cdot 10^6$ kg and the absolute visual magnitude -21. The airburst would have been 31 s long. These values appear unlikely. Note that a final velocity of 6 km/s is very close to 4 km/s, which Ceplecha [5] indicated as necessary to have a meteorite fall. But for Lugo no meteorite was recovered.

We can now make some hypoteses based on the behaviour of meteoroids in the Earth's atmosphere. The recent discovery by the NEAR probe of a carbonaceous asteroid (253 Mathilde) with a very low density (about 1300 kg/m³) suggests the existence of porous bodies among asteroids [20]. If we assume that the Lugo bolide was a porous carbonaceous chondrite, we have a body which was probably stronger than a cometary fragment, but which could explode at higher altitude than those typical for stony objects, because of its porosity. It is very likely that the porosity increases the burst efficiency: when ablation removes the surface of the body, cavities may appear which increase the aerobraking and generate a sudden deceleration. The kinetic energy then is rapidly transformed into heat, so that the body bursts within a scale height. Thus we may end up with single explosion without fragmentation, as indicated by our seismic plots (see Fig. 1).

6 Conclusions

The Lugo bolide has been reanalysed by taking into account only the data recorded by seismic stations. We summarize the main inferred properties of the bolide in the following Table 2. We are now carrying out calculations on the orbit and the dynamical evolution of this bolide, whose results will be available soon. However, from the analysis described here, it appears likely that the meteoroid was a porous carbonaceous chondrite, somehow similar in constitution to the asteroid 253 Mathilde. The porosity would have increased the braking and, as a consequence, the airburst occured at height higher than for a compact carbonaceous chondrite object.

7 Acknowledgements

I wish to thank P. Farinella who drew my attention to the special characteristic of the asteroid 253 Mathilde and for constructive review. I wish also to thank T.J. Jopek and Z. Ceplecha for valuable discussions concerning the entry velocity calculations.

References

 Adushkin V.V., Nemchinov I.V., 1994, in: Hazards due to comets and asteroids, ed. T. Gehrels, The University of Arizona Press, Tucson, p. 721

Apparition time (UT)1993 01 19 00:33:29 ± 1 sLatitude of airbursta44.48° \pm 0.01° NLongitude of airbursta11.91° \pm 0.01° EAirburst heighta30 \pm 3 kmExplosion Energy14 \pm 2 ktonMass(4 \pm 1) \cdot 10 ⁵ kgAbs. Visual Magnitude -22.7 ± 0.5 Velocity (end)18 \pm 3 km/sInclination (end)b5.0° \pm 0.3°Velocity (initial)23 \pm 2 km/sInclination (initial)b9.4° \pm 0.1°Path azimutha,c146.5° \pm 0.5°		
Longitude of airbursta $11.91^{\circ} \pm 0.01^{\circ}$ EAirburst heighta 30 ± 3 kmExplosion Energy 14 ± 2 ktonMass $(4 \pm 1) \cdot 10^5$ kgAbs. Visual Magnitude -22.7 ± 0.5 Velocity (end) 18 ± 3 km/sInclination (end)b $5.0^{\circ} \pm 0.3^{\circ}$ Velocity (initial) 23 ± 2 km/sInclination (initial)b $9.4^{\circ} \pm 0.1^{\circ}$	Apparition time (UT)	1993 01 19 00:33:29 $\pm 1~{\rm s}$
Airburst heighta $30 \pm 3 \text{ km}$ Explosion Energy $14 \pm 2 \text{ kton}$ Mass $(4 \pm 1) \cdot 10^5 \text{ kg}$ Abs. Visual Magnitude -22.7 ± 0.5 Velocity (end) $18 \pm 3 \text{ km/s}$ Inclination (end)b $5.0^\circ \pm 0.3^\circ$ Velocity (initial) $23 \pm 2 \text{ km/s}$ Inclination (initial)b $9.4^\circ \pm 0.1^\circ$	Latitude of airburst ^a	$44.48^{\circ} \pm 0.01^{\circ} \text{ N}$
Explosion Energy 14 ± 2 ktonMass $(4 \pm 1) \cdot 10^5$ kgAbs. Visual Magnitude -22.7 ± 0.5 Velocity (end) 18 ± 3 km/sInclination (end) ^b $5.0^\circ \pm 0.3^\circ$ Velocity (initial) 23 ± 2 km/sInclination (initial) ^b $9.4^\circ \pm 0.1^\circ$	Longitude of airburst ^a	$11.91^{\circ} \pm 0.01^{\circ} \mathrm{E}$
Mass $(4 \pm 1) \cdot 10^5$ kgAbs. Visual Magnitude -22.7 ± 0.5 Velocity (end) 18 ± 3 km/sInclination (end) ^b $5.0^\circ \pm 0.3^\circ$ Velocity (initial) 23 ± 2 km/sInclination (initial) ^b $9.4^\circ \pm 0.1^\circ$	Airburst height ^a	$30 \pm 3 \text{ km}$
Abs. Visual Magnitude -22.7 ± 0.5 Velocity (end) $18 \pm 3 \text{ km/s}$ Inclination (end) ^b $5.0^{\circ} \pm 0.3^{\circ}$ Velocity (initial) $23 \pm 2 \text{ km/s}$ Inclination (initial) ^b $9.4^{\circ} \pm 0.1^{\circ}$	Explosion Energy	14 ± 2 kton
Velocity (end) $18 \pm 3 \text{ km/s}$ Inclination (end) ^b $5.0^{\circ} \pm 0.3^{\circ}$ Velocity (initial) $23 \pm 2 \text{ km/s}$ Inclination (initial) ^b $9.4^{\circ} \pm 0.1^{\circ}$	Mass	$(4\pm1)\cdot10^5 \text{ kg}$
Inclination (end) ^b $5.0^{\circ} \pm 0.3^{\circ}$ Velocity (initial) 23 ± 2 km/sInclination (initial) ^b $9.4^{\circ} \pm 0.1^{\circ}$	Abs. Visual Magnitude	-22.7 ± 0.5
Velocity (initial) $23 \pm 2 \text{ km/s}$ Inclination (initial) ^b $9.4^{\circ} \pm 0.1^{\circ}$	Velocity (end)	/
Inclination (initial) ^b $9.4^{\circ} \pm 0.1^{\circ}$	Inclination (end) ^b	$5.0^{\circ} \pm 0.3^{\circ}$
	Velocity (initial)	$23 \pm 2 \text{ km/s}$
Path azimuth ^{a,c} $146.5^{\circ} \pm 0.5^{\circ}$	Inclination (initial) ^b	$9.4^{\circ} \pm 0.1^{\circ}$
	Path azimuth ^{a,c}	$146.5^{\circ}\pm0.5^{\circ}$

Table 2: Summary on the properties of the Lugo bolide.

- ^a Calculated in [12].
- ^b Over the horizon.
- ^c Clockwise from North.
- [2] Ben-Menahem A., 1975, Phys. Earth Planet. Inter. 11, 1
- [3] Borovička J., Spurný P., 1996, Icarus 121, 484
- [4] Brown P., Hildebrand A.R., Green D.W.E., Pagè D., Jacobs C., Revelle D., Tagliaferri E., Wacker J., Wetmiller B., 1996, Meteorit. Planet. Sci. 31, 502
- [5] Ceplecha Z., 1994, A&A 286, 967
- [6] Ceplecha Z., 1995, Earth, Moon, Planets 68, 107
- [7] Ceplecha Z., 1996, A&A 311, 329
- [8] Ceplecha Z., McCrosky R.E., 1976, J. Geophys. Res. 81, 6257
- [9] Ceplecha Z., Spurný P., Borovička J., Keclíková J., 1993, A&A 279, 615
- [10] Chyba C.F., Thomas P.J., Zahnle K.J., 1993, Nature 361, 40
- [11] Cevolani G., Foschini L., Trivellone G., 1993, Nuovo Cimento C 16, 463
- [12] Cevolani G., Hajduková M., Foschini L., Trivellone G., 1994, Contrib. Astron. Obs. Skalnaté Pleso 24, 117
- [13] Hills J.G., Goda M.P., 1993, AJ 105, 1114
- [14] Korlević K., 1993, WGN The Journal of the IMO 21, 74
- [15] Lyne J.E., Tauber M., Fought R., 1996, J. Geophys. Res. 101, 23207

- [16] McCord T.B., Morris J., Persing D., Tagliaferri E., Jacobs C., Spalding R., Grady L.A., Schmidt R., 1995, J. Geophys. Res. 100, 3245
- [17] Pierce A.D., Posey J.W., Iliff E. F., 1971, J. Geophys. Res. 76, 5025
- [18] Spurný P., 1997, Planet. Space Sci. 45, 541
- [19] Tagliaferri E., Spalding R., Jacobs C., Worden S.P., Erlich A., 1994, in: Hazards due to comets and asteroids, ed. T. Gehrels, The University of Arizona Press, Tucson, p. 199
- [20] Yeomans D.K., Barriot J.B., Dunham D.W., Farquhar R.W., Giorgini J.D., Helfrich C.E., Konopliv A.S., McAdams J.V., Miller J.K., Owen Jr. W.M., Scheeres D.J., Synnott S.P., Williams B.G., 1997, Science 278, 2106