Southern Infrared Proper Motion Survey II: A sample of low mass stars with $\mu \ge 0.1''/\mathrm{yr}$

N.R. Deacon^{1,2} and N. C. Hambly²

¹Department of Astrophysics, Faculty of Science, Radboud University Nijmegen, P.O. Box 9010, 6500 GL Nijmegen, The Netherlands

 $^2\mathrm{SUPA}$ *, Institute for Astronomy, University of Edinburgh, Royal Observatory Edinburgh, Blackford Hill, Edinburgh EH9 3HJ

e-mail: ndeacon at astro.ru.nl,nd at roe.ac.uk

Received —; accepted —

Abstract. We present details of the second part of the Southern Infrared Proper Motion Survey (SIPS). Here accurate relative astrometry allows us to reduce the minimum proper motion to 0.1 arcseconds per year. This yields 6904 objects with proper motions between our minum cut and half an arcsecond a year. A small overspill sample with proper motions greater than this is also included. We examine our sample to identify interesting individual objects such as common proper motion binaries, potential L dwarfs and candidate nearby stars. Finally we show our survey is incomplete due to many factors, factors which we will take into account when simulating these survey results in the next paper in this series.

Key words. Astrometry – Stars: Low mass, brown dwarfs

1. Introduction

1

Proper motion surveys provide a wealth of information for the study of Low Mass Stars and Brown Dwarfs. Firstly studies of the Luminosity Function (and hence Mass Function, birthrate and space density) require large, clean samples of cool objects. Proper motion surveys provide this by allowing the easy exclusion of distant, intrinsically bright contaminants such giants. Secondly they can also identify common proper motion binaries. The makeup of these systems (and of their individual components) can provide interesting insights, not only into multiplicity, but into the star formation processes that created them (Burgasser et al., 2005).

In Deacon, Hambly & Cooke (2005) (hereafter DHC) we combined J, H, and K_S data from the 2MASS survey with I_N data from SuperCOSMOS (Hambly et al., 2001) scans of UKST plates to produce an infrared proper motion survey (SIPS) with a lower proper motion limit of half an arcsecond a year. Using such an infrared proper motion survey allowed us to study low mass stars and

Brown Dwarfs in the passbands in which they are brightest. This yielded approximately 70 new high proper motion objects. While many of these objects were interesting in themselves, it was clear that a reduction in the lower proper motion limit (and hence an increase in the number of objects detected) was required to produce a significant sample. Henced we have produced a survey with a lower proper motion limit of 0.1"/yr. For the sake of comparison with SIPS I (DHC) we take the maximum proper motion of our sample to be 0.5/yr, although there will be a number of objects which spill over this limit.

The majority of current proper motion surveys have focussed on identifying objects with high proper motions. Many, such as Lepine & Shara (2002), have proper motion limits well above our maximum proper motion limit of 0.5"/yr. Others (Scholz et al., 2002, Subasavage et al., 2005 and Lepine, 2005) have lower limits of 0.45 - 0.4"/yr, just encroching on the region covered by our sample. Of those which go to lower limits two. Ruiz et al. (2001) and Wroblewski & Costa (2001), are limited in the areas of sky they cover. This leaves only two surveys which cover the majority of the southern hemisphere to lower proper motion limits comparable to ours: Luyten's New Luten Two Tenths catalogue (NLTT, Luyten, 1979) and Pokorny et al.'s 2003 Liverpool–Edinburgh High Proper Motion survey (LEHPM). Both have lower proper motion limits of 0.2"/yr, however Luyten's survey is incomplete

^{*} Scottish Universities' Physics Alliance

¹ Full details of all objects identified by this survey are available in Tables 7 and 8 which are in an electronic format and can be obtained from CDS.

below $\delta = -30^{\circ}$. All of these surveys primarily make use of optical data.

Hence the approximately 7000 objects presented here provide a large proper motion selected sample of low mass stars of comparable area and depth to those currently available but with better completeness for cool, red dwarfs. Here we present details of this sample along with a selection of interesting objects contained within it. In the third paper of this series we will outline the method used to simulate the survey results and the constraints on underlying distributions fundamental to star formation that can be set from these.

2. The SIPS Selection Method

In Deacon, Hambly and Cooke (2005) we outlined the SIPS selection method. Here we give a brief recap.

The first stage of candidate selection is using 2MASS photometry. Here objects are plotted on a J-H vs. $H-K_s$ colour-colour diagram. An object's position on this diagram leads it to be classified as a potential M/L dwarf, early T dwarf or mid-late T dwarf. There is also a fourth category in an overlap region between the mid M and mid T dwarf range. Any object that does not fall into one of the four categories is rejected. Next each candidates object had to be paired with an I plate counterpart. In the first run of the SIPS survey we simply used the positions from both the UKST I plates and the 2MASS survey to calculate the movement of an object and hence its proper motion. As the minimum proper motion in this case was half an arcsecond per year this was generally well above a 5σ limit. However by reducing the lower proper motion limit to 0.1''/yr we run the risk of large errors in the measured proper motions and therefore spurious detections. Hence we employ a relative error mapping technique to reduce the RMS error on the proper motions. The details of this are outlined in Section 2.1. Other than this the candidate selection method is identical to that outlined in DHC with I plate candidates being selected and then filtered on I - J colour, ellipticity, and being a good single image far from bright stars. Following the initial selection process all candidates were inspected by eye to reduce the number of spurious detections. The proper motions were then calculated using the same method as DHC.

2.1. Relative Astrometry

In order to map out the systematic astrometric errors between 2MASS and the SSS, we employed the 2MASS catalogue positions as a standard. Robust median offsets in X and Y in 1cm boxes were computed over the field of view of each I plate, and the residuals were smoothed and filtered within 3x3 boxes to create a map of any systematic offsets between the photographic plate and 2MASS astrometry. A typical example of the resulting systematic positional error map is shown in Figure 1, with errors at the field edges of up to 0.5 arcsec. These positional error maps were then applied to the photographic positions before using them, in conjunction with the 2MASS epoch positions, to measure proper motions.

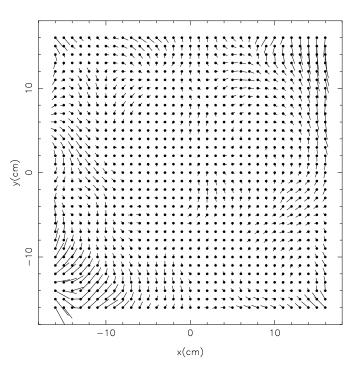


Fig. 1. The errors across one single UKST I plate (field 411). The axes represent the position on the plate in centimetres and the size and direction of the lines on each lollipop show the positional offsets. The scale for the length of the lines is $4\text{cm} = 1^{\circ}$.

3. Results

The objects found in this survey with 0.1"/yr< $\mu < 0.5$ "/yr are shown in Table 7. Figure 2(a) shows an I - J histogram for all objects in this sample, while Figure 2(b) shows a histgram for J magnitudes. It is clear that the objects make up a large sample of mid-late M dwarfs.

3.1. Higher Proper Motion Objects

To prevent objects which had a proper motion below 0.5"/yr before the realtive astronometry correction, but above 0.5"/yr after it from slipping through the net, objects with proper motions just above our upper limit were also examined. Hence we also identified several objects with proper motions greater than our upper limit of 0.5"/yr, these are shown in Table 8.

3.2. Interesting Objects

Rather than examine every object in detail we have sought to select interesting individual objects, the details of which are listed in the following three subsections.

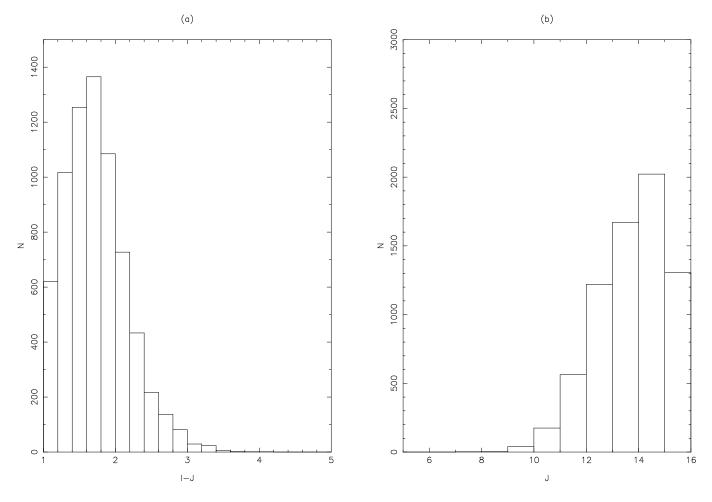


Fig. 2. Histograms showing the magnitude (J) and colour (I - J) of the objects found in this survey with proper motions between 0.1 and 0.5 arcseconds per year.

Table 1. Objects with I - J > 3.5 found in this survey. Citation Key: ¹ Kendall et al. (2006), ² Reid et al. (in prep), ³ Fan et al. (2000).

Name	μ (arcsecs/yr)	Ι	J	H	K_s	Previously found in
SIPS2255-5713	0.341	17.85	14.08	13.19	12.58	1
SIPS0128-5545	0.293	17.45	13.78	12.92	12.34	1
SIPS0719-5051	0.141	17.60	14.09	13.28	12.77	2
SIPS1625-2508	0.147	17.80	13.75	13.12	12.73	
SIPS0539-0059	0.363	17.84	14.03	13.10	12.53	3

3.2.1. Red Objects

In order to identify potential L and T dwarfs, we selected every object found with I - J > 3.5. The photometry and proper motions of these objects are shown in Table 1. Comparing the $J - K_s$ colours with those for different spectral types in Kirkpatrick et al. (2000) it becomes clear that SIPS2255-5713, SIPS0128-5545 and SIPS0539-0059 are early-mid L dwarfs (ie. earlier than L6). In fact Fan et al. (2000) spectroscopically identified that SIPS0539-0059 (SDSS 0539-0059) is an L5 dwarf. Additionally Reid et al. (in prep) find that SIPS0719-5051 (2MASS J07193188-5051410) is an L0 dwarf. Kendall et

al. (2006) identify SIPS2255-5713 and SIPS0128-5545 to be L5.5 and L1 respectively. It appears from the J, H, K_s colours that SIPS1625-2508 is a late M dwarf.

We also compared object's J, H, and K_S photometry with the values which Kirkpatrick et al (2000) quote as typical for different spectral types. All objects redder in J - H, $J - K_S$, $H - K_S$ than Kirkpatrick's values for an M9 dwarf are listed in Table 2. These objects are given spectral types based on their colours and those given in Kirkpatrick et al. (2000). SIPS2255-5713, SIPS0128-5545 and SIPS0539-0059 appear in thesamples in both Tables 1 and 2.

Table 2. Objects with photometry suggesting they are L dwarfs. Our photometric spectral classifications are based on the colours in Kirkpatrick et al (2000). Citation key: ¹ Kendall et al. (2006), ² Cruz et al. (2003), ³ Delfosse et al (1999), ⁴ Kirkpatrick et al. (1999), ⁵ Dahn et al. (2002), ⁶ Fan et al. (2000).

Name	μ	Ι	J	H	K_s	Photometric	Previous	Previously
	(arcsecs/yr)					Spectral Class	Spectral Class	found in
SIPS1753-6559	0.393	17.53	14.10	13.11	12.42	L2.5		
SIPS2045-6332	0.223	15.95	12.62	11.81	11.21	L0		
SIPS2255-5713	0.341	17.85	14.08	13.19	12.58	L1.5	L5.5	1
SIPS0128 - 5545	0.293	17.45	13.78	12.92	12.34	L1	L1	1
SIPS1341 - 3052	0.196	17.96	14.61	13.73	13.08	L2		
SIPS2026-2943	0.417	17.78	14.80	13.95	13.36	L1		
SIPS0316-2848	0.206	17.88	14.58	13.77	13.11	L1.5	L0	2
SIPS0614-2019	0.308	17.90	14.78	13.90	13.38	L0.5		
SIPS1058 - 1548	0.249	17.61	14.16	13.23	12.53	L2.5	$L3^4$	3
SIPS1228–1547	0.415	17.62	14.38	13.35	12.77	L2	$ m L5^4$	3
SIPS0847-1532	0.246	16.42	13.51	12.63	12.06	L1	L2	2
SIPS0408 - 1450	0.256	17.44	14.22	13.34	12.82	L1	L2	2
$\operatorname{SIPS0058-0651}$	0.304	17.67	14.31	13.44	12.90	L1	$L0^2$	5
$\operatorname{SIPS0539-0059}$	0.363	17.84	14.03	13.10	12.53	L1.5	L5	6

3.2.2. Common Proper Motion Objects

During the visual inspection phase of the data reduction process it became apparent that there were many SIPS objects which shared a common proper motion. However it is often difficult to distinguish coincidence objects with the same proper motion from gravitiationally bound wide binaries. To separate these two classes of objects we plotted the separations of objects which had proper motions within 2σ of each other. This is shown in Figure 3. The straight line marks the expected distribution of coincidence objects randomly placed around the other object. Clearly the vast majority follow this pattern. However the higher that expected number of pairs with separations less than three arcminute indicates that a population of binaries also contributes to this. Hence we choose a maximum separation of three arcminutes for our binary sample. A list of SIPS objects with separations less than this and proper motions within 2σ of each other is shown in Table 3.

Additionally during the cross-referencing process, several objects which, while clearly not the target SIPS object, had a similar proper motion to it were found. These were further investigated and any companion found to have a SuperCOSMOS proper motion (Hambly et al., 2001b) differing by less than 2σ from the SIPS object and to be closer than three arcminutes to it is listed in Table 4. Note that due to the manual nature of this selection mechanism this list should not be regarded as complete.

In some cases it appears that the redder object of a particular pair is actually brighter than the bluer object. However closer examination reveals that these differences are not inconsistent with the typical photometric errors of ~ 0.3 magnitudes (Hambly et al., 2001c).

3.2.3. Potential nearby stars

In order to identify nearby objects within the sample, we estimated the distances of objects using the RECONS colour-absolute magnitude relations (Henry et al., 2004). These relations allowed us to calculate absolute K_S magnitudes of a star from the I - J, I - H and $I - K_S$ colours. Each of these estimates could then be combined with the apparent magnitude to yield a distance modulus (and hence distance) for each star. However we needed to gain a clear picture of the potential errors in such a calculation. Hence we used these relations to calculate the distance modulii for the sample of nearby stars compiled by Reid using photometry from Leggett (1992) and Bessell (1991) (with an additional simulated error on the I band data to mimic the less accurate plate photometry) and compared them with those distance modulii calculated from their trigonometric parallaxes. We found that these three distance relations when combined produced distance modulii that were 0.3 magitudes too close, with each having an error of one magnitude. This error is then combined with the random error from each measurement to produce an estimate for the total error on the distance (after the 0.3magnitude offset was removed) of each star.

The calculated distance estimates are shown in Table 5 for the sample with $0.1"/yr < \mu < 0.5"/yr$ and in Table 6 for those objects with proper motions above 0.5"/yr. In total there are 12 stars with distance estimates closer than 20pc which have not been found before.

3.3. Completeness

The final aim of this survey is to study the local space density, mass function and birthrate of cool dwarfs. If we are to properly examine these we must first estimate the completeness of the survey. Firstly there is the problem of crowded regions. These were excluded by utilising the proximity flag in the 2MASS data files.

Table 3. SIPS objects which share common proper motions with other SIPS objects. PA = Position Angle. For NLTT objects see Luyten, for LEHPM objects see Pokorny et al. (2003), for WT objects see Wroblewski & Torres (1991) and for ¹ see Giclas, Burnham & Thomas (1971). Pairs marked with * were identified as binaries by Luyten (1988). The pair marked with ** was found by Artigau et al. (2007).

Name	Position	μ ("/yr)	PA (°)	σ_{μ} ("/yr)	Ι	J	Н	K_s	Other Name
SIPS0650-7041	06 50 59.75 -70 41 37.6	0.253	2	0.025	16.85	14.67	14.00	13.51	
SIPS0651-7041	$06\ 51\ 02.78\ -70\ 41\ 38.8$	0.253	1	0.013	15.49	13.57	12.97	12.67	
SIPS2241-5915b	$22 \ 41 \ 54.36 \ -59 \ 15 \ 30.8$	0.323	94	0.018	16.39	13.66	13.08	12.67	
SIPS2241-5915a	$22\ 41\ 59.83\ \text{-}59\ 15\ 12.4$	0.334	91	0.016	11.25	9.83	9.28	9.01	LEHPM 5030
SIPS0630-5525a	$06 \ 30 \ 19.69 \ \text{-}55 \ 25 \ 48.2$	0.254	137	0.007	13.71	12.42	11.87	11.59	
SIPS0630-5525b	$06 \ 30 \ 23.39 \ -55 \ 25 \ 34.6$	0.267	136	0.014	16.35	14.22	13.68	13.28	
SIPS1917-5238b	$19\ 17\ 02.31\ \text{-}52\ 38\ 47.0$	0.254	181	0.016	11.26	9.94	9.35	9.08	LDS $673b^*$
SIPS1917-5238a	$19 \ 17 \ 05.65 \ -52 \ 38 \ 49.8$	0.258	182	0.014	11.40	10.19	9.64	9.31	LDS $673a^*$
SIPS0358-5026	03 58 15.41 -50 26 36.6	0.179	34	0.022	16.73	14.69	14.10	13.75	
SIPS0358-5027	$03 \ 58 \ 18.69 \ -50 \ 27 \ 39.8$	0.179	31	0.011	14.65	13.24	12.69	12.40	
SIPS0126-5022	$01 \ 26 \ 55.26 \ -50 \ 22 \ 37.9$	0.144	109	0.020	17.16	14.61	14.05	13.68	**
SIPS0127-5023	01 27 02.59 -50 23 20.2	0.170	112	0.023	17.62	14.81	14.16	13.62	**
SIPS1131-4419	$11 \ 31 \ 00.17 \ -44 \ 19 \ 08.9$	0.111	269	0.011	12.11	11.03	10.40	10.15	
SIPS1131-4418	11 31 01.35 -44 18 54.4	0.120	267	0.009	14.04	12.69	12.05	11.77	
SIPS0207-4052b	$02 \ 07 \ 54.69 \ -40 \ 52 \ 16.4$	0.255	206	0.016	12.45	11.36	10.82	10.55	NLTT7110*
SIPS0207-4052a	$02 \ 07 \ 55.77 \ -40 \ 52 \ 30.9$	0.251	209	0.015	12.53	11.49	10.96	10.66	NLTT7107*
SIPS0116-4005b	$01 \ 16 \ 13.97 \ -40 \ 05 \ 02.1$	0.170	96	0.011	14.06	12.56	11.98	11.69	
SIPS0116-4005a	01 16 15.44 -40 05 12.1	0.157	95	0.011	16.10	14.36	13.78	13.40	
SIPS2145-3612	21 45 49.39 -36 12 25.9	0.121	151	0.020	13.47	12.42	11.81	11.56	
SIPS2145-3610	21 45 54.45 -36 10 55.8	0.119	153	0.021	15.56	14.26	13.66	13.41	
SIPS0252-3438a	02 52 32.11 -34 38 49.0	0.308	86	0.011	14.04	12.53	11.93	11.63	LEHPM 2856*
SIPS0252-3438b	02 52 33.26 -34 38 54.3	0.303	86	0.011	13.69	12.25	11.68	11.38	LEHPM 2857*
SIPS0118-2730	01 18 10.69 -27 30 39.0	0.117	90	0.011	15.86	13.90	13.27	12.95	
SIPS0118-2729	01 18 06.58 -27 29 03.3	0.115	85	0.014	13.94	12.45	11.90	11.61	1 D (1 00 401 *
SIPS0215-2440	02 15 13.69 -24 40 06.2	0.177	89	0.010	14.89	13.23	12.61	12.36	LDS 3363b*
SIPS0215-2439	02 15 15.02 -24 39 43.6	0.181	90	0.010	14.14	12.54	11.97	11.66	LDS 3363a*
SIPS1018-2028a	10 18 12.27 -20 28 22.1	0.397	285 286	0.010	12.21	10.59	10.01	9.71	NLTT23954*
SIPS1018-2028b	10 18 14.01 -20 28 41.9	0.407	286	0.013	10.28	9.00	8.42	8.15	NLTT23956*
SIPS0427-1548	04 27 20.96 -15 48 33.2	0.170	$111 \\ 112$	0.021	17.19	14.48	13.71	13.28	
SIPS0427-1547 SIPS0229-1540	04 27 22.20 -15 47 59.0 02 29 44.57 -15 40 34.6	$0.160 \\ 0.156$	112	0.009	$13.48 \\ 15.86$	12.07	11.48 13.29	$\frac{11.17}{12.98}$	
SIPS0229-1540 SIPS0229-1541	02 29 44.37 -15 40 34.0 02 29 46.98 -15 41 47.6	$0.130 \\ 0.145$	$122 \\ 127$	$\begin{array}{c} 0.030 \\ 0.011 \end{array}$	15.80 16.11	$13.86 \\ 14.32$	13.29 13.72	12.98 13.35	
SIPS0441-1356	$\begin{array}{c} 02 & 29 & 40.98 & -13 & 41 & 47.0 \\ \hline 04 & 41 & 58.63 & -13 & 56 & 05.4 \end{array}$	0.145	86	0.011	12.63	11.43	10.87	10.60	NLTT 13776
SIPS0442-1356	04 41 58.05 -13 56 05.4 04 42 00.44 -13 56 23.7	0.292 0.278	80 77	0.028 0.034	12.03 15.21	11.43 12.98	10.87 12.36	10.00 11.97	NLII 13770
SIPS0116-1318a	01 16 48.12 -13 18 19.4	0.130	103	0.034	15.19	14.16	12.50 13.57	13.32	
SIPS0116-1318a SIPS0116-1318b	01 16 49.11 -13 18 55.0	0.130 0.133	$105 \\ 105$	0.021 0.021	16.42	14.10 14.93	13.57 14.41	13.52 14.07	
SIPS1402-0312	14 02 22.81 -03 12 16.9	0.401	176	0.021	12.55	11.52	10.99	10.68	NLTT 36053*
SIPS1402-0312 SIPS1402-0311	$14\ 02\ 22.81\ -03\ 12\ 10.9$ $14\ 02\ 24.01\ -03\ 11\ 55.5$	0.401 0.393	$170 \\ 175$	0.020 0.021	12.35 12.20		10.99 10.57		G $64-36^{1*}$
SIPS0820-0231	08 20 12.08 -02 31 09.2	0.202	166	0.021	13.24	12.13	11.60	11.29	LDS 3786a*
SIPS0820-0230	08 20 12.08 -02 31 09.2	0.202 0.170	$100 \\ 174$	0.031 0.034	$13.24 \\ 13.65$	12.13 12.33	$11.00 \\ 11.79$	11.25 11.45	LDS $3786b^*$
SIPS0005-0139	$\begin{array}{c} 00 \ 20 \ 12.11 \ 02 \ 30 \ 09.0 \\ \hline 00 \ 05 \ 36.22 \ -01 \ 39 \ 39.7 \end{array}$	0.331	67	0.015	14.30	12.88	12.35	12.06	NLTT 175*
SIPS0005-0139	00 05 36.73 -01 39 57.2	0.336	66	0.015 0.015	14.50 13.00	12.86 11.86	12.35 11.31	12.00 11.07	NLTT 176*
SIPS2315-0045a	23 15 43.90 -00 45 00.8	0.124	84	0.009	14.34	12.46	11.88	11.58	LDS 6019a*
SIPS2315-0044b	23 15 46.52 -00 44 06.5	0.124 0.130	84	0.009	14.69	12.40 12.81	12.20	11.90 11.92	LDS $6019a^{\circ}$
211 22010 00110	_5 10 10.02 00 HI 00.0	0.100	01	0.000	11.00	12.01	12.20	11.04	220 00100

There will also be problems relating to the UKST images. The SuperCOSMOS software flags objects which are blended with other objects. These have been excluded along with those falling near bright stars. The incompletenesses caused by these three effects have been examined and are quantified in Section 5 of DHC.

There will also be incompleteness caused by both the limiting magnitudes of the survey and the short epoch separation on some plates. To illustrate this a histogram of the cumulative number of objects with proper motions greater than the minimum proper motion in each bin is plotted in Figure 4. If the survey was totally complete it would be expected that the number of objects in each bin would scale as μ^{-3} (see the solid line). However it is clear that this is not the case and that the incompleteness is significant below 0.2"/yr.

Table 4. SIPS objects which share common proper motions with objects found in other studies which are not themselves SIPS objects. These pairings were found during the cross referencing process and should not be regarded as a complete list. PA = Position Angle. For LEHPM objects see Pokorny (2003), for NLTT objects see NLTT, ¹ see Lasker et al. (1990), ² see Gizis et al. (2000) and ³ see Schonfeld (1886). All pairs marked * were identified as common proper motion pairs by Luyten (1988)

$\begin{array}{c c c c c c c c c c c c c c c c c c c $	Name	Position	μ	PA	σ_{μ}	Other
$\begin{array}{c c c c c c c c c c c c c c c c c c c $				(°)		Name
$\begin{array}{c c c c c c c c c c c c c c c c c c c $	SIPS0551-8116	05 51 54.60 -81 16 09.6		20		
GSC 09334-00112 ¹ 21 26 30.94 - 73 38 32. 0.184 85 0.016 SIPS1954-6117 19 54 51.61 - 61 17 05.5 0.214 163 0.033 NLTT 48361 19 54 49.14 - 61 19 19.1 0.090 177 - SIPS1654-513 18 58 21.30 - 45 13 33.8 0.231 124 0.014 NLTT 47218 18 58 21.30 - 45 13 33.8 0.231 124 0.014 NLTT 1425 03 33 18.03 - 43 25 12.0 0.281 58 0.018 SIPS0334-4324 03 33 18.03 - 43 25 12.0 0.281 58 0.018 SIPS0123-3507 01 23 24.956 35 07 18.4 0.213 220 0.014 LEHPM 1491 NLTT 14263 01 16 31.19 - 33 42 51.3 0.189 42 0.017 LDS 3257b* NLTT 4463 01 16 32.78 - 33 42 54.8 0.828 297 0.022 NLTT 4263 SIPS016-3342 01 16 31.19 - 37 43 25.0 0.311 289 0.017 LDS 3257b* NLTT 4263 01 93 3 36.22 - 75 24 7.4 0.38 0.297 0.022 NLTT 5135 NLT	NLTT 15903	$05 \ 52 \ 38.16 \ -81 \ 16 \ 03.0$	0.223	18	0.016	
$\begin{split} & \text{SIPS}1954.6117 & 19 54 51.61 - 61 17 05.5 & 0.214 & 163 & 0.033 \\ & \text{NLTT 48361} & 19 54 49.14 - 61 19 19.1 & 0.190 & 177 & - \\ & \text{SIPS}047.5823 & 0.4 47 11.69 - 58 23 21.0 & 0.279 & 30.263 & 0.299 \\ & \text{LEHPM 3838} & 0.4 47 13.38 - 58 23 21.0 & 0.279 & 30.263 & 0.299 \\ & \text{LEHPM 3838} & 0.4 47 13.38 - 58 23 2.0 & 0.265 & 31.4 & 0.080 & WT 155 \\ & \text{SIPS}0333.4324 & 0.3 33 18.57 - 43 24 56.9 & 0.316 & 59 & 0.028 \\ & \text{SIPS}0333.4324 & 0.3 33 18.03 - 43 25 12.0 & 0.281 & 58 & 0.018 \\ & \text{SIPS}0323.4324 & 0.3 33 18.03 - 43 25 12.0 & 0.281 & 58 & 0.018 \\ & \text{SIPS}0123.5507 & 01 23 24.56 - 35 07 18.4 & 0.213 & 220 & 0.013 & \text{LEHPM 1491} \\ & \text{NLTT 4642 } & 01 23 29.93 - 35 08 27.7 & 0.223 & 220 & 0.014 & \text{LEHPM 1492} \\ & \text{SIPS}013.425 01 16 31.19 - 33 42 51.3 & 0.189 & 42 & 0.017 & \text{LDS 3257b}^* \\ & \text{NLTT 4663 } & 01 16 32 78 - 33 42 54.8 & 0.185 & 44 & 0.014 & * \\ & \text{SIPS}0033.2752 & 09 33 37.63 - 27 52 25.0 & 0.311 & 289 & 0.017 \\ & \text{SIPS}0132.774 & 09 33 36.22 - 27 52 25.0 & 0.311 & 289 & 0.017 \\ & \text{SIPS}0132.774 & 01 32 35.91 - 27 44 37.1 & 0.195 & 128 & 0.013 & \text{NLTT 5135}^* \\ & \text{NLTT 47615 } 19 17 22.63 - 27 44 37.1 & 0.195 & 128 & 0.013 & \text{NLTT 5135}^* \\ & \text{NLTT 5136 } & 01 32 37.48 - 27 44 25.4 & 0.191 & 129 & 0.016 & * \\ & \text{SIPS}0132.774 & 01 32 35.91 - 27 43 37.1 & 0.195 & 128 & 0.013 & \text{NLTT 1492}^* \\ & \text{NLTT 1491 } & 00 28 0.80 - 65 22 25.8 & 0.198 & 207 & 0.022 & * \\ & \text{SIPS013-2764 } & 21 47 44.64 - 26 44 05.4 & 0.235 & 215 & 0.022 & 2MASSW J214746-264406^2 \\ & \text{NLTT 52094 } & 21 47 44.64 - 26 44 05.4 & 0.235 & 215 & 0.022 & * \\ & \text{SIPS013-1948 } & 01 33 08.77 - 19 48 34.3 & 0.307 & 65 & 0.021 & * \\ & \text{SIPS013-1948 } & 01 33 08.77 - 19 48 34.3 & 0.307 & 65 & 0.021 & * \\ & \text{SIPS013-1948 } & 01 33 08.77 - 19 48 34.3 & 0.307 & 65 & 0.021 & * \\ & \text{SIPS013-1948 } & 01 33 08.77 - 19 48 34.3 & 0.307 & 65 & 0.021 & * \\ & \text{SIPS013-1948 } & 01 33 08.77 - 19 48 34.3 & 0.307 & 65 & 0.021 & * \\ & \text{SIPS013-1948 } & 01 33 08.77 - 19 48 34.3 & 0.307 & 65 & 0.021 & * \\ & SIPS013-1948$	SIPS2126-7337	21 26 20.62 -73 37 10.1	0.176	83	0.010	
$\begin{array}{c c c c c c c c c c c c c c c c c c c $	$GSC 09334-00112^1$	$21\ 26\ 30.94$ -73 38 23.2	0.184	85	0.016	
$\begin{array}{c} \mathrm{SIPS0447.5823} & 0.4 \ 47 \ 11.69 \ .58 \ 23 \ 21.0 \\ \mathrm{LEHPM} \ 38.38 & 0.4 \ 47 \ 11.3.28 \ .58 \ 23 \ 20.6 \\ \mathrm{LEHPM} \ 38.38 & 0.4 \ 47 \ 11.3.28 \ .58 \ 23 \ 20.6 \\ \mathrm{SIPS1858.4513} & 18 \ 58 \ 12.13 \ .45 \ 13 \ 33.8 \\ \mathrm{OL231} \ 124 & 0.014 \\ \mathrm{NLTT} \ 47218 & 18 \ 58 \ 16.68 \ .45 \ 14 \ 12.6 \\ \mathrm{O.254} \ 120 & 0.028 \\ \mathrm{SIPS033.3424} & 0.3 \ 33 \ 18.83 \ .45 \ 4.5 \ 0.216 \ 59 & 0.025 \\ \mathrm{SIPS0123.3507} & 01 \ 23 \ 24.56 \ .35 \ 07 \ 18.4 \\ 0.213 \ 220 & 0.013 \\ \mathrm{LEHPM} \ 1491 \\ \mathrm{NLTT} \ 1425 & 0.3 \ 33 \ 18.03 \ .43 \ 25 \ 12.0 \\ \mathrm{O.281} \ 58 \ 0.018 \\ \mathrm{SIPS0123.3507} & 01 \ 23 \ 24.56 \ .35 \ 07 \ 18.4 \\ 0.213 \ 220 \ 0.014 \ \mathrm{LEHPM} \ 1491 \\ \mathrm{NLTT} \ 4642 & 01 \ 23 \ 29.93 \ .35 \ 08 \ 27.7 \\ 0.223 \ 220 \ 0.014 \ \mathrm{LEHPM} \ 1492 \\ \mathrm{SIPS016.3342} & 01 \ 16 \ 31.19 \ .33 \ 42 \ 51.3 \\ \mathrm{O.116} \ 42 \ 0.014 \ * \\ \mathrm{SIPS033.2752} & 09 \ 33 \ 37.63 \ .27 \ 52 \ 47.4 \\ 0.328 \ 297 \ 0.022 \\ \mathrm{NLTT} \ 2073 \ 09 \ 33 \ 36.22 \ .27 \ 52 \ 47.4 \\ 0.328 \ 297 \ 0.022 \\ \mathrm{NLTT} \ 2073 \ 09 \ 33 \ 37.63 \ .27 \ 52 \ 47.4 \\ 0.328 \ 297 \ 0.022 \\ \mathrm{NLTT} \ 5105 \ 4007 \ $	SIPS1954-6117	19 54 51.61 -61 17 05.5	0.214	163	0.033	
$ \begin{array}{c c c c c c c c c c c c c c c c c c c $	NLTT 48361	$19\ 54\ 49.14\ -61\ 19\ 19.1$	0.190	177	-	
$\begin{array}{c c c c c c c c c c c c c c c c c c c $	SIPS0447-5823	04 47 11.69 -58 23 21.0	0.279	30.263	0.029	
$\begin{array}{c c c c c c c c c c c c c c c c c c c $	LEHPM 3838	$04\ 47\ 13.38\ \text{-}58\ 23\ 20.6$	0.265	31.4	0.080	WT 155
$\begin{array}{c c c c c c c c c c c c c c c c c c c $	SIPS1858-4513	18 58 21.39 -45 13 33.8	0.231	124	0.014	
NLTT 11245 03 33 18.03 - 43 25 12.0 0.281 58 0.018 SIPS0123-3507 01 23 24.56 -35 07 18.4 0.213 220 0.014 LEHPM 1491 NLTT 4642 01 23 29.93 -35 08 27.7 0.223 220 0.014 LEHPM 1492 SIPS0116-3342 01 16 31.9 -33 42 51.3 0.189 42 0.017 LDS 3257b* NLTT 4263 01 16 32 78 -33 42 54.8 0.185 44 0.014 * SIPS0132-2752 09 33 36.2 -27 52 25.0 0.311 289 0.017 NLTT 2073 09 33 36.2 -27 52 25.0 0.311 289 0.017 SIPS0132-2744 01 32 35.91 -27 48 25.0 0.195 141 0.008 * SIPS0132-2744 01 32 37.48 -27 44 25.4 0.191 129 0.016 * SIPS028-2651 00 28 10.24 -26 51 24.7 0.189 208 0.015 NLTT 1492* NLTT 1491 00 28 00.6 26 52 25.8 0.198 207 0.021 * SIPS0124-2644 21 47 44.64 26 44 05.4 0.235	NLTT 47218	$18\ 58\ 16.68\ \text{-}45\ 14\ 12.6$	0.254	120	0.028	
$\begin{array}{c c c c c c c c c c c c c c c c c c c $	SIPS0333-4324	03 33 18.57 -43 24 56.9	0.316	59	0.025	
NLTT 4642 01 23 29.93 - 35 08 27.7 0.223 220 0.014 LEHPM 1492 SIPS0116-3342 01 16 31.19 - 33 42 51.3 0.189 42 0.014 * NLTT 4263 01 16 32 78 - 33 42 54.8 0.185 44 0.014 * SIPS0933-2752 09 33 36.2 - 27 52 25.0 0.311 289 0.017 SIPS0932-2744 19 17 18.10 - 27 48 54.0 0.209 133 0.028 LDS 4807b* NLTT 47615 19 17 22.63 - 27 47 32.26 0.195 141 0.008 * SIPS0132-2744 01 32 35.91 - 27 44 37.1 0.195 128 0.013 NLTT 5135* NLTT 5136 01 32 37.48 - 27 44 25.4 0.191 129 0.016 * SIPS0282-661 00 28 10.24 - 26 51 24.7 0.189 207 0.021 * SIPS0147-2644 21 47 44.64 - 26 44 05.4 0.235 215 0.022 2MASSW J214746-264406 ² NLTT 5004 21 47 47.00 - 26 42 52.7 0.252 211 0.012 NLTT 8057* NLTT 5004 21	NLTT 11245	$03 \ 33 \ 18.03 \ \text{-}43 \ 25 \ 12.0$	0.281	58	0.018	
$\begin{array}{c c c c c c c c c c c c c c c c c c c $	SIPS0123-3507	$01 \ 23 \ 24.56 \ -35 \ 07 \ 18.4$	0.213	220	0.013	
NLTT 4263 01 16 32 78 -33 42 54.8 0.185 44 0.014 * SIPS0933-2752 09 33 37.63 -27 52 47.4 0.328 297 0.022 NLTT 22073 09 33 36.22 -27 52 25.0 0.311 289 0.017 SIPS1917-2748 19 17 18.10 -27 48 54.0 0.209 133 0.028 LDS 4807b* NLTT 47615 19 17 22.63 -27 47 32.26 0.195 141 0.008 * SIPS10132-2744 01 32 35.91 -27 44 37.1 0.195 128 0.013 NLTT 5135* NLTT 5136 01 32 37.48 -27 44 25.4 0.191 129 0.016 * SIPS0028-2651 00 28 08.06 -26 52 25.8 0.198 207 0.021 * SIPS0132-1024 21 47 44.64 -26 44 05.4 0.235 215 0.022 2MASSW J2147446-2644062 NLTT 5059 02 27 25.0 -26 30 07.8 0.165 56 0.012 NLTT 8057* NLTT 8059 02 27 24.37 -26 29 42.1 0.159 60 0.022 * SIPS0133-1948 01 33 08.77 -19 43 3.3 0.307	NLTT 4642	$01 \ 23 \ 29.93 \ -35 \ 08 \ 27.7$	0.223	220	0.014	LEHPM 1492
NLTT 14203 Of 10 32 10 32 17 43 O.100 147 O.014 SIPS0933-2752 09 33 37.63 -27 52 47.4 0.328 297 0.022 NLTT 22073 09 33 36.22 -27 52 25.0 0.311 289 0.017 SIPS093-2754 19 17 18.10 -27 48 54.0 0.209 133 0.028 LDS 4807b* NLTT 47615 19 17 22.63 -27 47 32.26 0.195 141 0.008 * SIPS0132-2744 01 32 37.48 -27 44 25.4 0.191 129 0.016 * SIPS0028-2651 00 28 10.24 -26 51 24.7 0.189 208 0.015 NLTT 1492* NLTT 1491 00 28 08.06 -26 52 25.8 0.198 207 0.021 * SIPS0227-2630 02 27 25.50 -26 30 07.8 0.165 56 0.012 NLTT 8057* NLTT 5163 01 33 05.55 -19 50 22.7 0.322 24 * 135 05.03 -20 16 5.76 0.221 * SIPS0133-1948 01 33 08.77 -19 48 34.3 0.307 65 0.021 * SIPS0133-1948 01 31 05 1.54 -18 44 0.54 <	SIPS0116-3342	01 16 31.19 -33 42 51.3	0.189	42	0.017	LDS 3257b*
$\begin{array}{c c c c c c c c c c c c c c c c c c c $	NLTT 4263	$01 \ 16 \ 32 \ 78 \ \text{-}33 \ 42 \ 54.8$	0.185	44	0.014	*
$\begin{array}{c c c c c c c c c c c c c c c c c c c $	SIPS0933-2752	09 33 37.63 -27 52 47.4	0.328	297	0.022	
$\begin{array}{c c c c c c c c c c c c c c c c c c c $	NLTT 22073	$09 \ 33 \ 36.22 \ -27 \ 52 \ 25.0$	0.311	289	0.017	
NLT1 41010 11 12.200 11 12.200 0.195 141 0.000 SIPS0132-2744 01 32 35.91 - 27 44 25.4 0.191 129 0.013 NLTT 5135* NLTT 5136 01 32 37.48 - 27 44 25.4 0.191 129 0.016 * SIPS0028-2651 00 28 10.24 - 26 51 24.7 0.189 208 0.015 NLTT 1492* NLTT 1491 00 28 08.06 - 26 52 25.8 0.198 207 0.021 * SIPS0247-2644 21 47 44.64 - 26 44 05.4 0.235 215 0.022 2MASSW J2147446-264406 ² NLTT 52094 21 47 47.00 - 26 42 52.7 0.252 211 0.012 NLTT 8057* NLTT 8059 02 27 24.37 - 26 29 42.1 0.159 60 0.022 * SIPS1135-2017 11 35 05.43 - 20 17 26.3 0.245 279 0.017 NLTT 5169* NLTT 5163 01 33 08.77 - 19 48 34.3 0.307 65 0.022 * SIPS0131-1848 13 01 51.64 - 18 47 23.2 0.321 287 0.021 * SIPS0532-1605 05 32 33.82 - 16 05 53.2 0.272 186 0.023 *	SIPS1917-2748	19 17 18.10 -27 48 54.0	0.209	133	0.028	LDS 4807b*
$\begin{array}{c c c c c c c c c c c c c c c c c c c $	NLTT 47615	$19\ 17\ 22.63\ -27\ 47\ 32.26$	0.195	141	0.008	*
$\begin{array}{c c c c c c c c c c c c c c c c c c c $	SIPS0132-2744	01 32 35.91 -27 44 37.1	0.195	128	0.013	NLTT 5135*
$\begin{array}{c c c c c c c c c c c c c c c c c c c $	NLTT 5136	$01 \ 32 \ 37.48 \ \textbf{-}27 \ 44 \ 25.4$	0.191	129	0.016	*
$\begin{array}{c c c c c c c c c c c c c c c c c c c $	SIPS0028-2651	00 28 10.24 - 26 51 24.7	0.189	208	0.015	NLTT 1492*
$\begin{array}{c c c c c c c c c c c c c c c c c c c $	NLTT 1491	$00\ 28\ 08.06\ \text{-}26\ 52\ 25.8$	0.198	207	0.021	*
$\begin{array}{c c c c c c c c c c c c c c c c c c c $	SIPS2147-2644	21 47 44.64 -26 44 05.4	0.235	215	0.022	$2MASSW J2147446-264406^2$
$\begin{array}{c c c c c c c c c c c c c c c c c c c $	NLTT 52094	$21 \ 47 \ 47.00 \ -26 \ 42 \ 52.7$	0.252	211	0.012	
NIT 10000 $0.2 21 21.01 20 25 12.1 0.100 20 0.010 121 0.0000 0.0000 0.000 0.000 0.000 0.0000 0.000 0.000 0.000 0.000 0.000 0.$	SIPS0227-2630	02 27 25.50 -26 30 07.8	0.165	56	0.012	NLTT 8057*
$\begin{array}{c c c c c c c c c c c c c c c c c c c $	NLTT 8059	$02\ 27\ 24.37\ \textbf{-}26\ 29\ 42.1$	0.159	60	0.022	*
NITT 21034 11 30 00.05 120 10 01.0 0.201 201 0.024 SIPS0133-1948 01 33 08.77 - 19 48 34.3 0.307 65 0.021 NLTT 5169* NLTT 5163 01 33 05.55 - 19 50 22.7 0.322 67 0.022 * SIPS1301-1848 13 01 51.64 - 18 48 40.5 0.335 286 0.016 NLTT 32629* NLTT 32636 13 01 42.64 - 18 47 23.2 0.321 287 0.021 * SIPS0532-1605 05 32 33.82 - 16 05 53.2 0.272 186 0.023 NLTT 15268 05 32 42.06 - 16 06 00.3 0.289 189 0.025 SIPS0536-1302 05 36 07.79 - 13 02 09.4 0.199 162 0.013 NLTT 15357* NLTT 15358 05 36 08.58 - 13 02 40.1 0.202 174 0.025 * SIPS2016-1100 20 16 49.26 - 11 00 13.7 0.349 206 0.019 NLTT 48967* NLTT 48973 20 16 55.72 - 10 58 54.6 0.318 206 - * SIPS0321-0807 03 21 46.26 -08 07 13.7 0.118 72 0.014 BD-08 638 ³ 03 21 48.90 -08 06 10.58 0.127	SIPS1135-2017	$11 \ 35 \ 05.43 \ -20 \ 17 \ 26.3$	0.245	279	0.017	NLTT 27883*
$\begin{array}{c c c c c c c c c c c c c c c c c c c $	NLTT 27884	$11 \ 35 \ 05.03 \ -20 \ 16 \ 57.6$	0.231	281	0.024	*
NILT 3105 01 35 05.05 13 05 22.1 0.322 01 0.022 SIPS1301-1848 13 01 51.64 -18 48 40.5 0.335 286 0.016 NLTT 32629* NLTT 32636 13 01 42.64 -18 47 23.2 0.321 287 0.021 * SIPS0532-1605 05 32 33.82 -16 05 53.2 0.272 186 0.023 NLTT 15268 05 32 42.06 -16 06 00.3 0.289 189 0.025 SIPS0536-1302 05 36 07.79 -13 02 09.4 0.199 162 0.013 NLTT 15357* NLTT 15358 05 36 08.58 -13 02 40.1 0.202 174 0.025 * SIPS2016-1100 20 16 49.26 -11 00 13.7 0.349 206 0.019 NLTT 48967* NLTT 48973 20 16 55.72 -10 58 54.6 0.318 206 - * SIPS0321-0807 03 21 46.26 -08 07 13.7 0.118 72 0.014 BD-08 638 ³ 03 21 48.90 -08 06 10.58 0.127 76 0.019 SIPS1402-0447 14 02 14.40 -04 47 53.2 0.231 254 0.018 NLTT 36042* NLTT 36043 14 02 14.90 -04 48 09.0 0.214 250 0.021	SIPS0133-1948	01 33 08.77 -19 48 34.3	0.307	65	0.021	NLTT 5169*
$\begin{array}{c c c c c c c c c c c c c c c c c c c $	NLTT 5163	$01 \ 33 \ 05.55 \ \text{-}19 \ 50 \ 22.7$	0.322	67	0.022	*
NILT 32030 13 01 42.04 10 41 20.2 0.021 201 0.021 SIPS0532-1605 05 32 33.82 -16 05 53.2 0.272 186 0.023 NLTT 15268 05 32 42.06 -16 06 00.3 0.289 189 0.025 SIPS0536-1302 05 36 07.79 -13 02 09.4 0.199 162 0.013 NLTT 15357* NLTT 15358 05 36 08.58 -13 02 40.1 0.202 174 0.025 * SIPS2016-1100 20 16 49.26 -11 00 13.7 0.349 206 0.019 NLTT 48967* NLTT 48973 20 16 55.72 -10 58 54.6 0.318 206 - * SIPS0321-0807 03 21 46.26 -08 07 13.7 0.118 72 0.014 BD-08 638 ³ 03 21 48.90 -08 06 10.58 0.127 76 0.019 SIPS1402-0447 14 02 14.40 -04 47 53.2 0.231 254 0.018 NLTT 36042* NLTT 36043 14 02 14.90 -04 48 09.0 0.214 250 0.021 * SIPS0023-0342 00 23 30.92 -03 42 20.4 0.189 52.79 0.028 NLTT 1210*	SIPS1301-1848	$13\ 01\ 51.64\ -18\ 48\ 40.5$	0.335	286	0.016	NLTT 32629*
$\begin{array}{c c c c c c c c c c c c c c c c c c c $	NLTT 32636	$13 \ 01 \ 42.64 \ \text{-}18 \ 47 \ 23.2$	0.321	287	0.021	*
$\begin{array}{c ccccccccccccccccccccccccccccccccccc$	SIPS0532-1605	$05 \ 32 \ 33.82 \ -16 \ 05 \ 53.2$		186	0.023	
$\begin{array}{c ccccccccccccccccccccccccccccccccccc$	NLTT 15268	$05 \ 32 \ 42.06 \ -16 \ 06 \ 00.3$	0.289	189	0.025	
$ \begin{array}{c ccccccccccccccccccccccccccccccccccc$	SIPS0536-1302	$05 \ 36 \ 07.79 \ -13 \ 02 \ 09.4$	0.199	162	0.013	NLTT 15357*
NLTT 48973 20 16 55.72 -10 58 54.6 0.318 206 - * SIPS0321-0807 03 21 46.26 -08 07 13.7 0.118 72 0.014 BD-08 638 ³ 03 21 48.90 -08 06 10.58 0.127 76 0.019 SIPS1402-0447 14 02 14.40 -04 47 53.2 0.231 254 0.018 NLTT 36042* NLTT 36043 14 02 14.90 -04 48 09.0 0.214 250 0.021 * SIPS0023-0342 00 23 30.92 -03 42 20.4 0.189 52.79 0.028 NLTT 1210*	NLTT 15358	$05 \ 36 \ 08.58 \ \text{-}13 \ 02 \ 40.1$	0.202	174	0.025	*
NLTT 46373 20 10 53.72 × 10 53 54.0 0.318 200 2 SIPS0321-0807 03 21 46.26 -08 07 13.7 0.118 72 0.014 BD-08 638 ³ 03 21 48.90 -08 06 10.58 0.127 76 0.019 SIPS1402-0447 14 02 14.40 -04 47 53.2 0.231 254 0.018 NLTT 36042* NLTT 36043 14 02 14.90 -04 48 09.0 0.214 250 0.021 * SIPS0023-0342 00 23 30.92 -03 42 20.4 0.189 52.79 0.028 NLTT 1210*					0.019	
BD-08 638 ³ 03 21 48.90 -08 06 10.58 0.127 76 0.019 SIPS1402-0447 14 02 14.40 -04 47 53.2 0.231 254 0.018 NLTT 36042* NLTT 36043 14 02 14.90 -04 48 09.0 0.214 250 0.021 * SIPS0023-0342 00 23 30.92 -03 42 0.189 52.79 0.028 NLTT 1210*	NLTT 48973	20 16 55.72 -10 58 54.6	0.318	206	-	*
SIPS1402-0447 14 02 14.40 -04 47 53.2 0.231 254 0.018 NLTT 36042* NLTT 36043 14 02 14.90 -04 48 09.0 0.214 250 0.021 * SIPS0023-0342 00 23 30.92 -03 42 20.4 0.189 52.79 0.028 NLTT 1210*		03 21 46.26 -08 07 13.7	0.118	72	0.014	
NLTT 36043 14 02 14.90 -04 48 09.0 0.214 250 0.021 * SIPS0023-0342 00 23 30.92 -03 42 20.4 0.189 52.79 0.028 NLTT 1210*			0.127	$\overline{76}$		
SIPS0023-0342 00 23 30.92 -03 42 20.4 0.189 52.79 0.028 NLTT 1210*	SIPS1402-0447	14 02 14.40 -04 47 53.2	0.231	254	0.018	NLTT 36042*
	NLTT 36043	14 02 14.90 -04 48 09.0	0.214	250	0.021	*
NLTT 1213/1214 00 23 32.29 -03 42 28.4 0.232 55 - *	SIPS0023-0342	00 23 30.92 -03 42 20.4	0.189	52.79	0.028	NLTT 1210*
	NLTT 1213/1214	00 23 32.29 -03 42 28.4	0.232	55	-	*

In order to gain information on the mass function and birthrate of cool dwarfs all the sources of incompleteness mentioned in this section must be taken into account. In the third paper of this series we will detail the simulations which use both the crowding incompleteness calculated in DHC and the other selection effect to produce simulated samples. These will then used to constrain underlying distributions such as the birthrate and mass function.

Table 5. Objects in this sample with proper motions in the range $0.1^{"}/\text{yr}_{i}\mu_{i}0.5^{"}/\text{yr}$ which have estimated distances closer that 20pc. Citation key: ¹ Subasavage et al. (2005), ² Kendall et al. (2006), ³ Webb et al. (1999), ⁴ Reyle et al. (2002), ⁵ Phan Bao et al. (2003), ⁶ Giclas, Burnham & Thomas (1971), ⁷ Gizis et al. (2002), ⁸ Fan et al. (2000). For objects designated NLTT or LP see Luyten's New Luyten Two Tenths catalogue (1979), for objects marked CE see Ruiz et al. (2001).

Name	Position	Distance	μ	Ι	J	Н	K_S	Other
		\mathbf{pc}	("/yr)					Name
SIPS1848-8214	18 48 51.35 -82 14 40.4	$14.26\pm^{8.50}_{5.33}$	0.272	14.373	11.482	10.922	10.503	
SIPS1731-7851	$17 \ 31 \ 45.16 \ -78 \ 51 \ 23.3$	$16.94 \pm {}^{10.09}_{6.32}$	0.362	14.173	11.613	11.007	10.675	
SIPS0630-7643	$06 \ 30 \ 46.68 \ -76 \ 43 \ 15.3$	$8.69 \pm \substack{5.18 \\ 3.25}$	0.483	10.738	8.894	8.275	7.923	SCR J0630-7643 1
SIPS1809-7613	$18 \ 09 \ 06.96 \ -76 \ 13 \ 23.0$	$15.92 \pm \substack{9.55\\5.97}$	0.156	11.615	9.817	9.275	8.989	
SIPS2016-7531	$20\ 16\ 10.88\ \text{-}75\ 31\ 04.8$	$19.06\pm^{11.38}_{7.12}$	0.253	12.247	10.465	9.864	9.509	
SIPS0504-7401	$05 \ 04 \ 26.15 \ -74 \ 01 \ 55.3$	$19.03 \pm ^{11.36}_{7.12} \\ 11.28 \pm ^{6.72}_{4.21}$	0.359	12.147	10.346	9.778	9.469	
SIPS1826-6542	$18\ 26\ 46.79\ -65\ 42\ 37.7$	$11.28 \pm _{4.21}^{6.72}$	0.311	12.913	10.569	9.960	9.547	
SIPS2045-6332	$20\ 45\ 02.28\ -63\ 32\ 05.3$	$15.15 \pm {}^{9.03}_{5.66}$	0.223	15.950	12.619	11.807	11.207	
SIPS0152-6329	$01 \ 52 \ 55.17 \ -63 \ 29 \ 30.2$	$16.67 \pm ^{9.94}_{6.23}$	0.140	11.993	10.167	9.604	9.261	
SIPS2019-5816	$20 \ 19 \ 49.82 \ \text{-}58 \ 16 \ 41.1$	$13.66\pm_{5.10}^{8.14}$	0.347	12.868	10.664	10.104	9.715	
SIPS2255-5713	$22 \ 55 \ 18.70 \ -57 \ 13 \ 04.0$	$12.92 \pm \substack{8.72\\5.21}$	0.341	17.851	14.083	13.189	12.579	2M2255-57 ²
SIPS0128-5545	$01 \ 28 \ 26.76 \ -55 \ 45 \ 34.6$	$15.24\pm_{5.96}^{9.79}$	0.293	17.447	13.775	12.916	12.336	2M0128-55 ²
SIPS0139-3936	$01 \ 39 \ 21.55 \ -39 \ 36 \ 05.8$	$14.99 \pm \substack{8.96 \\ 5.61}$	0.283	10.791	9.209	8.629	8.274	
SIPS1110-3731	$11 \ 10 \ 27.98 \ -37 \ 31 \ 51.8$	$10.72 \pm _{4.01}^{6.41}$	0.103	9.041	7.651	7.041	6.774	TWA 3A 3
SIPS0339-3525	$03 \ 39 \ 34.82 \ -35 \ 25 \ 48.4$	$9.95\pm^{5.96}_{3.73}$	0.405	13.288	10.725	10.017	9.548	APMPM J0340-3526 4
SIPS0604-3433	06 04 52.13 -34 33 38.6	$13.76\pm_{5.16}^{8.26}$	0.330	9.027	7.742	7.183	6.866	LP 949-15
SIPS0124-3355	$01 \ 24 \ 30.52 \ -33 \ 55 \ 00.6$	$18.85 \pm ^{11.28}_{7.06}$	0.222	12.445	10.555	10.009	9.682	LP 939-44
SIPS1346-3149	$13 \ 46 \ 46.24 \ -31 \ 49 \ 26.7$	$16.03 \pm ^{9.58}_{6.00}$	0.366	13.165	10.975	10.436	10.038	LP 911-56
SIPS1037-2746	$10\ 37\ 45.41\ -27\ 46\ 40.2$	$18.13 \pm {}^{10.86}_{6.79}$	0.322	9.936	8.595	8.035	7.719	CE 186
SIPS2351-2537	23 51 50.25 -25 37 37.8	$18.35 \pm {}^{10.94}_{6.86}$	0.420	15.573	12.471	11.725	11.269	LEHPM 6334
SIPS1625-2508	$16\ 25\ 49.66\ -25\ 08\ 17.8$	$8.62 \pm {}^{16.80}_{5.70}$	0.147	17.800	13.745	13.117	12.728	
SIPS1042-2416	$10 \ 42 \ 41.32 \ -24 \ 16 \ 06.2$	$17.13 \pm {}^{10.21}_{6.40}$	0.205	12.087	10.277	9.672	9.338	NLTT 25128
SIPS1504-2355	$15 \ 04 \ 16.35 \ -23 \ 55 \ 55.8$	$19.12 \pm ^{11.41}_{7.15}$	0.327	14.652	12.011	11.383	11.032	LP 859-1
SIPS1309-2330	13 09 21.85 -23 30 33.9	$15.64 \pm \substack{9.35 \\ 5.85}$	0.383	14.514	11.785	11.082	10.669	CE 303
SIPS1155-2224	$11 \ 55 \ 42.94 \ -22 \ 24 \ 58.2$	$13.50\pm^{8.05}_{5.04}$	0.369	13.203	10.930	10.295	9.881	DENIS J115542.9-222458
SIPS1351-1758	$13 \ 51 \ 57.20 \ -17 \ 58 \ 49.1$	$18.18 \pm {}^{10.85}_{6.80}$	0.222	12.815	10.823	10.210	9.927	LP 798-49
SIPS0931-1717	09 31 22.41 -17 17 41.8	$17.46\pm^{10.43}_{6.53}$	0.359	13.140	11.073	10.467	10.069	DENIS J093122.3-171742
SIPS0435-1607	$04 \ 35 \ 15.97 \ -16 \ 07 \ 02.0$	$14.25\pm_{5.34}^{8.55}$	0.355	12.341	10.406	9.779	9.352	LP 775-31
SIPS0440-0530	$04 \ 40 \ 23.32 \ -05 \ 30 \ 07.8$	$10.21 \pm {}^{6.10}_{3.82}$	0.356	13.171	10.658	9.986	9.545	LP 655-48
SIPS1324-0504	$13 \ 24 \ 46.44 \ -05 \ 04 \ 17.7$	$17.18\pm^{10.25}_{6.42}$	0.328	11.043	9.465	8.861	8.563	G 14-52 ⁶
SIPS1607-0442	$16\ 07\ 31.25\ -04\ 42\ 06.3$	$15.06\pm_{5.63}^{8.99}$	0.462	14.866	11.896	11.187	10.717	2MASSW J1607312-044209
SIPS0109-0343	$01 \ 09 \ 51.04 \ -03 \ 43 \ 26.3$	$12.74\pm_{4.76}^{7.60}$	0.376	14.768	11.694	10.931	10.428	LP 647-13
SIPS1712-0323	17 12 04.49 -03 23 28.9	$15.13 \pm ^{9.02}_{5.65}$	0.385	14.482	11.607	10.994	10.637	
SIPS1614-0251	$16 \ 14 \ 25.20 \ -02 \ 51 \ 03.5$	$16.73 \pm ^{9.98}_{6.25}$	0.350	13.528	11.303	10.683	10.280	LP 624-54
SIPS0539-0059	$05 \ 39 \ 51.86 \ -00 \ 59 \ 05.2$	$11.29\pm^{7.68}_{4.57}$	0.363	17.836	14.033	13.104	12.527	SDSS J053951.9-005901 8

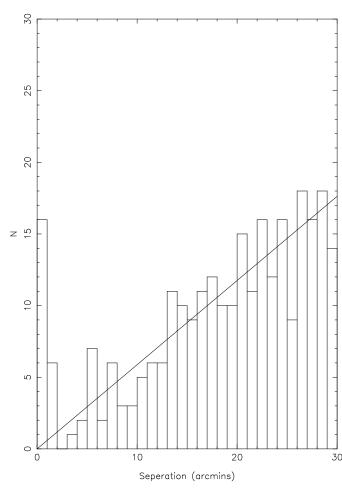
Table 6. Objects in this sample with proper motions above 0.5"/yr which have estimated distances closer that 20pc. Citation key: ¹ Gizis et al. (2000), ² Luyten Half arcsecond Catalogue (1979), ³ Gliese & Jahreiss (1979).

Name	Position	Distance	μ	Ι	J	H	K_S	Other
		\mathbf{pc}	("/yr)					Name
SIPS1241-3843	12 41 08.28 -38 43 11.0	$18.53 \pm {}^{11.06}_{6.93}$	0.506	13.654	11.477	10.825	10.450	2MASSW J1241080-384312 1
SIPS1552-2623	$15\ 52\ 44.51\ -26\ 23\ 10.7$	$12.98 \pm ^{7.73}_{4.84}$	0.525	12.313	10.258	9.676	9.315	LHS 5303 ²
SIPS0853-0329	$08\ 53\ 36.38\ \text{-}03\ 29\ 30.8$	$11.30\pm^{6.77}_{4.23}$	0.708	13.920	11.212	10.469	9.942	GJ 3517 3

4. Conclusions

Here we have presented a large sample of cool low mass objects. Within this sample we have identified 45 common proper motion systems of which 11 had neither candidate previously identified. In addition 38 objects (12 of them new) which may lie within 20pc have been found, along with 4 new potential L dwarfs. It has been shown that the survey is incomplete and that the sources of incompleteness must be taken into account before examining the constraints that can be set on the mass function and stellar birthrate.

In the next paper in this series we will model the low mass stellar population. This will allow us to take into account all the selection criteria and their effects, along with



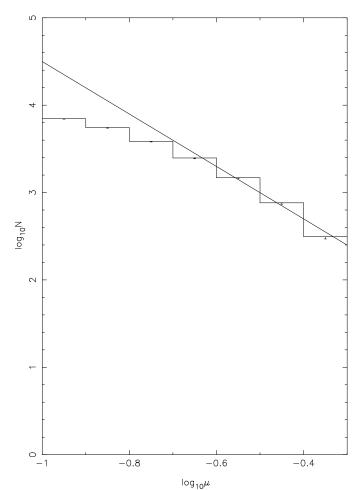


Fig. 3. A histogram showing the seperations of objects with common proper motions in the SIPS survey. The line shows the expected distribution of randomly distributed objects, $dn \propto rdr$

the various sources of incompleteness. This will allow us to constrain the underlying mass function and birthrate.

Acknowledgements. The authors would like to thank Sue Tritton and Mike Read for their help in selecting plates, Harvey MacGillivray and Eve Thomson for their scanning of the material on SuperCOSMOS and Todd Henry and John Cooke for their helpful discussions. This publication makes use of data products from the Two Micron All Sky Survey, which is a joint project of the University of Massachusetts and the Infrared Processing and Analysis Center/California Institute of Technology, funded by the National Aeronautics and Space Administration and the National Science Foundation. SuperCOSMOS wass funded by a grant from the UK Particle Physics and Astronomy Research Council. This publication makes use of the SLALIB positional astronomy library (Wallace, 1998).

References

Artigau, E., Lafreniere, D., Doyon, R., Albert, L., Nadeau, D., Robert, J., astro-ph/0702646Bessell, M.S., AAS 83, 357,1991

Fig. 4. The cumulitive number of objects with proper motions greater than the minimum limit of each bin. The solid line shows the $N \propto \mu^- 3$ trend which would be expected for a totally complete sample. It is clear that the sample is incomplete below 0.2"/yr. The proper motion (μ) is in arcseconds/year.

- Burgasser, A.J., Kirkpatrick, J.D., Lowrance, P.J., AJ, 129, 6, 2849, 2005
- Cruz, K.L., Reid, I.N., Liebert, J., Kirkpatrick, J.D., Lowrance, P.J., AJ, 126, 5, 2421, 2003
- Dahn, C.C., Harris, H.C., Vrba, F.J., Guetter, H.H., Canzian, B., Henden, A.A., Levine, S.E., Luginbuhl, C.B., Monet, A.K.B., Monet, D.G., Pier, J.R., Stone, R.C., Walker, R.L., Burgasser, A.J., Gizis, J.E., Kirkpatrick, J.D., Liebert, J., Reid, I.N., AJ, 124, 2, 1170, 2002
- Deacon, N.R., Hambly, N.C., Cooke, J.A., A&A, 435, 1, 363, 2005
- Delfosse, X., Tinney, C.G., Forveille, T., Epchtein, N., Borsenberger, J., Fouqu, P., Kimeswenger, S., Tiphne, D., A&ASS, 135, 41, 1999
- Fan, X., et al., AJ, 119, 928, 2000
- Giclas, H.L., Burnham, R., Thomas, N. G., Flagstaff, Arizona: Lowell Observatory, 1971
- Gliese, W., Jahreiss, H., A&ASS, 38, 423, 1979
- Gizis, J.E., Monet, D.G., Reid, I.N., Kirkpatrick, J.D., Liebert, J., Williams, R.J., AJ, 120, 2, 1085, 2000

- Hambly, N.C., MacGillivray, H.T., Read, M.A., Tritton, S.B., Thomson, E.B., Kelly, B.D., Morgan, D.H., Smith, R.E., Driver, S.P., Williamson, J., Parker, Q.A., Hawkins, M.R.S., Williams, P.M., Lawrence, A.,MNRAS, 326, 4, 1279, 2001
- Hambly, N.C., Davenhall, A.C., Irwin, M.J., MacGillivray, H.T., MNRAS, 326, 4, 1315, 2001b
- Hambly, N.C., Irwin, M.J., MacGillivray, H.T., MNRAS, 326, 4, 1295, 2001c
- Henry, T.J., Subasavage, J.P., Brown, M.A., Beaulieu, T.D., Jao, W.C., Hambly, N.C., AJ, 128, 5, 2460, 2004
- Kendall, T.R., Jones, H.R.A., Pinfield, D.J., Pokorny, R.S., Folkes, S., Weights, D., Jenkins, J.S., Mauron, N., astro-ph/0609396, 2006
- Kirkpatrick, J.D., Reid, I.N., Liebert, J., Gizis, J.E., Burgasser, A.J., Monet, D.G., Dahn, C., Nelson, B., Williams, R.J.,AJ, 120, 1, 447, 2000
- Kirkpatrick, J.D., Reid, I.N., Liebert, J., Cutri, R.M., Nelson, B., Beichman, C.A., Dahn, C.C., Monet, D.G., Gizis, J.E., Skrutskie, M.F., ApJ, 519, 2, 802, 1999
- Lasker, B.M., Sturch, C.R., McLean, B.J., Russell, J.L., Jenkner, H., Shara, M.M., AJ, 99, 2019, 1990
- Leggett, S.K., ApJS 82, 351, 1992
- Lepine, S., Shara, M.M., AJ, 124, 2002
- Lepine, S., AJ, 130, 3, 1247, 2005
- Luyten Half Arcsecond Catalogue, Luyten, W.J., University of Minnesota, Minneaplois, 1979
- New Luyten Two Tenths Catalogue, Luyten W.J., University of Minnesota, Minneapolis, 1979
- Luyten, W. J., Ap&SS, 142, 17, 1988
- Phan-Bao, N., Crifo, F., Delfosse, X., Forveille, T., Guibert, J., Borsenberger, J., Epchtein, N., Fouqu, P., Simon, G., Vetois, J., A&A, 401, 959, 2003
- Pokorny, R.S., Jones, H.R.A., Hambly, N.C., A&A, 397, 575-584, 2003
- Reid, I.N., et al., in prep.
- $Reid,\,I.N.,\,http://www-int.stsci.edu/{\sim}inr/cmd.html$
- Reyl, C., Robin, A.C., Scholz, R.D., Irwin, M., A&A, 390, 491, 2002
- Ruiz, M.T., Wischnjewsky, M., Rojo, P.M., Gonzalez, L.E., ApJSS, 133, 119-160, 2001
- Subasavage, J.P., Henry, T.J., Hambly, N.C., Brown, M.A., Jao, W.C., AJ submitted, 2005
- Scholz, R.D., Ibata, R., Irwin, M., Lehmann, I., Salvato, M., Schweitzer, A., MNRAS, 329, 109-114, 2002
- Schonfeld, E., Bonner Durchmusterung des sudlichen Himmels, Bonn, 1886
- Wallace, P.T., Starlink User Note No. 67.42: SLALIB: Postitional Astronomy Library, CCLRC/Rutherford Appleton Laboratory, PPARC, 1998
- Webb, R.A., Zuckerman, B., Platais, I., Patience, J., White, R.J., Schwartz, M.J., McCarthy, C., ApJ, 512, 1, L63, 1999
- Wroblewski, H., Costa, E., A&A, 367, 725-728, 2001
- Wroblewski, H., Torres, C., A&ASS, 91, 129, 1991
- The 2MASS Point Source Catalogue Executive Summary, http://pegasus.phast.umass.edu