Spectroscopic studies of star forming regions

Mária Kun

Konkoly Observatory of the Hungarian Academy of Sciences P.O. Box 67, H-1525 Budapest, Hungary

This paper reviews the results of studies of star forming regions, carried out at the Konkoly Observatory in the last two decades. The studies involved distance determination of star-forming dark clouds, search for candidate pre-main sequence stars, and determination of the masses and ages of the candidates by spectroscopic follow-up observations. The results expanded the list of the well-studied star forming regions in our galactic environment. Data obtained by this manner may be useful in addressing several open questions related to galactic star forming processes.

Introduction

The first instrument of the Piszkéstető Observatory, the 60/90/180 cm Schmidt telescope with two objective prisms has been a precious part of Detre's legacy. We inherited with this instrument a challenge to probe new paths of research, inspired by the attributes of the Schmidt telescope, and use techniques apparently very different from those of variable star researches, our most important scientific heritage.

The telescope with its field of view of 5 degrees was suitable for performing homogeneous, moderate-accuracy photographic photometry and low-dispersion slitless spectroscopy of large number of stars simultaneously. Traditional topics for Schmidt telescopes equipped with objective prisms included studying the space distribution of the stars and the light-absorbing diffuse matter in our galactic neighbourhood. Detre's early paper (Dunst, 1929) testifies that this subject was close to his scientific interest at the beginning of his career. Searching for objects of peculiar spectra in objective prism plates is another suitable project for this instrument. This kind of study has to be followed by slit spectroscopy of the selected objects, in order to establish their real nature. Galactic star forming regions, extending over large volumes of space and containing large amount of interstellar gas and dust, as well as young stellar objects of emission spectra are suitable targets for both kinds of Schmidt surveys. During the past two decades several star forming regions were discovered and studied using the Schmidt telescope with the 5-degree objective prism. The studies included distance determination and identifying optically visible pre-main sequence stars. The follow-up spectroscopic studies of the candidate pre-main sequence stars have been performed with larger telescopes available thanks to the OPTICON project. In this paper I introduce some star forming regions whose basic properties have been determined using the Schmidt telescope at Piszkéstető.

Star forming regions

- Open issues of star formation

Several important properties of the star forming processes can be understood only by comprehensive, large-scale, multi-wavelength studies of star forming regions. For instance, complete mapping and detailed photometric and spectroscopic studies of the young stellar population are required for establishing the stellar initial mass function, the age distribution of young stars, and studying the time scale of star formation. Both the star forming cloud and the stars born in it have to be mapped in order to study the efficiency of the star forming process and its propagation within the cloud.

Another group of open questions cannot be answered by detailed studies of a single nearby star forming region, but requires comparison of several regions. Which properties of molecular clouds influence the time scale and efficiency of star formation, the clustered and isolated modes, and the mass spectrum of the newborn stars? How does the early evolution of the stars depend on the environment of the star formation? Is star formation a fast and dynamic process governed by supersonic turbulence or rather a slow, quasistatic process controlled by static magnetic fields? To answer these questions, the stellar content of several star forming regions has to be assessed, and then the mass and age distributions of young stellar objects over the whole area of the star forming region, as well as the spectral energy distribution, characterizing the circumstellar environments of the young stars have to be determined.

- Scope of our researches

In the 1980's the development of the millimetre-wave radio astronomy led to the discovery of a large population of molecular clouds outside the galactic plane ($|b| > 10^{\circ}$). Part of them are smaller and more transparent than their galactic plane siblings. The discovery of the new molecular clouds aroused new problems: How far are the newly discovered molecular clouds from us? Do they form low-mass stars? Objective prism observations of the molecular cloud regions and follow-up spectroscopy provide the most suitable means of finding the answers to the questions.

We selected for studies molecular clouds which have already been mapped in 12 CO or/and 13 CO. Some of the target clouds also have shown evidence of low-mass star formation, e.g. embedded *IRAS* sources are associated with them. These clouds certainly contain a less conspicuous population of young pre-main sequence stars. The goal of our studies is to derive some basic properties of the selected star forming regions: to determine their distances, to assess the number of pre-main sequence stars, as well as to estimate their mass and age distributions. The first steps of the studies were based on objective prism observations using the 60/90/180 cm Schmidt telescope of the Konkoly

Observatory. Follow-up observations of the candidate pre-main-sequence stars have been carried out with various optical telescopes.

Methods

- Distance determination

In determining distances to nearby molecular clouds their interactions with the light of embedded or background stars can be utilized. While distances of normal stars can be determined from their apparent and absolute magnitudes (spectral types and colours), no properties of dark clouds indicate how far they are located from us. This is especially true for nearby clouds, whose galactic orbital velocities are close to the solar value. Neither the young, embedded stars are good distance indicators, because their luminosities strongly decrease during the pre-main sequence evolution. Extinction of starlight by the dust content of the cloud, interstellar absorption lines in the spectra of background stars, and embedded stars illuminating reflection nebulae can be used for distance determination. Distance is a basic data, which is important for determining the size and mass of the cloud, and the absolute luminosities of young stars.

In order to determine the distances of the selected clouds we examined the cumulative distribution of the field star distance moduli along the line of sight to the clouds. If $y = V - M_V$ is the distance modulus of the stars, and N(y) denotes the number of stars whose distance modulus is smaller than y (i.e. brighter than $V = M_V + y$), then the distance modulus for distances smaller than that of the obscuring cloud can be written as $y = V - M_V = 5 \log r - 5$, whereas behind the cloud it is $y = 5 \log r - 5 + A_V$, where A_V is the visual extinction caused by the cloud. Thus the presence of a cloud along the line of sight shows up as a distortion in the shape of the logN(y) vs. y curve (Wolf diagram), and its distance modulus can directly be read from the diagram.

The absolute magnitudes of stars were estimated from their objective prism spectral types. The spectra were obtained with the Schmidt telescope of the Konkoly Observatory equipped with a UV-transmitting objective prism having a refracting angle of 5° and a dispersion of 580 Å/mm at H γ . The field of view of the telescope was 19.5 square degrees. Absolute magnitudes of stars belonging to different spectral classes were taken from Allen (1973) and Cox (1999). For calculating the apparent distance moduli $V - M_V$ of the stars the V magnitudes listed in the Guide Star Catalog were used.

In this manner the distances of the dark clouds L 694 (Kawamura et al., 2001), L 1228, L 1235, L 1241, L 1251, L 1261 (Kun, 1998), L 1333 (Obayashi et al., 1998), and L 1340 (Kun et al., 1994) were determined. During this work spectral types of some 5000 stars have been determined visually, on objective prism plates.

An example for the Wolf diagram, showing the distribution of stellar distance moduli in the region of L1333, is shown in *Fig. 1*. The number of stars is normalized to one square degree. Filled circles connected by solid line show the cumulative distribution of distance moduli determined for a field of 19 square degrees centered on the cloud, and the dashed line is the reference curve displaying the same distribution without extinction at the galactic latitude of the cloud, $+15^{\circ}$. The error of this kind of distance determination can be estimated as ± 10 percent, from the accuracy of spectral classification and the GSC magnitudes, as well as from the number of stars involved in the curves (Obayashi et al., 1998).

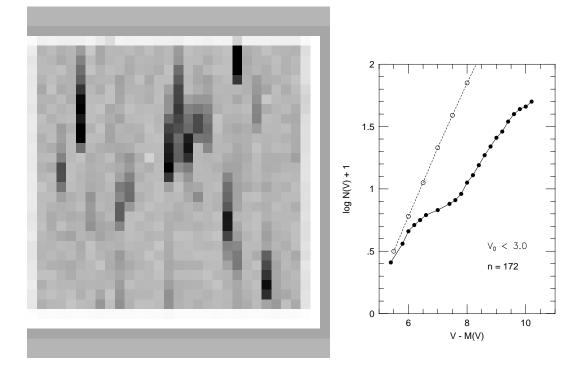


Figure 1: Left: Part of a blue-sensitive (emulsion type IIaO) objective prism plate obtained with the Schmidt telescope through the 5-degree prism. Right: Plot of logN(V) vs. $V - M_V$ for the stars with $M_V < 3.0$. N(V) is the number of stars with apparent magnitudes brighter than V within 1 deg². The dashed line indicates the absorption-free reference curve.

- Search for candidate pre-main sequence stars

I have been searching for pre-main sequence star candidates using objective prism spectra taken with the Schmidt telescope through a red filter. The dispersion of the objective prism is about 2000 Å/mm at H α . Fig. 2 shows an example of a plate taken through a red (Schott RG 1) filter. Fig. 3 shows examples of the objective prism spectra of various H α emission objects obtained with the Photometrics CCD camera installed on the Schmidt telescope. The wavelength scale of the very low dispersion spectra was established in possession of the geometric and optical properties of the prism and camera, and using the atmospheric A-band at 7600 Å as reference wavelength. The quality of such a low dispersion slitless spectrum highly depends on the atmospheric conditions. This method is suitable for finding classical T Tauri stars, displaying strong H α emission $(EW(H\alpha) \ge 10$ Å). In addition to the objective prism spectra, infrared point sources of the IRAS Point Source Catalog and Faint Source Catalog were used to find further pre-main sequence stars born in the selected clouds.

- Spectroscopic follow-up observations

The real nature of the selected stars has to be established by medium-resolution spectroscopic follow-up observations. We performed spectroscopic observations of a few regions studied earlier with the objective prism using different telescopes and instruments: the *Intermediate Dispersion Spectrograph* on Isaac Newton Telescope, La Palma, *CAFOS* on the 2.2 m telescope of Calar Alto Observatory, as well as *ALFOSC* on the Nordic Op-




Figure 2: Objective prism image of the northern core of the dark cloud Lynds 1251. Part of a plate taken on Kodak 098-02 emulsion and through an RG1 filter with an exposure time 60 min. The images of three H α emission stars are framed.

tical Telescope. The spectra were used for determining the spectral types of the stars and for establishing their pre-main sequence nature. Criteria for classification are described in Kirkpatrick et al. (1991), Preibisch et al. (2001), and Martín & Kun (1996). Several candidate pre-main sequence stars proved to be field stars without H α emission. Nevertheless, a number of classical T Tauri stars were found in molecular clouds where no pre-main sequence stars had been identified earlier.

Results

- Low-mass star formation in small molecular clouds

Star forming molecular clouds tend to be parts of giant molecular complexes. The small translucent clouds found at high galactic latitudes usually are not associated with prominent signposts of star formation, such as far-infrared point sources. Our objective prism search for pre-main sequence stars at high galactic latitudes in most cases had negative results: spectroscopic follow-up observations have not confirmed the pre-main sequence nature of the candidate stars picked up from the photographic plates (Martín & Kun, 1996). The following sections show a few exceptions.

— The Lynds 134 complex

The members of this complex are the small dark clouds L 134, L 169, L 183, L 1780, located at a distance of 110 pc from us (Franco, 1989). No star formation was found earlier in the L 134 complex. The first star formation signpost in this region was the very low mass, young T Tauri star (spectral type: M 5.5IV) found during our survey (Martín & Kun, 1996) at an angular distance of 5 arcmin (0.16 pc) from the dense core L 183*i* (Laureijs et al., 1995). The radial velocities of the cloud and the star are close to each other, suggesting that the star was born in the cloud a few million years ago. The preprotostellar condensations revealed recently in the same cloud by far-infrared and submm observations (Lehtinen et al., 2003) indicate ongoing star formation in L 183.

We found a binary system of very low mass, weak-line T Tauri stars (spectral types:

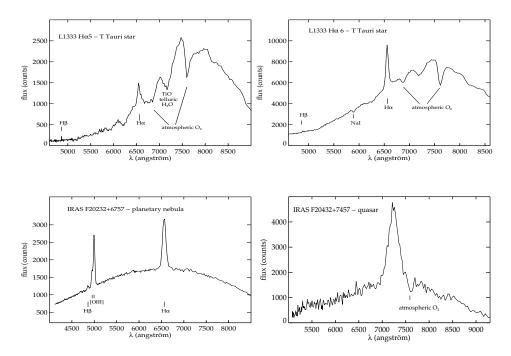


Figure 3: Objective prism spectra of various objects shown up as $H\alpha$ emission stars. Position of the $H\alpha$ line and the A-band of the atmospheric oxygen are indicated.

M4V and M5IV) in the same region, to the west from the cometary cloud L1780. The morphology of the region suggests that both the cometary shape of L1780 and the formation of the low-mass stars were triggered by stellar winds form the Sco-Cen association (see Tóth et al., 2003).

-IC 2118

IC 2118 is an extended reflection nebulosity at high galactic latitude ($27^{\circ} < b < 33^{\circ}$), illuminated by β Orionis. It is situated at a distance of 210 pc from the Sun, and at some ten degrees to the west from the Orion star forming region. The bright nebula is associated by several small molecular clouds (Kun et al., 2001), among others MBM 21 and 22 (Magnani et al., 1995). Two young stellar object (YSO)-like *IRAS* sources, *IRAS* 04591–0856 and *IRAS* 05050–0614 are indicative of ongoing low-mass star formation in this region. Follow-up spectroscopic studies of our H α emission stars selected as pre-main sequence star candidates, performed with the *ALFOSC* spectrograph on Nordic Optical Telescope, resulted in the discovery of five classical T Tauri stars (cTTS) projected on the molecular clouds (Kun et al., 2004). Their distribution is shown in the left panel of *Fig.* 4, overlaid on the *IRAS* 100 μ m image of the region. The spectra and the JHK photometric data of the 2MASS All Sky Survey (Cutri et al., 2003) made it possible to determine the effective temperature $T_{\rm eff}$ and luminosities L/L_{\odot} of the young stars. The spectra of the T Tauri stars of IC 2118 are shown in the right panel of *Fig.* 4, and their positions in Hertzsprung–Russell diagram can be seen in *Fig.* 5.

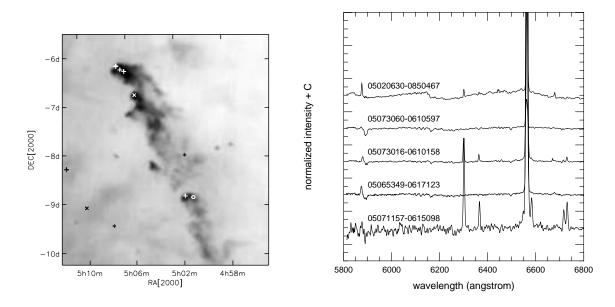


Figure 4: Left: Distribution of classical T Tauri stars on the 100μ m IRAS map of IC 2118. Right: Optical spectra of classical T Tauri stars in IC 2118 over the wavelength region 5800–6800 Å.

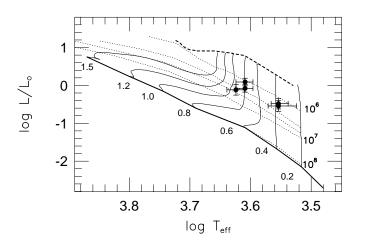


Figure 5: Location of the IC 2118 pre-main-sequence stars in the Hertzsprung– Russell diagram, together with the pre-main-sequence evolutionary tracks and isochrones published by (Palla & Stahler, 1999).

The molecular clouds associated with IC 2118 are among the smallest known star forming clouds. They probably lie near the surface of the *Orion–Eridanus Bubble*, being blown by the stellar winds and supernova explosions of the massive stars of Orion OB1 during the past ten million years. Given the large line-of-sight distance between the clouds and Orion OB1, star formation in this region propagates not only from the east to the west, but also towards us. The ages of the pre-main sequence stars found in the clouds are compatible with the assumption that star formation has been triggered by the superbubble. The complicated geometry and wind history of the OB association (Brown et al., 1995) hinders any detailed speculation on the exact position and age of the sources of trigger. Recently observations by the Spitzer Space Telescope revealed several very low mass young stars in these clouds.

- L 1333

L 1333 is a small dark cloud in Cassiopeia. The basic properties of the cloud and its environment were studied by Obayashi et al. (1998) within the framework of the collaboration between the Konkoly Observatory and the Radio Astronomy Laboratory of Nagoya University. We obtained a distance of $180 \pm 30 \,\mathrm{pc}$ for the cloud. ¹³CO and C¹⁸O observations revealed that the dark cloud is a part of a filamentary molecular complex, consisting of small dense clumps separated by some 6 pc from each other along a narrow line. The total mass of the complex, determined from the molecular observations, is about 720 M_☉. Star formation is indicated by the protostellar-like *IRAS* source *IRAS* 02086+7600. Our objective prism and subsequent spectroscopic studies of L 1333 (Kun et al., 2006) revealed four classical T Tauri stars in the region of L 1333, associated with the *IRAS* sources F02084+7605, 02103+7621, and 02368+7453. One of the *IRAS* sources, *IRAS* 02103+7621 (OKS H α 6 in Obayashi et al., 1998) proved to be a visual binary, whose both components are cTTS, separated by about 1.8 arcsec (corresponding to ~ 320 AU at 180 pc).

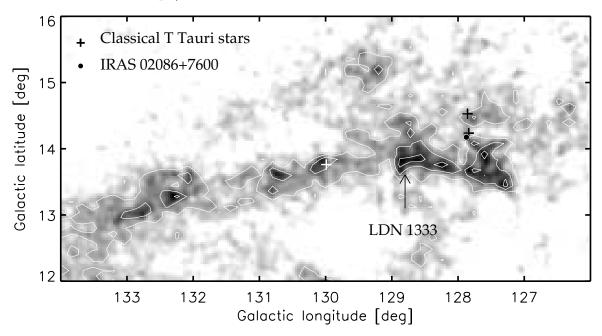


Figure 6: Distribution of the visual extinction and the young stars in the region of L 1333.

The positions of the young stars mark two star-forming clumps along the filamentary cloud complex. Compared to other nearby star forming regions these star forming clumps are very small, similar to those found at high galactic latitudes $(24 \,\mathrm{M_{\odot}})$ and $15 \,\mathrm{M_{\odot}}$, respectively; Obayashi et al., 1998). The filamentary morphology of the cloud complex resembles the L 1495–B 211–B 213–B 216 system in Taurus, but the separation of dense clumps along the filament is larger, and the star formation efficiency is smaller in L 1333 than in Taurus. *Fig.* 6 shows the distribution of the visual extinction in the region containing L 1333 (Dobashi et al., 2005). The position of the dark cloud and the young stellar objects are marked. *Fig.* 7 shows the optical spectra of the young stars, obtained with the Nordic Optical Telescope, as well as their positions in the log $T_{\rm eff}$ vs. log *L* diagram.

Like in IC 2118, the star forming cores of L 1333 are significantly smaller than those of other well known nearby star forming regions (e.g. Taurus, Ophiuchus, Chamaeleon, Lupus). Interestingly, the young stars are located on the high galactic latitude side of the

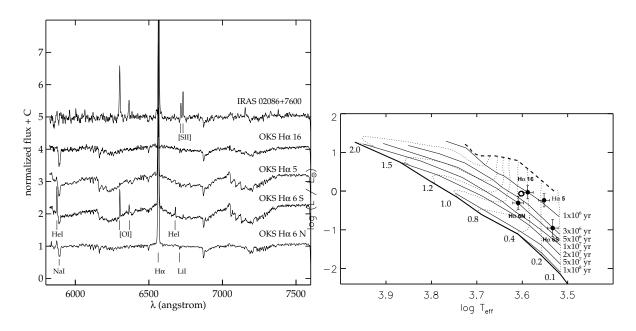


Figure 7: *Left*: Optical spectra of the young stellar objects in Lynds 1333. *Right*: Location of the same stars in the HRD, together with the pre-main-sequence evolutionary tracks and isochrones published by Palla & Stahler (1999).

cloud, so that the oldest member of the group lies farthest from the cloud. Star formation in such small clumps is thought to be assisted by an external trigger. The observed morphology of the L 1333 region suggests that the source of the trigger lies probably at the higher galactic latitudes (Kun et al., 2006).

- The Cepheus flare giant molecular complex

The interstellar matter in the Cepheus at $100^{\circ} < l < 120^{\circ}$ and $b > 10^{\circ}$ is distributed over large spatial and velocity range (see e.g. Heiles, 1967; Lebrun, 1986; Yonekura et al., 1999). Molecular gas has been observed in the radial velocity interval $-15 \,\mathrm{km \, s^{-1}} < v_{LSR} < +5 \,\mathrm{km \, s^{-1}}$ (Grenier et al., 1989; Yonekura et al., 1999). The nearby giant molecular complex of the Cepheus flare is comparable in mass with the Taurus, Ophiuchus, and Chamaeleon complexes.

I determined the distances of the absorbing clouds using optical star counts (Kun, 1998), and found three absorbing layers, located at 200, 300 and 450 pc from the Sun, and equally at $z \approx 90 \,\mathrm{pc}$ from the galactic plane. Farther away, at 600–800 pc from us, the outer regions of the associations Cep OB2 and Cep OB3 are projected on the southern part of the Cepheus flare. Our study of A-type stars of the region having far-infrared excess confirmed this space distribution of the clouds (Kun, Vinkó, & Szabados, 2000). This morphology suggests that the clouds are part of a larger interstellar structure parallel to the galactic plane. Recently, Olano, Meschin, & Niemela (2006) have shown that the interstellar matter in the Cepheus flare is distributed over the surface of an expanding shell. The presence of the shell can account for the different distances of the dark clouds of the region.

I detected more than a hundred candidate pre-main-sequence stars over an area of some 200 square degrees, covered by the clouds. Their distribution suggests that the three cloud complexes differ from each other in star forming activity. No high-mass star formation can be observed in the Cepheus flare region. Low-mass YSOs can be found in the component at 200 pc (L1228) and in the 300 pc component (NGC 7023, L1235, L1251). The most distant component of the region can be found at the southern boundary of the complex. We searched for intermediate-mass pre-main sequence stars among the A and B type stars of the region exhibiting infrared excess, and identified a new Herbig Ae star, BD +68°1118 (Kun, Vinkó, & Szabados, 2000). This star, together with a neighbouring HAe star HD 203024, is projected on a relatively transparent region of the cloud complex close to the star forming globule L 1177 (CB 230).

Spectroscopic follow-up observations of the candidate pre-main sequence stars were carried out using the 2.2 m telescope of Calar Alto Observatory. BVR_CI_C photometric observations of the same stars are in progress. The first results are published by Eredics & Kun (2003).

- L1340: A region of intermediate-mass star formation

It is well known that high mass stars are born as members of dense clusters in giant molecular clouds, whereas small, cold cores give birth to one or a few solar type stars. The transition from isolated to clustered mode of star formation occurs smoothly in molecular clouds forming intermediate mass stars.

Lynds 1340 is a molecular cloud in Cassiopeia, near (l,b)=(130,11), and associated with the reflection nebula DG 9 (Dorschner & Gürtler, 1966) illuminated by B and Atype stars. The small nebulosities RNO 7, 8, and 9 (Cohen, 1980), associated with the cloud, are probably signposts of recent star formation. We studied the structure and young stellar objects of Lynds 1340 in order to find how this birthplace of Herbig Ae/Be stars fits into the sequence of star forming environments.

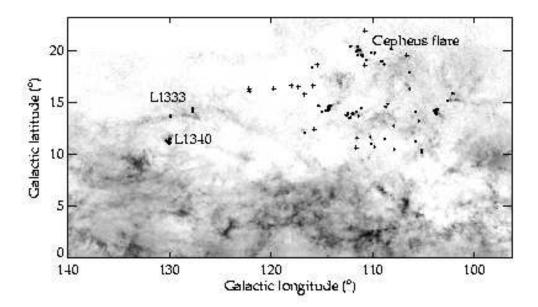


Figure 8: Distribution of the visual extinction and the young stars in the Cepheus–Cassiopeia region.

The basic properties of the cloud are studied within the framework of the collaboration between the Konkoly Observatory and the Radio Astronomy Laboratory of Nagoya University (Kun et al., 1994). ¹³CO and C¹⁸O maps of the cloud, obtained with the 4-m radio telescope of Nagoya University, distance determination, and a list of the candidate young stellar objects have been presented. The distribution of ¹³CO has revealed three clumps within the cloud, each associated with a number of *IRAS* point sources and $H\alpha$ emission stars. The total mass of the molecular cloud is some 1300 M_{\odot} . Follow-up spectroscopic, as well as optical and infrared photometric observations of L 1340 revealed that a star as massive as some $6 M_{\odot}$ has been born in the cloud. This Herbig Be star is a member of the embedded cluster RNO 7, consisting of some 25 stars. Follow-up radio observations in the 1.3 cm inversion lines of the ammonia molecule have shown that several dense cores, future sites of star formation are embedded in L1340 (Kun et al., 2003). Our results inspired several further studies of this interesting star forming region. For instance, Nanda Kumar et al. (2002) and Magakian et al. (2003) discovered several Herbig-Haro objects powered by the young stars embedded in the cloud. Submillimeter observations by O'Linger et al. (2006) revealed protostellar objects at very early stages of star formation.

The surface distribution of the young stellar objects in the Cepheus–Cassiopeia region at latitudes $b > +10^{\circ}$, discovered with the Schmidt telescope, is displayed in *Fig. 8* on the large-scale extinction map of the region (Dobashi et al., 1995).

Future prospects

The newly discovered nearby star forming regions are good targets for more sensitive observations, aimed at revealing the whole stellar populations born in them. Their comparison with the few well-known nearby star forming regions (Orion, Taurus, Chamaeleon, Lupus) may shed light on hidden laws of star forming processes. Further spectroscopic and photometric studies of the pre-main-sequence stars discovered will allow us to study some environmental effects of early stellar evolution.

Acknowledgements The researches presented in this paper have been supported by the OTKA grants T 022946, T 034584, and T 049082.

References:

Allen C. W., 1973, Astrophysical Quantities, Athlone Press, London

- Brown A.G.A., Hartmann D., & Burton W., 1995, A&A, 300, 903
- Cohen M., 1980, AJ, 85, 29
- Cox A. N. (editor), 1999, Allen's Astrophysical Quantities, Fourth Edition, Springer
- Cutri R. M., Skrutskie M. F., van Dyk S., et al., 2003, VizieR On-line Data Catalog: II/246
- Dobashi K., Uehara H., Kandori R., Sakurai T., Kaiden M., Umemoto T., & Sato F., 2005, *PASJ*, **57**, S1

Dorschner J. & Gürtler J., 1966, AN, 289, 65

- Dunst L., 1929, Mitt Sternw. ung. Akad. Wiss., Budapest, No. 1
- Eredics M. & Kun M., 2003, in *The interaction of stars with their environments II*, eds.Cs. Kiss et al., Comm. Konkoly Obs., Budapest, No. 103, p. 27
- Franco G. A. P., 1989, A&A, 223, 313

- Grenier I. A., Lebrun F., Arnaud M., et al., 1989, ApJ, 347, 231
- Hartmann D. & Burton W. B., 1997, Atlas of Galactic Neutral Hydrogen, Cambridge Univ. Press
- Heiles C., 1967, ApJS, 15, 97
- Kawamura A., Kun M., Onishi T., Vavrek R., Domsa I., Mizuno A., & Fukui Y., 2001, *PASJ*, **53**, 1097
- Kirkpatrick J. D., Henry T. J., & McCarthy D. W., 1991, ApJS, 77, 417
- Klessen R. S., Heitsch F., & Mac Low M.-M., 2000, ApJ, 535, 887
- Kun M., 1998, ApJS, **115**, 59
- Kun M. & Prusti T., 1993, A&A, 272, 235
- Kun M., Obayashi A., Sato F., Yonekura Y., Fukui Y., Balázs L. G., Abrahám P., Szabados L., & Kelemen J., 1994, A&A, 292, 249
- Kun M., Vinkó J., & Szabados L., 2000, MNRAS, 319, 777
- Kun M., Aoyama H., Yoshikawa N., Kawamura A., Yonekura Y., Onishi T., & Fukui Y., 2001, *PASJ*, **53**, 1063
- Kun M., Wouterloot J. G. A., & Tóth L. V., 2003, A&A, 398, 169
- Kun M., Prusti T., Nikolić S., Johansson L. E. B., & Walton N. A., 2004, A&A, 418, 89
- Kun M., Nikolić S., Johansson L. E. B., Balog, Z., & Gáspár A., 2006, MNRAS, 371, 732
- Laureijs R. J., Fukui Y., Helou G., Mizuno A., Imaoka K., & Clark F. O., 1995, *ApJS*, **101**, 87
- Lebrun F., 1986, ApJ, **306**, 16
- Lehtinen K., Mattila K., Lemke D., Juvela M., Prusti T., & Laureijs R., 2003, $A \mathscr{C} A, {\bf 398}, 571$
- Magakian T. Yu., Movsessian T. A., & Nikogossian E. H., 2003, Astrophysics, 46, 1
- Magnani L., Blitz L., & Mundy L., 1985, ApJ, 295, 402
- Martín E. L. & Kun M., 1996, A&AS, **116**, 467
- Nanda Kumar, M. S., Anandarao B. G., & Yu K. C., 2002, AJ, 123, 2583
- Obayashi A., Kun M., Sato F., Yonekura Y., & Fukui Y., 1998, AJ, 115, 274
- Olano C.A., Meschin P.I., & Niemela V. S., 2006, MNRAS, 369, 867
- O'Linger J., Moriarty-Schieven G. H., & Wolf-Chase G. A., 2006, submitted
- Palla F. & Stahler S. W., 1999, *ApJ*, **525**, 772
- Preibisch T., Guenther E., & Zinnecker H., 2001, AJ, 121, 1040
- Tóth L. V., Hotzel S., Krause O., Lemke D., Kiss Cs., & Moór A., 2003, in *The interaction of stars with their environments II*, eds. Cs. Kiss et al., Comm. Konkoly Obs., Budapest, No. 103, p. 45
- Yonekura Y., Dobashi K., Mizuno A., et al., 1997, ApJS, 110, 21