Supernova 2002ic: the collapse of a stripped-envelope, massive star in a dense medium ?

S. Benetti¹; E. Cappellaro¹; M. Turatto¹; S. Taubenberger²; A. Harutyunyan¹; S. Valenti^{3,4}

ABSTRACT

We revisit the case of SN2002ic that recently revived the debate about the progenitors of SNeIa after the claim of the unprecedented presence of hydrogen lines over a diluted SNIa spectrum. As an alternative to the previous interpretation, we suggest that SN2002ic actually was a type Ic SN, the core collapse of a massive star which lost its hydrogen and helium envelope. In this scenario the observed interaction with a dense circumstellar material (CSM) is the predictable consequence of the intense mass-loss of the progenitor and/or of the presence of a gas rich environment. With this view we establish a link between energetic SNeIc and highly interacting SNeIIn and adds some credits to the proposed association of some SNeIIn to GRBs.

Subject headings: supernovae: SN2002ic, general

1. Introduction

Supernovae, the catastrophic events terminating the life of several kinds of stars, arise from two fundamentally different paths (Turatto 2003): the core collapse of a massive star which has exhausted the nuclear fuel or from the thermonuclear explosion of a white dwarf that overcomes the Chandrasekhar mass limit (about $1.4M_{\odot}$) after accretion of material from a companion star.

¹INAF-Osservatorio Astronomico, vicolo dell'Osservatorio 5, 35122 Padova, Italy; stefano.benetti@oapd.inaf.it, enrico.cappellaro@oapd.inaf.it, massimo.turatto@oapd.inaf.it, avet.harutvunvan@oapd.inaf.it

²Max-Planck-Institut für Astrophysik, Karl-Schwarzschild-Str. 1, 85741 Garching bei München, Germany; tauben@MPA-Garching.MPG.DE

³European Southern Observatory, Karl-Schwarzschild-Str. 2, 85748 Garching bei München, Germany; svalenti@eso.org

⁴Dipartimento di Fisica, Universitá di Ferrara, via Paradiso 12, 44100 Ferrara, Italy

In the favourite scenario for SNeIa progenitors, called single-degenerate (SD), the companion is a star in a late stage of evolution donating mainly hydrogen and helium. A viable alternative is that the companion is also a degenerate star (DD scenario), from which tidal forces strip CO-rich material (Hillebrandt & Niemeyer 2000). It is a major concern for the use of SNeIa as cosmological probes that we do not yet have direct evidence of the nature of their progenitor systems.

The recent observations of SN2002ic, an alleged type Ia SN showing the unambiguous signature of hydrogen lines in the spectrum, were claimed to mark a point in favour of the SD scenario (Hamuy et al. 2003). The unusual spectrum of this SN has been explained by the composition of the spectrum of a typical SNIa plus a contribution due to interaction of the outer ejecta with a dense CSM. The occurrence of interaction is also seen in the complex profile of the H α emission, a narrow component on top of a very broad base (Hamuy et al. 2003). With time, the contribution due to interaction becomes dominant, the underlying SNIa spectrum is washed out, and eventually, two months after the discovery, the spectrum of SN2002ic closely resembles those of the strongly interacting SNeIIn 1997cy (Germany et al. 2000; Turatto et al. 2000) and 1999E (Rigon et al. 2003).

The light curve of SN2002ic (Fig.1) appears consistent with this interpretation (Wood-Vasey, Wang & 2004; Wood-Vasey, Wang & Sokoloski 2006): after a peak brighter than that of the brightest, slowly declining SNeIa⁰ it begins the usual rapid decline which, however, is interrupted by a re-brightening one month after maximum. After that, the late time decline was much slower than typical for SNeIa. This luminosity evolution, showing a delay between the explosion and the onset of the strong ejecta-CSM interaction suggests the presence of a cavity in the CSM around the progenitor (Wood-Vasey, Wang & Aldering 2004; Wood-Vasey, Wang & Sokoloski 2006).

The detection of strong hydrogen lines in the spectrum of a thermonuclear SN has stimulated the speculations on the possible nature of the progenitor system. Among the proposed scenarios are the explosion of a WD in a binary system with a post-AGB companion (Hamuy et al. 2003), the explosion of a C/O core of a $25M_{\odot}$ star (SN1.5, Hamuy et al. 2003; Imshennik & Dunina-Barkovskaya 2005), the merger of a WD with the core of an AGB star (Livio & Riess 2003) and the explosion of a WD in a supersoft X-ray system (Han & Podsiadlowski 2006). In general, it is agreed that the discovery of hydrogen lines favours the SD scenario although the rareness of events like SN2002ic casts some doubts

⁰The rise to maximum of SN2002ic seems to take over 20d, which is a few days longer than in a typical SNIa (or even SNIb/c). Note, however, that the early magnitudes (square symbols in Fig.1) are highly uncertain.

that they are really representative of all SNeIa (Livio & Riess 2003). So far only one more SN, SN2005gj (Prieto et al. 2005), has been found to show many similarities with SN2002ic (Aldering et al. 2006). In that case however, the features which were claimed to identify SN2002ic as a type Ia were less evident and the first featureless SN2005gj spectrum is reminiscent of those arising from the hot photospheres of CC explosions.

2. Was SN2002ic really a type Ia SN?

Despite the deep implications of the observations of SN2002ic, very little debate has taken place on the robustness of the proposed interpretation. It is true that the main features in the SN2002ic spectrum are fairly well reproduced by the composition of SN1999ee spectrum, with its characteristic SiII and SII lines, and a (somehow arbitrary) continuum, but, at a closer look, there appear also some annoying discrepancies. In particular, the spectrum of SN2002ic obtained in proximity to the maximum light does not show the strong H & K CaII feature at ~ 3700Å typical of SNeIa (top panel of Fig. 3 of Hamuy et al. 2003). About one month later (panel b) of Fig. 3 of Hamuy et al.) a major discrepancy is seen around 6500Å: the broad emission attributed to SiII and FeII in SNeIa is much stronger than in the spectrum of SN2002ic, where, for a direct comparison, one should also subtract the H α contribution.

Starting from these inconsistencies, we have explored if other interpretations are viable.

The main argument for the classification of SN2002ic as type Ia is the presence of the putative Si feature at 6150Å. Yet other SN types, in particular SNeIc, usually associated to the collapse of bare CO cores, show a similar feature although the ion identification may be different (H_{α} , Branch et al. 2006). A recent, intriguing example was that of SN2004aw (Taubenberger et al. 2006) which indeed on the basis of a single spectrum was initially (mis-)classified as slow decliner SNIa, similar to SN1991T (Benetti et al. 2004). The error was corrected after considering the spectral evolution (Filippenko et al. 2004), and eventually the nebular spectrum, dominated by O and Ca emissions, definitely solved the ambiguity. However, it remains that the spectra of some SNeIc at early phases can easily be confused with those of slow decliner SNeIa.

Contrary to SNeIa, SNeIc show a wide range in their peak luminosities and intrinsic colors, and the reddening is hard to estimate. In the case of SN2004aw, Taubenberger et al. (2006) adopted a color excess E(B-V)=0.37 based on a conservative relation between reddening and the equivalent width (EW) of the interstellar NaID lines. The adoption of a steeper relation (Turatto, Benetti & Cappellaro 2003) allows for a value as high as $E(B-V)\simeq 0.85$,

which has also the benefit of a better match of the color curves of SN2004aw with those of other objects of the same type. Therefore, in the following, spectra and magnitudes of SN2004aw have been corrected using this latter value. With this choice the absolute magnitude at maximum of SN2004aw is even brighter than that of the hypernova SN1998bw. We stress that the conclusion of our paper would not change significantly if we had adopted a different value for the reddening.

As an objective test we have applied the automatic classification software developed by our group (Harutyunyan et al. 2005) to the spectra of SN2002ic. The spectra of SN2002ic have been compared to those present in the whole Asiago-Padova Supernova archive, which contains about 2700 spectra of about 380 SNe of all types. The best match is found with the spectra of SN2004aw, followed by those of SN1997br, a slow declining SNIa similar to SN1991T.

Fig. 2 shows the comparison at maximum light. In the top panel SN2002ic is compared with SNeIc, SN2004aw and SN1994I. The match with SN2002aw is good concerning both overall appearance and flux intensity. The SiII line (or H α) is in place as well as the two absorptions in correspondence to the SII lines although they are much shallower in SN2004aw than in SN2002ic. SN1994I, instead, is definitely redder and shows more developed bands not entirely matching those of SN2002ic. This not surprising considering the broad range of properties of SNeIc.

The comparison of SN2002ic with SNeIa is also very interesting (Fig. 2 bottom panel). SN1997br, whose spectrum is dominated by FeII and FeIII lines, produces a generally good match: the SII lines at ~ 5500 Å and the H & K CaII absorption are weaker than in normal SNIa. Instead, the match with the spectra of the typical SN1994D is definitely not as good.

SN2004aw spectrum is certainly a better match below ~ 4500Å, while SN1997br better reproduces the featureless continuum above ~ 7000Å. The fact that both objects produce satisfactory fits to the spectrum of SN2002ic is not surprising in the light of the misclassification of SN2004aw mentioned above.

The comparison of the spectra taken one month later, shown in Fig. 3, is more convincing. The SED of SN2004aw well matches the spectrum of SN2002ic with no need of any continuum. Some differences can be seen in the intensity of the CaII line at ~ 4000Å and in the NaID line at ~ 5700Å, both stronger in SN2004aw than in SN2002ic, but the coincidence of strength and position of all other features is good. We note, in particular, that the broad asymmetric emission at the base of the narrow H α of SN2002ic is present also in 2004aw and that a weak, narrow H α emission seems to remain in some SN2004aw spectra. At this phase the spectrum of SN1994I shows a huge NaID-HeI5876Å feature seen neither in SN2004aw

nor in SN2002ic. SNe 1997br and 1994D are quite similar to each other, as usually do SNIa when deeper layers are exposed (bottom panel of Fig. 3) and, both make a reasonable fit to SN2002ic. However, the centre wavelengths of the broad emission at ~ 6500Å (SiII, FeII) is bluer by ~ 50 Å in the SNIa. Moreover, as already mentioned, the intensity of their 6500 Å emission is much stronger compared to that of SN2002ic. In general, to have a better match at this phase, the SNIa spectra have to be "diluted" by a continuum possibly arising from the interaction between the ejecta and the CSM as suggested in Hamuy et al. (2003).

We may note that the comparison of the light curves shown in Fig. 1 is inconclusive for the identification of the nature of SN2002ic. In fact the absolute V light curves of the type Ia SN1997br and type Ic SN2004aw are almost identical until almost two months from explosion. The light curve of SN2002ic also has a similar shape, at least until 20 days after maximum, but appears 0.5 mag brighter.

3. The ejecta-CSM interaction in SN2002ic

The re-brightening of SN2002ic, occurring at about one month after maximum and attributed to the onset of a strong ejecta-CSM interaction (Hamuy et al. 2003), averts the light curve from the normal decline of SNeIa and Ic (Fig.1). Indeed, the spectrum of SN2002ic of Jan.9, 2003, is dominated by a strong H α emission with broad wings and a blue continuum, and resembles that of a strongly interacting SNIIn.

Although at this point it becomes difficult to disentangle the intrinsic features of the SN from those of the CSM interaction, a comparative analysis of the late time spectra continues to support the idea that SN2002ic was a CC SN of type Ic. In Fig. 4 the spectrum of SN2002ic obtained 10 months after the explosion is compared with spectra of the strongly interacting SN1999E, the type Ic hypernova SN1998bw, SN2004aw and the type Ia SN1991T. Also for this spectrum we have run the automatic classification software. Once the H α emission is masked, the best match is with SN1998bw (SNe 1997cy and 1999E spectra excluded). While Ca lines are common to all SN types, we believe that the presence of Mg and O emissions, although not as strong as in normal CC SNe (probably because of the different physical conditions, higher density, due to interaction) are an indication that considerable amounts of intermediate mass elements are present in the shocked ejecta and CSM of SN2002ic, thus supporting the massive progenitor scenario. We have to remind that, on the other hand, Chugai et al. (2006) have modelled the late spectrum of SN2002ic with a mixture of iron group elements plus Ca, reproducing the quasi-continuum and the CaII features with the noticeable exception of the MgI at 4600Å. Note that the oxygen expansion velocity deduced from the [OI] $\lambda\lambda 6300, 6364$ emissions in SNe 2004aw and 1998bw (~ 7200 km s⁻¹) is comparable to that of SN2002ic (Deng et al. 2004). Spectropolarimetry of this latter SN has shown that the hydrogen line emitting region is asymmetric (Wang et al. 2004), which may be due to asymmetries either of the explosion or of the CSM, similarly to SN1999E, for which the asymmetric collapse of a CO core was proposed (Filippenko 2000).

4. Discussion

Although the SNIa scenario proposed by Hamuy et al. (2003) cannot be ruled out by our analysis, we do believe that there are evidences in favour of the association of SN2002ic to a type Ic SN surrounded by a structured H-rich CSM, possibly asymmetric.

At early epochs SN2002ic interacts only weakly with the fast wind of the progenitor star, as observed also for other SNeIb/c in radio and X-rays (Filippenko 2000). After one month the interaction reinforces, likely because the ejecta reach a circumstellar shell of higher density. From that moment on, the light curve of SN2002ic (Wood-Vasey, Wang & Aldering 2004) closely resembles that of SN1997cy, for the which modelling requires a few solar masses of H-rich material (Turatto et al. 2000) in the CSM. The dense CSM is likely the relic of a powerful stellar wind which was active until shortly before the explosion. It has recently been realized that the He cores of massive, rapidly rotating stars can considerably increase in mass. In such cases violent explosions can take place at the ignition of oxygen burning, leading to the ejection of some solar masses of surface material (probably He-rich) months or years before the SN explosion (Woosley & Bloom 2006). Observational evidences that some massive stars undergo violent mass-loss episodes soon before explosion are also available (Benetti et al. 1999).

Alternatively, if the progenitor was in a binary system, the dense CSM might originate from the companion. Indeed, in the solar neighbourhood a large fraction of WR stars, which are among the best candidates for SNIc progenitors, are in binary systems with hot companions (Moffat et al. 1986). Therefore, contrary to the low-mass, evolved-progenitor scenario, in the case of a young, massive progenitor the presence of a dense CSM is certainly not unexpected.

Our interpretation of SN2002ic with a CC SN would remove this event from the list of arguments concerning the true nature of SNIa progenitors, for which direct information would remain absent.

On the other side, the metamorphosis of SN2002ic would establish a link between energetic SNeIc (SN2004aw) and highly interacting type IIn (SNe 1997cy, 1999E), which, in turn, would allow a new look to the proposed association of the latter SNe with two BATSE GRBs (Germany et al. 2000; Turatto et al. 2000; Rigon et al. 2003). Indeed, although there is no information on a possible GRB associated to SN2004aw, the association of some long GRBs with energetic SNIc is now firmly established (Woosley & Bloom 2006). In this view, the remarkable similarity of the Jan.9 spectrum of SN2002ic with the first available spectrum of SN1997cy suggests that the two spectra have been obtained at a similar phase and is fully consistent with the epoch of explosion for SN1997cy inferred from its proposed association with the GRB970514. In the same respect, also the spectral analogies found at late times with SN1998bw (Fig.4) are interesting.

Little credit was given to the association of some SNeIIn with GRBs (Woosley & Bloom 2006), mainly based on the theoretical argument that a large H envelope was expected to quench the relativistic jet which is supposed to originate the GRB. The presence of a cavity around the exploding star, as seen from the observations of SN2002ic, may leave room for the jet to extend before it shocks into the CSM. SN2001ke, associated to GRB011121, well fits in this scenario. Indeed, Garnavich et al. (2003) found that the SED of this event about one month after the burst is similar to that of the highly interacting SNIIn 1998S. Moreover the overall appearance of the SN2001ke spectrum is also reminiscent of those of SNe 2002ic and 2004aw taken at similar phases.

If these were common events, there should be a number of cases where the GRB optical afterglow would remain bright for a longer time than usually observed. Because this is not the case, we do not expect that strongly interacting type IIn SNe are associated to a major fraction of long GRBs.

We are indebted to M. Hamuy and L. Wang for providing the data of SN2002ic. S.B. also acknowledge K. Nomoto for helpful discussions. This work was supported by grants n. 2004029938 of the Italian MIUR and HPRN-CT-2002-00303 of EU-RTN. This work is partially based on observations collected at the ESO, Chile (ESO Programme 59.D-0332)

REFERENCES

Aldering, G. et al., 2006, ApJ, submitted (astro-ph/0606499)

Altavilla, G., et al. 2004, MNRAS, 349, 1344

Benetti, S., Turatto, M., Cappellaro, E., Danziger I.J., Mazzali P.A. 1999, MNRAS, 305, 811

Benetti S. et al., 2004, IAU Circ., No. 8312

- Branch, D., Jeffery, D. J., Young, T. R., Baron, E., 2006, PASP, 118, 791
- Chugai, N.N., Chevalier, R.A., Lundqvist, P., 2004, MNRAS, 355, 627
- Deng, J. et al., 2004, ApJ, 605, L37
- Filippenko, 2000, in Cosmic Explosions: Tenth Astrophysics Conference, AIP Conf. Proc., eds. S. S. Holt and W. W. Zhang, American Institute of Physics, p. 123
- Filippenko, A. V., Desroches, L., Ganeshalingam, M., Chornock, R., & Serduke, F. J. D. 2004, IAU Circ., 8331, 2
- Garnavich, P.M. et al., 2003, ApJ, 582, 924
- Germany, L. M., Reiss, D. J., Sadler, E. M., Schmidt, B. P., Stubbs, C. W., 2000, ApJ, 533, 320
- Hanuy, M., et al., 2003, Nature, 424, 651
- Han, Z., Podsiadlowski, P., 2006, MNRAS, 368, 1095
- Harutyunyan, A., Benetti, S., Cappellaro, E., Turatto, M., 2005, in 1604-2004: Supernovae as Cosmological Lighthouses, eds. M. Turatto, S. Benetti, L. Zampieri, and W. Shea, ASP, p.258
- Hillebrandt, W., & Niemeyer, J.C., 2000, ARA&A, 38, 191-230
- Imshennik, V. S., Dunina-Barkovskaya, N. V., 2005, Astronomy Letters, 31, 528
- Li, W. D., et al. 1999, AJ, 117, 2709
- Livio, M., Riess, A. G., 2003, ApJ, 594, L93
- Moffat, A. F. J., Paquin, G., Lamontagne, R., Vogt, N., Barrera, L. H., 1986, AJ, 91, 1386
- Patat, F., Benetti, S., Cappellaro, E., Danziger, I. J., della Valle, M., Mazzali, P. A., & Turatto, M. 1996, MNRAS, 278, 111
- Patat, F. et al., 2001, ApJ, 555, 900
- Phillips, M.M. et al., 1999, AJ, 118, 1766
- Prieto, J. et al., 2005, IAU Circ., 8633, 1
- Rigon, L. et al., 2003, MNRAS, 340, 191

- Taubenberger S. et al., 2006, MNRAS, 371, 1459
- Turatto, M. et al., 1996, MNRAS, 283, 1
- Turatto et al., 2000, ApJ, 534, L57
- Turatto, M., Benetti, S., Cappellaro, E., 2003, in From Twilight to Highlight: The Physics of Supernovae, eds. W. Hillebrandt and B. Leibundgut, Springer-Verlag, p. 200
- Turatto, M., 2003, in Supernovae and Gamma-Ray Bursters, Lecture Notes in Physics 598, ed. K. Weiler, Springer p.21
- Wang, L., Baade, D., Höflich, P., Wheeler, J. C., Kawabata, K., Nomoto, K., 2004, ApJ, 604, L53
- Wood-Vasey, W.M., Wang, L., Aldering, G., 2004, ApJ, 616, 339
- Wood-Vasey, W. M., Sokoloski, J. L., 2006, ApJ, 45, L53
- Woosley, S. E., Bloom, J.S., 2006, ARA&A, in press

This preprint was prepared with the AAS IAT_EX macros v5.2.

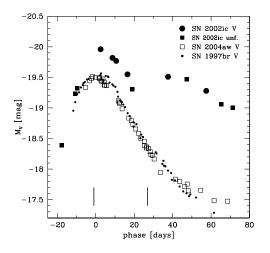


Fig. 1.— Comparison of the V absolute light curves of SNe 2002ic (Hamuy et al. 2003; Wood-Vasey, Wang & Aldering 2004), 2004aw (Taubenberger et al. 2006) and 1997br (Li et al. 1999; Altavilla et al. 2004). The SN2002ic points have been K-corrected. Reddening and distance adopted for the three SNe are reported in the caption of Fig.2. The epochs of the two SN2002ic spectra shown in Figures 2 and 3 are marked with vertical lines.

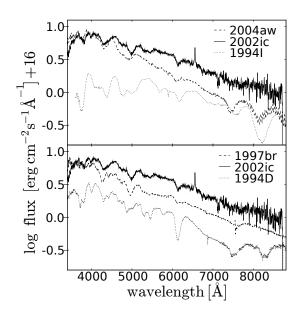


Fig. 2.— Comparison of maximum-light spectra of SN2002ic with those of the type Ic SNe 2004aw and 1994I (from Asiago-Padova supernova and McDonald archives) (top panel) and the type Ia SNe 1997br (from Asiago-Padova archive) and 1994D (from Patat et al. 1996) (bottom panel). The spectra of SNe 2002ic, 2004aw and 1997br are in the parent galaxy rest frame, reddening-corrected and scaled in flux to the distance of SN2002ic assuming the following values: SN2002ic (2002/11/29): $v_{hel} = 19800 \text{ km s}^{-1}$, E(B-V)=0.073, $\mu = 37.33$; SN2004aw (2004/03/24): $v_{hel} = 4900 \text{ km s}^{-1}$, E(B-V)=0.85, $\mu = 34.17$; SN1997br (1997/04/16): $v_{hel} = 2069 \text{ km s}^{-1}$, E(B-V)=0.35, $\mu = 32.25$. The spectra of SN1994I and SN1994D, corrected as above, are displayed as prototypes of the two classes (SN1994D (1994/03/19): $v_{hel} = 450 \text{ km s}^{-1}$, E(B-V)=0.00; SN1994I (1994/04/09): $v_{hel} = 461 \text{ km s}^{-1}$, E(B-V)=0.30).

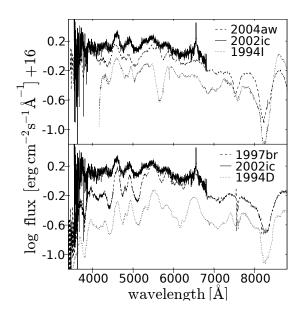


Fig. 3.— Comparison of the 1-month spectrum of SN2002ic (2002/12/27) with those of the type Ic SNe 2004aw (2004/04/20) and 1994I (1994/05/03) (top panel), and the type Ia SNe 1997br (1997/05/13) and 1994D (1994/04/14) (bottom panel). See Fig. 2 for additional information.

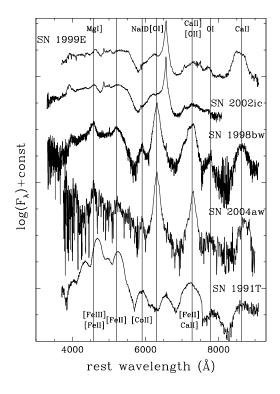


Fig. 4.— Comparison of late time nebular spectrum of SN2002ic ($\phi = +241d$; Wang et al. 2004) with those of SN1999E ($\phi = +237d$; Rigon et al. 2003) (IIn), SN1998bw ($\phi = +200d$; Patat et al. 2001) (Ic peculiar), SN2004aw ($\phi = +236d$; Taubenberger et al. 2006) (Ic) and SN1991T ($\phi = +283d$; Turatto et al. 1996) (slow decliner Ia). The spectra of the SNe 1999E, 1998bw and 1991T have been reported to the parent-galaxy rest frame and reddening corrected as follows: SN1999E: $v_{hel}=7800 \text{ km s}^{-1}$, E(B-V)=0.27; SN1998bw: $v_{hel}=2550 \text{ km s}^{-1}$, E(B-V)=0.06; SN1991T: $v_{hel}=1736 \text{ km s}^{-1}$, E(B-V)=0.14 (Phillips et al. 1999). For others see caption of Fig.2. The most significant features of SNeIc are indicated by vertical lines and labelled on top of the figure. Bottom labels indicate the position of the most important nebular SNIa features.