K.P.Levenfish and P.Haensel

Nucleon superfluidity versus thermal states of isolated and transiently accreting neutron stars

Received: / Accepted:

Abstract The properties of superdense matter in neutron star (NS) cores control NS thermal states by affecting the efficiency of neutrino emission from NS interiors. To probe these properties we confront the theory of thermal evolution of NSs with observations of their thermal radiation. Our observational basis includes cooling isolated NSs (INSs) and NSs in guiescent states of soft X-ray transients (SXTs). We find that the data on SXTs support the conclusions obtained from the analysis of INSs: strong proton superfluidity with $T_{cp}^{\rm max} \gtrsim 10^9 {\rm K}$ should be present, while mild neutron superfluidity with $T_{cn}^{\max} \approx 2 \times (10^8 - 10^9)$ K is ruled out in the outer NS core. Here T_{cn}^{\max} and T_{cp}^{\max} are the maximum values of the density dependent critical temperatures of neutrons and protons. The data on SXTs suggest also that: (i) cooling of massive NSs is enhanced by neutrino emission more powerful than the emission due to Cooper pairing of neutrons; (ii) mild neutron superfluidity, if available, might be present only in inner cores of massive NSs. In the latter case SXTs would exhibit dichotomy, i.e. very similar SXTs may evolve to very different thermal states.

Keywords Neutron stars · Nucleon superfluidity

PACS 97.60.Jd · 26.60+c

1 Introduction

Neutron stars are very compact; their cores contain matter with density ρ a few times larger than the standard

K.P.Leven fish

P.Haensel

nuclear matter density $\rho_0 = 2.8 \times 10^{14}$ g cm⁻³. Many properties of this matter cannot be calculated precisely or studied in laboratory experiments. However, these properties can be constrained by comparing neutron star theory with observations; see e.g., Yakovlev & Pethick (2004) and Page et al. (2006), for recent reviews.

In this paper, we describe current contraints on composition and superfluidity of neutron star cores, which can be obtained by comparing calculated thermal states of neutron stars with observations of thermal radiation from middle-aged INSs and NSs in SXTs in quiescent states. INSs are thought to cool gradually from initial hot states via neutrino emission from NS interiors (at age $\leq 10^5$ years) and via surface photon emission (at the elder age; the so called neutrino and photon cooling stages, respectively). NSs in SXTs will be assumed to support their warm states owing to deep crustal heating (pycnonuclear reactions) in accreted matter (see Brown et al. 1998). Their thermal energy is partly emitted by neutrinos and partly by the surface radiation. In both cases, thermal states of NSs are very sensitive to composition and superfluidty of matter in their cores. Although INSs and SXTs are different objects, their observations allow one to test the same physics of superdense matter (Yakovlev et al. 2003; 2004).

Composition and *superfluidity of baryons* in NS cores are main regulators of NS thermal states. These properties are thought to be the same for a given density in all NS cores. The composition determines dominant processes of neutrino cooling in NSs. Superfluidity, if it appears, reduces rates of neutrino processes at work, but opens an additional neutrino mechanism associated with Cooper pairing of baryons. Superfluidity affects also the NS heat capacity. Other regulators of NSs thermal states (composition of NS heat-blanketing envelopes, strength and geometry of NS magnetic field, etc.) are also important but, taken alone, do not allow one to reconcile theory of NS thermal state with observations (see, e.g., Yakovlev & Pethick 2004). Moreover, they may vary from one star to another. We will neglect them, for claritv.

This work is supported by Polish MEiN (grant no. 1P03D-008-27), by Russian Foundation for Basic Research (grants 05-02-16245, 05-02-22003), by the Russian Federal Agency for Science and Innovations (grant NSh 9879.2006.2), and by Russian Science Support Foundation.

Ioffe Physical Technical Institute, St.-Petersburg, Russia E-mail: ksen@astro.ioffe.ru

N.Copernicus Astronomical Center, Warsaw, Poland E-mail: haensel@camk.edu.pl

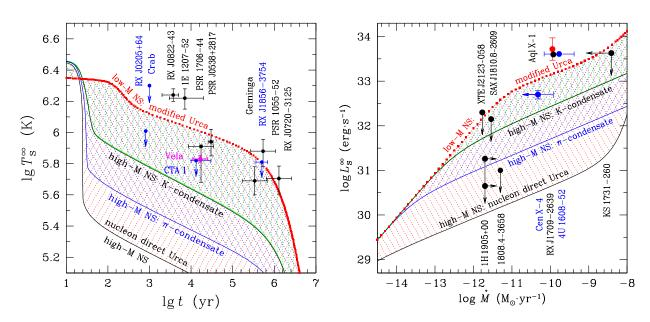


Fig. 1 Thermal states of nonsuperfluid NSs compared to observations. Left: effective surface temperatures of INSs, redshifted for a distant observer, versus their age. Right: redshifted photon luminosities of NSs in SXTs in quiescence versus time-averaged mass accretion rate. The dotted curves refer to the basic NS model (a non-superfluid low-mass NS which cools slowly through the modified Urca process). Three solid curves on each panel display scenarios with the enhanced neutrino cooling (maximum-mass NSs with inner cores containing – from top to bottom – kaon condensates, pion condensates, and nucleons with large proton fraction, sufficient to open direct Urca process). Hatched regions between the basic curve and any solid curve can be filled by curves of NSs with different masses, from ~ $1 M_{\odot}$ to the maximum one, for a corresponding NS composition.

2 Composition of NS cores

An NS core can be divided into the outer core ($\rho \leq a$ few ρ_0) and the inner one (higher ρ). The outer core consists mostly of neutrons, with a small (a few %) admixture of protons and leptons. Low-mass NSs have only the outer core. In the absence of nucleon superfluidity, they cool down via the modified Urca processes and weaker neutrino processes of nucleon-nucleon bremsstrahlung.

More massive NSs possess also the inner core whose composition is largely unknown. According to different hypotheses, the inner core may contain nucleons, hyperons, pion or kaon condensates, or quarks. Even if composed of nucleons and leptons, superdense matter can have a large fraction of protons. In each of these cases, neutrino emission processes of direct Urca type become allowed, much more powerful than the basic modified Urca processes. The most powerful is the nucleon (or hyperon) direct Urca process. Neutrino reactions with pions (kaons) are about two (four) orders of magnitude weaker.

In the presented figures we compare various theoretical predictions of thermal states of INSs and NSs in SXTs with observations. For INSs, we plot the redshifted effective surface temperature $T_{\rm S}^{\infty}$ versus NS age t. For SXTs, we show the redshifted surface luminosity $L_{\rm S}^{\infty}$ of NSs in quiescence versus time-averaged mass accretion rate \dot{M} . We assume that NSs in SXTs are in thermal steady-states, with the deep crustal heating (for a corresponding M) balanced by neutrino and photon emission; see Yakovlev et al. (2003) for details. The deep crustal heating is calculated using the model of Haensel & Zdunik (1990). In the majority of cases NS interiors are nearly isothermal owing to high thermal conductivity, with the main temperature gradients located in the heat-blanketing envelope near the NS surface. We omit technical details because of space restrictions. Observations of INSs are the same as in Kaminker et al. (2002). The SXTs Aql X-1, 4U 1608-52, SAX 1808.3-3658 and Cen X-4 are described in Yakovlev et al. (2003). The data on XTE J2123-058, KS 1731-260, RX J1709-2639, SAX 1810.8-2609 and 1H 1905+000 are taken from Tomsick et al. (2004), Cackett et al. (2006), Jonker et al. (2003, 2004 and 2006), respectively.

Fig. 1 shows thermal states of nonsuperfluid NSs with three different compositions in the inner core. In both panels, the upper (basic) dotted curve corresponds to low-mass NSs which possess no inner core and cool slowly via the modified Urca process from the outer core. The basic curve is almost independent of NS mass M as long as the inner core is absent. For higher M, we obtain noticeably colder NSs, cooling via enhanced neutrino emission from the inner core. Their surface temperature strongly depends on the composition in the inner core. The coldest is the maximum-mass NS (solid lines).

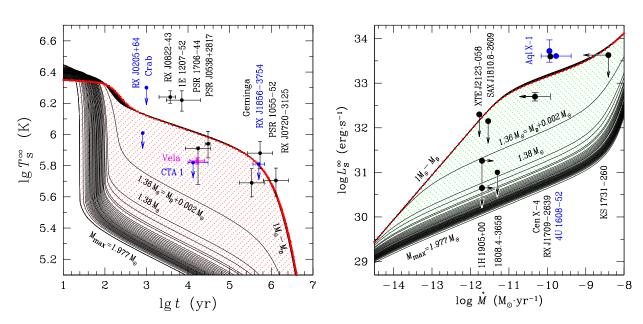


Fig. 2 Thermal states of nonsuperfluid INSs and SXTs with nucleon cores based on an EOS of Prakash et al. (1988). This EOS opens the nucleon direct Urca process at $\rho \ge \rho_{\rm D} = 2.8\rho_0$, i.e., in inner cores of NSs with $M \ge M_{\rm D} = 1.358 M_{\odot}$. The thick dotted basic curves are the same as in Fig. 1. From top to bottom, thin solid curves correspond to NSs with masses growing from $1 M_{\odot}$ to $M_{\rm max} = 1.977 M_{\odot}$, with a step of $0.02 M_{\odot}$. An upper dense bundle of curves in each panel contains low-mass stars with $M < M_{\rm D}$, while a less dense bottom bundle contains NSs with $M > 1.06 M_{\rm D}$.

The coldest INSs observed to date are consistent with all three neutrino emission scenarios (see Yakovlev et al. 2003, for details of the models). At present, the data on SXTs contain colder sources and seem to be more restrictive. From the upper limits on the thermal luminosity of SAX 1808.4-3658 (Campana et al. 2002) and 1H 1905+000 (Jonker et al. 2006), one can infer that a dominant process in superdense matter should be more powerful than direct-Urca-type processes with kaons or pions. However, these results should be taken with caution – some issues of theory and observations of SXTs still have to be clarified (Sect. 5).

In what follows we will limit ourselves to the simplest nucleon models of NS cores described, e.g., in Yakovlev & Pethick (2004). Results presented in Figs. 2–6 are obtained using our generally relativistic code of NS thermal evolution. We assume (for clarity of our study) the absence of light-element accreted envelopes on NS surfaces and neglect the effects of NS magnetic fields. NS models in Figs. 2–4 are based on a moderately stiff EOS proposed by Prakash et al. (1988). This EOS opens the nucleon direct Urca process at $\rho \geq 2.8\rho_0$, i.e., in the inner cores of massive NSs ith $M \geq M_D = 1.358 M_{\odot}$.

According to Fig. 2, models of non-superfluid NSs with enhanced emission in the inner cores cannot explain the data on INSs and SXTs. First, they are unable to interpret hottest sources. Second, a transition between widely spaced hot and cold NSs thermal states occurs within an unrealistically narrow NS mass range $\sim 0.01 M_{\odot}$. As we show below, including superfluidity relieves these shortcomings.

3 Superfluidity of nucleon matter

Microscopic theories of dense nucleon matter predict that below some critical temperature, neutrons and protons in NS cores are superfluid. However, the critical temperatures T_{cn} and T_{cp} as a function of density are very uncertain; see, e.g., Lombardo & Schulze (2001). Therefore, at present, it seems reasonable to rely on a few general points of recent theories of nucleon superfluidity:

- proton pairing occurs in the ${}^{1}S_{0}$ state and persists from $\sim 0.5\rho_{0}$ up to a few ρ_{0} ;
- critical temperature for protons, $T_{cp}(\rho)$, may be rather high, with the maximum $\gtrsim 10^9$ K somewhere between ρ_0 and $2\rho_0$;
- neutrons form pairs in a ${}^{3}P_{2}$ state; this pairing is, typically, weaker and persists to higher densities than the proton one;
- critical temperature for neutrons, $T_{cn}(\rho)$, has maximum somewhere between ρ_0 and few ρ_0 ; as a rule, this maximum is shifted toward higher ρ relatively to the maximum of $T_{cp}(\rho)$.

These features of $T_{cp}(\rho)$ and $T_{cn}(\rho)$ can be simulated with phenomenological models. We adopt the models shown in Fig. 7.

Strong proton superfluidity. According to several authors (see Kaminker et al. 2002 for references) a nucleon NS model with the open direct Urca in the inner core and strong proton pairing in the outer core can explain

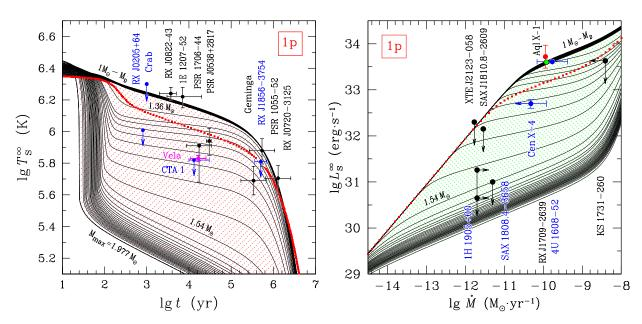


Fig. 3 Same as in Fig. 2 but for strong proton superfluidity in the NS core (model "1p" in Fig. 7). In this case, $T_{cp}(\rho)$ has maximum $\approx 6.9 \times 10^9$ K at $\rho \sim 2 \rho_0$, remains $\gtrsim 5 \times 10^8$ K at $\rho \lesssim 3.2 \rho_0$, and dies out at $\rho \sim 3.3 \rho_0$. Accordingly, the entire cores of NSs with $M \lesssim 1.49 M_{\odot}$ are strongly superfluid, while the inner cores of NSs with $M \gtrsim 1.52 M_{\odot}$ have nonsuperfluid central kernels.

available observations of INSs. Here we show that this model can explain also the data on SXTs. Our results are displayed in Fig. 3.

 $T_{cp} \gtrsim 10^9$ K) allows us to interpret the hotter sources; we have checked that this is also true for SXTs.

The effect of strong proton superfluidity is twofold. First, this superfluidity suppresses neutrino emission from NSs, making them hotter at a given age or mass accretion rate. This brings thermal states of slowly cooling low-mass NSs into the agreement with observations of hotter sources. In massive NSs with enhanced cooling, strong proton superfluidity may spread out the opening of the direct Urca process over some density range. As a result, the enhanced cooling sets in gradually with the growth of NS mass (not as sharp at $M = M_D$, as in Fig. 2). This allows one to interpret the colder sources as massive NSs of different masses.

Strong proton superfluidity, with $T_{cp} \gtrsim 7 \times 10^9 \,\mathrm{K}$, appears in hot NSs with large neutrino luminosity, so that the neutrino emission due to Cooper pairing of protons is unimportant (Yakovlev et al. 2001). However, this superfluidity suppresses the powerful Urca processes. Now, low-mass NSs mainly cool via a much weaker neutronneutron bremsstrahlung (unaffected by proton pairing). It slows down the cooling and let the low-mass stars be hotter at a given t or M. In this way one can interpret observations of the hotter sources without invoking any reheating mechanism. As noted by Yakovlev et al. (2004), the presence of light elements (H, He) in the NS heat-blanketing envelope facilitates interpretation of the hotter INSs. Such an envelope is more heat transparent and let the NS look hotter for a given inner temperature. Moreover, in that case even a weaker superfluidity (with Thermal evolution of slowly cooling low-mass NSs is almost independent of the assumed EOS (Page & Applegate 1992), as well of the NSs mass. At a given age or mass accretion rate, all low-mass stars have nearly the same inner temperature. Consequently, the appearance of superfluidity affects all these stars in the same way; cf. Figs. 2 and 3 (and Fig. 4 below). This property holds as long as proton pairing is strong in the entire NS core.

The situation is different in more massive NSs. The impact of proton superfluidity on these stars depends also on how far proton pairing extends into the inner core and how steep is the slope of the $T_{cp}(\rho)$ profile in this superfluid region (Yakovlev & Haensel 2003). In Figs. 3 and 4 the inner core of NS models with $M_{\rm D} \leq$ $M \leq M_{max}$ may occupy densities from $2.8\rho_0$ to $9.2\rho_0$ being superfluid at ~ $(2.8-3.3)\rho_0$ and normal at higher ρ . Accordingly, in medium-mass NSs with $M \sim (1.36 (1.52) M_{\odot}$ the inner core is entirely superfluid. Superfluid. idity is mild near the outer core boundary, and weakens rapidly toward the core center. The more massive the star, the weaker proton superfluidity in its central part and the less it suppresses the direct Urca process, thus letting the star cool down faster. In this way thermal states of medium-mass INSs become dependent of M(Kaminker et al. 2001).

In the innermost central kernels of most massive NSs $(M > 1.52 M_{\odot})$ proton superfluidity dies out, and the direct Urca process reaches its full power. This powerful fast cooling, even in a small part of the core, renders the

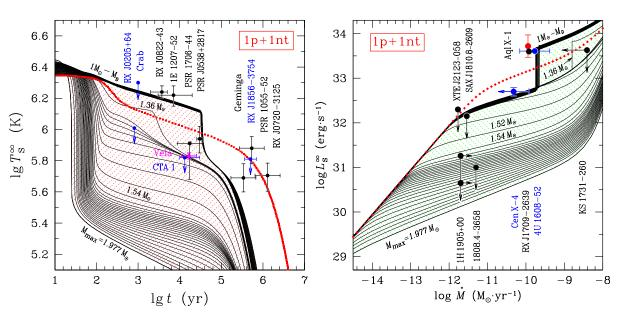


Fig. 4 Same as in Fig. 3 but with an addition of mild neutron superfluidity in the outer NS core (model "1nt" in Fig. 7). In this case, $T_{cn}(\rho)$ has maximum at $\rho \sim 2 \rho_0$ and dies out at $\sim 5.7 \rho_0$ (i.e., neutrons are nonsuperfluid in the central kernels of NSs with $M > 1.89 M_{\odot}$). The maximum of the $T_{cn}(\rho)$ curve is wide $-T_{cn}(\rho)$ remains within (2.0–3.3) × 10⁸ K at $\rho \sim (0.72-3.2)\rho_0$. This density range corresponds to central densities of low-mass NSs ($M < 1.358 M_{\odot}$) and moderately massive NSs (with $M \approx (1.36-1.48) M_{\odot}$).

superfluid NS as cold as the nonsuperfluid one; cf. Figs. 2 and 3.

fluidity makes the most massive NSs a bit hotter in the advanced stage of neutrino cooling era.

Mild neutron superfluidity in the outer NS core. Let us now add mild neutron superfluidity and assume first that this superfluidity is located in the outer core. We have adopted model "1nt" shown in Fig. 7. Cooling of INSs with superfluidities "1nt" and "1p" was studied by Kaminker et al. (2001) and was shown to be inconsistent with hotter sources. We have tested this statement against the data on SXTs with the same conclusion. Results are displayed in Fig. 4.

In cooling INSs the effect of mild neutron superfluidity is very spectacular. First, neutron pairing reduces the heat capacity of NSs, because the heat is stored mostly in neutrons. The reduction amounts to a factor of several in low-mass NSs. This makes low-mass NSs very cold after appearing of such pairing at $t \gtrsim 3 \times 10^4$ yr. The cooling is additionally accelerated by powerful neutrino emission, triggered by Cooper pairing of neutrons. In result, the low-mass NSs models become unable to interpret four old sources: Geminga, RX J1856–3754, PSR 1055–52 and RX J0720–3125.

In the most massive NSs with $M > 1.54 M_{\odot}$ the effect of neutron superfluidity is opposite. In these stars the mild pairing appears earlier, at $t \sim 10^2$ yr, when neutrino emission due to the direct Urca process is much stronger than the Cooper pairing neutrino emission (which is, therefore, insignificant). On the other hand, additional suppression of the direct Urca process by neutron super-

As for transiently accreting NSs in SXTs, their thermal states become independent of the NS heat capacity as soon as they reach the steady-state regime (Yakovlev et al. 2003; 2004b). Hence, a strong reduction of the heat capacity does not affect NS thermal states at the photon-dominated stage. That is why the slope of the dotted curve at $\dot{M} \lesssim 10^{-12} M_{\odot} \cdot \text{yr}^{-1}$, corresponding to this stage, remains unchanged. However, at the neutrino stage, neutrino emission due to Cooper pairing of neutrons makes low-mass SXTs much colder (which unables one to interpret such hot sources as Aql X-1 and RX 1709–2639). The same effect in lightest among the massive SXTs hampers the explanation of KS 1721–260. Similarly to high-mass INSs, high-mass SXTs become a bit hotter; neutron superfluidity, in its turn, slightly broadens the span of their allowed thermal states, stretched before by the proton pairing.

Mild neutron superfluidity in the inner NS core. The presence of mild neutron superfluidity in the outer NS core contradicts observations of INSs and SXTs, as it renders low-mass NSs too cold. However, mild pairing might occur in the inner core which is present only in massive NSs. Let us explore this case.

From Fig. 4 we see that neutrino emission due to Cooper pairing of neutrons may initiate a very fast cooling and, thus, may serve as a fast cooling agent (at least, for INSs).

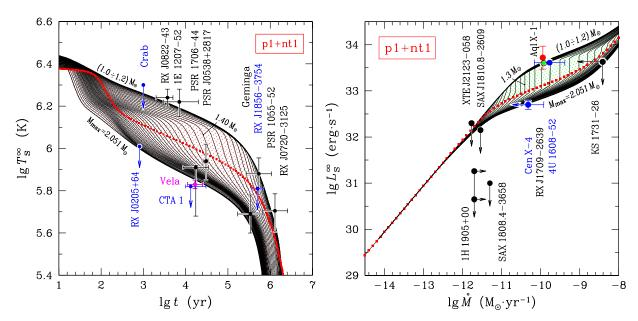


Fig. 5 Thermal states of superfluid NSs based on the EOS of Douchin & Haensel (2001) which prohibits the direct Urca process in NS cores. The figure illustrates the so called "minimal cooling scenario" in which Cooper pairing of neutrons operates as enhanced cooling agent. The scenario assumes strong proton pairing in the outer NS core and mild neutron pairing in the inner core (models "p1" and "nt1" in Fig. 7, respectively). In both panels the dotted basic curve refers to the same cooling scenario as in Fig. 1. From top to botton, thin solid curves show NSs models with masses growing from $1 M_{\odot}$ to $M_{max} = 2.051 M_{\odot}$, with a step of $0.02 M_{\odot}$. Pairing "p1" has a wide maximum at $\rho \sim 1.6\rho_0$ and dies out at $\sim 3.8 \rho_0$, i.e. in the central kernels of NSs with $M \gtrsim 1.49 M_{\odot}$. Strong pairing with $T_{cp} \approx (2.0-6.9) \times 10^9$ K persists up to $\rho \sim 3.2 \rho_0$ and extends over entire cores of NSs with $M \lesssim 1.27 M_{\odot}$. Neutron pairing of "nt1" is weak in the outer core, at $\rho \lesssim 3.1 \rho_0$ (i.e., in NSs with $M \lesssim 1.24 M_{\odot}$), has a sharp maximum of mild strength in the inner core, at $\rho \sim 4.7 \rho_0$, and dies out rapidly as ρ approaches $\sim 6.7 \rho_0$. Mild pairing with $T_{cn} \approx (2.0-6.0) \times 10^8$ K extends over the density interval $\sim (3.1-6.4)\rho_0$, which corresponds to the inner cores of NSs with $M \approx (1.22-1.95)M_{\odot}$ or to spherical layers around the nonsuperfluid central kernels of NSs with $M \approx (1.97-2.05)M_{\odot}$.

In INSs, such a possibility was studied by Page et al. (2004) and Gusakov et al. (2004). In particular, the latter authors consider nucleon NS models based on the EOS of Douchin & Haensel (2001) which prohibits the direct Urca process. Their cooling scenario is based on strong proton pairing in the outer NS core and mild neutron pairing in the inner core (phenomenological models "p1" and "nt1", respectively; see Fig. 7). The model "nt1" has a specific dependence $T_{cn}(\rho)$ which keeps neutron pairing weak in the outer core. Let us remind that weak superfluidity, with $T_{cn} \leq 2 \times 10^8$ K, does not appear in low-mass NSs in the neutrino cooling era: these NSs are too hot. Accordingly, in this era neutron pairing "nt1" affects only massive NSs.

Gusakov et al. (2004) compared such cooling scenario (called by Dany Page a "minimal cooling model", for its simplicity, and the minimal number of its ingredients) with observations of INSs, and found it marginally consistent with them. The scenario can explain those INSs whose thermal emission is detected with confidence, as illustrated in the left panel of Fig. 5. However, these authors noted that the model will fail if the two sources, RX J0205+64 and CTA 1 (expected to be thermally emitting INSs), turn out to be much colder than their presently established upper limits, or if very cold INSs are detected in future.

Since NSs in SXTs are expected to be rather massive, owing to accretion of matter from their companions, it is worth to test the "minimal cooling scenario" against the data on SXTs. That is done in the right panel of Fig. 5. One can see that the model successfully reproduces hotter SXTs, including the frequently bursting sources Aql X-1, RX 1709–2639 and 4U 1608– 52. However, the upper limits for at least two sources, 1H 1905+000 and SAX 1808.4–3658, definitely fall far below the predictions of the model.

The transient source 1H 1905+000 was recently observed with Chandra (Jonker et al. 2006); the upper limit for its quiescent thermal luminosity seems to be firm. On the contrary, the value of \dot{M} for this object is quite uncertain; some physical arguments allow one to believe it to be higher than $10^{-12} M_{\odot} \cdot \text{yr}^{-1}$. For the frequently bursting transient SAX 1808.4–3658 the mass accretion rate is known more accurately, while the upper limit of its quiescent thermal luminosity is less certain. It varies from ~ 6 × 10²⁹ erg·s⁻¹ in Campana et al. (2002) to ~ 4 × 10³¹ erg·s⁻¹ in estimations of P. Shtykovski (private communication; see details in Yakovlev et al. 2004 and Yakovlev & Pethick 2004). Nevertheless, both these

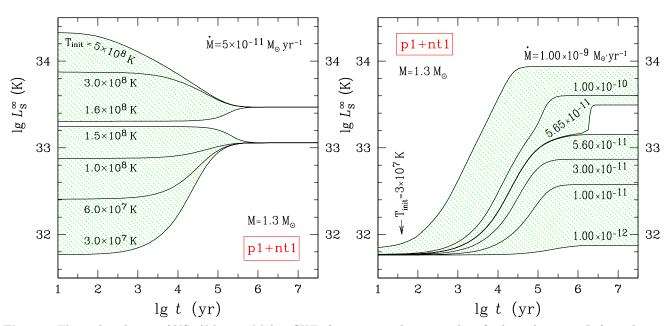


Fig. 6 Thermal evolution of NSs ($M = 1.3 M_{\odot}$) in SXTs from an initial state to their final steady states. Left: evolution, at a given mass accretion rate, for several initial values of the inner stellar temperature. Right: evolution from a given initial state for several values of the mean mass accretion rate.

upper limits are clearly much below the predictions of the minimal cooling model. In present paper we have adopted the same upper limit on bolometric luminosity of SAX 1808.4–3658 as in Yakovlev et al. (2003).

Thus, despite many theoretical and observational uncertainties, it seems that the "minimal cooling model" is ruled out by the data on SXTs. Therefore, the mechanism of the enhanced NS cooling should be more powerful than the process of Cooper pairing of neutrons.

Nevertheless, mild neutron superfluidity localized in the inner NS core is not prohibited. If it is available, together with proton superfluidity, the enhanced cooling should be of the direct Urca type. If, however, proton pairing does not extend to the inner core, neutron superfluidity remains the only regulator of cooling of massive NSs. This case was studied by Gusakov et al. (2005) in NS models with open direct Urca process. Because of the lack of space, we do not illustrate this case. We just note that this model easily fits hot and cold sources but scarcely explains quite a large span of intermediate sources, for example, Vela and Cen X-4.

4 Dichotomy of thermal evolution of SXTs?

As mild neutron superfluidity might exist in the inner NS core, let us outline its effect on thermal evolution of SXTs. In contrast to INSs, thermal states of NSs in SXTs depend not only on NS properties but also on the accretion rate.

As seen from Fig. 5 (right), heating curves for mediummass SXTs drop abruptly when the mass accretion rate becomes lower than some threshold value specific for an NS of a given mass. As we already know, this drop (the vertical segment of a curve) signals the onset of neutron superfluidity in the NS core when the deep crustal heating becomes insufficient to keep the core temperature above the maximal critical temperature of neutrons.

Let us remind that NSs are thermally inertial objects. A thermal state of the star as a whole may change noticeably on time scales of ~ 10^4 yr Colpi et al. (2001). We also recall that heating curves refer to steady-states which NSs reach in a few millions years after the onset of the accretion stage in SXTs. The abrupt drops of heating curves indicate that thermal evolution of SXTs exhibits *dichotomy*. This means that two NSs with the same mass may evolve to very different steady states if their mass accretion rates are slightly different. The right panel of Fig. 6 illustrates how a change of \dot{M} by one percent from some "threshold" value entails a change of the steady state thermal luminosity by a factor of ~ 1.5.

Moreover, a tiny mismatch of masses of two NSs, or a small difference of their inner temperatures before the onset of the accretion stage, may also induce similar dichotomy. The latter effect is illustrated in the left panel of Fig. 6. The former one can be seen in Fig. 5 (and Fig. 4): at some "threshold" \dot{M} , NSs with masses different by one percent ($\sim 0.02 M_{\odot}$) may show thermal luminosities which differ by factor of ~ 3 . One can also speculate that the dichotomy can be caused by a variable crust composition, which can change the efficiency of deep crustal heating at a given \dot{M} (see Haensel & Zdunik, 1990; 2003). Concluding, whatever causes the dichotomy, the presence of mild neutron superfluidity in the NS core may considerably complicate an interpretation of thermal emission from SXTs.

5 Discussion

We have shown that the data on quiescent thermal emission from SXTs require the presence of strong proton superfluidity and the absence of mild neutron superfluidity in the outer NS core (i.e., in low-mass NSs). The mechanism which controls fast neutrino cooling of massive NSs should be more powerful than that due to Cooper pairing of neutrons and, probably, than the direct-Urca-type processes with kaons and pions. We have noticed that the presence of mild neutron superfluidity in the inner NS core may cause the dichotomy of thermal evolution of SXTs.

Further studies are required to confirm or reject our inferences. The data on SXTs are very uncertain. Much work is needed to constrain these data and clarify the nature of variability of some SXTs in quiescence. There are still many challenges to respond to in order to build a realistic theory of deep crustal heating of SXTs. Note that current models of accreted crust and deep crustal heating are based on one particular cold liquid drop model of atomic nuclei and one model of pycnonuclear burning. The actual properties of highly neutron-rich nuclei surrounded by free neutrons in the inner NS crust, and the rate of pycnonuclear fusion of such nuclei (Coulomb barrier penetrability, astrophysical S-factors) are known with considerable uncertainty (see, e.g., Yakovlev et al. 2006). In this study we have neglected neutrino emission due to Cooper pairing of neutrons in the NS crust in order to show directly the effect of proton and neutron superfluidity in the NSs core on thermal states of SXTs.

Acknowledgements

We express our gratitude to D.G.Yakovlev for sharing with us his expertise, and for his help in the preparation of this paper. We thank A.D.Kaminker and M.E.Gusakov for providing us with the table of EOS without dUrca. KL is grateful the organizers of the conference "Isolated Neutron Stars: from the Interior to the Surface" for financial support.

References

- Brown E.F., Bildstein L., Rutledge R.E. ApJ, **504**, L95 (1998)
- Cackett É.M., Wijnands R., Linares M. et al. MNRAS, 369, 407 (2006)
- Campana S., Stella L., Gastadello F. et al. ApJ., 575, L15 (2002)
- Douchin F. & Haensel P. A&A, **380**, 151 (2001)
- Colpi M., Geppert U., Page D. et al. ApJ, 548, L175 (2001)
- Gusakov M.E., Kaminker A.D., Yakovlev D.G. et al. A&A, 423, 1063 (2004)
- Gusakov M.E., Kaminker A.D., Yakovlev D.G., Gnedin O.Y. MNRAS, 363, 555 (2005)
- Haensel P. & Zdunik J. L. A&A, 227, 117 (1990)

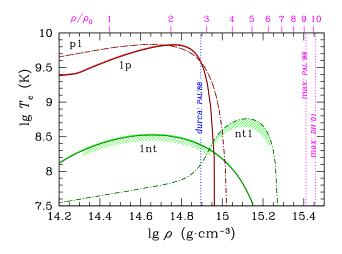


Fig. 7 Phenomenological models of neutron and proton superfluidities. Solid curves: models "1nt" and "1p" from Kaminker et al. (2001), used in the cooling scenarios with the direct Urca process in Figs. 3 and 4. Dot-dashed curves: models "nt1" and "p1" from Gusakov et al. (2004), adopted in the "minimal cooling" scenario in Fig. 5. Vertical dotted lines: the maximum-mass NS central densities for EOSs by Prakash et al. (1988) and by Douchin and Haensel (2001), used in the former and the latter scenarios, respectively, as well as the direct Urca threshold (for PAL'88).

Haensel P. & Zdunik J. L. A&A, 404, L33 (2003)

- Jonker P.G., Mendez M., Nelemans G. et al. MNRAS, 341, 823 (2003)
- Jonker P.G., Wijnands R. & van der Klis M. MNRAS, 349, 94 (2004)
- Jonker P.G., Bassa C.G., Nelemans G. et al. MNRAS, 368 1803 (2006)
- Kaminker A.D., Haensel P., Yakovlev D.G. A&A, **373**, L17 (2001)
- Kaminker A.D., Yakovlev D.G. & Gnedin O.Y. A&A, 383, 1076 (2002)
- Lombardo U. & Schulze H.-J. In: Physics of Neutron Stars Interiors, eds. Blaschke D.. Glendenning N.K., Sedrakian A., pp. 30–53. Berlin, Springer-Verlag, 2001
- Page D. & Applegate J.H. ApJ, **394**, L17 (1992)
- Page D., Lattimer J.M. & Prakash M. et al. ApJ Suppl., 155, 623 (2004)
- Page D., Geppert U. & Weber F., Nucl. Phys. A, **777**, 497 (2006)
- Prakash M., Ainsworth T.L. & Lattimer J.M. Phys. Rev. Lett., 61, 2518 (1998)
- Tomsick J.A., Gelino D.M., Halpern J.P. et al. ApJ, 610, 933 (2004)
- Yakovlev D.G., Kaminker A.D., Gnedin O.Y. & Haensel P. Phys. Rep., **354**, 1 (2001)
- Yakovlev D.G. & Haensel P. A&A, 407, 259 (2003)
- Yakovlev D.G., Pethick C.J. Ann. Rev. Astron. Astrophys., 42, 169 (2004)
- Yakovlev D.G., Levenfish K.P. & Haensel P. A&A, 407, 265 (2003)
- Yakovlev D.G., Levenfish K.P., Potekhin A.Y. et al. A&A, 417, 169 (2004)
- Yakovlev D.G., Weischer M. & Gasques L. MNRAS, 371, 1322 (2006)