Accretion to Stars with Non-dipole Magnetic Fields

M. Long,^{1*}, M.M. Romanova,¹[†], and R.V.E. Lovelace, ^{1,2}[‡]

² Department of Applied and Engineering Physics, Cornell University, Ithaca, NY 14853-6801, USA

1 August 2018

ABSTRACT

Disc accretion to a rotating star with a non-dipole magnetic field is investigated for the first time in full three-dimensional (3D) magnetohydrodynamic (MHD) simulations. We investigated the cases of (1) pure dipole, (2) pure quadrupole, and (3) dipole plus quadrupole fields. The quadrupole magnetic moment \mathbf{D} is taken to be parallel to the dipole magnetic moment μ , and both are inclined relative to the spin axis of the star Ω at an angle Θ . Simulations have shown that in each case the structure of the funnel streams and associated hot spots on the surface of the star have specific features connected with the magnetic field configuration. In the pure dipole case matter accretes in two funnel streams which form two arch-like spots near the magnetic poles. In the case of a pure quadrupole field, most of the matter flows through the quadrupole "belt" forming a ring-shaped hot region on the magnetic equator. In the case of a dipole plus quadrupole field, magnetic flux in the northern magnetic hemisphere is larger than that in the southern, and the quadrupole belt and the ring are displaced to the south. The stronger the quadrupole, the closer the ring is to the magnetic equator. At sufficiently large Θ , matter also flows to the south pole, forming a hot spot near the pole. The light curves have a variety of different features which makes it difficult to derive the magnetic field configuration from the light curves. There are specific features which are different in cases of dipole and quadrupole dominated magnetic field: (1) Angular momentum flow between the star and disc is more efficient in the case of the dipole field; (2) Hot spots are hotter and brighter in case of the dipole field because the matter accelerates over a longer distance compared with the flow in a quadrupole case.

Key words: accretion, accretion discs - magnetic fields - MHD - stars: magnetic fields.

INTRODUCTION 1

Many accreting stars have a strong magnetic field which disrupts the accretion disc and channels accreting matter to the star's surface. For such stars many spectral and photometric properties are determined by the magnetic field. Examples include young solar-type stars (Classical T Tauri stars, hereafter CTTS, e.g., Hartmann 1994), neutron stars in binary systems (X-ray pulsars and millisecond pulsars, e.g. Ghosh & Lamb 1978; Chakrabarty et al. 2003), white dwarfs in the binary systems (cataclysmic variables, e.g. Wickramasinghe et al. 1991; Warner 1995, 2000), and also brown dwarfs (e.g., Scholz & Ray 2006). The properties of such accretion will depend on the structure of the magnetic field of the star.

In early models it was assumed that the star's intrinsic magnetic field was a pure dipole (Ghosh & Lamb 1979a,b; Camenzind 1990; Königl 1991). Recently, 2D and full 3D MHD numerical simulations of magnetospheric accretion were performed which confirmed many predicted features and revealed many new details of accretion to a star with a dipole field (Romanova et al. 2002, 2003, 2004; Long et al. 2005; Kulkarni & Romanova 2005). Different aspects of the disc-magnetosphere interaction were also investigated numerically (Hayashi et al. 1996; Hirose et al. 1997; Miller, & Stone 1997; Goodson, Winglee & Böhm 1997, 1999; von Rekowski & Brandenburg 2004, 2006) and theoretically (e.g., Lovelace, Romanova & Bisnovatyi-Kogan 1995; Uzdensky, Königl & Litwin 2002; Matt & Pudritz 2004, 2005).

However, the actual configuration of the magnetic field of strongly magnetized stars may depart from the dipole one. For example, Safier (1998) presented a number of ar-

^{*} E-mail:Long@astro.cornell.edu

[†] romanova@astro.cornell.edu

[‡] RVL1@cornell.edu

guments pointing to a non-dipolar magnetic fields in some CTTSs. The Zeeman measurements of the magnetic field of a number of CTTSs based on the photospheric lines show that the magnetic field at the surface of CTTSs is strong (1-3 kGs) but not ordered, which means that close to the star the magnetic field is non-dipole (e.g., Johns-Krull et al. 1999; Johns-Krull, Valenti, & Koresko 1999; Johns-Krull & Gafford 2002; Smirnov et al. 2003).

The measurements of the magnetic fields of rapidly rotating low-mass stars with the Zeeman-Doppler imaging technique have shown that in a number of stars the magnetic field has a complicated multipolar topology close to the star (Donati & Cameron 1997; Donati et al. 1999; Jardine et al. 2002). If the multipolar component dominates in the discaccreting binary systems, then the matter flow to the star and the hot spots will be different from those in the case of a pure dipole field (e.g., Jardine et al. 2006).

The dipole magnetic field may of course dominate in some stars, and it will dominate at larger distances from stars with complex surface magnetic fields. There are observational signs that the dipole component possibly disrupts the disc. In many cases there is evidence that the dipole field dominates at all distances, giving periodic light curves in Xray binaries, intermediate polars, and some CTTSs. In addition, direct measurements of the magnetic field using polarization of some spectral lines shows evidence of the pure dipole field in a number of the CTTSs (Valenti & Johns-Krull 2004; Symington et al. 2005). An remarkable result was recently obtained by Donati et al. (2006) who recovered the magnetic field of the convective low- mass star v374Peg and obtained a pure dipole configuration. Thus the magnetic field configuration is likely to be different in stars with varying levels of importance of the dipole component. Bouvier et al. (2006) argued that there are many signs of magnetospheric accretion in CTTSs and that the field is probably dipolar at larger distances from the star, but may have a strong multipolar component close to the star.

Recently, the first theoretical and numerical research was done on accretion to a star with a non-dipole magnetic field. Jardine et al. (2006) investigated the possible paths of the accreting matter in the case of a multipolar field derived from observations. Donati et al. (2006) developed a simplified stationary model for such accretion. von Rekowski and Brandenburg (2006) performed axisymmetric simulations of the disc-magnetosphere interaction in case when magnetic field is generated by the dynamo processes both, in the star and in the disc. They obtained a time-variable magnetic field of the star with a complicated multipolar configuration which shows that the dynamo may be responsible for a complex magnetic field structure.

In this paper we show the first results of full 3D MHD simulations of accretion to a star with a non-dipole magnetic field frozen to the stellar surface. As a first step, we take a combination of the dipole and quadrupole fields with aligned axes and investigate properties of the funnel streams and hot spots at the surface of the star. More complicated structures of the field will be considered in future simulations. Analytical analysis of accretion to a non-rotating star with a pure quadrupole magnetic field was done by Lipunov (1978). Combination of dipole and multipole fields was discussed by Lovelace et al. (2005). However, no numerical simulations of such accretion have been performed so far. In $\S2$ we describe our numerical model and the magnetic field configurations used in the simulations. We describe our simulation results in $\S3$, $\S4$ and study the dependence on different parameters in $\S5$ and give a summary of our work in $\S6$.

2 NUMERICAL MODEL AND INITIAL MAGNETIC FIELDS

The numerical model used in this paper has been described in a number of previous papers (e.g. Koldoba et al. 2002; Romanova et al. 2002, 2004; Ustyugova et al. 2006). We describe briefly the main aspects of the numerical model in the Appendix. In this section, we describe the initial conditions, boundary conditions, and new configurations of the dipole plus quadrupole field used in this paper.

2.1 Initial Conditions

The region considered consists of the star located in the center of coordinate system, a dense disc located in the equatorial plane and a low-density corona which occupies the rest of the simulation region. Initially, the disc and corona are in *rotational* hydrodynamic equilibrium. That is, the sum of the gravitational, centrifugal, and pressure gradient forces is zero at each point of the simulation region. The initial magnetic field is a combination of dipole and a quadrupole field components which are force-free at t = 0. The initial rotational velocity in the disc is close to Keplerian (i.e., the small pressure component is taken into account). The corona at different cylindrical radii r rotates with angular velocities corresponding to Keplerian velocity of the disc at this distance r. This initial rotation is assumed so as to avoid a strong initial discontinuity of the magnetic field at the boundary between the disc and corona. The initial rotation of the disc with a non-rotating corona leads to a strong magnetic forces at the disc-magnetosphere boundary and to a strong initial torque of the disc. The distribution of density and pressure in the disc and corona and the complete description of these initial conditions is given in Romanova et al. (2002) and Ustyugova et al. (2006).

The initial accretion disc extends inward to an inner radius r_d and has a temperature T_d which is much less than the corona temperature $T_d = 0.01T_c$. The density of the disc is 100 times the density of the corona, $\rho_c = 0.01\rho_d$. The values T_c, T_d, ρ_c, ρ_d are determined at the boundary between the disc and corona near the inner radius of the disc.

After the beginning of the rotation, the magnetic field lines start to twist and the exact force-balance is disturbed because the magnetic forces begin to act. However, these forces are not strong enough to disturb the disc significantly. The accretion rate increases only slightly as a result of the magnetic braking associated with this initial twist. These initial conditions allow an investigation of accretion to a star with a dipole magnetic field for conditions where the disc matter accretes inward very slowly on the viscous timescale. The α - viscosity incorporated in our code permits the regulation of the accretion rate. Earlier, we used these initial conditions to investigate magnetospheric flow in case of a pure dipole intrinsic field (Romanova et al. 2002, 2004).

2.2 Boundary Conditions

At the inner boundary $(R = R_*)$, "free" boundary conditions are applied for the density, pressure, entropy, velocity and ϕ -component of the magnetic field, $\partial \rho / \partial R =$ $0, \ \partial p / \partial R = 0, \ \partial S / \partial R = 0, \ \partial (\mathbf{v} - \mathbf{\Omega} \times \mathbf{R})_R / \partial R = 0, \ \partial (RB_{\phi}) / \partial R = 0$. The magnetic field is frozen to the surface of the star, so that the magnetic flux $\Psi(R, \theta)$, at the inner boundary is derived from the frozen-in condition $\partial \Psi / \partial t + \mathbf{v}_p \cdot \nabla \Psi = 0$. The poloidal components B_R and B_{θ} are derived from the magnetic flux function $\Psi(R, \theta)$.

At the outer boundary, free boundary conditions are taken for all variables. Matter does not inflow through the outer boundary. The investigated numerical region is large, $\sim 45R_*$, so that the initial reservoir of matter in the disc is large and sufficient for the performed simulations. Matter flows slowly inward from external regions of the disc. During the simulation times studied here only a very small fraction of the total disc matter accretes to the star. Test simulations were done where matter was allowed to accrete inward from an external boundary did not change the result.

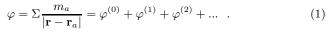
2.3 Reference Units

Dimensionless reference values are used in our simulations, which allows our models to apply to a range of different systems. We let R_0 denote a reference distance scale, which is equal to $R_*/0.35$, where R_* is the radius of the star. The subscript "0" denotes reference values. We take the reference values for the velocity, angular speed and timescale to be $v_0 = (GM/R_0)^{1/2}$, $\Omega_0 = v_0/R_0$ and $P_0 = 2\pi R_0/v_0$ respectively. The reference magnetic field $B_0 = B_* (R_*/R_0)^3$, where B_* is magnetic field at the surface of the star. The reference dipole magnetic moment $\mu_0 = B_0 R_0^3$, and the reference quadrupole moment $D_0 = B_0 R_0^4$. The reference density, pressure and mass accretion rate are $\rho_0 = B_0^2/v_0^2$, $p_0 = \rho_0 v_0^2$ and $\dot{M}_0 = \rho_0 v_0 R_0^2$ respectively. The dimensionless variables are $\widetilde{R} = R/R_0$, $\widetilde{v} = v/v_0$, time $\widetilde{t} = t/P_0$ etc. In the following discussion these dimensionless units are used but the tildes are implicit. The grid is $N_R = 75$, N = 31, which gives our external boundary at $R_{max} \approx 16$.

For a typical CCTS, we take the stellar mass $M_* = 0.8M_{\odot}$, its radius $R_* = 1.8R_{\odot}$ and the magnetic field at the surface of the star $B_* = 1$ kG, and thus obtain the reference units discussed above. Therefore, the case of $\mu = 0.5$ and D = 0.5 investigated in the following sections corresponds to the magnetic field with the dipole component $B_{*d} = 500$ G and quadrupole component $B_{*q} = 500$ G.

2.4 Magnetic Fields of the Star

In the absence of plasma outside the star we would have $\nabla \times \mathbf{B} = 0$, so that the intrinsic magnetic field of the star can be written as $\mathbf{B} = -\nabla \varphi$, where the scalar potential of the magnetic field is $\varphi(\mathbf{r}) = \Sigma m_a / |\mathbf{r} - \mathbf{r}_a|$, and m_a is an analogy of the magnetic "charge", \mathbf{r} and \mathbf{r}_a are the positions of the observer and the magnetic "charges" respectively. The scalar potential can be represented as a multipole expansion in powers of 1/r (e.g. Landau & Lifshitz 1983),



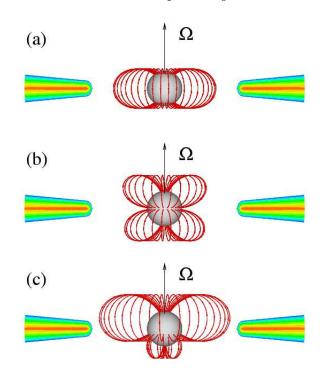


Figure 1. Initial configurations of the magnetic fields used in simulations. (a) Pure dipole field with $\mu \neq 0$, D = 0; (b) Pure quadrupole field $D \neq 0$; (c) Dipole plus quadrupole field, $\mu \neq 0$, $D \neq 0$. The inner region of the accretion disc is also seen in the figures.

The first term $\varphi^{(0)} = 0$ because there are no monopoles. The second term is the dipole component, $\varphi^{(1)} = \mu \cos \theta / r^2$, where μ is the dipole moment. The third term is the quadrupole component,

$$\varphi^{(2)} = \frac{D_{\alpha\beta}}{6} \frac{\partial^2}{\partial x_\alpha \partial x_\beta} \left(\frac{1}{r}\right) \,,$$

where x_{α} , x_{α} are the components of \mathbf{r} , $D_{\alpha\beta}$ is the magnetic quadrupole moment tensor, and the sum over repeated indices is implied. Because $D_{\alpha\alpha} = 0$, we have, $\varphi^{(2)} = D_{\alpha\beta}n_{\alpha}n_{\beta}/2r^3$, where $n_{\alpha} = x_{\alpha}/r$, $n_{\beta} = x_{\beta}/r$.

Considering the axisymmetric case where $D_{11} = D_{22} = -D_{33}/2$, we call $D = D_{33}$ the quadrupole moment and refer to the axis of symmetry as the "direction" of the quadrupole moment. In spherical coordinates (r, θ, ϕ) , we have,

$$\varphi^{(2)} = \frac{D}{4r^3} (3\cos^2\theta - 1) = \frac{D}{2r^3} P_2(\cos\theta) \quad , \tag{2}$$

where P_2 is a Legendre polynomial. Then we can get the quadrupole magnetic field **B** and the flux function Ψ :

$$B_r \equiv -\frac{\partial\varphi}{\partial r} = \frac{3D}{4r^4} (3\cos^2\theta - 1) \quad , \tag{3}$$

$$B_{\theta} \equiv -\frac{1}{r} \frac{\partial \varphi}{\partial \theta} = \frac{3D}{2r^4} \sin \theta \cos \theta \quad , \tag{4}$$

$$\Psi = \frac{3D}{4r^2}\sin^2\theta\cos\theta \quad . \tag{5}$$

4 M. Long et al.

In our simulations we use a combination of dipole and quadrupole magnetic fields:

$$B_r = \frac{2\mu\cos\theta}{r^3} + \frac{3D}{4r^4}(3\cos^2\theta - 1) , \qquad (6)$$

$$B_{\theta} = \frac{\mu \sin \theta}{r^3} + \frac{3D}{2r^4} \sin \theta \cos \theta \quad , \tag{7}$$

$$\Psi = \frac{\mu \sin^2 \theta}{r} + \frac{3D}{4r^2} \sin^2 \theta \cos \theta \quad . \tag{8}$$

The star has fixed dipole and/or quadrupole magnetic fields with moments μ and D respectively. For simplicity, they are in the same direction and are inclined with respect to the rotational axis Ω at an angle Θ . We investigated accretion at angles $\Theta = 0^{\circ}$, $\Theta = 30^{\circ}$, and $\Theta = 60^{\circ}$. Spin axes of the star and the disc coincide.

We vary the value of the quadrupole moment from a pure dipole case, D = 0, up to a pure quadrupole case, $\mu = 0$. Figure 1 shows the main initial configurations of the magnetic field considered in the paper: (a) pure dipole configuration, D = 0; (b) pure quadrupole case $\mu = 0$; and (c) the case when the dipole and quadrupole fields are of the same order. One can see that when both dipole and quadrupole fields are present, the field is not symmetric relative to the equatorial plane: the magnetic flux Ψ is larger in the northern hemisphere where the dipole field is added to the quadrupole field, and smaller in the southern hemisphere where the dipole field is subtracted from the quadrupole field. Simulations have shown that this feature of the dipole plus quadrupole field leads to results different from the pure dipole case.

3 RESULTS OF SIMULATIONS

3.1 Accretion to a Star with Pure Dipole and Pure Quadrupole Magnetic Fields

First, for reference we show the results of simulations of accretion to a star with a pure dipole field with $\mu = 0.5$ inclined relative to the spin axis at an angle $\Theta = 30^{\circ}$. Figure 2a (left panel) shows the density distribution in the x - z plane (this is also the $\mu - \Omega$ plane). One can see that most of the matter flows through symmetric funnel streams to the nearest magnetic pole. A smaller amount of matter flows to the opposite pole. The right panel shows the cross- section in the y - z plane, where similar but weaker streams are observed. In fact at sufficiently low density levels the matter blankets the magnetosphere completely (Romanova et al. 2003) so that at these levels any cross-section will show the funnel streams.

Figure 2b shows the results of accretion to a pure quadrupole magnetic configuration with $\mu = 0$, and D = 0.5, which is inclined at an angle $\Theta = 30^{\circ}$. The left panel shows that in the x - z cross-section, matter is slightly lifted above the equatorial plane and flows through the quadrupole belt to the equatorial region of the star. The right panel shows that in the y-z plane, matter flows straight to the equatorial belt without being lifted.

Figure 3a shows the three-dimensional distribution of matter flow around a star with a pure quadrupole field, where one of density levels is shown in green color. The left projection demonstrates that the matter flows in a thin sheet approximately in the plane of the magnetic equator. The right panel shows that this flow is wide and is not axisymmetric. Thus, in the pure quadrupole case matter flows to the star in a thin, wide sheet in the region of the magnetic equator.

3.2 Accretion to a Star with a Dipole plus Quadrupole Magnetic Field

We calculated the case of the dipole plus quadrupole magnetic field at three misalignment angles, $\Theta = 0^{\circ}$, $\Theta = 30^{\circ}$, and $\Theta = 60^{\circ}$. In all cases we took $\mu = 0.5$ and D = 0.5. This magnetic configuration is not symmetric relative to the equatorial plane. In the northern hemisphere the magnetic flux of the dipole is added to that of the quadrupole, so that magnetic flux is larger than the pure dipole one. In the southern hemisphere, the magnetic flux of the dipole is subtracted from that of the quadrupole, so that the flux is smaller than the dipole flux.

Figure 4a shows the x - z (left panels) and y - z (right panels) cross-sections of accretion to a star with $\Theta = 0^{\circ}$. One can see that the matter flows axisymmetrically to the quadrupole equatorial belt, which is now located in the southern hemisphere.

Figure 4b shows the case $\Theta = 30^{\circ}$. Here, part of the matter flows to the south polar region. Figure 3b shows the 3D view of such a flow in the northern hemisphere. One can see that matter flows through the quadrupole belt, but the flow is not symmetric relative to the z-axis. The right panel shows the flow as seen from the southern hemisphere, where part of the matter flows to the south pole region.

Figure 4c shows that at $\Theta = 60^{\circ}$, the flow is even more complicated: some matter flows to the north pole, some matter flows to the south pole, and some matter flows through the belt.

So, one can expect that in the case of $\Theta \approx 0^{\circ}$, accretion to a quadrupole or a combined dipole-quadrupole field will go through a quadrupole belt and will form a ring-like spot at the surface of the star. However, at large misalignment angles Θ the structure of the accreting streams is more complicated.

3.3 Disc-Magnetosphere Interaction and Magnetospheric Radius

Here we chose one of typical cases with mixed dipole and quadrupole fields, $\mu = 0.5$, D = 0.5, and $\Theta = 30^{\circ}$, and consider it in greater detail. First, we estimate the modified plasma β parameter,

$$\beta = \frac{p + \rho v^2}{B^2/8\pi} \approx \frac{\rho v_\phi^2}{B^2/8\pi}$$

where we took into account that the ram pressure of matter in the disc is much larger than the thermal pressure. The surface $\beta = 1$ separates the regions of magnetically dominated and matter dominated plasma. This surface crosses the equatorial plane at the magnetospheric radius r_m , which is $r_m \approx 1.14$. One can see from Figure 5 that this is the radius where the disc is disrupted and matter goes to the funnel streams. Both dipole and quadrupole components contribute to the magnetosphere and to the disruption of the disc.

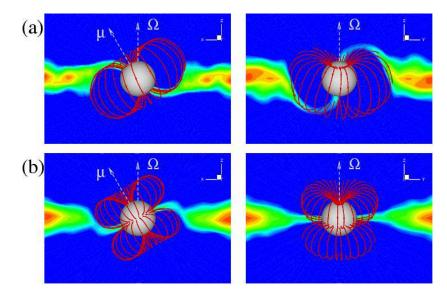


Figure 2. Disc accretion to a star with (a) pure dipole and (b) pure quadrupole magnetic configurations at $\Theta = 30^{\circ}$ and at time t = 5. The left panels show projections in the x - z ($\mu\Omega$) plane, and the right panels show projections in the y - z plane. The background shows density contours, and the red lines show the outermost closed field lines.

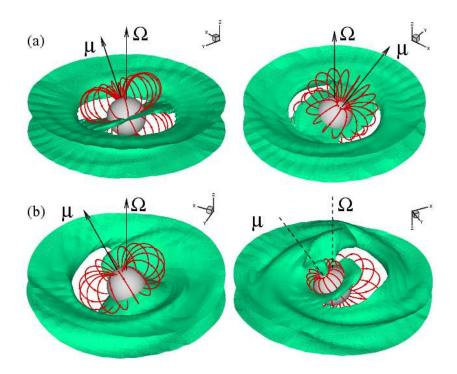


Figure 3. Three-dimensional picture of matter flow around the star for the pure quadrupole case (top panels -a) and for a dipole plus quadrupole case at $\mu = 0.5$, D = 0.5 (bottom panels -b). In both cases $\Theta = 30^{\circ}$. The background shows one of the density levels, $\rho = 0.2$. Red lines are the outermost closed field lines. In (b), the dashed lines mean the south part of the rotation axis and magnetic axis.

For $r < r_m$, the magnetic energy-density dominates, and the field lines are closed. However, at larger radii the field lines are dragged by the disc and also inflate and open in the corona. Figure 5 shows the outermost closed field lines (red lines) and also some open field lines (yellow lines) in the corona.

Opening and inflation of the field lines is somewhat different between the dipole-dominated and quadrupoledominated fields. Figure 6 shows the large-scale structure of the magnetic field in the dipole case at $\mu = 0.5$, D = 0 (left panel) and in the quadrupole case at D = 0.5, $\mu = 0$ (right panel). One can see that in both cases there is a closed magnetosphere close to the star and a set of inflated field lines at larger distance. We should note that in our 3D simulations, inflation is somewhat suppressed by relatively dense corona and in reality it may be more efficient. From the other side, these plots are shown for t = 8 and at longer time inflation of the external field lines may progress further. In spite of

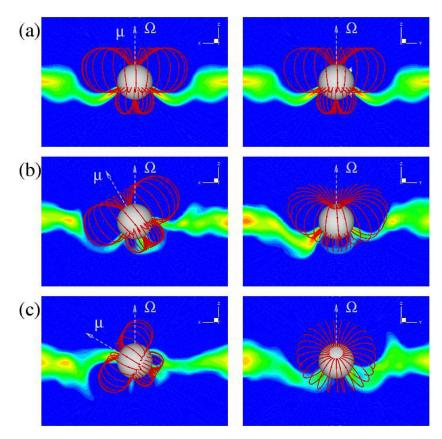


Figure 4. Disc accretion to a star with a dipole plus quadrupole magnetic field $\mu = 0.5$, D = 0.5 for different misalignment angles: (a) $\Theta = 0^{\circ}$; (b) $\Theta = 30^{\circ}$; (c) $\Theta = 60^{\circ}$ at time t = 5. The left panels show projections in the x - z ($\mu\Omega$) plane, and the right panels show projections in the y - z plane. The background shows density contours, and the red lines show the outermost closed field lines.

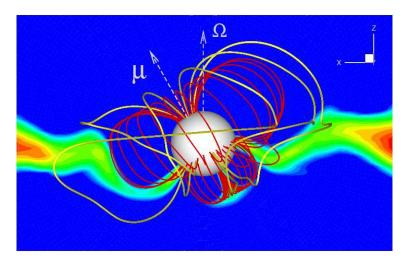


Figure 5. The detailed structure of disc accretion to a star with a dipole plus quadrupole field, with $\mu = 0.5$, D = 0.5, $\Theta = 30^{\circ}$. In addition to the closed field lines (red lines), a number of sample open field lines (yellow lines) are shown.

that, the typical pattern of the inflated field lines is different for the dipole and for the quadrupole. In both cases the open field lines participate in the spin-down of the star (see Section 5).

4 HOT SPOTS AND LIGHT CURVES

The inflowing matter of the funnel streams falls onto the star and forms hot spots on the stellar surface. The shape of the hot spots reflects the shape of the funnel streams. Earlier 3D simulations of accretion to a star with a misaligned dipole magnetic field have shown that hot spots are always similar in the northern and southern hemispheres (Romanova

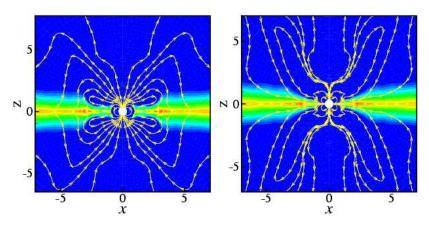


Figure 6. The large-scale structure of the magnetic field (yellow lines) in the cases of pure dipole at $\mu = 0.5$ (left panel) and pure quadrupole D = 0.5 (right panel) at $\Theta = 0$. The background shows the density distribution where density varies from $\rho = 2$ (red) to $\rho = 0.01$ (blue).

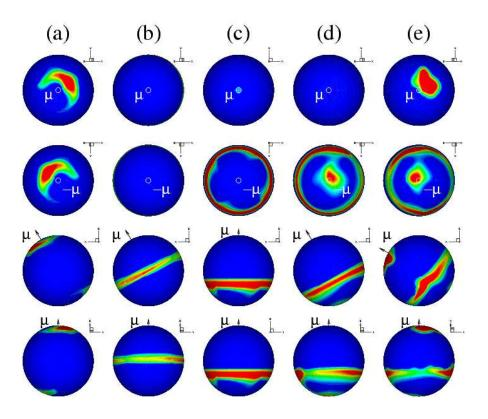


Figure 7. The hot spots at t=5 shown at different projections: from the top to the bottom, each column shows views from the north and south magnetic poles, the x - z projection and the $\mu - y$ projection respectively. The background shows density contours. Red color corresponds to the maximum density ($\rho = 2.5$) and dark blue corresponds to the minimum density $\rho = 0.01$. (a) pure dipole case, $\mu = 0.5$, D = 0 at $\Theta = 30^{\circ}$; (b) pure quadrupole case, $\mu = 0$, D = 0.5 at $\Theta = 0^{\circ}$. Columns (c), (d) and (e) show spots for the $\mu = D = 0.5$ case for $\Theta = 0^{\circ}$, $\Theta = 30^{\circ}$ and $\Theta = 60^{\circ}$ respectively.

et al. 2004). Our present simulations with a dipole plus quadrupole magnetic fields have shown that hot spots are always *different* in the northern and southern hemispheres.

Figure 7 shows the hot spots for different magnetic configurations at t = 5. From the top to the bottom, each column shows view from the north and south magnetic poles, the x - z projection and the $\mu - y$ projection respectively.

Column (a) represents the results for a pure dipole mag-

netic field with $\mu = 0.5$ and misalignment angle $\Theta = 30^{\circ}$. One can see that there are two hot spots near the magnetic poles which are similar to each other. Column (b) shows the results for a pure quadrupole configuration at $\Theta = 30^{\circ}$. The inflowing matter forms a ring near the magnetic equatorial plane in the region of the quadrupole belt. The ring has two density enhancements from two opposite sides because the flow is not axisymmetric (See also Figure 3a). Columns (c),

8 M. Long et al.

(d) and (e) show the results for a dipole plus quadrupole field, $\mu = 0.5$, D = 0.5, for misalignment angles $\Theta = 0$, $\Theta = 30^{\circ}$ and $\Theta = 60^{\circ}$ respectively. In the case of $\Theta = 0^{\circ}$, (column c), the hot spot has the shape of the ring located below the equatorial plane. The ring is below the equator because the magnetic field in the northern hemisphere is much stronger than that in the southern hemisphere and the quadrupole belt is displaced to the south. The ring is symmetric relative to Ω axis because $\Theta = 0^{\circ}$. There are no hot spots near the poles (see also Figure 4a). Column (d) shows the case when $\Theta = 30^{\circ}$. One can see that the magnetic flux in northern hemisphere is still strong enough to stop the flow to the north magnetic pole, so there is no hot spot. However, some matter flows to the south magnetic pole along closed field lines of the southern part of the magnetosphere. Column (e) shows the results for $\Theta = 60^{\circ}$. Now the magnetic axis is tilted more towards the disc, which leads to matter flow to both the north and south magnetic poles. We can still see the belt in the southern hemisphere.

Consider now the light curves from hot spots on the star for different magnetic configurations. We assume that the kinetic energy of the inflowing matter is converted into black-body radiation and is radiated isotropically (e.g. Romanova et al. 2004). The variation in the light curve is associated with the position and shape of the hot spots. This means that the evolution of the hot spots can affect the light curves. After several rotations of the star, the shape and position of hot spots do not vary significantly. Therefore, as a first approximation we calculate the light curves by fixing the hot spots at t = 5 and rotating the star.

The observed intensity of radiation in the direction $\hat{\mathbf{k}}$ is $J = \int f(\mathbf{R}, \mathbf{k}) dS$, where $f(\mathbf{R}, \hat{\mathbf{k}})$ is the intensity of the radiation from a unit area into the solid angle element $d\Omega$ in the direction $\hat{\mathbf{k}}$, dS is an element of the surface area of the star, \mathbf{R} is the radius vector. It can be calculated from our simulations (see details in Romanova et al. 2004).

Figure 8 shows the light curves for a pure dipole, pure quadrupole and a dipole plus quadrupole case at $\Theta = 30^{\circ}$ at different inclination angles from $i = 15^{\circ}$ to 90° . The inclination angles are measured relative to the star's rotation axis. One can see that for the pure dipole case (top panel) the observer will see only one peak per period, excluding the case of very high inclination angles, $i \ge 70^{\circ}$. In the pure quadrupole case (middle panel), the observer will see two peaks per period starting from smaller inclination angle, $i \ge 40^{\circ}$. In the case of the mixed dipole plus quadrupole field, there are also two peaks per period at $i \ge 40^{\circ}$. Also, when the inclination angle is changed, the change in amplitude is stronger in this case. If the inclination angle of the star is known, one can derive the magnetic configurations by varying Θ . However, there may be several possible configurations of the field and Θ which give similar light curves.

5 DEPENDENCE ON THE STRENGTH OF THE QUADRUPOLE COMPONENT

Here, we consider the dependence of different features of the accretion flow and hot spots on the strength of the quadrupole component. We fixed the dipole component at $\mu = 0.5$ and varied the quadrupole component between D = 0 and D = 2.5. First, we calculated the mass accre-

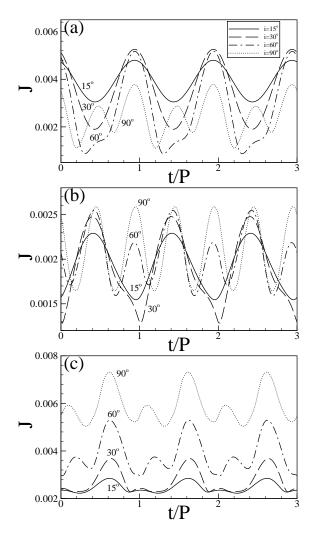


Figure 8. Light curves for different magnetic field configurations at misalignment angle $\Theta = 30^{\circ}$ for different inclination angles *i*. The inclination angle is measured relative to the star's rotation axis. Solid, dash, dash-dot and dotted lines represent the results for $i = 15^{\circ}$, $i = 30^{\circ}$, $i = 60^{\circ}$, $i = 90^{\circ}$ respectively. (a) Pure dipole case $\mu = 0.5$, D = 0; (b) Pure quadrupole case $\mu = 0$, D = 0.5; (c) dipole plus quadrupole case at $\mu = 0.5$, D = 0.5.

tion rate $\dot{M} = -\int d\mathbf{S} \cdot \rho \mathbf{v}_p$ along the surface of the star \mathbf{S} and observed that accretion rate varies by different way but on average it does not depend on the value of the quadrupole component (see Figure 9a). This is an expected result, because the accretion rate should depend on the viscous properties of the disc but not on magnetic configurations of the star. All simulations were done at the same parameters of the disc and fixed value of α -viscosity, $\alpha = 0.04$. We should note that initially, during the first 1-2 rotations accretion rate is very small. This is the time when matter moved towards the disc and reached the surface of the star through the funnel streams. Later, the structure of the spots establishes and varies only slightly with time. At present, we are able to simulate accretion to a star with a quadrupole field during 5-50 rotations. We show the plot in Figure 9 up to t = 5 because the spots do not change appreciably for longer times.

We also calculated the spinning torque to the star

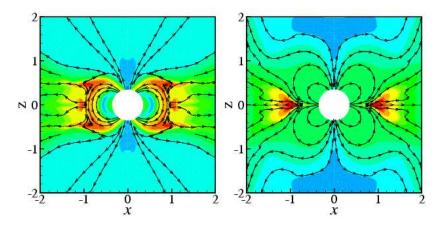


Figure 10. Figure shows streamlines of angular momentum flux carried by the magnetic field lines $f_B = rB_{\phi}B_p/4\pi$ in the cases of the pure dipole field at $\mu = 0.5$ (left panel) and pure quadrupole field D = 0.5 (right panel) at $\Theta = 0$. The background shows the angular velocity distribution where angular velocity varies from $\Omega = 0.4$ (red) to $\Omega = 0.01$ (blue).

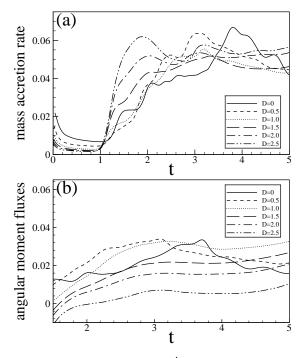


Figure 9. Mass accretion rate \dot{M} (a) and angular momentum fluxes \dot{L}_f (b) for stars with different strength of quadrupole moment which changes from D = 0 to D = 2.5, while $\mu = 0.5$, $\Theta = 30^{\circ}$ and other parameters are fixed.

from the disc-magnetosphere interaction. The main spinning torque comes from the magnetic field lines connecting a star with the disc and corona $\dot{L}_f = \int d\mathbf{S} \cdot rB_{\phi} \mathbf{B}_p/(4\pi)$ (see also Figures 5 and 6). A star rotates relatively slowly (co-rotation radius is $r_{cr} = 2$) and magnetospheric radius is smaller than co-rotation radius $(r_m \approx 1)$ so that the inner regions of the disc rotates faster than the star and accreting matter spins the star up through the closed field lines connecting a star with the disc.

There is also a negative torque from the open field lines which start in the polar regions and connect a star with slowly rotating corona. This torque leads to spinning-down, but this torque is smaller compared to the spin-up torque.

Figure 9b (solid line) shows the torque in the case of the pure dipole star. When we added small quadrupole component, then torque stayed approximately the same. However, when we added the largest quadrupole component (D = 2 and 2.5)then the positive torque decreased significantly. Analysis of angular momentum fluxes in the pure dipole and quadrupole cases have shown that in the dipole case the main positive torque comes through the inner closed field lines which connect the disc and the star. Disc rotates faster than the star and angular momentum flows to the star. In the quadrupole case disc matter flows through the equatorial belt and there is less "communication" between the star and the disc. This is why in quadrupole case the positive torque is smaller. This explains the fact that at very large quadrupole component the spinning torque is smaller: the field structure becomes very similar to a pure quadrupole topology and the disc accretes through a quadrupole belt.

We investigated the angular momentum flow in greater detail in the cases of pure dipole field ($\mu = 0.5, D = 0$) and pure quadrupole field ($D = 0.5, \mu = 0$). Figure 10 shows the distribution of the angular velocity (background) and streamlines of the angular momentum fluxes carried by the magnetic field $f_B = r B_{\phi} B_p / 4\pi$. One can see that in the dipole case, angular momentum flows in from the disk to the star (the star spins-up), and flows out through the open polar field lines into the corona. In the case of the quadrupole field, angular momentum flows to the star from the quadrupolar equatorial belt, where the disc matter accretes and is threaded by some closed field lines of the quadrupole. This is the region where the inward angular momentum flux is the largest. Again, there is angular momentum outflow from the star through the open polar field lines. In both cases the total angular momentum transferred to the star is positive and the star spins-up. We should note that the angular momentum carried to the star by matter is much smaller than that associated with the field, by a factor of 20-100 in the dipole case and 10-20 in the quadrupole case.

In addition we investigated different properties of the hot spots in cases of aligned ($\Theta = 0^{\circ}$) pure dipole and pure quadrupole configurations at equal magnetic moments, $\mu = 0.5$ and D = 0.5. In the case of an accreting dipole

10 M. Long et al.

the matter of the funnel stream is lifted above the magnetosphere and then is accelerated towards the surface of the star, so that significant part of gravitational energy is released thus increasing the temperature of the hot spots (see Romanova et al. 2004). In the case of predominantly quadrupole field matter flows through the equatorial belt without such dramatic falling to the surface of the star. The simulations show that the velocity of the flow and the Mach number are about two times smaller in the quadrupole case. The luminosity of hot spots depends on the density and velocity. The density is similar in both dipole and quadrupoledominated cases, difference in velocities leads to conclusion that the hot spots are expected to be $(v_d/v_q)^2$ times dimmer in the quadrupole case. The temperature of the hot spots is expected to be smaller in the quadrupole case by the factor $(v_d/v_q)^{3/4}$ (about 1.7 times) which follows from equating of the kinetic energy flux to the black-body radiation flux. In both cases the maximum energy and highest temperature are in the middle of the spot. Thus, a star with pure dipole case is expected to have hotter and more luminous spots.

6 SUMMARY

We investigated for the first time disc accretion to a star with a dipole plus quadrupole field in full 3D MHD simulations. The simulations show that for relatively small misalignment angles Θ , matter flows in a thin wide sheet to the quadrupole's belt. This flow forms a ring-like hot spot at the surface of the star. The position of the ring coincides with magnetic equator in the case of the pure quadrupole field, and is displaced into the southern hemisphere in the case of the dipole plus quadrupole fields. At large Θ , most of matter may accrete to one or both magnetic poles. In quadrupole case the light curves typically show two peaks per period for the majority of inclination angles i. This might be a sign of the significant quadrupole component. However in the case of pure dipole field two peaks per period are typical for the case of high inclination of the system (Romanova et al. 2004). If inclination of the systems is known, then the light curves may help to suggest the possible role of the quadrupole component.

The simulations show that the torque on the star is larger in the case of the dipole field, where angular momentum is transferred through the closed field lines connecting the star and the disc. In the quadrupole case the torque is smaller because matter of the disc accretes directly to the star through the quadrupole belt, that is, between field lines. There is a positive torque associated with the discmagnetosphere interaction, however it is much smaller than in pure dipole case.

In the case of the dominant quadrupole field, the hot spots are expected to be cooler with smaller total energy released because in the quadrupole belt the funnel flow hits the star with smaller velocities compared to the pure dipole case. To apply these predictions, one needs to know the accretion rate and the value of the magnetic field on the surface of the star.

In reality the star's magnetic field may be even more complicated and may include higher order multipoles. In such a field multiple funnel streams are expected to form (Donati et al. 2006; Jardine et al. 2006). Such multipolar fields were recently modeled by von Rekowski and Brandenburg (2006) in the axisymmetric time-dependent simulations which incorporated the dynamo processes of the field formation both in the disc and in the star. In the case of multipolar fields the light curves are expected to be even more complicated. The light curves obtained in this paper and the light curves obtained earlier for pure dipole field (Romanova et al. 2004) may help to distinguish the cases where the magnetic field is highly ordered (dipole or dipole plus quadrupole) from the cases of the multipolar field where the light curves are expected to be much less ordered. In the future research we plan to investigate the case where the dipole and quadrupole are misaligned and also the case of accretion to a star with higher order multipolar magnetic field.

ACKNOWLEDGMENTS

This research was conducted using partly the resources of the Cornell Theory Center, which receives funding from Cornell University, New York State, federal agencies, foundations and corporate partners, and partly using the NASA High End Computing Program computing systems, specifically the Columbia supercomputer. The authors thank A.V. Koldoba and G.V. Ustyugova for the earlier developing of codes and A. K. Kulkarni for helpful discussions. This work was supported in part by NASA grants NAG 5-13060, NNG05GL49G and by NSF grants AST-0307817, AST-0507760.

APPENDIX

We perform full 3D MHD numerical simulations. Equations are written in a reference frame rotating with the star, with the z-axis aligned with the star's rotation axis,

$$\frac{\partial \rho}{\partial t} + \nabla \cdot (\rho \boldsymbol{v}) = 0 \quad , \tag{9}$$

$$\frac{\partial(\rho \boldsymbol{v})}{\partial t} + \nabla \cdot \boldsymbol{T} = \rho \boldsymbol{g} + 2\rho \boldsymbol{v} \times \boldsymbol{\Omega} - \rho \boldsymbol{\Omega} \times (\boldsymbol{\Omega} \times \boldsymbol{R}) \quad , \qquad (10)$$

$$\frac{\partial(\rho S)}{\partial t} + \nabla \cdot (\rho S \boldsymbol{v}) = 0 \quad , \tag{11}$$

$$\frac{\partial \boldsymbol{B}}{\partial t} - \nabla \times (\boldsymbol{v} \times \boldsymbol{B}) = 0 \quad , \tag{12}$$

where v and B are vectors of velocity and magnetic field in the three-dimensional space, ρ is density, Ω is the angular velocity of rotation of the star, S is the entropy per gram, g is the gravitational acceleration, T is the stress tensor. Using the reference frame rotating with the star we eliminate from equation large terms corresponding to the magnetic forces induced by rotation of the strong field associated with connected with rotation

The problem of accretion to a star with a dipole and quadrupole magnetic fields is complicated because of high gradients of the magnetic field, $B_d \sim 1/R^3$ for the dipole and $B_q \sim 1/R^4$ for the quadrupole components. To avoid this difficulty and other difficulties connected with strong magnetic field near the star, the magnetic field was decomposed into the "main" component, which is fixed and consists of the dipole and quadrupole parts: $B_0 = B_d + B_q$, and

variable component B_1 which is induced by currents in the simulation region and is calculated in equations. This splitting helped to decrease the magnetic force (Tanaka 1994; Powell et al. 1999).

A special "cubed" sphere grid was developed for solution of such a problem which has advantages of the spherical and Cartesian coordinate systems (Koldoba, et al. 2002). A grid consists of a sequence of co-centric spheres (cubes inflated to the sphere), which are placed at different radii Rfrom the center of coordinates (where a star is located). At each inflated cubed sphere there are six sectors corresponding to the sides of the cube, and curvilinear Cartesian coordinated are introduced in each of six sides with N^2 cells. The concentric "spheres" are inhomogeneously distributed such that the grid is very fine closer to the star and it is much coarser far from the star. Each grid cell has approximately the same sides in all three directions and this corresponds to refine grid near the star. Thus, the whole simulation region consists of six blocks with $N_R \times N^2$ cells. In the current simulations we took the grid 75×31^2 in each of six blocks. Other grids were investigated for comparison. The coarser grids give satisfactory results in the case of the pure dipole field, however in the case of the quadrupole field, the code requires finer grid, because of the higher magnetic field gradients. The 3D MHD code was parallelized, so that the jobs can be run on $N = 6 \times n$ processors. At N > 60 the communication time between R-regions becomes significant, but in the future in the case of finer grid, we can use even larger number of processors.

To solve the above partial differential equations, we used a high order Godunov-type numerical code earlier developed in our group (Koldoba et al. 2002). The numerical scheme is similar to one described by Powell et al. (1999). The Godunov-type schemes have been recently well described in the literature (see, e.g. book by Toro 1999). In addition we incorporated viscosity to the numerical scheme to control the rate of matter flow to the star. The main goal of viscosity is to bring matter from the far regions of the disc to the star, so that we used a simplified α - prescription with $\alpha = 0.04$ in all simulation runs with smaller/larger values for testing.

REFERENCES

- Bouvier, J., Alencar, S.H.P., Harries, T. J., Johns-Krull, C. M., & Romanova, M. M. 2006; PPV Conference Paper, astro-ph0603498
- Camenzind, M. 1990, Rev. Mod. Astron., 3, 234
- Chakrabarty, D., Morgan, E. H., Muno, M. P., Galloway,
- D. K., Wijnands, R., van der Klis, M., & Markwardt, C. B. 2003, Nature, 424, 42
- Donati, J.-F., & Cameron, A. C. 1997, MNRAS, 291,1
- Donati, J.-F., Cameron, A. C., Hussain, G.A.J., & Semel, M. 1999, MNRAS, 302, 437
- Donati, J.-F., Forveille, T., Cameron, A.C., Barnes, J.R., Delfosse, X., Jardine, M.M., & Valenti, J.A. 2006, Science, 311, 633
- Ghosh, P., & Lamb, F. K. 1978, ApJ, 223, L83
- Ghosh, P., & Lamb, F. K. 1979a, ApJ, 232, 259
- Check D $\ell_{\rm r}$ Lamb E K 1070h And 224 20
- Ghosh, P., & Lamb, F. K. 1979b, ApJ, 234, 296

Goodson, A. P., Winglee, R. M., & Böhm, K. H. 1997, ApJ, 489, 199

- Goodson, A. P., Böhm, K. H., & Winglee, R. M. 1999, ApJ, 524, 142
- Hartmann, L., Hewett, R., & Calvet, N. 1994, ApJ, 426, 669
- Hayashi, M. R., Shibata, K., & Matsumoto, R. 1996, ApJ, 468, L37
- Hirose, S., Uchida, Y., Shibata, K., & Matsumoto, R. 1997, PASJ, 49, 193
- Jardine, M., Wood, K., Cameron, A.C., Donati, J.-F., & Mackay, D.H. 2002, MNRAS, 336, 1364
- Jardine, M., Cameron, A.C., Donati, J.-F., Gregory, S.G., & Wood, K. 2006, 367, 917
- Johns-Krull, C., Valenti, J.A., & Koresko, C. 1999, ApJ, 516, 900
- Johns-Krull, C. M., Valenti, J. A., Hatzes, A. P., & Kanaan, A. 1999, ApJ, 510, L41
- Johns-Krull, C. M., & Gafford, A. D. 2002, ApJ, 573, 685 Koldoba, A. V., Romanova, M. M., Ustyugova, G. V., &
- Lovelace, R. V. E. 2002, ApJ, 576, L53
- Königl, A. 1991, ApJ, 370, L39
- Kulkarni, A. K., & Romanova, M. M. 2005, 633, 349
- Landau, L. D., & Lifshitz E. M. 1983, The Classical Theory of Fields, Fourth English Edition
- Lipunov, V.M. 1978, Soviet Astronomy, 22, 702
- Long, M., Romanova, M. M., & Lovelace, R. V. E. 2005, ApJ, 634, 1214
- Lovelace, R. V. E., Romanova, M. M., & Bisnovatyi-Kogan, G. S. 1995, MNRAS, 275, 244
- ——. 2005, ApJ, 625, 957
- Matt, S., & Pudritz, R.E. 2004, ApJ, 607, L43
- ———. 2005, MNRAS, 356, 167
- Miller, K. A., & Stone, J. M. 1997, ApJ, 489, 890
- Powell, K.G., Roe, P.L., Linde, T.J., Gombosi, T.I., & De
- Zeeuw, D.L. 1999, J. Comp. Phys., 154, 284
- Romanova, M. M., Ustyugova, G. V., Koldoba, A. V., &
- Lovelace, R. V. E. 2002, ApJ, 578, 420
- ———. 2003, ApJ, 595, 1009
- Safier, P. N. 1998, ApJ, 494, 336
- Scholz, A., & Ray, J. 2006, ApJ, 638, 1056
- Smirnov, D.A., Lamzin, S.A., Fabrika, S.N., & Valyavin, G.G. 2003, A&A, 401, 1057
- Symington, N.U., Harries, T.J., Kurosawa, R., & Naylor, T. 2005, MNRAS, 358, 977
- Tanaka, T. 1994, J. Comput. Phys., 111, 381
- Toro, E. F. 1999, *Riemann Solvers and Numerical Methods* for *Fluid Dynamics* (Springer)
- Ustyugova, G. V., Koldoba, A. V., Romanova, M. M., & Lovelace, R. V. E. 2006, ApJ, 646, 304
- Uzdensky, D.A., Königl A., & Litwin, C. 2002, ApJ, 565, 1205
- Valenti, J.A., & Johns-Krull, C.M. 2004, Ap&SS, 292, 619
- von Rekowski, B., & Brandenburg A. 2004, A&A, 420, 17 von Rekowski, B., & Brandenburg A. 2006, Astron. Nachr., 327, 53
- Warner, B. 1995, *Cataclysmic Variable Stars* (Cambridge: Cambridge Univ. Press)
- ——. 2000, PASP, 112, 1523
- Wickramasinghe, D. T., Wu, K., & Ferrario, L. 1991, MN-RAS, 249, 460