

Gravitational Faraday Rotation in Binary Pulsar Systems

M. L. Ruggiero^{1,2*} and A. Tartaglia^{1,2†}

¹*Dipartimento di Fisica, Politecnico di Torino, Corso Duca degli Abruzzi 23, Torino, Italy*

²*INFN, Sezione di Torino, Via Pietro Giuria 1, Torino, Italy*

2 December 2024

ABSTRACT

We study the gravitational Faraday rotation, on linearly polarized light rays emitted by a pulsar, orbiting another compact object. We relate the rotation angle to the orbital phase of the emitting pulsar, as well as to other parameters describing its orbit and the orientation of the angular momentum of the binary companion. We give numerical estimates of the effect for the double-pulsar system PSR J0737-3039, and we note that the expected magnitude is exceedingly small, making the effect unlikely to be observed with present technology. It is however interesting per se, since in this phenomenon, gravito-magnetism plays a leading role, unlike what happens, for instance, when studying light bending or gravitational time delay, where it appears as a correction to the gravito-electric contribution. Also, we envisage the possibility that this effect could be relevant, at least in principle, for a pulsar orbiting a non charged black-hole.

Key words: gravitation, relativity, polarization, pulsars: general, pulsars: individual (PSR J0737-3039)

1 INTRODUCTION

The physical properties of the recently discovered double-pulsar system PSR J0737-3039 (Burgay et al. (2003), Lyne et al. (2004)) make this system a rare laboratory for testing relativistic gravity. Namely, the system is composed of a 22-ms pulsar, PSR J0737-3039 A, in a slightly eccentric ($e \simeq 0.088$) 2.4h orbit, together with PSR J0737-3039 B, whose period is 2.7 s: thanks to the high mean orbital speed ($v \simeq 0.001c$) this system is highly relativistic, and allows the detection of four post-Keplerian parameters, thus accurately constraining the masses of the two stars and providing also stringent tests of General Relativity (GR) (Kramer et al. (2005)).

Actually, excluding cosmological issues, GR has passed all observational tests with excellent results (Will (2006)). However, we must remember that most of the tests of GR come from Solar System experiments, where the gravitational field is in the “weak” regime. On the other hand, it is expected that deviations from GR can occur in the “strong” field regime: hence, the Solar System experiments are inadequate to this end. On the contrary, the strong gravitational field is best tested by means of pulsars. Among the post-Newtonian effects that should be relevant in strong field regime (Will (1993)), there are the so called *gravito-magnetic* (GM) effects, which arise from the rotation of the sources

of the gravitational field: these effects are generally small, since the gravitational coupling with the angular momentum of the source is much weaker than the coupling with mass alone (the so called *gravito-electric* interaction), and this makes their detection very difficult (see Mashhoon et al. (2001); Ruggiero & Tartaglia (2002)).

In previous papers (Tartaglia & Ruggiero (2005); Ruggiero & Tartaglia (2005)), we pointed out that binary pulsar systems in general and, in particular, the double-pulsar PSR J0737-3039, could be very interesting for testing the GM effects. The relevance of GM effects in binary pulsar systems was investigated in the past and also more recently by many authors, who also pointed out the difficulties that the detection of these effects must face (Doroshenko & Kopeikin (1995); Laguna & Wolszczan (1997); Wex & Kopeikin (1999); Kopeikin & Mashhoon (2002); Rafikov & Lai (2006a,b)), mainly due to their smallness, which is overwhelmed by other dominant effects.

Here, we would like to study a physical phenomenon where the gravito-magnetic interaction has a leading role, and which can be tested, at least in principle, in binary pulsar systems, i.e. systems where a pulsar is orbiting a compact object, such as another pulsar, as in PSR J0737-3039, or, hopefully, a black hole. The phenomenon we are going to deal with is the gravitational Faraday rotation.

The polarization vector of an electromagnetic (e.m.) wave propagating in a gravitational field undergoes a change of direction, as a result of the deflection of e.m. signals, and, in addition a rotation around the propagation vector. As for

* E-mail: matteo.ruggiero@polito.it

† E-mail: angelo.tartaglia@polito.it

the latter, in particular, it has been studied and discussed by many authors, in the context of GR (see, for early works the paper by Plebanski (1960) and, for more recent references the paper by Sereno (2005)). Actually this gravitational rotation of the plane of polarization, for linearly polarized light rays, is the gravitational analogue of the electro-magnetic Faraday effect, that is the rotation which a light ray undergoes when it propagates in a plasma under the action of a magnetic field, the role of the magnetic field being played, in this case, by the gravito-magnetic field. It is possible to show that, for astrophysical interesting cases, a spherical and non rotating source of gravitational field does not cause a net rotation of the polarization vector (Plebanski (1960); Dyer & Shaver (1992); Faraoni (1993)), while things change when rotating sources come into play. Indeed, the gravitational Faraday rotation is a purely gravito-magnetic phenomenon (Sereno (2005)). Actually, also the case of rotation is somewhat subtle, since in the lowest order of the weak field approximation, Plebanski (1960) concluded that the rotation of the polarization plane occurs only when the light rays penetrate into a rotating distribution of matter. More accurate calculations, that take into account the deflection of the light rays and higher-order terms in the weak field approximation, show that rotation occurs outside the horizon of a rotating (Kerr) black hole (Ishihara et al. (1988); Nouri-Zonoz (1999); Sereno (2005)).

The phenomena we try and study here could be particularly relevant in the case of X-ray emission from accretion disks or other thick material envelopes surrounding rotating magnetized compact objects and specifically black holes. Indeed the intrinsic birefringence of the plasma in the magnetic field, together with the general relativistic effects due to the curvature in proximity of horizons, can be the primary source of polarization and of the rotation of the polarization plane of the emitted short wavelength radiation (Connors et al. (1980); Broderick & Blandford (2004)).

Under the hypothesis that, to a reasonable order of approximation, the space-time around a rotating compact object (i.e. a pulsar, or a black hole) can be described by the Kerr metric, here we investigate the gravitational Faraday rotation induced on the light rays emitted by a pulsar orbiting around it. We study the effect and give estimates of its magnitude, and evaluate the possibility of detecting it.

The paper is organized as follows: after briefly reviewing the basics of propagation of e.m. signals in a gravitational field that lead to the gravitational Faraday rotation in Sec. 2, we apply the formalism to the case of the signals emitted by a pulsar orbiting a compact object in Sec. 3. The estimate of the magnitude of the effect, together with the evaluation of the possibility of detecting it, is discussed in Sec. 4, while the conclusions are summarized in Sec. 5

2 PROPAGATION OF E.M. SIGNALS IN A GRAVITATIONAL FIELD AND THE GRAVITATIONAL FARADAY EFFECT

The propagation of e.m. signals in a gravitational field, can be studied by writing the Maxwell equations in the Lorentz gauge; on following Fayos & Llosa (1982), we may write ¹:

$$\nabla_\alpha \nabla^\alpha A^\beta = 0, \quad (1)$$

$$\nabla_\alpha A^\alpha = 0. \quad (2)$$

This is done considering two basic approximations: (i) the electromagnetic field is weak enough not to affect the gravitational field; (ii) the geometric optics limit is adopted, where it is assumed that the wavelength λ of the e.m. waves is much smaller than L , where $L = \min(\mathcal{L}, R)$, \mathcal{L} being a typical distance where amplitude, polarization and wavelength vary appreciably and R is the order of magnitude of the (spatial) curvature radius. Then, we may introduce the wave four-vector k^α and polarization four-vector f^α , which fulfill the following relations

$$k^\alpha k_\alpha = 0, \quad k^\alpha f_\alpha = 0, \quad f^\alpha f_\alpha = 1. \quad (3)$$

Light rays follow null geodesics, whose tangent vector is k^α ; furthermore, the polarization four vector undergoes parallel transport along these geodesics. Consequently, we may write

$$k^\alpha \nabla_\alpha k^\beta = 0, \quad (4)$$

$$k^\alpha \nabla_\alpha f^\beta = 0. \quad (5)$$

The changes induced by the gravitational field on the wave and polarization four-vectors, are then obtained integrating the equations (4-5). Actually, this problem can be suitably studied in the 1+3 projection formalism, applied to the stationary space-time describing the gravitational field in which waves propagate. This approach is outlined by Fayos & Llosa (1982); Nouri-Zonoz (1999): here, we briefly recall its foundations.

Let \mathcal{M} be the manifold which is the model of our space-time, endowed with the metric $g_{\alpha\beta}$, together with a metric connection Γ . Since the space-time is stationary, there exists a time-like Killing vector field ξ_t . Then, one can show that, for each $p \in \mathcal{M}$, there is a three-dimensional manifold Σ_3 , defined by the smooth map

$$\Psi : \mathcal{M} \rightarrow \Sigma_3, \quad (6)$$

$\Psi = \Psi(p)$ being the orbit of the Killing field ξ_t passing through p . We can introduce a coordinate system adapted to the congruence $\xi_t = \partial_t$, and let γ_{ij} be the projected three-dimensional metric of Σ_3 . Suitable differential operators can be also defined on Σ_3 , starting from γ_{ij} , in such a way that a covariant derivative ∇ for the three vectors belonging to Σ_3 is defined (see, for details Fayos & Llosa (1982); Nouri-Zonoz (1999); Landau & Lifshitz (1971) and references therein).

¹ Greek indices run from 0 to 3, Latin indices run from 1 to 3; the space-time metric has signature $(1, -1, -1, -1)$, and we use units such that $G=c=1$; boldface letters refer to three dimensional vectors.

If we write the metric of a stationary space-time in the form

$$ds^2 = h \left(dx^0 - A_i dx^i \right)^2 - dl^2, \quad (7)$$

where

$$A_i \doteq -\frac{g_{0i}}{g_{00}}, \quad h \doteq g_{00}, \quad (8)$$

and

$$dl^2 = \left(-g_{ij} + \frac{g_{0i}g_{0j}}{g_{00}} \right) dx^i dx^j \doteq \gamma_{ij} dx^i dx^j, \quad (9)$$

it is possible to introduce the gravito-electric and gravito-magnetic fields, given respectively by

$$\mathbf{E}_g = -\nabla h^{1/2}, \quad (10)$$

$$\mathbf{B}_g = \nabla \times \mathbf{A}. \quad (11)$$

In this context, on the basis of an orthogonal decomposition in adapted coordinates, the three-vectors \mathbf{k} and \mathbf{f} , representing the projection of k^α, f^α on Σ_3 , can be taken to be equivalent to the contravariant components of k^α and f^α , respectively. Then, from equations (4-5), it is possible to write the three-dimensional equations

$$\nabla_{\mathbf{k}} \mathbf{k} = \mathbf{L} \times \mathbf{k} + (\mathbf{E}_g \cdot \mathbf{k}) \mathbf{k} \quad (12)$$

$$\nabla_{\mathbf{k}} \mathbf{f} = \mathbf{L} \times \mathbf{f} \quad (13)$$

where $\mathbf{L} = \mathbf{L}(\mathbf{E}_g, \mathbf{B}_g, \mathbf{k}, \mathbf{f})$ (see Fayos & Llosa (1982); Nouri-Zonoz (1999)).

Eqs. (12-13) show, in particular, that the polarization vector rotates with angular velocity \mathbf{L} along the projected geodesic. By carrying out explicit calculations, the angle of rotation around \mathbf{k} which expresses the gravitational Faraday rotation is given by

$$\alpha_g = -\frac{1}{2} \int_{sou}^{obs} \sqrt{h} \mathbf{B}_g \cdot d\mathbf{l}, \quad (14)$$

where the integral is evaluated from the source (emission point) to the observer, along the null geodesics whose tangent (spatial) vector is $\hat{\mathbf{k}}$, such that $d\mathbf{l} = \hat{\mathbf{k}} dl$.

It is useful to recall here the expression of the electro-magnetic Faraday rotation (Lorimer & Kramer (2005)):

$$\alpha_{Faraday} = \frac{4\pi e^3}{m^2 c^2 \omega^2} \int_{sou}^{obs} n B_{\parallel} dl, \quad (15)$$

where we have the physical quantities that describe the properties of the plasma where the wave propagates (n is the refraction index), the angular frequency ω of the radiation and B_{\parallel} , which is the component of the magnetic field along the line of sight. On comparing (14) and (15) we see that both depend on the component of the gravito-magnetic or magnetic field along the line of sight. There is a formal analogy, even though the effects are physically different since the gravitational Faraday rotation is a purely geometric effect, while the traditional Faraday rotation depends on the frequency of the light rays.

Formula (14) shows also that the gravitational Faraday rotation is an effect due to mass-current, i.e. to the rotation of the source of the gravitational field, so it is a purely

gravito-magnetic phenomenon, and it is null in space-times around non rotating sources.

As we said before, this effect was investigated in the past by many authors, in suitable weak field approximations. We are interested in the effect on light rays emitted by a pulsar orbiting a compact object: hence, we cannot apply here calculations outlined in Plebanski (1960), since their level of approximation is too low, and gives no rotation of the polarization vector unless light rays penetrate into rotating distributions of matter.

A better level of approximation was considered by Ishihara et al. (1988); Nouri-Zonoz (1999); Sereno (2005), who studied propagation of light rays outside the horizon of a rotating Kerr black hole. These authors agree on the right order of approximation needed, however there is some disagreement on numerical values. In particular, Sereno (2005) obtained for the gravitational rotation angle the expression

$$\alpha_g = -\mu \frac{\pi}{4} \frac{M J_{\parallel}}{\xi^3} \quad (16)$$

where μ is a parameter that quantifies the contribution of angular momentum to space-time curvature ($\mu = 1$ in GR), M is the mass of the source of gravitational field and J_{\parallel} is the component of its angular momentum along the line of sight, ξ is the projection in the plane of sight of the distance between the emission point and the source of the gravitational field.

In the following Section, under the hypothesis that, to a reasonable order of approximation, the space-time around a rotating compact object (i.e. a pulsar, or a black hole) can be described by the Kerr metric, we apply (16) in order to study the gravitational Faraday rotation on the light rays emitted by a pulsar orbiting the compact object.

Before going on, we notice that a better (or more realistic) approximation for describing the space-time around a rotating compact object such as a pulsar, is given by the metric obtained by Hartle & Thorne (1968). Since a neutron star's moment of inertia is larger than the one of a black hole of similar mass, the Hartle-Thorne metric could lead to a slightly larger gravitational Faraday rotation, however we do not expect that this can significantly change the order of magnitude of the effect.

3 GRAVITATIONAL FARADAY EFFECT IN A BINARY PULSAR SYSTEM

We use the notation of Figure 1 for the description of the pulsar orbit around the compact binary companion (see Straumann (2004)). We choose a first set of Cartesian coordinates $\{x, y, z\}$, with origin in the center of mass of the binary system, and such that the line of sight is parallel to the z axis. Then, we introduce another set of Cartesian coordinates $\{X, Y, Z\}$, with the same origin: the X axis is directed along the ascending node, the Z axis is perpendicular to the orbital plane. The angle between the x and X axes is Ω , the longitude of the ascending node, while the angle between the z and Z axes is i , the inclination of the orbital plane.

Let $\vec{x}_p = r_p \hat{x}_p$ be the vector describing the orbit of the pulsar (here and henceforth, the suffix p refers to the emitting pulsar, while c refers to its binary companion): it

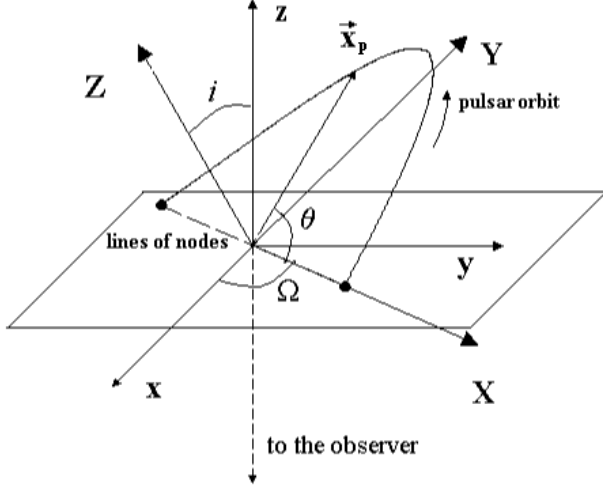


Figure 1. Notation used for describing the pulsar orbit.

is described by

$$\hat{\mathbf{x}}_p = \cos(\omega + \varphi) \hat{\mathbf{X}} + \sin(\omega + \varphi) \hat{\mathbf{Y}}, \quad (17)$$

in terms of the argument of the periastron, ω , and the true anomaly, φ . Let us pose

$$\theta \doteq \omega + \varphi, \quad (18)$$

for the sake of simplicity. Then, we use the notation

$$\vec{\mathbf{r}} \doteq \vec{\mathbf{x}}_p - \vec{\mathbf{x}}_c \quad (19)$$

to describe the position of the pulsar with respect to its companion, and we remember that we have, for the Keplerian problem

$$r = \frac{a(1 - e^2)}{1 + e \cos \varphi}, \quad (20)$$

where a is the semi-major axis of the relative motion and e is the eccentricity. The astronomical elements Ω , i , ω , a , e represent the Keplerian parameters.

Then, let $\vec{\mathbf{J}}$ be the angular momentum of the binary companion: its direction is determined by the angle $\lambda_c \doteq \hat{\mathbf{z}} \cdot \vec{\mathbf{J}}$, and η_c between the projection of the $\vec{\mathbf{J}}$ onto the plane of the sky and the ascending node of the binary orbit (see Figure 2).

As a consequence, we may write

$$\vec{\mathbf{J}} = \sin \lambda_c \cos(\Omega + \eta_c) \hat{\mathbf{x}} + \sin \lambda_c \sin(\Omega + \eta_c) \hat{\mathbf{y}} + \cos \lambda_c \hat{\mathbf{z}}. \quad (21)$$

The unit vector along the line of sight is $\hat{\mathbf{n}} = -\hat{\mathbf{z}}$, so that we have

$$J_{\parallel} = |\vec{\mathbf{J}}| (-\cos \lambda_c). \quad (22)$$

Furthermore since $\xi = |\hat{\mathbf{n}} \times (\vec{\mathbf{r}} \times \hat{\mathbf{n}})|$, from (17-19) and

$$\hat{\mathbf{n}} = -\cos i \hat{\mathbf{Z}} - \sin i \hat{\mathbf{Y}}, \quad (23)$$

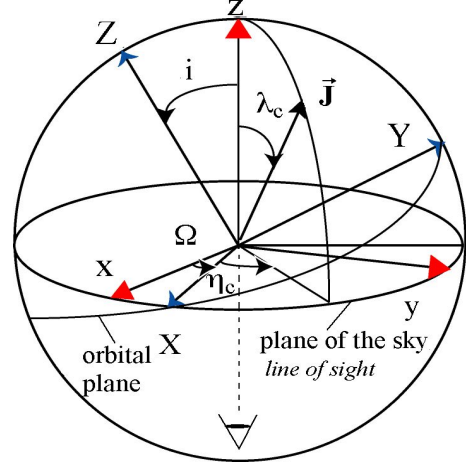


Figure 2. Notation and conventions for describing the pulsar orbit and the spin axis of the binary companion. The spin axis $\vec{\mathbf{J}}$ orientation is determined by the angles λ_c, η_c . The system $\{x, y, z\}$ is such that xy is the plane of sight, the $\{X, Y, Z\}$ system is such that XY is the orbital plane.

we have

$$\xi = r \sqrt{\cos^2 \theta + \sin^2 \theta \cos^2 i}. \quad (24)$$

Consequently, the rotation angle of the polarization vector (16), setting $\mu = 1$ as in GR, becomes

$$\alpha_g = \frac{\pi}{4} \frac{M |\vec{\mathbf{J}}|}{r^3} \frac{\cos \lambda_c}{(\cos^2 \theta + \sin^2 \theta \cos^2 i)^{3/2}}, \quad (25)$$

or, explicitly writing the equation of the orbit (20) and re-introducing the mean anomaly

$$\alpha_g = \frac{\pi}{4} \frac{G^2}{c^5} \frac{M |\vec{\mathbf{J}}|}{a^3 (1 - e^2)^3} \frac{\cos \lambda_c (1 + e \cos \varphi)^3}{(\cos^2(\omega + \varphi) + \sin^2(\omega + \varphi) \cos^2 i)^{3/2}}, \quad (26)$$

in physical units.

We see that the rotation angle depends on the orbital phase: this fact, could lead, in principle, to a way of detecting it.

4 DISCUSSION

In order to quantitatively evaluate the magnitude of the gravitational Faraday rotation for light rays emitted by a pulsar in a binary system, it is useful to write (26) in the form

$$\alpha_g = \mathcal{A} F(\varphi), \quad (27)$$

where

$$\mathcal{A} \doteq \frac{\pi}{4} \frac{G^2}{c^5} \frac{M |\vec{\mathbf{J}}| \cos \lambda_c}{a^3 (1 - e^2)^3}, \quad (28)$$

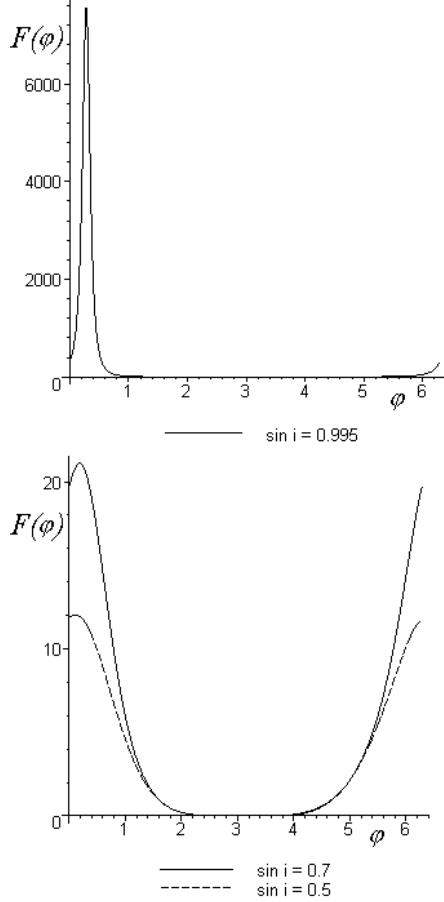


Figure 3. Variation of the phase $F(\varphi)$, along the pulsar orbit: above, the inclination of the orbit is the one measured in the double-pulsar PSR J0737-3039; below, two smaller values have been chosen.

might be thought of as an "amplitude", independent of the orbital phase, while

$$F(\varphi) \doteq \frac{(1 + e \cos \varphi)^3}{(\cos^2(\omega + \varphi) + \sin^2(\omega + \varphi) \cos^2 i)^{3/2}} \quad (29)$$

is a "phase" factor, explicitly depending on the anomaly φ .

For estimating \mathcal{A} , we consider, for instance, data coming from PSR J0737-3039 (Kramer et al. (2005)): accordingly, $a = 9 \times 10^5 \text{ Km}$, $e = 0.088$, $\omega = 75.85^\circ$, $\sin i = 0.995$, $M = 1.250 M_\odot$ (we consider light rays emitted by PSR J0737-3039 A, while it orbits PSR J0737-3039 B), and estimate $|\vec{J}| \simeq |\vec{J}_\odot|$. Since we don't know the orientation of the spin of PSR J0737-3039 B, we may suppose, for the sake of simplicity $\cos \lambda_c = 1$, which is the most favorable situation. Consequently, we obtain

$$\mathcal{A} \simeq 0.94 \times 10^{-18} \text{ rad}. \quad (30)$$

The function $F(\varphi)$ is plotted in Figure 3, for different values of the inclination. We see that, for orbits with great inclination, the effect grows as far as $\omega + \varphi \rightarrow \pi/2, 3\pi/2$, i.e. close to conjunction.

We may say that, provided that $J_\parallel \neq 0$, the effect is bigger for small orbits with great eccentricity and inclination. Actually, even though the peculiar dependence on the

orbital phase may give a chance to measure the rotation angle, in very favorable conditions, the overall effect remains very small, and furthermore, it is overwhelmed by the electromagnetic Faraday rotation (see, for instance, Demorest et al. (2004), and references therein).

However, it is interesting to point out that since the electromagnetic Faraday rotation (15) is proportional to the square of the wavelength of the radiation (inversely proportional to ω^2), the situation could be different in the case of short wavelength emission, such as X-rays.

To give a quantitative evaluation, we recall that the polarization position angle (PPA) can be written in the form (see Lorimer & Kramer (2005))

$$\alpha_{PPA}(\lambda) = \frac{\alpha_{Faraday}}{2} \equiv \lambda^2 \times RM, \quad (31)$$

where λ is the wavelength, and the rotation measure RM is defined by

$$RM = \frac{e^3}{2\pi m^2 c^4} \int_{sou}^{obs} n B_\parallel dl. \quad (32)$$

The rotation measures of the two pulsars A and B in the double system PSR J0737-3039 have been recently measured by Demorest et al. (2004), and the corresponding values are $-112.3 \pm 1.5 \text{ rad m}^{-2}$ and $-118 \pm 12 \text{ rad m}^{-2}$, respectively. On using these values, we may estimate the PPA of the X-ray emission from PSR J0737-3039 A. On the ground of the recent observations of the X-ray emissions from the double pulsar performed by McLaughlin et al. (2004) and Campana et al. (2004), we consider emission at 1 keV ($\lambda = 1.24 \times 10^{-9} \text{ m}$), which gives

$$\alpha_{PPA}(\lambda = 1.24 \times 10^{-9} \text{ m}) \simeq 1.72 \times 10^{-16} \text{ rad}. \quad (33)$$

In other words, if the other physical conditions are the same, the electromagnetic Faraday effect for X-rays is some 17 orders of magnitude smaller than for radio wavelengths: in these conditions, the purely geometrical frequency independent rotation, i.e. the gravitational Faraday rotation, can become relevant.

5 CONCLUSIONS

We have studied the gravitational Faraday rotation on light rays emitted by a pulsar, orbiting another compact object, such as a pulsar or a black-hole, whose gravitational field, to a reasonable order of approximation, can be described by the Kerr metric, of which we have considered the suitable weak-field limit.

In this phenomenon, gravito-magnetism plays a leading role, unlike what happens, for instance, when studying light bending or gravitational time delay, where it appears as a correction to the gravito-electric contribution.

The effect is a purely geometric one, contrary to the electromagnetic Faraday rotation, which depends on the frequency of the light rays; furthermore, it depends on the component of the angular momentum of the source of the gravitational field along the line of sight. So, when the latter is not null, a net rotation of the polarization plane is expected.

We have obtained a formula which relates the rotation angle to the orbital phase of the emitting pulsar, as well as to the parameters describing its orbit and to the orientation of the angular momentum of the binary companion.

Then, we have given numerical estimates of the effect, on the basis of the data of the double-pulsar system PSR J0737-3039. Even though the peculiar dependence on the orbital phase may give a chance to measure the rotation angle, the overall effect remains very small, and it is negligible with respect to today observational uncertainties. It is doubtful that, also in the future, it can be possible to measure it, since in such binary systems it is overwhelmed by the electromagnetic Faraday rotation.

The situation could be different and better in the case of an X-ray emission, even though continuous, from a double system containing a compact object. In that case in fact, since the electromagnetic Faraday rotation angle is proportional to the square of the wavelength of the radiation, for X-rays the electromagnetic Faraday effect is much smaller than for radiowaves. In practice the purely geometrical frequency independent rotation may emerge, provided the instruments are sensible enough to reveal it.

Anyway the effect could be of some relevance for a pulsar orbiting a non charged black hole or an accreting black hole, at least in principle. Radiation propagating close to the horizon would suffer relevant geometric effects and in the case of X-rays directly emitted from regions near to the horizon polarization phenomena would be extremely important. The peculiar modulation of the orientation of the polarization plane during the orbital motion could be an evidence that the unseen companion of a pulsar is a black-hole. With all this, it is not impossible to expect, in the foreseeable future, observational evidence of this effect.

ACKNOWLEDGMENTS

M.L.R acknowledges financial support from the Italian Ministry of University and Research (MIUR) under the national program ‘Cofin 2005’ - *La pulsar doppia e oltre: verso una nuova era della ricerca sulle pulsar*.

REFERENCES

- Burgay M. et al., Nature 426, 531 (2003)
 Broderick A., Blandford R., Mon. Not. Roy. Astron. Soc., 349, 994 (2004)
 Campana S. et al., Ap. J. 613, L53 (2004), astro-ph/0408157
 Connors, P. A. et al. Ap. J., 235, 224 (1980)
 Demorest P. et al., Ap. J. 615, L137 (2004), astro-ph/0402025
 Doroshenko O.V., Kopeikin S.M., Mon. Not. Roy. Astron. Soc. 274, 1029 (1995), astro-ph/9505065
 Dyer C.C., Shaver E.G., Ap. J. 390, L5 (1992)
 Faraoni V., Astron. Astrophys. 272, 385 (1993)
 Fayos F., Llosa J., Gen. Rel. Grav. 14, 865 (1982)
 Hartle J. B., Thorne K.S., Ap. J. 153, 807 (1968)
 Ishihara H., Takahashi M., Tomimatsu A. Phys. Rev. D 38, 472 (1988)
 Kopeikin S., Mashhoon B., Phys. Rev. D 65, 064025 (2002), gr-qc/0110101
 Kramer M. et al., in Proceedings of The 22nd Texas Symposium on Relativistic Astrophysics, Stanford University, December 2004 (2004), astro-ph/0503386
 Laguna P., Wolszczan A., Ap. J. 486, L27 (1997), astro-ph/9705054
 Landau L.D., Lifshitz E.M., The Classical Theory of Fields, Pergamon Press, New York (1971)
 Lorimer D., Kramer M., Handbook of Pulsar Astronomy, Cambridge University Press, Cambridge (2005)
 Lyne A. et al., Science 303, 1153 (2004)
 Mashhoon B., Gronwald F., Lichtenegger H.I.M., Lect. Notes Phys. 562, 83 (2001), gr-qc/9912027
 McLaughlin M.A. et al., Ap. J. 605, L41 (2004), astro-ph/0402518
 Nouri-Zonoz M., Phys. Rev. D 60, 024013 (1999)
 Plebanski J., Phys. Rev. 118, 1396 (1960)
 Rafikov R., Lai D., Phys. Rev. D 73, 063003, (2006), astro-ph/0512417
 Rafikov R., Lai D., Ap. J. 641, 438 (2006), astro-ph/0503461
 Ruggiero M.L., Tartaglia A., Il Nuovo Cimento B 117, 743 (2002), gr-qc/0207065
 Ruggiero M.L., Tartaglia A., Phys. Rev. D 72, 084939 (2005), gr-qc/0509098
 Sereno M., Mon. Not. Roy. Astron. Soc. 356, 381 (2005), astro-ph/0410015
 Straumann N., General Relativity, Springer, Berlin, (2004)
 Tartaglia A., Ruggiero M.L., Nagar A., Phys. Rev. D 71, 023003 (2005), gr-qc/0501059
 Wex N., Kopeikin S.M., Ap. J. 514, 388 (1999), astro-ph/9811052
 Will C.M., Theory and Experiment in Gravitational Physics, Cambridge University Press, Cambridge (1993)
 Will C.M., Living Rev. Relativity 9,3 (2006), <http://www.livingreviews.org/lrr-2006-3>