LONG-PERIOD OBJECTS IN THE EXTRASOLAR PLANETARY SYSTEMS 47 UMA AND 14 HER¹

ROBERT A. WITTENMYER, MICHAEL ENDL, WILLIAM D. COCHRAN McDonald Observatory, University of Texas at Austin, Austin, TX 78712

Accepted for publication in ApJ

ABSTRACT

The possible existence of additional long-period planetary-mass objects in the extrasolar planetary systems 47 UMa and 14 Her is investigated. We combine all available radial-velocity data on these stars, spanning up to 18 years. For the 47 UMa system, we show that while a second planet improves the fit to all available data, there is still substantial ambiguity as to the orbital parameters of the proposed planetary companion 47 UMa c. We also present new observations which clearly support a long-period companion in the 14 Her system. With a period of 6906 ± 70 days, 14 Her c may be in a 4:1 resonance with the inner planet. We also present revised orbital solutions for 7 previously known planets incorporating recent additional data obtained with the 2.7m Harlan J. Smith Telescope at McDonald Observatory.

Subject headings: stars: individual, 47 UMa, 14 Her – stars: planetary systems – extrasolar planets – techniques: radial velocities

1. INTRODUCTION

The longest-running radial-velocity surveys are now approaching time baselines of 16-18 years (Butler et al. 1996; Cochran et al. 1997). These surveys now achieve internal measurement precisions such that the signals from long-period giant planets ($P \gtrsim 10 \text{yr}$) are now entering the realm of detectability (Wittenmyer et al. 2006). For example, the High Resolution Spectrograph (HRS) on the Hobby-Eberly Telescope (HET) now has a velocity precision of 3-4 m s⁻¹ (Cochran et al. 2004), the Keck HIRES is achieving 1-2 m s⁻¹ since its 2004 CCD upgrade (Butler et al. 2006), and the HARPS instrument has demonstrated precision better than 1 m s⁻¹(Lovis et al. 2006). Of particular interest are putative multi-planet systems, wherein the residuals of a known-planet's orbit show Keplerian periodicity indicative of a distant giant planet companion in the system. Finding systems which contain long-period giant planets as well as planets in closer orbits will address important questions about the uniqueness of our own Solar System's architecture.

Long-period planet candidates have been reported for 47 UMa (P = 7.1 yr, Fischer et al. 2002), 55 Cancri (P = 12.4 yr, McArthur et al. 2004), HD 217107 (P > 7yr, Vogt et al. 2005), and HD 72659 (P = 9.9 yr, Butler et al. 2006). Of particular interest are systems which contain both short-period and long-period jovian planets. Such systems could provide clues to address the question of how the processes of planet formation and migration can result in both "hot" and "cold" Jupiters in the same planetary system.

In this paper, we present improved fits to the known planets in nine systems using all available data, and we investigate the possibility of additional long-period objects. In §2, we briefly describe the data acquisition and fitting procedure. The results are given in §3, including our solutions for seven additional planetary systems in the McDonald Observatory planet search program. All of our radial-velocity measurements for these objects are presented in Tables 5-14. In this paper, we use the terms "McDonald" to refer to data taken with the McDonald Observatory 2.7 m Harlan J. Smith (HJS) Telescope, and "HET" to refer to data taken with the 9.2 m Hobby-Eberly Telescope.

2. OBSERVATIONS AND DATA ANALYSIS

Data obtained from the McDonald Observatory planet search program (Endl et al. 2005) are discussed fully in Wittenmyer et al. (2006). Available published data were combined with the McDonald data to fit Keplerian orbits using GaussFit (Jefferys et al. 1987). GaussFit has the ability to allow the offsets between data sets to be a free parameter. Parameters of the primary stars considered are given in Table 1; masses, [Fe/H], and T_{eff} are from Santos et al. (2004), and the chromospheric activity index log R'_{HK} is derived from Ca II measurements from the McDonald Observatory spectra. For each object, we searched for periodic signals in the residuals to the known planet's orbit using the periodogram method (Lomb 1976; Scargle 1982). To assess the statistical significance of those periods, the false alarm probabilities (FAP) were calculated using the bootstrap randomization method detailed by Kürster et al. (1997) and Endl et al. (2002).

3. RESULTS AND DISCUSSION

The Keplerian orbital fits are shown in Figures 1-4, and the orbital parameters implied by those fits are given in Table 2. In computing the planetary minimum mass M sin *i* and semimajor axis *a*, the stellar masses derived by Santos et al. (2004) listed in Table 1 were used, with adopted uncertainties of 0.05 M_{\odot} .

3.1. 47 UMa (=HD 95128): Ambiguities concerning the second planet

Butler & Marcy (1996) first reported the 1090-day companion to 47 UMa using data from Lick Observa-

Electronic address: robw@astro.as.utexas.edu

¹ Based on observations obtained with the Hobby-Eberly Telescope, which is a joint project of the University of Texas at Austin, the Pennsylvania State University, Stanford University, Ludwig-Maximilians-Universität München, and Georg-August-Universität Göttingen.

tory. With additional velocity measurements over 13 years, Fischer et al. (2002) announced a long-period second planet, 47 UMa c, with a period of 2594 ± 90 days and a mass of 0.76 M_{Jup}. Naef et al. (2004) presented ELODIE observations of 47 UMa, and noted that the second planet was not evident in their data, which were fit well with a single Keplerian model.

We now fit four data sets for 47 UMa: Lick (Fischer et al 2002, N=91), ELODIE (Naef et al. 2004, N=44), 2.7m HJS telescope (N=35), and the Hobby-Eberly Telescope (HET, N=201). The HET data, which consist of multiple exposures per visit, were binned using the weighted mean value of the velocities in each visit. The quadrature sum of the rms about the mean and the mean internal error bar was adopted as the error bar of each binned point (N=63). The offset between the overlapping HJS and HET datasets was used to merge them into one, which was used in all fits. The one-planet fit (Model 1) and the residuals to that fit are shown in Figure 1. We emphasize that this fit includes all available published data, over a time span of more than 18 years, and includes 195 high-precision measurements obtained with the HET High-Resolution Spectrograph at 61 independent epochs, which are given in Table 6. The total rms about the combined one-planet fit is 10.4 m s^{-1} . The rms scatter about the one-planet fit for each of the four datasets is: Lick-10.7 m s⁻¹, ELODIE-13.0 m s⁻¹, HJS-13.5 m s⁻¹, HET-4.9 m s⁻¹. A periodogram of the residuals of all of the data to the 1-planet fit is shown in Figure 2. No clear peak rises above the noise level at any period between 2 and 10000 days; the total duration of the available data is now about 6900 days (18.3 years). While a peak is present at about 2212 days, close to the period reported for 47 UMa c by Fischer et al. (2002), its false-alarm probability (FAP) is 27.2%.

To further explore the possible presence of 47 UMa c, we fit all of the datasets with a two-planet model fixed at the parameters of Fischer et al. (2002) (Model 2), and then repeated the fit allowing all parameters to be free except for e and ω of the second planet (Model 3), which were fixed at 0.005 and 127° , respectively, after Fischer et al. (2002). No models achieved convergence with those two parameters free. The fit obtained by Model 3 is shown in the right panel of Figure 2. Model 2 had a reduced chi-square (χ^2_{ν}) of 5.81 and an rms of 12.7 m s⁻¹ about the fit, whereas Model 3 had a χ^2_{ν} of 2.11 and an rms of 8.4 m s⁻¹. For comparison, the one-planet fit (Model 1) had a χ^2_{ν} of 3.23 and an rms of 10.4 m s⁻¹. Noting that the poor fit of Model 2 was largely due to errors in the period of the inner planet, we re-did the fits allowing the parameters for the inner planet to be free while fixing those of the outer planet at the values reported by Fischer et al. (2002) (Model 4). The χ^2_{ν} of this fit was 2.68, with an rms of 10.2 m s⁻¹. These tests are summarized in Table 3. The free twoplanet (Model 3) fit was the best of the four, in terms of both the goodness-of-fit criterion (χ^2_{ν}) and the total rms scatter about the fits. The rms about the individual datasets for this fit is the following: Lick–8.0 m s⁻¹, ELODIE–11.1 m s⁻¹, HJS–10.1 m s⁻¹, HET–5.3 m s⁻¹. The parameters for the 47 UMa planetary system given in Table 2 are those obtained by Model 3. Although the best-fit set of parameters obtained a period of 7586 days for the outer planet, there is no corresponding peak on

the periodogram shown in Figure 2. However, the periodogram method is not as reliable when the periodic signal approaches or exceeds the total duration of observations, as is the case here, where the total time baseline is 6942 days. We note that we have been able to reproduce the result of Fischer et al. (2002) by this method; i.e. a periodogram analysis of the Lick data alone after removing 47 UMa b revealed a strong peak at 2083 days, but still with a FAP of 0.15%. We are also able to recover the Fischer et al. (2002) parameters of 47 UMa c from the Lick data alone. Since the total time coverage of the Lick data presented in Fischer et al. (2002) is 5114 days (14 yr), an analysis of those data alone is not adequate to fully constrain the 7586-day period obtained by our best-fit model which adds four years to the total duration of observations. It is possible that the shorter period for 47 UMa c reported by Fischer et al. (2002) is an alias of the true period; at present, our fits indicate that period to be about three times longer, but with substantial uncertainty.

To further test the methods by which we conclude that the parameters of 47 UMa c reported by Fischer et al. (2002) are dubious, we performed some Monte Carlo simulations. From each of the three data sets considered in the fits described above, we generated 1000 simulated sets of velocities consisting of a Keplerian signal plus $7~{\rm m~s^{-1}}$ of Gaussian noise for each of the two planets. The parameters for the inner planet were those listed in Table 2, and those of the outer planet were those of Fischer et al. (2002). These simulated datasets retained the times of observation and the error bars of the originals. The simulated data were then fit with a one-planet model exactly as described above, then the residuals of the one-planet fit were examined by the periodogram method, to determine whether the signal of the second planet was recovered. The criteria for recovery were that the period of the second planet had to be detected correctly and with a FAP of less than 0.1%. This FAP was computed using the analytic FAP formula of Horne & Baliunas (1986). Of the 1000 trials, only 6 did not result in a successful recovery of the signal of the second planet. The correct period was recovered 999 times, and the FAP exceeded 0.1% only 5 times; the worst FAP was 0.24%. For comparison, the analytic FAP of the 2212-day peak in the residuals of the 1-planet fit is 1.7%, a factor of 7 higher. These results indicate that our method should have been able to detect the signal of 47 UMa c, had it been present with the parameters given by Fischer et al. (2002) and Butler et al. (2006). We conclude that while an additional long-period object may be present, the data currently available do not provide sufficient evidence for an orbital solution.

3.2. 14 Her (=HD 145675): Evidence for an outer companion

Thirty-five radial-velocity measurements of 14 Her (=HD 145675) obtained at McDonald Observatory were combined with published data from Keck HIRES (Butler et al. 2006) and ELODIE (Naef et al. 2004). The fit to the combination of these three data sets is shown in Figure 3, and the system parameters implied by that fit are given in Table 2. It is evident from Figure 3 that the single Keplerian fit is inadequate (rms=13.0 m s⁻¹); indeed, the residuals to the fit show a clear curvature.

Naef et al. (2004) noted an upward linear velocity trend of $3.6\pm0.3 \text{ m s}^{-1} \text{ yr}^{-1}$ in their observations which covered the time interval 1994 to 2003, but the Keck data of Butler et al. (2003) indicated no such trend. When the complete 12 yr duration of observations is examined, we see that those Keck data were serendipitously obtained during a period of relatively constant residual velocity, and the more recent McDonald data are now indicating a downward trend. Fitting a double-Keplerian model (Figure 4) with T_0 for the outer body fixed at 2449100.0 yields an eccentricity consistent with zero: $e = 0.02 \pm 0.06$. Fixing the eccentricity of 14 Her c at 0.0 gives a minimal orbit solution with period $P = 6906 \pm 70$ days, and a velocity semi-amplitude $K = 24.5 \pm 1.4 \text{ m s}^{-1}$. These orbital elements imply a minimum mass M sin i=2.1 M_{Jup} at a semimajor axis of 6.9 AU. This represents the lowest possible mass and the shortest period for the outer companion. The rms scatter about the three data sets is as follows: ELODIE -10.4 m s^{-1} , Keck -2.9m s⁻¹, McDonald – 5.8 m s⁻¹. The total rms about this two-planet fit is 8.4 m s⁻¹, with a χ^2_{ν} of 1.67. The minimal orbit proposed above for 14 Her c has a periastron distance of 6.2 AU, and 14 Her b has an apastron distance of 3.76 AU. The orbit of 14 Her c, at a large semimajor axis with a small eccentricity, is similar to that of HD 72659b (Butler et al. 2003) and HD 50499b (Vogt et al. 2005). We emphasize that such fits are preliminary, and are only given in order to place a lower limit on the period and mass of this object. Goździewski et al. (2006) performed dynamical simulations of the 14 Her system, and proposed the existence of 14 Her c based on fits to data from Butler et al. (2003) and Naef et al. (2004). The two most-favored models had 14 Her c near the 3:1 or 6:1 mean-motion resonance (MMR), which coincided with highly stable orbital configurations as determined by their dynamical simulations. The preliminary fit obtained in this work suggests a 4:1 resonance for 14 Her c. We attempted to fit a double-Keplerian model with 14 Her c fixed at the 3:1 MMR parameters

substantially worse fit $(\chi^2_{\nu} = 2.2)$. An upper limit on the mass of 14 Her c can be estimated from the results of adaptive-optics (AO) imaging by Luhman & Javawardhana (2002), who used the Keck II AO system to search for companions to 25 extrasolar planet-host stars. No candidate companions were found around 14 Her, and the detection limits derived from their study exclude stellar-mass objects objects at orbital separations $\gtrsim 9$ AU (see Luhman & Jayawardhana 2002, their Fig. 10). A similar study by Patience et al. (2002) using the Lick AO system also excluded stellar-mass objects beyond about 12.7 AU. We can therefore use the upper limit provided by Luhman & Jayawardhana (2002) and our lower bound to constrain the mass of the outer companion between about 2.1 and 80 M_{Jup} . A more definitive statement on its nature, of course, requires many more years of observations, until a second velocity turnaround is confirmed. The large separation implied by these data make 14 Her an attractive target for future direct imaging attempts and for astrometric follow-up. The astrometric perturbation due to 14 Her c would be $\alpha = 0.9$ mas, using the minimal orbit solution given above. For $\sin i=0.5$,

indicated in Goździewski et al. (2006), but obtained a

3.3. Revised orbital parameters for 7 additional systems

The addition of new data from the HJS Telescope presented in this paper, and the use of multiple independent data sets in fitting Keplerian orbits, have generally improved the precision of the derived planetary parameters by 25-50%. In particular, the precision of the orbital periods have been improved by the addition of new data, due to the increased number of orbits now observed. In this section, we briefly describe the results of our combined fits for seven additional systems for which the revised orbital solutions are in agreement with previously published results. Our parameters are within 2σ of previous values except for T_0 and ω of v And c, and P and ω of v And d, which differ from Butler et al. (2006) by between 2.7 and 3.8 sigma.

The inner planet of HD 217107, with a period of 7.1 days, was first reported in Fischer et al. (1999), and additional CORALIE data supporting this discovery were published by Naef et al. (2001). A shallow parabolic trend in the residuals was noted by Fischer et al. (2001). Vogt et al. (2005) used more recent Keck data to postulate an outer companion with P > 7 years. However, this object has not completed a full orbit, and hence there is a wide range of possible solutions. Wright et al. (2005) revised the period of HD 217107c to 20,140 days (55 years), and Vogt et al. (2005) give a period of 3150 days; our fits with the short period improved χ^2_{ν} by only 0.07 over the long period. We fit four datasets for HD 217107: Lick (Fischer et al. 1999), CORALIE (Naef et al. 2001), Keck (Vogt et al. 2005), and 20 observations from McDonald. We fit a double-Keplerian model using the parameters for planet c from Vogt et al. (2005) as a starting point for the least-squares fitting procedure. The rms of this double-Keplerian fit is 9.0 m s^{-1} , and the results are given in Table 2. The resulting parameters are in agreement with Vogt et al. (2005) to within 2σ . Vogt et al. (2005) performed separate fits to the Lick and Keck data and commented on the high degree of uncertainty in the parameters of HD 217107c. The combined fits given in this work support the \sim 3150-day period reported by Vogt et al. (2005), but the uncertainties remain large. At present, no definitive statements can be made until this object completes a significant fraction of an orbit, or until such time as it can be detected via direct imaging or astrometry, techniques which are well-suited to very long-period objects.

The three planets around v And (=HD 9826) were fit with a triple-Keplerian model, combining the Lick data of Butler et al. (2006) and the Advanced Fiber Optic Echelle (AFOE) data of Butler et al. (1999) with 41 observations from McDonald. Lick data preceding the Hamilton spectrometer upgrade (1995 February) were excluded following Butler et al. (1997). The total rms about the fit is 14.6 m s⁻¹. As shown in Table 4, analysis of the residuals to a triple-Keplerian fit resulted in only a marginally significant periodicity at 2000 days (FAP=0.4%).

Marcy et al. (1999) first detected the inner companion to HD 168443 using the HIRES spectrograph on Keck I. The outer 4.8-yr planet was then reported in Marcy et al. (2001) and confirmed by Udry et al. (2002). A two-planet fit to the McDonald data combined with that of Butler et al. (2006) and Udry et al. (2002) yields an rms of 9.5 m s⁻¹. The parameters given in Table 2 are in agreement with those of Butler et al. (2006) within 2σ . Periodogram analysis of the residuals to the double-Keplerian fit revealed a 63-day periodicity with a FAP of 0.12% (Table 4). Performing the same analysis on the three datasets separately, however, showed no enhanced power at that period. Additionally, the period of the inner planet is 58 days, preventing any object in a 63-day orbit.

The following five planets showed no residual periodicities of interest. The hot Jupiter orbiting HD 179949 was found by the Anglo-Australian Planet Search program using the 3.9m Anglo-Australian Telescope (AAT) (Tinney et al. 2001). The rms about the combined fit is 11.5 m s^{-1} , and the fitted parameters agree with those of Butler et al. (2006) to within 1σ . For 16 Cyg B (=HD 186427), data from the discovery paper (Cochran et al. 1997) and Lick data from Butler et al. (2006) were combined with 37 additional measurements from McDonald Observatory. The rms about the combined fit is 10.6 m s^{-1} , and the orbital elements are within 2σ of those given in Butler et al. (2006). For HD 195019b, Lick data from Butler et al. (2006) were combined with 19 McDonald observations. The rms about the combined fit is 15.8 m s⁻¹, and the parameters agree with those of Butler et al. (2006) within 2σ . For HD 210277b, data from Butler et al. (2006) and Naef et al. (2001) were combined with 21 measurements from McDonald. The rms about the combined fit is 6.8

- Baliunas, S. L., Henry, G. W., Donahue, R. A., Fekel, F. C., & Soon, W. H. 1997, ApJ, 474, L119
- Benedict, G. F., et al. 2006, AJ, in press
- Butler, R. P., & Marcy, G. W. 1996, ApJ, 464, L153 Butler, R. P., Marcy, G. W., Williams, E., McCarthy, C., Dosanjh, P., & Vogt, S. S. 1996, PASP, 108, 500
- Butler, R. P., Marcy, G. W., Williams, E., Hauser, H., & Shirts, P. 1997, ApJ, 474, L115
- Butler, R. P., Marcy, G. W., Fischer, D. A., Brown, T. M., Contos, A. R., Korzennik, S. G., Nisenson, P., & Noyes, R. W. 1999, ApJ, 526, 916
- Butler, R. P., Marcy, G. W., Vogt, S. S., Fischer, D. A., Henry, G. W., Laughlin, G., & Wright, J. T. 2003, ApJ, 582, 455
- Butler, R. P., et al. 2006, ApJ, 646, 505
- Cochran, W. D., et al. 2004, ApJ, 611, L133
- Cochran, W. D., Hatzes, A. P., Butler, R. P., & Marcy, G. W. 1997, ApJ, 483, 457
- Endl, M., Cochran, W. D., Hatzes, A. P., & Wittenmyer, R. A. 2005, Revista Mexicana de Astronomia y Astrofisica Conference Series, 23, 64
- Endl, M., Kürster, M., Els, S. H. A. P., Cochran, W. D., Dennerl, K., Döbereiner, S. 2002, A&A, 392, 671
- Fischer, D. A., et al. 2003, ApJ, 586, 1394
- Fischer, D. A., Marcy, G. W., Butler, R. P., Laughlin, G., & Vogt, S. S. 2002, ApJ, 564, 1028
- Fischer, D. A., Marcy, G. W., Butler, R. P., Vogt, S. S., Frink, S., & Apps, K. 2001, ApJ, 551, 1107
- Fischer, D. A., Marcy, G. W., Butler, R. P., Vogt, S. S., & Apps, K. 1999, PASP, 111, 50
- Ford, E. B. 2005, AJ, 129, 1706
- Goździewski, K., Konacki, M., & Maciejewski, A. J. 2006, ApJ, 645.688
- Horne, J. H., & Baliunas, S. L. 1986, ApJ, 302, 757
- Jefferys, W. H., Fitzpatrick, M. J., & McArthur, B. E. 1987, Celestial Mechanics, 41, 39

m s⁻¹, and the planetary parameters agree with those of Butler et al. (2006) to within 2σ .

4. SUMMARY

We have combined new radial-velocity observations from McDonald Observatory with previously published data to improve the precision of the orbital parameters for 9 planetary systems. The largest data set yet assembled on 47 UMa indicates no statistically significant signal attributable to a second planet in the system. We have examined the residuals to our Keplerian fits, and for the case of 14 Her, we find clear evidence for a distant outer companion, which appears to be in a 4:1 resonance with the inner planet.

This research was supported by NASA grants NNG04G141G and NNG05G107G. R.W. acknowledges support from the Sigma Xi Grant-in-Aid of Research and the Texas Space Grant Consortium. We are grateful to Barbara McArthur for her assistance with Gauss-Fit software, and to G. F. Benedict for helpful discussions on astrometry. This research has made use of NASA's Astrophysics Data System (ADS), and the SIM-BAD database, operated at CDS, Strasbourg, France. The Hobby-Eberly Telescope (HET) is a joint project of the University of Texas at Austin, the Pennsylvania State University, Stanford University, Ludwig-Maximilians-Universität München, and Georg-August-Universität Göttingen The HET is named in honor of its principal benefactors, William P. Hobby and Robert E. Eberly.

REFERENCES

- Kürster, M., Schmitt, J. H. M. M., Cutispoto, G., & Dennerl, K. 1997, A&A, 320, 831
- Lomb, N. R. 1976, Ap&SS, 39, 447
- Lovis, C., et al. 2006, Nature, 441, 305
- Luhman, K. L., & Jayawardhana, R. 2002, ApJ, 566, 1132
- Marcy, G. W., Butler, R. P., Vogt, S. S., Fischer, D., & Liu, M. C. 1999, ApJ, 520, 239
- Marcy, G. W., et al. 2001, ApJ, 555, 418 Marcy, G. W., Butler, R. P., Fischer, D. A., Laughlin, G., Vogt, S. S., Henry, G. W., & Pourbaix, D. 2002, ApJ, 581, 1375
- McArthur, B. E., et al. 2004, ApJ, 614, L81
- Naef, D., Mayor, M., Beuzit, J. L., Perrier, C., Queloz, D., Sivan, J. P., & Udry, S. 2004, A&A, 414, 351
- Naef, D., Mayor, M., Pepe, F., Queloz, D., Santos, N. C., Udry, S., & Burnet, M. 2001, A&A, 375, 205
- Noyes, R. W., Jha, S., Korzennik, S. G., Krockenberger, M., Nisenson, P., Brown, T. M., Kennelly, E. J., & Horner, S. D. 1997, ApJ, 483, L111
- Patience, J., et al. 2002, ApJ, 581, 654
- Perrier, C., Sivan, Naef, D., Beuzit, J. L., Mayor, M., Queloz, D., & Udry, S. 2003, A&A, 410, 1039
- Santos, N. C., Israelian, G., & Mayor, M. 2004, A&A, 415, 1153
- Scargle, J. D. 1982, ApJ, 263, 835
- Sozzetti, A. 2005, PASP, 117, 1021
- Tinney, C. G., Butler, R. P., Marcy, G. W., Jones, H. R. A., Penny, A. J., Vogt, S. S., Apps, K., & Henry, G. W. 2001, ApJ, 551, 507 Udry, S., Mayor, M., Naef, D., Pepe, F., Queloz, D., Santos, N. C.,
- & Burnet, M. 2002, A&A, 390, 267 Vogt, S. S., Butler, R. P., Marcy, G. W., Fischer, D. A., Henry,
- G. W., Laughlin, G., Wright, J. T., & Johnson, J. A. 2005, ApJ, 632, 638
- Wittenmyer, R. A., Endl, M., Cochran, W. D., Hatzes, A. P., Walker, G. A. H., Yang, S. L. S., & Paulson, D. B. 2006, AJ, 132, 177

Wright, J. T., Butler, R. P., Marcy, G. W., Vogt, S. S., Fischer, D. A., Rinney, C. G., & Jones, H. R. A. 2005, Protostars and Planets V, 8605

TABLE 1 Stellar Parameters

Star	Spec. Type	Mass (M $_{\odot}$)	[Fe/H]	T_{eff} (K)	$\log R'_{HK}$
v And	F8V	1.30	$0.13 {\pm} 0.08$	6212 ± 64	-5.01
47 UMa	G1V	1.07	$0.06 {\pm} 0.03$	5954 ± 25	-5.04
14 Her	K0V	0.90	$0.43 {\pm} 0.08$	5311 ± 87	-5.06
HD 168443	G5	0.96	$0.06 {\pm} 0.05$	5617 ± 35	-5.14
HD 179949	F8V	1.28	$0.22 {\pm} 0.05$	6260 ± 43	-4.75
16 Cyg B	G3V	0.99	$0.08 {\pm} 0.04$	5772 ± 25	-5.03
HD 195019	G3IV-V	1.06	$0.08 {\pm} 0.04$	5842 ± 13	-4.89
HD 210277	G0V	0.92	$0.19{\pm}0.04$	5532 ± 14	-5.11
HD 217107	G8IV	1.02	$0.37 {\pm} 0.05$	5646 ± 26	-5.13

TABLE 2 Keplerian Orbital Solutions

Planet	Period (days)	T_0 (JD-2400000)	е	ω (degrees)	${ m K} m (m~s^{-1})$	$\begin{array}{l} \mathrm{M} \sin i \\ \mathrm{(M_{Jup})} \end{array}$	$^{a}_{(\mathrm{AU})}$
v And b v And c v And d 47 UMa b 47 UMa c ^a 14 Her b HD 168443 b HD 168443 c HD 179949 b 16 Cyg B b HD 195019 b	$\begin{array}{c} 4.61708 {\pm} 0.00006\\ 241.52 {\pm} 0.21\\ 1274.6 {\pm} 5.0\\ 1083.2 {\pm} 1.8\\ 7586 {\pm} 727\\ 1773.4 {\pm} 2.5\\ 58.1112 {\pm} 0.0009\\ 1765.8 {\pm} 2.2\\ 3.09250 {\pm} 0.00003\\ 799.5 {\pm} 0.6\\ 18.2008 {\pm} 0.0003\\ \end{array}$	$\begin{array}{c} 50001.8\pm0.4\\ 50149.7\pm3.3\\ 50074\pm16\\ 50173\pm65\\ 52134\pm146\\ 51372.7\pm3.6\\ 50047.45\pm0.04\\ 50255\pm4\\ 51793.98\pm0.29\\ 50539.3\pm1.6\\ 50003.1\pm0.8\\ 50003.0\pm0.6\\ 500000.0\pm0.6\\ 5000000.0\pm0.6\\ 500000.0\pm0.6\\ 500000.0\pm0.6\\ 5000000.0\pm0.6\\ 5000000.0\pm0.6\\ 5000000.0\pm0.6\\ 5000000.0\pm0.6\\ 5000000000000000000000000000000000000$	$\begin{array}{c} 0.029 \pm 0.013 \\ 0.254 \pm 0.016 \\ 0.242 \pm 0.017 \\ 0.049 \pm 0.014 \\ 0.005 \ (\text{fixed}) \\ 0.369 \pm 0.005 \\ 0.530 \pm 0.005 \\ 0.222 \pm 0.003 \\ 0.022 \pm 0.014 \\ 0.689 \pm 0.011 \\ 0.014 \pm 0.004 \end{array}$	$\begin{array}{c} 46\pm 29\\ 232.4\pm 4.9\\ 258.5\pm 5.4\\ 111\pm 22\\ 127 \ (fixed)\\ 22.6\pm 0.9\\ 172.7\pm 0.2\\ 64.6\pm 0.8\\ 183\pm 34\\ 83.4\pm 2.1\\ 239\pm 16\\ 239\pm 16\end{array}$	$\begin{array}{c} 71.1\pm1.0\\ 56.1\pm1.2\\ 64.1\pm1.1\\ 49.3\pm1.0\\ 13.3\pm1.4\\ 90.0\pm0.5\\ 476.0\pm1.0\\ 299.2\pm1.0\\ 112.8\pm1.6\\ 51.2\pm1.1\\ 272.8\pm1.0\\ $	$\begin{array}{c} 0.69 {\pm} 0.03 \\ 1.98 {\pm} 0.09 \\ 3.95 {\pm} 0.16 \\ 2.60 {\pm} 0.13 \\ 1.34 {\pm} 0.22 \\ 4.64 {\pm} 0.19 \\ 7.48 {\pm} 0.27 \\ 16.87 {\pm} 0.64 \\ 0.95 {\pm} 0.04 \\ 1.68 {\pm} 0.07 \\ 3.67 {\pm} 0.13 \end{array}$	$\begin{array}{c} 0.059 {\pm} 0.001 \\ 0.83 {\pm} 0.01 \\ 2.51 {\pm} 0.04 \\ 2.11 {\pm} 0.04 \\ 7.73 {\pm} 0.58 \\ 2.77 {\pm} 0.05 \\ 0.290 {\pm} 0.005 \\ 2.84 {\pm} 0.05 \\ 0.045 {\pm} 0.001 \\ 1.68 {\pm} 0.03 \\ 0.138 {\pm} 0.002 \\ \end{array}$
HD 210277 b HD 217107 b HD 217107 c	442.1 ± 0.4 7.12689 ± 0.00005 3352 ± 157	50988.2 ± 1.6 49998.50 ± 0.04 50921 ± 84	0.472 ± 0.011 0.132 ± 0.005 0.537 ± 0.026	118.2 ± 1.9 22.7 ±2.0 164 (fixed)	39.5 ± 0.5 140.6 ± 0.7 39.8 ± 6.4	1.23 ± 0.05 1.33 ± 0.05 2.50 ± 0.48	1.10 ± 0.02 0.073 ± 0.001 4.41 ± 0.21

 $^{\rm a}{\rm Results}$ for 47 UMa from Model 3 in Table 3.

Parameter	Model 1	Model 2^{a}	Model 3^{b}	Model 4^{c}
P_b (days)	1078.3	1089.0	1083.2	1073.1
T_b (JD-2400000)	52391	50356	50173	50148
e_b	0.088	0.061	0.049	0.028
ω_b (degrees)	127	171.8	111	100
$K_b \ ({\rm m \ s^{-1}})$	46.7	49.3	49.3	50.2
P_c (days)		2594	7586	2594
$T_c (JD-2400000)$		51363.5	52134	51363.5
e_c		0.005	0.005	0.005
$\omega_c \text{ (degrees)}$		127	127	127
$K_c ({\rm m}{\rm s}^{-1})$		11.1	13.3	11.1
$rms (m s^{-1})$	10.4	12.7	8.4	10.2
$\chi^2_{ u}$	3.23	5.81	2.11	2.68

TABLE 347 UMA ORBITAL SOLUTIONS

 $^{\rm a}{\rm All}$ parameters fixed at those of Fischer et al. (2002)

^bAll parameters free except for e_c and ω_c ^cOnly parameters for planet c fixed at those of Fischer et al. (2002)

TABLE 4 Periodogram Analysis

Star	Period (days)	FAP^{a}
v And	2000.0	0.004
47 UMa	2212	0.272
14 Her^{b}	2.37	0.118
HD 168443	63.37	0.001
HD 179949	32.05	0.023
16 Cyg B	2.32	0.895
HD 195019	41.60	0.045
HD 210277	15.50	0.392
${ m HD}~217107^{ m b}$	485.44	0.332

^a10000 bootstraps. ^bResiduals obtained from 2-planet fit.

JD-2400000	Velocity (m s^{-1})	Uncertainty (m s^{-1})
51452.86152	-13.8	9.2
51452.80152 51452.86540	-13.8	$\frac{9.2}{13.4}$
51402.80540 51504.69248	-5.0	8.1
51530.78235	-22.2	9.4
51532.65475	-16.0	10.8
51557.64589	26.8	7.7
51750.96883	113.1	10.6
51775.91401	-54.7	8.1
51778.93251	63.8	9.8
51809.77554	-62.0	8.6
51859.76793	-50.3	6.8
51861.85297	96.7	7.1
51861.85893	96.1	7.7
51862.79111	91.5	11.9
51862.79735	68.8	10.1
51918.75978	5.0	8.7
51918.76434	23.1	9.5
51920.67309	46.5	6.9
51946.68903	23.8	14.3
51987.57597	6.3	9.1
52142.87690	55.5	9.3
52218.75362	-63.5	9.6
52249.68686	-6.3	8.5
52329.57235	-125.9	8.7
52495.93509	-151.8	14.9
52539.84157	-104.7	9.3
52539.84425	-113.3	9.4
52577.85533	5.0	8.5
52619.75862	44.4	8.5
52933.79237	102.3	10.4
52933.79503	92.7	9.8
52958.68304	-5.6	9.1
53015.67064	28.9	8.2
53035.57199	-20.0	7.0
53394.63389	77.3	10.2
53394.64950	85.3	10.0
53394.65545	76.5	10.8
53632.91257	-106.3	9.2
53690.78040	-29.4	$10.0 \\ 13.4$
53691.77259 53746.71222	-130.3 -150.9	13.4 8.3
00/40./1222	-100.9	8.3

TABLE 5 HJS Telescope Radial Velocities for v And (=HD 9826)

JD-2400000	Velocity (m s^{-1})	Uncertainty (m s^{-1})
51010.62898	51.6	6.4
51212.97474	-10.8	5.5
51240.81250	-7.3	6.2
51274.78993	-11.2	5.4
51326.70558	-22.4	6.2
51504.95996	-42.2	6.0
51530.01978	-29.4	6.9
51555.94972	-25.5	5.8
51655.74023	5.8	5.8
51686.75156	-6.7	6.5
51750.60418	2.0	6.6
51861.01895	53.7	6.9
51917.93086	47.5	7.1
51987.85527	47.8	8.5
52004.83235	59.7	6.0
52039.77936	54.8	7.5
52116.60554	39.4	7.6
52249.00010	9.5	7.6
52303.89238	-9.6	5.5
52305.84757	-11.8	6.1
52327.86285	12.3	16.6
52353.85949	-12.9	7.7
52661.95399	-24.9	5.4
53017.93695	61.5	7.5
53069.76686	60.7	6.4
53692.03243	-49.7	8.1
53748.89147	-47.9	6.0
53787.91198	-35.2	6.3
53805.88756	-29.3	5.6
53809.80777	-30.8	6.1
53805.88756	-29.3	5.6
53809.80777	-30.8	6.1
53787.91198	-35.2	6.3
53861.74397	-17.1	6.1
53909.61977	13.8	7.0

TABLE 6 HJS Telescope Radial Velocities for 47 UMa (=HD 95128)

TABLE 7 HET RADIAL VELOCITIES FOR 47 UMA (=HD 95128)

JD-2400000	Velocity (m s ^{-1})	Uncertainty (m s ^{-1})
53313.99225	61.3	1.5
53313.99417 53313.99608		1.6 1.7
53314.99012	56.2	1.7
53314.99203	59.9	1.3
53317.98891 52217 00082	48.4 48.4	1.6 1.4
53317.99082 53317.99273	48.4 47.5	1.4
53334.94873	48.2	1.4
$53334.95296 \\53334.95591$	50.9	1.4
53335.94413	$54.0 \\ 52.8$	1.4 1.4
53335.94708	54.5	1.4
53335.95003	54.5	1.3 2.0
$53338.92569 \\ 53338.92756$	$57.9 \\ 53.0$	2.0 3.1
53338.92947	46.4	2.1
$53338.93800 \\ 53338.93991$	$45.0 \\ 48.6$	$1.9 \\ 1.9$
53338.94181	48.0 57.3	1.9
53338.94426	52.2	1.9
53338.94617	46.5	1.8
$53338.94808 \\ 53340.91533$	$47.7 \\ 58.2$	1.9 1.4
53340.91724	53.0	1.5
53340.91915 53346.92015	$58.0 \\ 50.0$	$1.4 \\ 1.5$
53346.92015 53346.92207	50.0 50.6	1.5
53346.92398	51.7	1.3
53348.90749	$51.3 \\ 56.8$	$1.6 \\ 1.6$
53348.90939 53348.91131	50.8 52.4	1.0
53350.91699	51.9	1.4
53357.87818	39.1	1.8
$53357.88009 \\ 53357.88200$	50.8 40.8	1.8 1.6
53359.87351	46.6	2.2
53359.87542 53359.87733	$43.8 \\ 48.4$	2.1 2.1
53365.86302	48.4 39.9	$\frac{2.1}{1.9}$
53365.86489	48.7	2.1
53365.86678 53367.86198	$\begin{array}{c} 47.2\\ 49.4\end{array}$	$2.0 \\ 1.8$
53367.86389	45.4	1.8
53367.86580	43.7	1.8
$53371.85542 \\ 53371.85733$	$32.8 \\ 41.6$	$ \begin{array}{c} 1.8 \\ 2.5 \end{array} $
53371.85925	41.8	1.7
53373.85759	40.9	2.1
$53373.85950 \\ 53389.79570$	$32.0 \\ 42.8$	4.0 2.0
53389.79762	37.9	2.0
53389.79953	35.2	1.9
53391.79094 53391.79285	$35.3 \\ 36.6$	2.0 2.1
53391.79200 53391.79477	34.5	2.1 1.8
53395.77629	42.2	1.8
53395.77819 53395.78010	$32.7 \\ 42.7$	$ \begin{array}{c} 1.8 \\ 1.9 \end{array} $
53400.99279	42.7 33.2	1.9
53400.99470	28.6	1.7
53400.99661 53408.76776	$26.1 \\ 37.1$	$1.7 \\ 1.9$
53408.76968	30.5	2.1
53408.77158	29.1	2.2
53414.72643 53414.72832	$28.5 \\ 34.6$	$2.1 \\ 2.0$
53414.72032 53414.73023	33.9	1.9
53416.70849	29.2	2.2
$53416.71038 \\ 53416.71231$	$31.4 \\ 33.6$	2.1 2.1
53410.71231 53421.93924	23.3	2.1 1.3
53421.94115	25.9	1.4
$53421.94306 \\ 53423.70290$	$\begin{array}{c} 24.6 \\ 29.4 \end{array}$	$1.4 \\ 1.3$
53423.70290 53423.70481	29.4 26.5	1.5
53423.70672	23.0	1.4
53432.90612 53432.90802	$21.4 \\ 18.9$	$1.3 \\ 1.3$
00402.00002	10.9	1.0

JD-2400000	Velocity (m s^{-1})	Uncertainty (m s ^{-1})
51329.82953	154.3	7.4
51358.76587	148.8	6.5
51417.72632	127.8	7.5
51449.62644	106.7	6.9
51656.89886	11.7	7.3
51689.69367	-0.5	7.2
51750.74058	-0.8	8.0
51777.71797	-20.2	6.7
51809.60771	-21.1	6.8
52037.88607	-31.4	7.0
52115.73144	-35.1	7.1
52145.70159	-23.4	7.7
52181.62915	-23.7	7.1
52354.98989	-25.0	12.7
52451.80971	-2.1	7.4
52454.80637	-3.2	6.7
52471.72725	-12.3	6.4
52495.71816	-13.9	7.4
52541.58879	-0.7	7.0
52806.74254	53.6	6.9
52841.82135	55.6	7.5
52933.55588	90.8	7.2
53215.73683	90.9	8.0
53505.84769	-31.7	10.0
53505.87913	-42.9	8.2
53563.74131	-39.8	6.6
53586.66183	-31.3	8.0
53633.61295	-47.0	7.2
53636.60040	-56.8	6.6
53805.95471	-71.0	7.2
53809.96897	-66.3	7.2
53840.90354	-62.0	8.2
53863.84247	-62.0	9.3
53909.73446	-57.6	7.3
53927.75413	-58.5	6.8

TABLE 8 HJS Telescope Radial Velocities for 14 Her (=HD 145675)

TABLE 9HJS TELESCOPE RADIAL VELOCITIES FOR HD 168443

JD-2400000	Velocity (m s ^{-1})	Uncertainty (m s ^{-1})
51329.88720	-523.3	6.2
51360.83723	161.3	5.9
51417.74908	208.1	6.2
51451.63634	-54.8	6.2
51689.83601	267.1	5.9
51752.70677	369.2	5.8
51776.68347	364.6	6.7
51810.65202	369.8	5.8
51861.53311	252.0	7.5
52040.91217	136.4	5.7
52116.78446	97.1	6.5
52453.83556	-197.4	6.1
52473.72399	-233.8	6.4
52492.69696	-766.5	7.6
52540.69172	-552.2	6.3
52577.57953	-156.6	5.8
52840.83905	-684.6	7.1
52932.59046	2.3	5.7
53504.89012	392.3	6.5
53565.82109	442.8	6.8
53863.92552	78.8	6.8
53911.89301	27.4	6.6

JD-2400000	Velocity (m s^{-1})	Uncertainty (m s ^{-1})
51067.67648	-72.4	7.7
51121.53727	109.3	10.2
51328.90372	94.1	8.3
51360.81419	-106.4	9.0
51451.60447	55.6	8.2
51689.88414	72.1	9.0
51750.78249	-121.0	9.2
51775.71719	-81.5	8.6
51812.66687	-89.6	11.2
52040.93486	-62.9	8.6
52116.80005	104.0	9.2
52492.71373	-77.8	8.7
52577.54345	98.7	8.4
52840.82950	100.4	12.2
52933.58832	122.3	8.0
53565.85370	-104.1	10.6
53911.90672	-41.0	10.4

TABLE 10HJS TELESCOPE RADIAL VELOCITIES FOR HD 179949

TABLE 11 HJS Telescope Radial Velocities for 16 Cyg B (=HD 186427)

JD-2400000	Velocity (m s^{-1})	Uncertainty (m s^{-1})
51008.86449	-7.0	6.7
51011.86885	-1.9	7.0
51065.73704	0.5	7.7
51121.69528	15.6	7.9
51154.57100	14.7	7.3
51328.94395	29.1	6.7
51361.87182	-43.2	7.5
51414.67124	-48.4	7.3
51449.78342	-41.3	6.8
51502.60158	-42.5	7.8
51529.57703	-36.6	8.0
51689.90882	-19.1	6.9
51753.74228	7.5	7.6
51777.79311	-3.6	6.9
51861.66676	24.4	7.1
52039.94285	35.7	6.4
52115.84910	48.7	6.9
52144.77541	-16.5	7.0
52181.72467	-51.1	7.3
52451.88739	-16.3	6.2
52471.85446	-15.1	6.4
52495.78667	2.4	9.2
52538.66450	-7.3	6.8
52577.67137	-9.1	7.4
52600.58553	1.5	7.4
52620.56341	0.2	7.4
52807.88580	23.2	6.8
52840.96694	34.9	7.7
52930.68220	36.5	7.5
52932.66273	21.3	6.7
52960.59294	-27.4	7.3
53163.86157	-7.0	7.0
53321.64999	-9.6	14.7
53585.84777	27.6	7.0
53654.68515	45.4	7.0
53689.59980	57.8	7.4
53907.87292	-24.1	7.7

JD-2400000	Velocity (m s ^{-1})	Uncertainty (m s ^{-1})
51451.76016	-165.6	5.6
51503.63673	-199.1	6.2
51776.76858	-221.6	4.8
51778.74737	-191.2	4.5
51860.61320	298.7	5.3
51862.64533	152.9	6.3
52114.90052	317.7	5.9
52221.65789	290.2	7.1
52472.85791	-14.4	6.9
52492.82837	136.8	7.5
52538.72733	-74.6	6.4
52807.86835	268.4	6.9
53321.56421	-95.5	12.3
53505.93331	-185.1	22.4
53563.87408	-103.1	5.6
53584.81430	159.5	7.8
53633.65906	-217.5	7.7
53636.72312	-86.5	6.7
53691.64472	-69.9	6.8

 TABLE 12

 HJS TELESCOPE RADIAL VELOCITIES FOR HD 195019

JD-2400000	Velocity (m s^{-1})	Uncertainty (m s ^{-1})
51531.59673	-30.4	5.4
51557.53626	13.1	6.1
51558.54314	-1.3	6.3
51689.93883	12.3	6.3
51750.88078	24.3	5.9
51776.81672	27.7	5.3
51860.63668	1.9	11.7
51917.54532	-58.3	7.4
52116.88917	10.3	7.7
52221.67895	30.4	6.2
52473.83462	-9.8	5.6
52492.85694	-2.7	8.2
52540.77428	6.2	6.4
52621.61830	9.1	5.3
52840.95838	-28.5	6.0
52931.71553	3.2	6.1
53563.94438	35.3	5.5
53633.72641	-26.7	5.7
53635.81499	-11.6	5.9
53689.64535	-46.1	5.8
53927.90889	41.6	8.1

 TABLE 13

 HJS Telescope Radial Velocities for HD 210277

JD-2400000	Velocity (m s ^{-1})	Uncertainty (m s ^{-1})
51449.84000	-44.9	4.8
51556.57950	-52.7	5.1
51750.89391	154.4	5.2
51776.82866	-79.6	4.9
51777.83705	0.8	5.7
51778.80954	97.5	4.6
51778.82275	101.5	5.3
51809.80381	38.2	5.0
51860.65078	-28.0	16.0
51862.66594	-75.8	6.8
51918.58936	-102.3	4.7
52116.89988	-15.7	7.3
52219.68045	1.5	6.5
52473.84637	-83.3	5.0
52492.88220	157.8	8.7
52540.78985	46.9	5.3
52895.85865	-72.5	5.0
52931.80527	-49.1	4.9
53017.56950	-29.9	6.0
53563.89812	-51.8	4.8
53630.81136	-9.2	6.8
53635.82600	-81.0	6.5
53689.65961	177.3	5.9

TABLE 14 HJS TELESCOPE RADIAL VELOCITIES FOR HD 217107

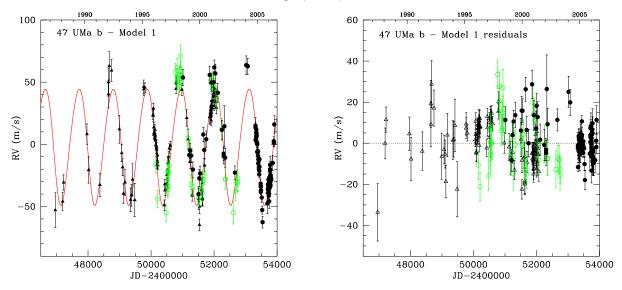


FIG. 1.— Left panel: One-planet orbital fit for 47 UMa b (Model 1). Open triangles are from Lick (Fischer et al. 2002), open circles are from ELODIE (Naef et al. 2004), and filled circles are from McDonald (2.7m and HET). Right panel: Residuals to the 1-planet fit.

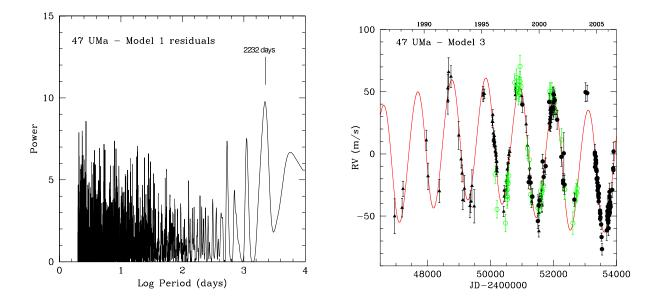


FIG. 2.— Left panel: Lomb-Scargle periodogram for 47 UMa, after removal of 47 UMa b. Right panel: Best-fit double Keplerian model for 47 UMa. The symbols have the same meaning as in Fig. 1.

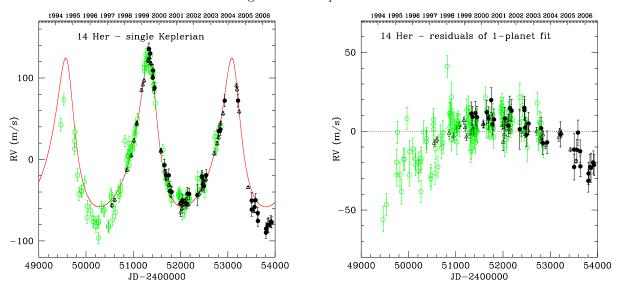


FIG. 3.— Same as Fig. 1, but for a one-planet fit for 14 Her b. Open circles are from Naef et al. (2004), open triangles are from Butler et al. (2006), and filled circles are from McDonald.

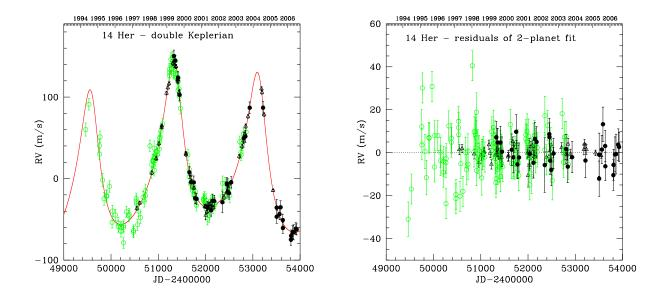


FIG. 4.— Left panel: Double-Keplerian fit for 14 Her. Right panel: Residuals of the 2-planet fit. Open circles are from Naef et al. (2004), open triangles are from Butler et al. (2006), and filled circles are from McDonald.