Precise radial velocities of giant stars *

I. Stable stars

S. Hekker¹, S. Reffert¹, A. Quirrenbach¹, D.S. Mitchell², D.A. Fischer³, G.W. Marcy⁴, and R.P. Butler⁵

Leiden Observatory, Leiden University, P.O. Box 9513, 2300 RA Leiden, Netherlands

California Polytechnic State University, San Luis Obispo, CA 93407, USA

Astronomy & Astrophysics manuscript no. aastablestarsfinal

Department of Physics and Astronomy, San Francisco State University, 1600 Holloway, San Francisco, CA 94132, USA

Department of Astronomy, University of California at Berkeley, 601 Campbell Hall, Berkeley, CA 94720, USA

Department of Terrestrial Magnetism, Carnegie Institution of Washington, 5241 Broad Branch Road, NW, Washington, DC 20015-1305, USA

Received 1 February 2006 / Accepted 18 April 2006

ABSTRACT

Context. Future astrometric missions such as SIM PlanetQuest need very stable reference stars. K giants have large luminosities, which place them at large distances and thus the jitter of their photocenters by companions is relatively small. Therefore K giants would be best suited as references. To confirm this observationally a radial velocity survey is performed to quantify the level of intrinsic variability in K giants.

Aims. From this radial velocity survey we present 34 K giants with an observed standard deviation of the radial velocity of less than 20 m/s. These stars are considered "stable" and can be used as radial velocity standards.

Methods. The radial velocity survey contains 179 K giants. All K giants have a declination between -30° and $+65^{\circ}$ and visual magnitude of 3 - 6 mag. The Coudé Auxiliary Telescope (CAT) at UCO/Lick Observatory is used to obtain radial velocities with an accuracy of 5 - 8 m/s. The number of epochs for the 34 stable stars ranges from 11 to 28 with a total timespan of the observations between 1800 and a little over 2200 days.

Results. The observational results of the 34 "stable" stars are shown together with a discussion about their position in the M_V vs. B - V diagram and some conclusions concerning the radial velocity variability of K giants. These results are in agreement with the theoretical predictions. K giants in a certain range of the M_V vs. B - V diagram are suitable reference stars.

Key words. techniques: radial velocity observations - stars: K giants

1. Introduction

To perform high precision astrometric observations very stable reference stars are needed. In preparation of the Space Interferometry Mission (SIM PlanetQuest), Frink et al. (2001) investigated which type of stars would be best suited as reference stars. Although known to be photospherically active, K giants appeared to be the best choice, mainly because of their large distances, brightness and sky coverage. To quantify the photospheric activity observationally, a radial velocity survey was started to measure the level of intrinsic radial velocity variability in K giant stars.

For about a decade, well known techniques have been used to perform very accurate radial velocity observations, up to a few m/s (see e.g. Marcy & Butler 2000; Queloz et al. 2001) and with HARPS (High Accuracy Radial velocity Planet Searcher on the 3.6 m telescope, La Silla Observatory, ESO Chile) even to 1 m/s (Pepe et al. 2003). Most extrasolar planets known so far have been discovered around main sequence stars using radial velocity observations. Like main sequence stars, K giant spectra contain a large number of narrow spectral lines and accurate radial velocity variations can also be obtained for these stars.

In this paper we present results for 34 K giants, from the above-mentioned survey, with an observed standard deviation of the radial velocity of less than 20 m/s. These stars are considered stable and can be used as radial-velocity standards.

In general the possibility of accurate radial velocity observations makes it possible and necessary to select radial velocity standards with smaller radial velocity variations. The IAU standard stars (Pearce 1955) and the suggested extensions by Heard (1968) and Evans (1968) for the northern

Send offprint requests to: S. Hekker,

email: saskia@strw.leidenuniv.nl

^{*} Based on observations taken at University of California Observatories / Lick Observatory.

and southern sky respectively do not yet have an accuracy of a few m/s. More recently Kharchenko et al. (2004) selected 3967 stars from their "Catalog of radial velocities of galactic stars with high precision astrometric data (CRVAD)" (based on Barbier-Brossat & Figon 2000) as radial velocity standard candidates. Furthermore Udry et al. (1999a,b) present a list of CORAVEL radial-velocity standard stars, and a list with proposed high-precision radial-velocity standards, respectively. The stars presented in this paper are in addition to the already known radial velocity standard stars.

The paper is organized as follows. In Section 2 the observations are described, followed in Section 3 by the results for the individual stars. Section 4 contains a discussion and some conclusions concerning the radial velocity variability of K giants.

2. Observations

The sample of 179 K giants has been selected from the Hipparcos catalog (ESA 1997) based on the criteria described in Frink et al. (2001). They are all brighter than 6 mag, presumably single, and have masses ranging from about 1 to 3 solar masses. In Table 1 properties of the 34 stable stars are listed.

Our ongoing K giant radial velocity survey started in June 1999, with the Coudé Auxiliary Telescope (CAT) in conjunction with the Hamilton high resolution (R=60000) echelle spectrograph. An iodine cell is placed in the light path. With integration times of up to thirty minutes for the faintest stars we reach a signal to noise ratio of about 80 - 100, yielding a radial velocity precision of 5 - 8 m/s. This is adequate for our survey and hence no attempt has been made to reach the 3 m/s accuracy which is in principle possible with this setup (Butler et al. 1996). The pipeline described by Butler et al. (1996) is used. A template iodine spectrum and a template spectrum of the target star obtained without an iodine cell in the lightpath are used to model the stellar observations obtained with an iodine cell in the lightpath. The Doppler shift is a free parameter in this model and determined as the shift of the template stellar spectrum to obtain the best model for the observed spectra. With this method the radial velocity itself is not measured. Only the change in the radial velocity with respect to the stellar template is obtained with a precision of a few m/s. The mean radial velocities of the stars are known with an accuracy of the order of a few tenths of km/s from for instance Famaey et al. (2005) and Barbier-Brossat & Figon (2000). The radial velocities from Famaey et al. (2005) were obtained with the CORAVEL spectrovelocimeter mounted on the swiss 1 mtelescope at the Observatoire Haute Provence, France. These are more accurate than the ones from Barbier-Brossat & Figon (2000), but not available for all stars in our sample. The latter is an extension of the WEB Catalog of Radial Velocities (Duflot et al. 1995).

3. Results

34 stars out of the sample of 179 stars have an observed standard deviation of the radial velocity of less than 20 m/s. The exact value of this threshold is somewhat arbitrary. It is set by a visual inspection of the radial velocity variations observed in our sample. Stars without systematic radial velocity variations or trends all happen to have an observed standard deviation of the radial velocity of less than 20 m/s. Furthermore, selecting reference stars for SIM PlanetQuest with radial velocity variations smaller than 20 m/s would result in an acceptable 3.6% contamination of the reference star grid with binary stars (Frink et al. 2001). Plots of the radial velocity variation are shown in Figure 1. The numbers in the upper right corner of each frame denote the observed standard deviation (σ_{std} , upper number) and the mean error (σ_{me} , lower number) of the radial velocity observations. The latter is derived from the rms scatter of hundreds of individual "chunks" of the spectrum, typically 2A. In Table 2, for each of the 34 stable stars the mean error, number of observations, and timespan of the observations in this survey are listed together with the observed standard deviation, intrinsic standard deviation (which is obtained by quadratically subtracting the mean error from the total observed radial velocity scatter), and the reduced χ^2 . Furthermore a flag is set to K for stars also present among the 3967 candidate standards presented by Kharchenko et al. (2004). In case the flag is set to N, there are not enough observations in Kharchenko et al. (2004) to make it a radial velocity standard candidate, but all other parameters do match their stability criteria.

All other stars in the sample show radial velocity variations larger than 20 m/s. Around one star a substellar companion has been discovered (*i* Draconis, Frink et al. 2002). The highly non-sinusoidal radial velocity variation observed for this star can only be induced by a companion with high eccentricity and not by stellar activity. This star also shows a long-term trend indicating a third component in the system. About 23 spectroscopic binaries are present. Some are already known in the literature, but some were not observed before and will be presented in a forthcoming paper (Reffert et al. 2006). Furthermore, about 35 stars with sinusoidal periodic variations are present (Hekker et al. 2006), among which four show an additional long trend indicating a binary in a wide orbit. The nature of these sinusoidal periodic variations is under investigation. For at least four stars there are strong arguments that the presence of nearly sinusoidal variations of the radial velocity are most likely caused by substellar companions (Mitchell et al. 2006). Two of the stars with very large radial velocity variations of several km/s appear to be supergiants. A summary of the whole program is presented in Mitchell et al. (2006).

4. Discussion & Conclusions

To obtain more information on the type of stars that appear to be stable, all 179 stars from this survey are plotted in an M_V vs. B - V diagram, see Figure 2. A box is drawn around the stable stars. The box contains 11 binaries, three variable stars with long trends indicating that they are binaries, and 73 other stars among which the 34 stable stars. The binaries and variable stars with a long trend are excluded in the further discussion.

The stable stars are not homogeneously distributed in the M_V vs. B - V diagram but they all have a B - V color less than 1.2. This is shown in Figure 3, where the standard deviation of

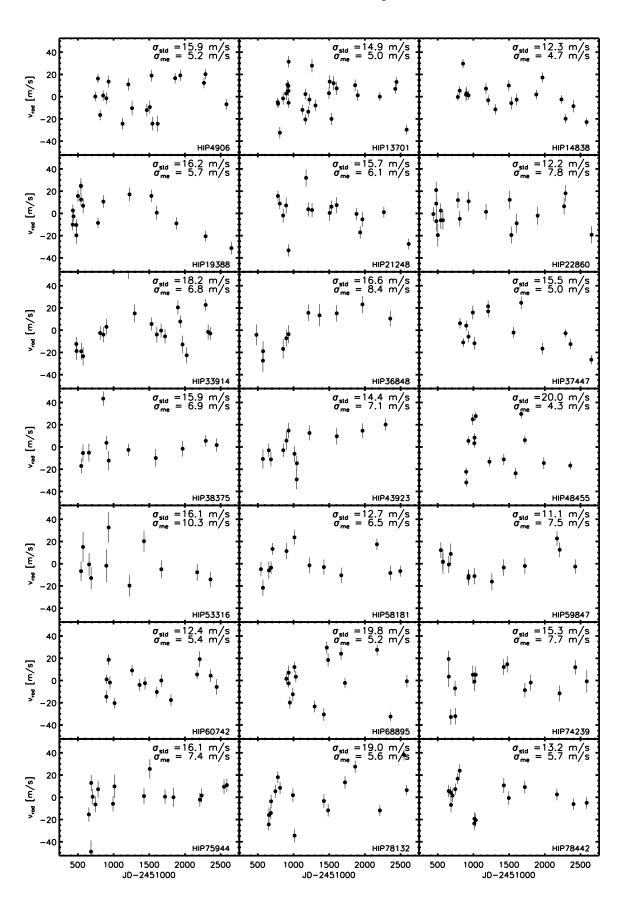


Fig. 1. Radial velocity variations with an arbitrary zero point as a function of Julian date for the first 21 stars. The numbers in the upper right corner of each frame are the observed standard deviation (σ_{std} , upper number) and the mean error (σ_{me} , lower number) of the radial velocity observations. The Hipparcos catalog number is plotted in the lower right corner of each frame.

Table 1. Properties of the stable stars: right ascension (*ra*) in "hh:mm:ss" and declination (*dec*) in "dd:mm:ss", both J2000.0, apparent magnitude (m_V) and absolute magnitude (M_V) in the V band, parallax (*plx*) in mas, B - V color, (rather uncertain) mass obtained with the method described by Allende Prieto & Lambert (1999) in M_☉, the spectral type (*S P*) and the radial velocity *RV* in km/s from Famaey et al. (2005) and Barbier-Brossat & Figon (2000), respectively. The latter catalog does not give errors in the radial velocity for each star.

| HIP | HD | ra | dec | $m_V{}^a$ | M_V | plx^a | $B - V^a$ | mass | $S P^a$ | RV ^b | RV^{c} |
|-----------|----------|------------|---------------|-----------|-------|---------|-----------|-------------|----------|-------------------|-----------------|
| | | hh:mm:ss | dd:mm:ss | mag | mag | mas | mag | M_{\odot} | | [km/s] | [km/s] |
| HIP4906 | HD6186 | 01 02 56.6 | +07 53 25 | 4.27 | 0.44 | 17.14 | 0.952 | 2.27 | K0III | 7.47 ± 0.20 | 7.50 ± 0.2 |
| HIP13701 | HD18322 | 02 56 25.7 | -08 53 53 | 3.89 | 0.83 | 24.49 | 1.088 | 1.38 | K1III-IV | | -20.30 |
| HIP14838 | HD19787 | 03 11 37.8 | +19 43 36 | 4.35 | 0.79 | 19.44 | 1.033 | 1.91 | K2III | 23.05 ± 0.20 | 23.90 ± 0.4 |
| HIP19388 | HD26162 | 04 09 10.0 | +19 36 33 | 5.51 | 0.76 | 11.21 | 1.077 | 1.39 | K2III | 24.75 ± 0.02 | 24.80 |
| HIP21248 | HD29085 | 04 33 30.6 | -29 45 59 | 4.49 | 1.58 | 26.22 | 0.972 | 1.98 | K0III | | 20.60 |
| HIP22860 | HD31414 | 04 55 06.8 | -16 44 26 | 5.71 | -0.11 | 6.85 | 0.953 | 3.01 | K0II | | 9.80 |
| HIP33914 | HD52556 | 07 02 17.5 | +15 20 10 | 5.78 | -0.70 | 5.06 | 1.140 | 3.06 | K1III | -12.85 ± 0.20 | -13.50 |
| HIP36848 | HD60666 | 07 34 34.8 | $-27\ 00\ 44$ | 5.78 | 0.87 | 10.41 | 1.045 | 1.71 | K1III | | -6.20 ± 0.3 |
| HIP37447 | HD61935 | 07 41 14.8 | - 09 33 04 | 3.94 | 0.71 | 22.61 | 1.022 | 1.94 | K0III | | 10.50 |
| HIP38375 | HD64152 | 07 51 43.0 | -21 10 25 | 5.62 | 1.00 | 11.90 | 0.956 | 2.50 | K0III | | 31.90 |
| HIP43923 | HD76291 | 08 56 50.0 | +45 37 54 | 5.72 | 1.48 | 14.21 | 1.125 | 1.30 | K1IV | 53.28 ± 0.30 | 58.40 ± 0.3 |
| HIP48455 | HD85503 | 09 52 45.8 | +26 00 25 | 3.88 | 0.83 | 24.52 | 1.222 | 0.59 | K0III | 13.63 ± 0.07 | 14.10 ± 0.3 |
| HIP53316 | HD94481 | 10 54 17.8 | -13 45 29 | 5.65 | 0.16 | 7.97 | 0.832 | 2.89 | K0III | | 5.40 |
| HIP58181 | HD103605 | 11 55 58.4 | +56 35 55 | 5.83 | 0.90 | 10.34 | 1.101 | 1.45 | K1III | 16.91 ± 0.16 | 14.70 ± 1.2 |
| HIP59847 | HD106714 | 12 16 20.5 | +23 56 43 | 4.93 | 0.52 | 13.12 | 0.957 | 2.27 | K0III | -27.89 ± 0.13 | -27.20 ± 0.5 |
| HIP60742 | HD108381 | 12 26 56.3 | +28 16 06 | 4.35 | 0.76 | 19.18 | 1.128 | 1.66 | K2III | 3.38 ± 0.11 | 4.70 ± 0.3 |
| HIP68895 | HD123123 | 14 06 22.3 | -26 40 57 | 3.25 | 0.79 | 32.17 | 1.091 | 1.76 | K2III | | 27.20 ± 0.5 |
| HIP74239 | HD134373 | 15 10 18.6 | -26 19 57 | 5.75 | 0.05 | 7.25 | 1.045 | 2.78 | K0III | | -33.10 ± 0.3 |
| HIP75944 | HD138137 | 15 30 40.4 | -16 36 34 | 5.82 | -0.37 | 5.78 | 1.056 | 2.94 | KOIII | | -1.70 |
| HIP78132 | HD142980 | 15 57 14.6 | +14 24 52 | 5.54 | 1.33 | 14.36 | 1.141 | 1.19 | K1IV | -70.98 ± 0.17 | -68.30 |
| HIP78442 | HD143553 | 16 00 61.1 | +04 25 39 | 5.82 | 1.49 | 13.62 | 1.003 | 1.93 | K0III | -7.85 ± 0.22 | -4.10 |
| HIP83000 | HD153210 | 16 57 10.1 | +09 22 30 | 3.19 | 1.09 | 37.99 | 1.160 | 0.78 | K2III | -55.86 ± 0.19 | -54.40 ± 1.3 |
| HIP88684 | HD165438 | 18 06 15.2 | -04 45 05 | 5.74 | 3.02 | 28.61 | 0.968 | 1.35 | K1IV | | -18.90 |
| HIP89962 | HD168723 | 18 21 18.6 | -02 53 56 | 3.23 | 1.84 | 52.81 | 0.941 | 1.96 | K0III-IV | | 8.90 ± 0.7 |
| HIP90496 | HD169916 | 18 27 58.2 | -25 25 18 | 2.82 | 0.95 | 42.20 | 1.025 | 1.88 | K1III | | -43.20 ± 0.7 |
| HIP93085 | HD175775 | 18 57 43.8 | -21 06 24 | 3.52 | -1.77 | 8.76 | 1.151 | 4.58 | K0II-III | | -20.10 ± 0.6 |
| HIP94779 | HD181276 | 19 17 06.2 | +53 22 06 | 3.80 | 0.91 | 26.48 | 0.950 | 2.87 | K0III | -29.00 ± 0.30 | -29.20 ± 0.6 |
| HIP96229 | HD184406 | 19 34 05.4 | +07 22 44 | 4.45 | 1.80 | 29.50 | 1.176 | 0.92 | K3III | -24.73 ± 0.13 | -23.90 ± 0.6 |
| HIP96459 | HD185351 | 19 36 38.0 | +44 41 42 | 5.17 | 2.13 | 24.64 | 0.928 | 1.82 | K0III | -5.91 ± 0.11 | -5.20 ± 1.0 |
| HIP102422 | HD198149 | 20 45 17.4 | +61 50 20 | 3.41 | 2.63 | 69.73 | 0.912 | 1.64 | K0IV | -87.55 ± 0.11 | -87.90 ± 0.6 |
| HIP106039 | HD204381 | 21 28 43.4 | -21 48 26 | 4.50 | 0.80 | 18.18 | 0.889 | 3.46 | K0III | | -20.80 ± 0.8 |
| HIP112724 | HD216228 | 22 49 40.8 | +66 12 01 | 3.50 | 0.76 | 28.27 | 1.053 | 1.61 | KOIII | -12.59 ± 0.20 | -14.20 ± 0.7 |
| HIP115438 | HD220321 | 23 22 58.2 | $-20\ 06\ 02$ | 3.96 | 0.48 | 20.14 | 1.082 | 2.06 | KOIII | | -6.10 ± 0.4 |
| HIP115830 | HD220954 | 23 27 58.1 | +06 22 44 | 4.27 | 0.83 | 20.54 | 1.062 | 1.54 | K1III | 6.05 ± 0.19 | 6.50 ± 1.8 |

^a The Hipparcos and Tycho Catalogues (ESA 1997)

^b Radial velocities for 6691 K and M giants (Famaey et al. 2005)

^c General Catalog of mean radial velocities (Barbier-Brossat & Figon 2000)

the radial velocity is plotted as a function of B - V color. The majority of the bluer stars show smaller variations in the radial velocity than the redder ones. This increase of the radial velocity variability with B - V color, first described by Frink et al. (2001), is consistent with similar trends of photometry and radial velocity variability with spectral type (Hatzes & Cochran (1998), Larson et al. (1999), Nidever et al. (2002)). These results are also in good agreement with the results by Henry et al. (2000). They obtained photometric observations of 187 G, K and M0 field giants and show that "stable" giants with a short-term standard deviation less than 0.0020 mag have a B - V less than 1.35. They note that nearly all stable giants are on the left side of the coronal dividing line (CDL). The CDL separates the

giants with hot coronae on the left from giants with cool, massive winds on the right (Linsky & Haisch 1979; Haisch 1999).

4.1. Statistics

In Figure 4, a histogram of the standard deviation of the radial velocity from the stars in the box (Figure 2) is shown. Nearly half of the stars have a radial velocity with a standard deviation less than 20 m/s, 90 % less than 50 m/s and 96 % less than 100 m/s. By selecting stars from the region in the color-magnitude diagram outlined by this box, it is thus possible to construct samples of K giants with small radial velocity variations.

Table 2. Observational results of the 34 stable stars: the mean error of the individual observations for each star in m/s, the number of observations (*N*), the time span of the observations in days, the standard deviation of the radial velocity (σ) in m/s, the intrinsic scatter (σ_{int}) obtained by quadratically subtracting the mean error from the total observed radial velocity scatter, the reduced χ^2 and a flag. This flag is set to K for all stars also present among the 3967 candidate standards presented by Kharchenko et al. (2004). The flag is set to N for the stars with less than 4 observations in Kharchenko et al. (2004) which do otherwise match their criteria. If the flag is blank a photometric variability flag is present in the Tycho 1 catalog (ESA 1997) and these stars are therefore not included in the Kharchenko et al. (2004) candidate standard star catalog. More details about the selection method used by Kharchenko et al. (2004) are described in the text.

| HIP | HD | mean error | Ν | timespan | σ | σ_{int} | χ^2_r | flag |
|-----------|----------|------------|----|----------|----------|----------------|------------|------|
| | | [m/s] | | [days] | [m/s] | [m/s] | | - |
| HIP4906 | HD6186 | 5.2 | 19 | 1837 | 15.9 | 15.0 | 9.2 | |
| HIP13701 | HD18322 | 5.0 | 28 | 1806 | 14.9 | 14.0 | 8.6 | |
| HIP14838 | HD19787 | 4.7 | 18 | 1803 | 12.3 | 11.4 | 8.3 | |
| HIP19388 | HD26162 | 5.7 | 18 | 2222 | 16.2 | 15.2 | 7.6 | Κ |
| HIP21248 | HD29085 | 6.1 | 16 | 1832 | 15.7 | 14.5 | 7.5 | |
| HIP22860 | HD31414 | 7.8 | 19 | 2216 | 12.2 | 9.4 | 2.4 | Ν |
| HIP33914 | HD52556 | 6.8 | 20 | 1877 | 18.2 | 16.9 | 6.6 | Κ |
| HIP36848 | HD60666 | 8.4 | 11 | 1874 | 16.6 | 14.3 | 3.8 | Κ |
| HIP37447 | HD61935 | 5.0 | 14 | 1839 | 15.5 | 14.7 | 9.6 | |
| HIP38375 | HD64152 | 6.9 | 11 | 1897 | 15.9 | 14.3 | 5.8 | Ν |
| HIP43923 | HD76291 | 7.1 | 13 | 1718 | 14.4 | 12.5 | 4.1 | Κ |
| HIP48455 | HD85503 | 4.3 | 14 | 1458 | 20.0 | 19.5 | 23.6 | |
| HIP53316 | HD94481 | 10.3 | 11 | 1814 | 16.1 | 12.4 | 2.3 | Ν |
| HIP58181 | HD103605 | 6.5 | 13 | 1951 | 12.7 | 10.9 | 4.2 | Κ |
| HIP59847 | HD106714 | 7.5 | 14 | 1882 | 11.1 | 8.2 | 2.6 | Κ |
| HIP60742 | HD108381 | 5.4 | 16 | 1545 | 12.4 | 11.2 | 5.8 | |
| HIP68895 | HD123123 | 5.2 | 16 | 1688 | 19.8 | 19.1 | 14.9 | |
| HIP74239 | HD134373 | 7.7 | 15 | 1935 | 15.3 | 13.2 | 4.5 | Κ |
| HIP75944 | HD138137 | 7.4 | 16 | 1933 | 16.1 | 14.3 | 3.3 | Ν |
| HIP78132 | HD142980 | 5.6 | 16 | 1932 | 19.0 | 18.2 | 12.0 | Κ |
| HIP78442 | HD143553 | 5.7 | 16 | 1933 | 13.2 | 11.9 | 5.4 | Ν |
| HIP83000 | HD153210 | 4.5 | 17 | 1872 | 16.7 | 16.1 | 13.4 | |
| HIP88684 | HD165438 | 5.7 | 20 | 2200 | 17.9 | 17.0 | 10.8 | Ν |
| HIP89962 | HD168723 | 5.2 | 18 | 1876 | 13.4 | 12.4 | 7.0 | |
| HIP90496 | HD169916 | 5.0 | 18 | 1879 | 12.8 | 11.8 | 7.0 | |
| HIP93085 | HD175775 | 5.6 | 17 | 1899 | 17.0 | 16.1 | 8.4 | |
| HIP94779 | HD181276 | 4.8 | 18 | 1835 | 9.9 | 8.7 | 4.7 | |
| HIP96229 | HD184406 | 4.6 | 19 | 1843 | 17.0 | 16.4 | 14.3 | |
| HIP96459 | HD185351 | 5.6 | 25 | 2233 | 9.7 | 7.9 | 3.4 | Κ |
| HIP102422 | HD198149 | 5.1 | 20 | 1874 | 10.4 | 9.1 | 4.8 | |
| HIP106039 | HD204381 | 5.9 | 18 | 1908 | 8.8 | 6.5 | 2.1 | |
| HIP112724 | HD216228 | 4.4 | 20 | 1839 | 12.1 | 11.3 | 8.2 | Κ |
| HIP115438 | HD220321 | 5.2 | 21 | 1836 | 19.4 | 18.7 | 14.7 | Κ |
| HIP115830 | HD220954 | 4.7 | 18 | 1904 | 12.4 | 11.5 | 7.2 | Κ |

4.2. Variability

For each star the standard deviation of the observed radial velocities, although small, is significantly larger than the measurement errors, which implies that the stars show low-level radial velocity variations. To quantify this a χ^2 test is performed to obtain the probability of the reality of this variability. The reduced χ^2 values are listed in Table 2. 31 of the 34 stars have a > 99.9% probability of variability, for the other 3 the probability is > 99%. The presence of variability is consistent with the findings of Barban et al. (2004) who detected solar-like oscillations in two red giant stars. One of these stars, HIP89962/HD168723, is also present in our sample. They observed short time scale variations and interpreted these as p-mode pulsations. The radial velocity observations by Barban et al. (2004) have approximately the same amplitude as observed in the present survey. This indicates that the small radial velocity variations in the "stable" K giants are likely pmode pulsations in the atmospheres of these stars. These pulsations are much more rapid than the typical time sampling of our observations, and thus appear as scatter in our data.

As the standard deviation is larger for all other stars in the sample (not considered in this paper), we can infer that essentially all K giants show radial velocity variations on the level of a few m/s. Furthermore since all stars with a standard deviation less than 20 m/s are found in the box in Figure 2 (by definition), which ranges roughly to B - V = 1.2, all stars redder than that show intrinsic variations larger than our threshold of 20 m/s.

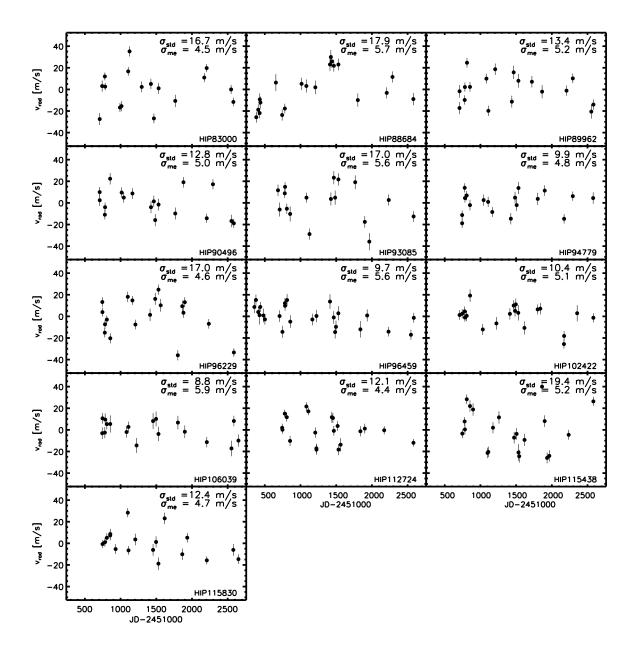


Fig. 1. continued for stars 22-34.

4.3. Standard star sample

The stars presented in this paper can serve as an addition to the standard star sample presented by Udry et al. (1999a,b). Only one star (HIP19388/HD26162) from the present survey is present in their sample. They obtained 252 observations for this star with a timespan of 6993 days and found a velocity dispersion of 0.3 km/s. This is the precision level of their observations and thus consistent with stability. The 12 stars from the present survey with a flag set to K in Table 2 are also present among the 3967 candidate standards listed in Table 2 of Kharchenko et al. (2004). These candidate standards are selected based on the following criteria: no multiplicity or variability flag, standard errors of equatorial coordinates $\sigma < 40$ mas, standard errors of proper motions $\sigma_{pm} < 4$ mas/yr, standard errors of V magnitude $\sigma_{m_V} < 0.05$ mag and B - V color $\sigma_{B-V} < 0.07$ mag, standard errors of radial velocity $\sigma_{RV} < 2$ km/s, and at least 4 radial velocity observations. The present observations could serve as a confirmation of their stability.

The stars for which the flag in Table 2 is set to N are stars which do not have enough radial velocity observations in Kharchenko et al. (2004) but do match all other criteria. The stars without a flag in Table 2 all have a photometric variability flag in the Tycho 1 catalog (ESA 1997), and are therefore not included in the Kharchenko et al. (2004) candidate standard star catalog. For details see the main catalog, Table 1 of the same publication. However, from the present observations no evidence for variability in the radial velocity larger than 20 m/s is found.

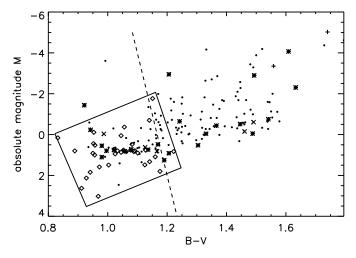


Fig. 2. M_V vs. B - V diagram with all 179 stars in the survey. The diamonds represent the stable stars, the asterisks represent the binaries, the crosses the variable stars with a long trend, the plus-signs are two supergiants with large, random radial velocity variations, and the dots are all other stars. The box is drawn around the stable stars and contains 11 binaries, 3 variable stars with a long trend, and 73 stars among which the 34 "stable" stars. The dashed line indicates the coronal dividing line (CDL) (Haisch 1999).

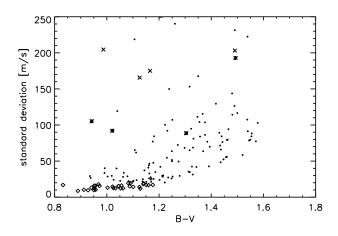


Fig. 3. Standard deviation of the radial velocity of the stars from the survey plotted as a function of B - V. Most stars with B - V < 1.2 show smaller variations in the radial velocity than the ones with B - V > 1.2. The symbols are the same as in Figure 2. The stars with a standard deviation larger than 250 m/s, are not shown.

4.4. Reference stars

The results presented in this paper provide a refined answer to the question that originally motivated our radial velocity survey, namely whether K giants are suited as reference stars for the Space Interferometry Mission and other astrometric projects (see Frink et al. 2001, for details). K giants are in principle good reference stars because they are intrinsically bright. Therefore sub-stellar companions do not disturb their photocenters much, neither by contributing light to the system, nor

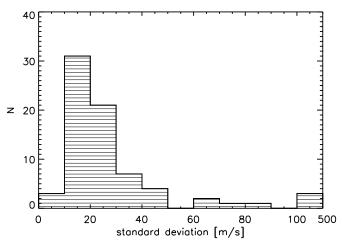


Fig. 4. Histogram of the observed standard deviations (including the contribution of the radial velocity errors) for the stars in the box in the M_V vs. B - V diagram from Figure 2. Binaries and the variable stars with a long trend are excluded. The stars in the highest bin have a standard deviation between 100 m/s and 500 m/s

through their gravitational influence. (Note that for a desired apparent magnitude intrinsically brighter stars can be selected at a large distance, so that the angular displacement due to companions remains small.) However, any sample of "anonymous" rather distant K giants will contain a large fraction of binaries with stellar secondaries, which may lead to problems for astrometry. Our data demonstrate that binaries with a radial velocity amplitude of a few tens of m/s can be identified readily with only a small number of high precision spectroscopic observations, provided that the giants chosen are not too red or too luminous. This reinforces the conclusion already drawn by Frink et al. (2001) that K giants are indeed good astrometric reference stars, and validates the grid star strategy adopted by the SIM PlanetQuest project.

4.5. Substellar companions and pulsations

The radial velocity variations on the level of a few m/s are interesting for oscillation studies. With the present observations we show that they are observable in data with a precision of a few m/s. The time sampling of our observations is not suitable to obtain periods, but with campaigns taking multiple observations during each night this should be possible. Due to the fact that the oscillations appear on a level of a few m/s and with short periods it is also possible to search for (substellar) companions around these stars which can have larger radial velocity variations on longer timescales.

Acknowledgements. SH wants to thank Ignas Snellen for a careful reading of this manuscript and very useful suggestions. Furthermore, we would like to thank the entire staff at UCO/Lick Observatory for their untiring support.

References

- Allende Prieto, C. & Lambert, D. L. 1999, A&A, 352, 555
- Barban, C., de Ridder, J., Mazumdar, A., et al. 2004, in ESA SP-559: SOHO 14 Helio- and Asteroseismology: Towards a Golden Future, 113
- Barbier-Brossat, M. & Figon, P. 2000, A&AS, 142, 217
- Butler, R. P., Marcy, G. W., Williams, E., et al. 1996, PASP, 108, 500
- Duflot, M., Figon, P., & Meyssonnier, N. 1995, A&AS, 114, 269
- ESA. 1997, VizieR Online Data Catalog, 1239, 0
- Evans, D. S. 1968, in Trans. IAU Vol XIII B, ed. L. Perek (Reidel, Dordrecht), 170
- Famaey, B., Jorissen, A., Luri, X., et al. 2005, A&A, 430, 165
- Frink, S., Mitchell, D. S., Quirrenbach, A., et al. 2002, ApJ, 576, 478
- Frink, S., Quirrenbach, A., Fischer, D., Röser, S., & Schilbach, E. 2001, PASP, 113, 173
- Haisch, B. M. 1999, in The many faces of the sun: a summary of the results from NASA's Solar Maximum Mission., 481
- Hatzes, A. P. & Cochran, W. D. 1998, in ASP Conf. Ser. 154: Cool Stars, Stellar Systems, and the Sun, ed. R. A. Donahue & J. A. Bookbinder, 311
- Heard, J. F. 1968, in Trans. IAU Vol XIII B, ed. L. Perek (Reidel, Dordrecht), 169
- Hekker, S., Reffert, S., & Quirrenbach, A. 2006, Communications in Asteroseismology, 147, 121
- Henry, G. W., Fekel, F. C., Henry, S. M., & Hall, D. S. 2000, ApJS, 130, 201
- Kharchenko, N. V., Piskunov, A. E., & Scholz, R.-D. 2004, Astronomische Nachrichten, 325, 439
- Larson, A. M., Yang, S. L. S., & Walker, G. A. H. 1999, in ASP Conf. Ser. 185: IAU Colloq. 170: Precise Stellar Radial Velocities, ed. J. B. Hearnshaw & C. D. Scarfe, 193
- Linsky, J. L. & Haisch, B. M. 1979, ApJ, 229, L27
- Marcy, G. W. & Butler, R. P. 2000, PASP, 112, 137
- Mitchell, D. S., Reffert, S., Quirrenbach, A., et al. 2006, in prep.
- Nidever, D. L., Marcy, G. W., Butler, R. P., Fischer, D. A., & Vogt, S. S. 2002, ApJS, 141, 503
- Pearce, J. A. 1955, in Trans. IAU Vol IX B, ed. P. Oosterhoff (Cambridge University Press, Cambridge), 441
- Pepe, F., Bouchy, F., Queloz, D., & Mayor, M. 2003, in ASP Conf. Ser. 294: Scientific Frontiers in Research on Extrasolar Planets, 39
- Queloz, D., Mayor, M., Udry, S., et al. 2001, The Messenger, 105, 1
- Reffert, S., Hekker, S., Quirrenbach, A., et al. 2006, A&A, in preparation
- Udry, S., Mayor, M., Maurice, E., et al. 1999a, in ASP Conf. Ser. 185: IAU Colloq. 170: Precise Stellar Radial Velocities, 383
- Udry, S., Mayor, M., & Queloz, D. 1999b, in ASP Conf. Ser. 185: IAU Colloq. 170: Precise Stellar Radial Velocities, 367

List of Objects

'HIP4906' on page 4 'HD6186' on page 4 'HIP13701' on page 4 'HD18322' on page 4 'HIP14838' on page 4 'HD19787' on page 4 'HIP19388' on page 4 'HD26162' on page 4 'HIP21248' on page 4 'HD29085' on page 4 'HIP22860' on page 4 'HD31414' on page 4 'HIP33914' on page 4 'HD52556' on page 4 'HIP36848' on page 4 'HD60666' on page 4 'HIP37447' on page 4 'HD61935' on page 4 'HIP38375' on page 4 'HD64152' on page 4 'HIP43923' on page 4 'HD76291' on page 4 'HIP48455' on page 4 'HD85503' on page 4 'HIP53316' on page 4 'HD94481' on page 4 'HIP58181' on page 4 'HD103605' on page 4 'HIP59847' on page 4 'HD106714' on page 4 'HIP60742' on page 4 'HD108381' on page 4 'HIP68895' on page 4 'HD123123' on page 4 'HIP74239' on page 4 'HD134373' on page 4 'HIP75944' on page 4 'HD138137' on page 4 'HIP78132' on page 4 'HD142980' on page 4 'HIP78442' on page 4 'HD143553' on page 4 'HIP83000' on page 4 'HD153210' on page 4 'HIP88684' on page 4 'HD165438' on page 4 'HIP89962' on page 4 'HD168723' on page 4 'HIP90496' on page 4 'HD169916' on page 4 'HIP93085' on page 4 'HD175775' on page 4 'HIP94779' on page 4 'HD181276' on page 4 'HIP96229' on page 4 'HD184406' on page 4 'HIP96459' on page 4 'HD185351' on page 4 'HIP102422' on page 4 'HD198149' on page 4 'HIP106039' on page 4 'HD204381' on page 4 'HIP112724' on page 4 'HD216228' on page 4 'HIP115438' on page 4 'HD220321' on page 4 'HIP115830' on page 4 'HD220954' on page 4 'HIP89962' on page 4 'HD168723' on page 4 'HIP4906' on page 5 'HD6186' on page 5 'HIP13701' on page 5 'HD18322' on page 5 'HIP14838' on page 5 'HD19787' on page 5 'HIP19388' on page 5 'HD26162' on page 5 'HIP21248' on page 5 'HD29085' on page 5 'HIP22860' on page 5 'HD31414' on page 5 'HIP33914' on page 5 'HD52556' on page 5 'HIP36848' on page 5 'HD60666' on page 5 'HIP37447' on page 5 'HD61935' on page 5 'HIP38375' on page 5 'HD64152' on page 5 'HIP43923' on page 5 'HD76291' on page 5 'HIP48455' on page 5 'HD85503' on page 5 'HIP53316' on page 5 'HD94481' on page 5 'HIP58181' on page 5 'HD103605' on page 5 'HIP59847' on page 5 'HD106714' on page 5 'HIP60742' on page 5 'HD108381' on page 5 'HIP68895' on page 5 'HD123123' on page 5 'HIP74239' on page 5 'HD134373' on page 5 'HIP75944' on page 5 'HD138137' on page 5 'HIP78132' on page 5 'HD142980' on page 5 'HIP78442' on page 5 'HD143553' on page 5 'HIP83000' on page 5 'HD153210' on page 5

List of Objects

'HD165438' on page 5 'HIP89962' on page 5 'HD168723' on page 5 'HIP90496' on page 5 'HD169916' on page 5 'HIP93085' on page 5 'HD175775' on page 5 'HIP94779' on page 5 'HD181276' on page 5 'HIP96229' on page 5 'HD184406' on page 5 'HIP96459' on page 5 'HD185351' on page 5 'HIP102422' on page 5 'HD198149' on page 5 'HIP106039' on page 5 'HD204381' on page 5 'HIP112724' on page 5 'HD216228' on page 5 'HIP115438' on page 5 'HD220321' on page 5 'HIP115830' on page 5 'HD220954' on page 5 'HIP19388' on page 5 'HD26162' on page 5

'HIP88684' on page 5