Nucleosynthesis of ⁶⁰Fe in massive stars

Marco Limongi^{a,b}

^aINAF - Osservatorio Astronomico di Roma, Via Frascati 33, I-00040, Monteporzio Catone, Rome, Italy

^bCentre for Stellar and Planetary Astrophysics, Monash Unversity, Australia

Alessandro Chieffi^{c,d}

^cINAF - Istituto di Astrofisica Spaziale e Fisica Cosmica, Via Fosso del Cavaliere, Rome, Italy

^dCentre for Stellar and Planetary Astrophysics, Monash Unversity, Australia

Abstract

We discuss certain aspects of the production of 60 Fe in massive stars in the range between 11 and 120 M_{\odot}, both in the hydrostatic and explosive stages. We also compare the 60 Fe/ 26 Al γ -ray line flux ratio obtained in the present calculations to the detected value reported by INTEGRAL/SPI.

Key words: nucleosynthesis, abundances, stars:evolution, stars:interiors, supernovae:general

Email addresses: marco@oa-roma.inaf.it (Marco Limongi),

achieffi@rm.iasf.cnr.it (Alessandro Chieffi).

URL: http://www.mporzio.astro.it/~limongi/ (Marco Limongi).

1 Introduction

The nucleus $^{60}\mathrm{Fe}$ is a long lived ($\tau\sim2$ Myr) radioactive isotope that should be present in an appreciable amount in our galaxy. Historically, ⁶⁰Fe has been considered as a key isotope to understand whether or not massive stars are the main contributors to the diffuse ²⁶Al present in the Galaxy, another long lived radioactive isotope ($\tau \sim 1$ Myr) traced by the detected 1.809 MeV γ -ray emission line at a level of $\sim 4 \times 10^{-4}$ cm⁻² s⁻¹. Indeed, already in the early 80's Clayton (1982) pointed out that SNII are the only candidate sources for 26 Al to produce also 60 Fe and hence that the detection of this isotope in the Milky Way could constitute a strong argument in favour of SNII as the main contributors to the galactic ²⁶Al. The first detection of ⁶⁰Fe in the Galaxy was obtained with RHESSI and reported by Smith (2003). The line flux detected implies a ${}^{60}\text{Fe}/{}^{26}\text{Al} \gamma$ -ray line flux ratio of ~ 0.16 (for each ${}^{60}\text{Fe}$ line). More recently Harris et al. (2005) reported the first detection of 60 Fe decay lines at 1.173 MeV and 1.333 MeV in spectra taken by the SPI spectrometer on board INTEGRAL during its first year, yielding a γ -ray line flux of $3.7 \pm 1.1 \times 10^{-5} \gamma \text{ cm}^{-2} \text{ s}^{-1}$. The same analysis applied to the 1.809 MeV line of ²⁶Al yielded a 60 Fe/ 26 Al γ -ray line flux ratio of $\sim 0.11 \pm 0.03$. From a theoretical side, many groups have performed calculations of nucleosynthesis in massive stars, estimating the amounts of either ²⁶Al or both ²⁶Al and ⁶⁰Fe ejected in the interstellar medium. However, no set of models covers an extended grid of stellar masses. Indeed, several research groups interested in the presupernova evolution and explosion of massive stars provided yields of both 26 Al and 60 Fe for stars up to a mass of 40 M_{\odot} (Chieffi & Limongi, 2004; Rauscher et al., 2002; Woosley & Weaver, 1995; Thielemann et al., 1996) - among these works only Rauscher et al. (2002) included mass loss in the computations. On the other hand, groups mainly interested in the evolution of massive stars including mass loss computed the evolution up to the end of central He burning and hence provide only the hydrostatic yield of ²⁶Al (Meynet et al., 1997; Palacios et al., 2005; Langer et al., 1995).

In this paper we will discuss to some extent the production of 60 Fe in massive stars in the range between 11 and 120 M_{\odot}, both in the hydrostatic and explosive stages. We will also provide theoretical predictions for the 60 Fe/²⁶Al γ -ray line flux ratio of such a generation of massive stars and we will compare them with the observations.

2 The stellar models

The yields of ²⁶Al and ⁶⁰Fe discussed in this paper are based on a new set of presupernova models and explosions of solar metallicity stars, with mass loss, in the mass range between 11 and 120 M_{\odot} , covering therefore the full range of masses that are expected to give rise to Type II/Ib/Ic supernovae as well as those contributing to the Wolf-Rayet populations. All these models, computed by means of the latest version of the FRANEC code, will be presented and discussed in a forthcoming paper (Limongi & Chieffi in preparation).

3 The production of ⁶⁰Fe in massive stars

The isotope ⁶⁰Fe is an unstable nucleus (its terrestrial decay time is $\tau \simeq 2 \times 10^{6}$ y) that lies slightly out of the stability valley, its closest stable neigh-

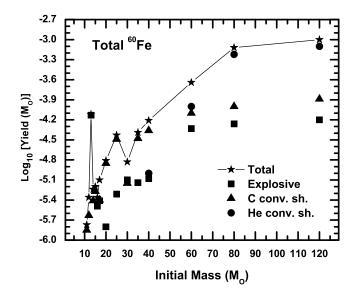
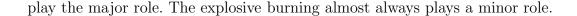


Fig. 1. Total yield of ⁶⁰Fe as a function of the initial mass (filled stars): the hydrostatic shell He burning contribution (filled circles); the hydrostatic shell C burning contribution (filled triangles); the explosive contribution (filled squares).

bor being ⁵⁸Fe. At temperatures below $2 \cdot 10^9$ K ⁶⁰Fe is mainly produced by neutron capture on the unstable nucleus ⁵⁹Fe and destroyed by the (n, γ) reaction (that always overcomes the beta decay). Since ⁵⁹Fe is unstable, the ⁶⁰Fe production rate depends on the competition between the ⁵⁹Fe $(n, \gamma)^{60}$ Fe reaction and the ⁵⁹Fe $(\beta^{-})^{59}$ Co decay. At temperatures above $2 \cdot 10^9$ K, ⁶⁰Fe is totally destroyed mainly by (γ, n) photodisintegrations and (p, n) reactions. Hence, two requirements must be fulfilled in order to obtain a substantial production of ⁶⁰Fe: 1) the neutron density must be high enough (i.e. the temperature must be high enough) to allow the ⁵⁹Fe $(n, \gamma)^{60}$ Fe reaction to overcome the ⁵⁹Fe $(\beta^{-})^{59}$ Co decay; 2) the temperature must be not too high to lead to the complete destruction of ⁶⁰Fe via (γ, n) and (p, n) reactions. An order of magnitude estimate of the neutron density necessary to cross the ⁵⁹Fe bottleneck may be derived by equating the (n,γ) and β^{-} decay rates. A comparison between such a neutron density and the central neutron density obtained during the evolution shows that no substantial production of 60 Fe is obtained in any central burning of a massive star. Indeed, for temperatures below $2 \cdot 10^9$ K the actual neutron density is always below the one required to produce a substantial amount of 60 Fe. On the contrary, the larger burning temperatures at which the shell burnings occur allow a much higher production of 60 Fe. In particular, in stars in the mass interval 40-120 M_{\odot}, shell He burning occurs at temperatures as high as $4 \cdot 10^8$ K. This implies a neutron density of $6 \times 10^{10} - 10^{12}$ n/cm³, the neutrons being produced mainly by the 22 Ne $(\alpha, n)^{25}$ Mg reaction, and hence a large amount of 60 Fe. In analogy with shell He burning, also shell C burning occurs at temperatures high enough $(T > 1.3 \cdot 10^9 \text{ K} \text{ for stars in the mass interval 20-120 } M_{\odot})$ that a high neutron density is obtained $(6 \times 10^{11} - 6 \times 10^{12} \text{ n/cm}^3)$ and hence a large amount of 60 Fe is synthesized. Also in this case the main neutron source is the ${}^{22}Ne(\alpha, n){}^{25}Mg$ reaction, the alpha particles being provided by the ${}^{12}C({}^{12}C, \alpha){}^{20}Ne$ reaction. It must be noted, at this point, that the presence of a convective shell plays a crucial role for the synthesis of ⁶⁰Fe. Indeed, it has the double responsibility of bringing new fuel (α particles and ²²Ne) in the region where the active burning occurs and simultaneously of bringing the freshly made ⁶⁰Fe outward in mass, i.e. at lower temperatures where the neutron density becomes negligible and the ⁶⁰Fe half life increases substantially. Shell Ne burning occurs at temperatures high enough, but still below the critical value for the total destruction of ⁶⁰Fe, to allow a large neutron density. However, the lack of an extended and stable convective shell lasting up to the moment of the explosion prevents the build up of a significant amount of ⁶⁰Fe. In shell O and Si burnings the temperature is so high (above $2 \cdot 10^9$ K) that no appreciable amount of 60 Fe is produced. The hydrostatic production of 60 Fe as a function of the stellar mass is shown in Figure 1. A comparison between the contribution due to

the shell He burning and shell C burning shows that in stars below 60 M_{\odot} the hydrostatic production of 60 Fe is dominated by the contribution of the shell C burning while above this limit the 60 Fe is mainly due to the shell He burning. The local minimum corresponding to the 30 M_{\odot} is the consequence of the lack of an efficient C convective shell lasting up to the presupernova stage in this model. The isotope ⁶⁰Fe is eventually produced during the explosion in the regions heated up to a temperature of $T_{peak} \simeq 2.2 \times 10^9$ K. Indeed, for the typical explosive burning timescales (~ 1 s), below this critical temperature the neutron density is too low to allow a substantial production of ⁶⁰Fe while above this limit ⁶⁰Fe is totally destroyed by photodisintegration reactions. Since in most cases such a temperature is reached either at the base or within the C convective shell and since the matter behind the shock wave can be assumed radiation dominated (Weaver & Woosley, 1980), the amount of ⁶⁰Fe produced during the explosion will depend on the local abundances of 20 Ne, 12 C, 23 Na, and 22 Ne left by the last C convective shell episode and on the final MR relation at the moment of the core collapse (Chieffi & Limongi, 2002). Figure 1 shows the total yield of 60 Fe as a function of the stellar mass together with the explosive and hydrostatic contributions. There is a global direct scaling with the initial mass and a quite monotonic behavior: the two exceptions are the 13 M_{\odot} and the 30 M_{\odot} models. The 13 M_{\odot} model constitutes a striking exception because a large amount of 60 Fe is synthesized by the explosion in this case. The reason is that the peak temperature of $2.2\times 10^9~{\rm K}$ occurs beyond the outer border of the C convective shell where the abundances of ¹²C and ²²Ne, in particular, are much higher than in the C convective shell. The minimum corresponding to the 30 M_{\odot} model has been already discussed (see above). Below 60 M_{\odot} the total yield is dominated by the contribution of the C convective shell while above this mass it is the He convective shell to



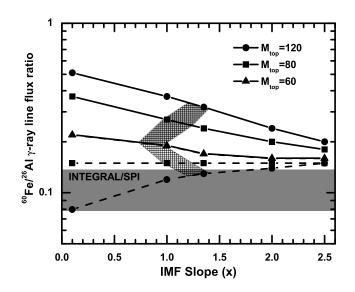


Fig. 2. ${}^{60}\text{Fe}/{}^{26}\text{Al} \gamma$ -ray line flux ratio integrated over a single power low IMF as a function of the slope of the IMF for three different upper mass limits; $M_{\text{top}} = 60 \text{ M}_{\odot}$ (filled triangles); $M_{\text{top}} = 80 \text{ M}_{\odot}$ (filled squares); $M_{\text{top}} = 120 \text{ M}_{\odot}$ (filled circles). The solid lines refer to the standard models, while the dashed lines to models in which the contribution to the ${}^{60}\text{Fe}$ of the He convective shell of the more massive stars is removed.

4 Comparison to observations

To compare properly with the observations (see introduction), the yields of both ²⁶Al and ⁶⁰Fe must be integrated over a stellar Initial Mass Function (IMF) $\phi(m)$. We assume here that the IMF is described by a single power low, i.e., $\phi(m) = km^{-1+x}$. Figure 2 shows the ⁶⁰Fe/²⁶Al γ -ray line flux ratio as a function of the slope x of the IMF, obtained for three different values of the IMF upper mass limit, i.e., M_{top} = 60, 80 and 120 M_{\odot} (solid lines). The horizontal shaded area refers to the ⁶⁰Fe/²⁶Al γ -ray line flux ratio reported by INTEGRAL/SPI (Harris et al., 2005) while the hatched areas correspond to the region where the ratio between Type Ib/c and Type II supernovae is compatible with the observed value of 0.3 ± 0.04 , as reported by (Cappellaro & Turatto, 2001). Figure 2 clearly shows that our theoretical predictions always overestimate the observed ${}^{60}\text{Fe}/{}^{26}\text{Al} \gamma$ -ray line flux ratio for any choice of the slope of the IMF and the IMF upper mass limit. This is due to the copious ${}^{60}\text{Fe}$ production in stars more massive than 40 M_{\odot}. Indeed, the fit is much more improved if such a contribution is artificially removed in these stars (dashed lines in Figure 2). A more detailed discussion of the implications of these result will be addressed soon in a forthcoming paper.

References

- Cappellaro, E., and Turatto, M. 2001, ASSL Vol. 264, "The Influence of Binaries on Stellar Population Studies," 199
- Chieffi, A., and Limongi, M. 2002, ApJ, 577, 281
- Chieffi, A., and Limongi, M. 2004, ApJ, 608, 405
- Clayton, D.D. 1982, in "Essays in Nuclear Astrophysics", ed. C.Barnes et al. (Cambridge:CUP), 401
- Harris, M.J., Knödlseder, J., Jean, P., Cisana, E., Diehl, R., Lichti, G.G., Roques, J.P., Schanne, S., and Weidenspointner, G. 2005, A&A, 433, L49
- Langer, N., Braun, H., and Fliegner, J. 1995, Ap&SS, 224, 275
- Meynet, G., Arnould, M., Prantzos, N., and Paulus, G. 1997, A&A, 320, 460
- Palacios, A., Meynet, G., Vuissoz, C., Knödlseder, J., Schaerer, D., Cerviño, M., and Molawi, N. 2005, A&A, 429, 613
- Rauscher, T., Heger, A., Hoffman, R., and Woosley, S.E. 2002, ApJ, 574, 323
 Smith, D.M. 2003, ApJL, 589, L55

Thielemann, F.K., Nomoto, K., and Hashimoto, M. 1996, ApJ, 460, 408

- Weaver, T.A., Zimmerman, G.B., and Woosley, S.E. 1978, ApJ, 225, 1021
- Weaver, T.A., and Woosley, S.E. 1980, in Ann. NY Acad. Sci., 336, Ninth Texas Symp. on Relativistic Astrophysics, ed. J. Ehlers, J. Pressy, & M. Walker, 335
- Woosley, S.E., and Weaver, T.A. 1995, ApJS, 101, 181