

The importance of $^{15}\text{O}(\alpha, \gamma)^{19}\text{Ne}$ to X-ray bursts and superbursts

Jacob Lund Fisker, Joachim Görres, and Michael Wiescher
*Department of Physics and Joint Institute for Nuclear Astrophysics,
 University of Notre Dame, Notre Dame, IN 46556*
 jfisker@nd.edu, jgoerres@nd.edu, mwiesche@nd.edu

Barry Davids
TRIUMF, 4004 Wesbrook Mall, Vancouver, BC V6T 2A3, Canada
 davids@triumf.ca

ABSTRACT

One of the two breakout reactions from the hot CNO (HCNO) cycle is $^{15}\text{O}(\alpha, \gamma)^{19}\text{Ne}$, which at low temperatures depends strongly on the resonance strength of the 4.033 MeV state in ^{19}Ne . An experimental upper limit has been placed on its strength, but the lower limit on the resonance strength and thereby the astrophysical reaction rate is unconstrained experimentally. However, this breakout reaction is crucial to the thermonuclear runaway which causes type I X-ray bursts on accreting neutron stars. In this paper we exploit astronomical observations in an attempt to constrain the relevant nuclear physics and deduce a lower limit on the reaction rate. Our sensitivity study implies that if the rate were sufficiently small, accreting material would burn stably without bursts. The existence of type I X-ray bursts and superbursts consequently suggests a lower limit on the $^{15}\text{O}(\alpha, \gamma)^{19}\text{Ne}$ reaction rate at low temperatures.

Subject headings: X-rays: bursts — nuclear reactions, nucleosynthesis, abundances — stars: neutron

1. Introduction

Type I X-ray bursts were discovered independently by Grindlay et al. (1976) and Belian et al. (1976) and occur in matter-transferring binary systems in which a neutron star accretes hydrogen and helium from an unevolved companion star (Woosley & Taam 1976; Joss 1977, 1978; Taam 1980; Ayasli & Joss 1982; Lewin et al. 1995; Bildsten 1998). The transferred matter is heated to $1 - 2 \times 10^8$ K while it slowly descends into the neutron star atmosphere as freshly infalling material continuously piles on top of it. At these temperatures hydrogen burns stably into helium at a constant and temperature-independent rate given by the half lives of two nuclei participating in the β -limited HCNO cycle (Wallace & Woosley 1981).

where the decay constants $\lambda = \ln 2/T_{1/2}$ are given by the half lives of ^{14}O and ^{15}O , and X_{HCNO} is the total mass fraction of these two nuclei. The triple- α reaction concurrently increases the mass fraction of HCNO material while depleting helium (Bildsten 1998). The mass fraction of HCNO material is important because it regulates the rate at which hydrogen burns to helium, determining the initial composition and the characteristics of the burst (Fujimoto et al. 1981; Fushiki & Lamb 1987; Cumming 2003; Narayan & Heyl 2003).

The mass fraction of HCNO material can decrease through processing into heavier isotopes via the $^{15}\text{O}(\alpha, \gamma)^{19}\text{Ne}$ and $^{18}\text{Ne}(\alpha, p)^{21}\text{Na}$ breakout reactions (Wallace & Woosley 1981; Wiescher et al. 1999). This can happen either during the burst, when peak temperatures exceed 10^9 K, or during the quiescent, non-bursting phase. At temperatures characteristic of the quiescent phase

$$\frac{dX_H}{dt} = -\frac{\lambda_{14\text{O}}\lambda_{15\text{O}}}{\lambda_{14\text{O}} + \lambda_{15\text{O}}}X_{\text{HCNO}}, \quad (1)$$

($T \lesssim 2 \times 10^8$ K) only the $^{15}\text{O}(\alpha, \gamma)^{19}\text{Ne}$ reaction allows significant leakage out of the HCNO cycle (Hahn et al. 1996). In this case the leak of HCNO material into heavier isotopes depends on the ratio between the α capture rate of ^{15}O and its decay rate

$$R = \frac{N_A \langle \sigma v \rangle \rho X_\alpha / A_\alpha}{\lambda_{^{15}\text{O}}}, \quad (2)$$

where $\langle \sigma v \rangle$ is the thermally averaged $^{15}\text{O}(\alpha, \gamma)$ reaction rate per particle pair, N_A is the Avogadro constant, ρ is the stellar mass density, X_α is the ^4He mass fraction and A_α its atomic mass.

What happens therefore depends on the relatively unknown $^{15}\text{O}(\alpha, \gamma)^{19}\text{Ne}$ reaction rate: If the rate is comparable to the Caughlan & Fowler (1988) rate, then the leak will be important in reducing the HCNO mass fraction of Eq. [1] and therefore in decreasing the rate at which hydrogen burns into helium as matter sinks. With long burst recurrence times of thousands of seconds or even days (Strohmayer & Bildsten 2003), even small reaction rates can be significant, allowing hydrogen to survive to great depths. In addition, a rate of this magnitude would deplete ^{15}O above the ignition point during the burst runaway, ensuring that little or no ^{15}O survives for the next burst and requiring the accretion of a fresh layer of material.

However, the α width of the dominant 4.033 MeV state in ^{19}Ne is not well known, so the rate could be lower. If the rate is lower, there will not be any significant leak out of the HCNO cycle, whence hydrogen would burn to helium at a faster rate, depleting hydrogen from the ignition zone. In addition, a lower rate would prevent or weaken the breakout via $^{15}\text{O}(\alpha, \gamma)^{19}\text{Ne}$ ensuring less energy generation during the initial stages of the burst (Taam & Picklum 1979; Ayasli & Joss 1982; Hanawa & Fujimoto 1984; Wiescher et al. 1999). The survival of a significant fraction of ^{15}O in the upper layers would increase the hydrogen burning prior to subsequent bursts, thus altering the composition at the time of the runaway.

In this paper we show that a sufficiently small $^{15}\text{O}(\alpha, \gamma)$ rate can even prevent subsequent runaways, causing hydrogen and helium to burn stably. Stable burning creates copious amounts of ^{12}C and other $A \lesssim 20$ nuclei which have implications for superbursts. Astronomical observations may lead to better constraints on this rate and mo-

tivate future measurements of the $^{15}\text{O}(\alpha, \gamma)^{19}\text{Ne}$ reaction rate. Such measurements would help refine current x-ray burst and superburst models.

2. The $^{15}\text{O}(\alpha, \gamma)^{19}\text{Ne}$ reaction rate

For temperatures below 6×10^8 K, the $^{15}\text{O}(\alpha, \gamma)$ reaction rate is dominated by the resonant contribution of the $3/2^+$ state at 4.033 MeV in ^{19}Ne , which is α -unbound by 504 keV. Appreciable resonant contributions also come from the states at 4.379, 4.600, and 4.712 MeV. At higher temperatures contributions from higher-lying states must be included. Non-resonant capture also plays a role, but is only really important below 10^8 K.

The rate was first calculated by Wagoner (1969) and later revised by Wallace & Woosley (1981) and Langanke et al. (1986). In this paper we provide a new estimate of the rate based on recent experiments and calculations. We calculate three rates, a best rate and upper and lower limits.

The S factor for non-resonant capture was calculated by Langanke et al. (1986) within the framework of the direct capture model of Rolfs (1973), adopting the known reduced α widths of the bound mirror states in ^{19}F . A constant S factor of 23 MeV b was adopted by Langanke et al. (1986) for the reaction rate calculation. The reactions $^{15}\text{N} + \alpha$ and $^{15}\text{O} + \alpha$ are isospin mirrors leading to analog states in ^{19}F and ^{19}Ne . Therefore it is justified to assume that the reduced α widths in ^{19}F and ^{19}Ne are similar, which is supported by a comparison by Davids et al. (2003). The non-resonant contribution was also calculated by Dufour & Descouvemont (2000) using the generator coordinate method. Despite the fact that the authors of this work state that the $E1$ transition probabilities are overestimated and that the resulting S factor should be considered an upper limit on the non-resonant contribution, they find an S factor only 85% as large as the Langanke et al. (1986) result. For the non-resonant contribution, we adopt the Dufour & Descouvemont (2000) calculation for our best rate, 1/3 of it for our lower limit, and use the Langanke et al. (1986) calculation for our upper limit.

The contributions of resonances are proportional to $\Gamma_\alpha \Gamma_\gamma / \Gamma_{\text{total}}$ with $\Gamma_{\alpha(\gamma)}$ the $\alpha(\gamma)$ partial width and Γ_{total} the total width of the state; for the states under consideration here, no other chan-

nels are open, so $\Gamma_{total} = \Gamma_{\alpha} + \Gamma_{\gamma}$. In addition, for the two lowest-lying states, $\Gamma_{\alpha} \ll \Gamma_{\gamma}$, and their strengths are directly proportional to their α widths Γ_{α} . These widths are not known for the resonances of interest and cannot be measured directly without an intense, radioactive ^{15}O beam at low energy.

Several indirect measurements of Γ_{α} for these resonances have been published. Mao et al. (1996) analyzed the α reduced width of the analog state of the 4.033 level in ^{19}F and studied carefully the dependence of the result on the model parameters. These calculations led to an α width of 11.5 μeV . An alternative approach is the measurement of the α -decay branching ratio $\Gamma_{\alpha}/\Gamma_{total}$. Two recent experiments, Davids et al. (2003) and Rehm et al. (2003), found 90% confidence level upper limits of 4.3×10^{-4} and 6×10^{-4} , respectively. To deduce the α width from this ratio, the total width must also be known. A lifetime measurement by Davidson & Roush (1973) and a Coulomb excitation experiment by Hackman et al. (2000) set 2σ limits on the total width, $6.6 \text{ meV} \leq \Gamma_{total} \leq 445 \text{ meV}$. The lifetime of the mirror state in ^{19}F corresponds to a total width of 73 meV. We adopt the alpha width of Mao et al. (1996) for our recommended rate. The upper limit of 130 μeV for the α width is set by the measured 90% confidence level upper limits on limits on Γ_{total} and the α -decay branching ratio. Considering the uncertainties in the determination of reduced α widths from states in the analog nucleus far below the Coulomb barrier, we consider an α width of 3% of our recommended value, 345 neV, as a conservative lower limit.

For the ^{19}Ne state at 4.379 MeV, Langanke et al. (1986) assumed a reduced α width of 0.02, leading to an α width of 700 μeV . Three experiments report α -decay branching ratios for this state, 0.044 ± 0.032 (Magnus et al. 1990), 0.016 ± 0.05 (Rehm et al. 2003), and a 90% confidence level upper limit of 3.9×10^{-3} (Davids et al. 2003). The first of these was based on poor statistics and represents an upper limit within 2σ , while the energy resolution of the second measurement was not sufficient to resolve the 4.379 MeV level from nearby states, limiting the reliability of the extracted α -decay branching ratio. Therefore we adopt the upper limit of Davids et al. (2003). The lifetime experiment of Davidson & Roush (1973) set a 1σ lower limit on the total width of 5.5 meV.

A shell model calculation using the USD interaction cited in Davids et al. (2003) found a radiative width of 458 meV. Wilmes et al. (2002) have measured the α width of the ^{19}F analog state, from which Davids et al. (2003) have deduced a reduced α width of $0.0078^{+0.0078}_{-0.004}$. Adopting the shell model calculation for the radiative width and the reduced α width from the analog state leads to our recommended α width of 190 μeV . To calculate a lower limit on the α width we use the 1σ lower limits on the total width and the reduced α width and find 1 μeV . Our upper limit on the α width is based on the shell model calculation for the radiative width and the experimental upper limit on the α -decay branching ratio; using these values we calculate an upper limit of 2.3 meV.

Above 1 GK, the states at 4.600, 4.712, and 5.092 MeV make appreciable contributions to the reaction rate. The parameters of these resonances were taken from Davids et al. (2003). Using these results we calculated three different rates of the $^{15}\text{O}(\alpha, \gamma)^{19}\text{Ne}$ reaction: a recommended rate, an upper limit and a lower limit. The rates are shown in Fig. 1. Model 1 represents the upper limit for the reaction rate, model 2 represents the recommended reaction rate, and model 3 represents a conservative lower limit.

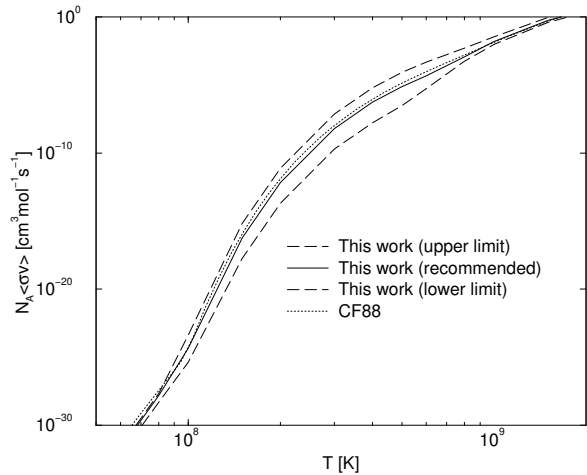


Fig. 1.— The three $^{15}\text{O}(\alpha, \gamma)^{19}\text{Ne}$ reaction rates adopted in this work compared to the rate of Caughlan & Fowler (1988).

3. Computational model calculations

We calculate three x-ray burst models (Fig. [2]) that differ only in their different $^{15}\text{O}(\alpha, \gamma)^{19}\text{Ne}$ reaction rates. The models are calculated using a new, self-consistent, one-dimensional, conservative, implicit finite-difference code based on Liebendörfer et al. (2002). It includes a 298 isotope network, diffusive heat transport and convection, and solves the full general relativistic equations in a comoving frame. The computational domain is discretized into 103 zones with a column depth¹ ranging from $y = 9.9 \times 10^5 \text{ g cm}^{-2}$ to $y = 2.8 \times 10^9 \text{ g cm}^{-2}$, and is bounded by a relativistically corrected radiative zero atmosphere and a realistic core boundary interface (Brown 2000). More details are given in Fisker (2004) and will be described in an upcoming paper. We selected a total (relativistically local) accretion rate of $\dot{M} = 10^{17} \text{ g/s}$ ($0.09 \dot{M}_{\text{Edd}}$), similar to the accretion rates used by Taam et al. (1996) and Woosley et al. (2004).

Fig. [2] shows an initial burst for all models which can be ascribed to the fact that a limit cycle equilibrium (see Lewin et al. (1995); Woosley et al. (2004)) has not been reached. The first burst of

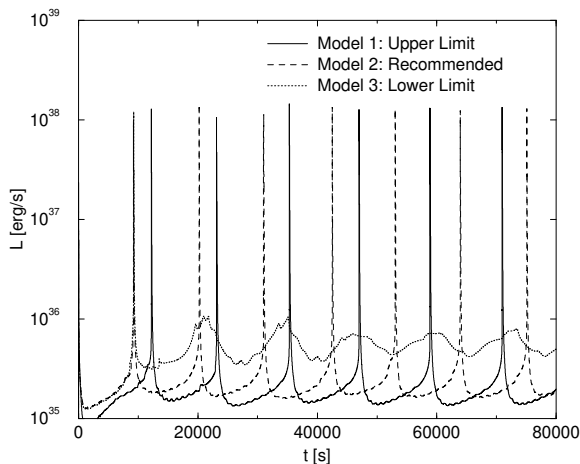


Fig. 2.— Luminosity as a function of time for the various models. Model 3 (lower limit) becomes stable after the first burst.

any model is usually “special”, yet whereas models

¹The mass of a column above an area: $y \equiv \int_{R-r}^R \rho dr$, so $P \simeq gy$, where R is the neutron star radius, ρ is the density, P is the pressure, and g is the surface acceleration of gravity.

1 and 2 both repeat this bursting behavior, model 3 turns stable after the second burst fizzles. We therefore divide the models into two categories, bursting and non-bursting.

3.1. Behavior in bursting models

Models 1 and 2 include comparably high rates and exhibit unstable burning/bursting behavior. During the quiescent phase the $^{15}\text{O}(\alpha, \gamma)^{19}\text{Ne}$ reaction establishes an outflow from the HCNO cycle, thereby reducing X_{HCNO} and ensuring that hydrogen burns slowly and thus survives to a great depth.

For model 2 the thermonuclear instability criterion for a degenerate atmosphere (see e.g. Rakavy & Shaviv (1967)) is violated at $y = 7.9 \times 10^7 \text{ g cm}^{-2}$. One hundred seconds before the burst peak temperature is reached, the ratio R of eq. [2] is $\sim 1\%$; R exceeds $\sim 10\%$ about ten seconds prior to the burst which is just before the $^{14}\text{O}(\alpha, p)^{17}\text{F}$ -reaction becomes competitive and establishes the αp -process (Wallace & Woosley 1981; Fisker et al. 2004). After escaping the HCNO cycle the reaction flow proceeds through the heavier isotopes as described in Woosley et al. (2004). During the runaway, the $^{15}\text{O}(\alpha, \gamma)^{19}\text{Ne}$ reaction will eliminate most of the ^{15}O , since ^{15}O is only formed via the slow $^{14}\text{O}(\beta^+, T_{1/2} = 76\text{s})^{14}\text{N}(p, \gamma)^{15}\text{O}$, thus reducing X_{HCNO} . This means that the conversion of hydrogen to helium for the subsequent burst will be delayed, as explained in section 1.

The final CNO abundance would also be influenced by the amount of accreted CNO material; small values, which might arise from spallation in the atmosphere (Bildsten et al. 1992), have been shown to create chaotic bursting behavior (Taam 1993).

3.2. Behavior in non-bursting model

The low rate of model 3 (c.f. Fig. 1) stops the bursts and causes a slowly oscillating luminosity as seen in Fig. 2. This oscillating behavior will be explained now.

A lower $^{15}\text{O}(\alpha, \gamma)^{19}\text{Ne}$ reaction rate restricts the outflow from the HCNO cycle, thereby causing a significant build up of the HCNO mass fraction at an earlier point (see Fig. 3). The large X_{HCNO} mass fraction in turn converts hydrogen into helium at an increasing rate, fully depleting hydro-

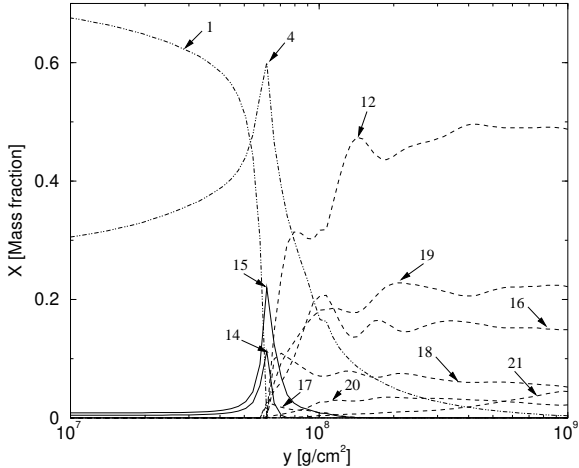


Fig. 3.— The mass fraction of H, ${}^4\text{He}$, and the summed mass fractions of $A=12$, $14-21$ nuclei for the stable steady state burning obtained by using the lower estimate of the ${}^{15}\text{O}(\alpha, \gamma){}^{19}\text{Ne}$ reaction rate as a function of column depth. This snapshot is taken at a time where the envelope is hot and the helium burning front is at $y \approx 6 \times 10^7 \text{ g cm}^{-2}$, its uppermost level.

gen at $y \sim 6 \times 10^7 \text{ g cm}^{-2}$. The associated energy generation raises the temperature of the envelope to $T \sim 3 \times 10^8 \text{ K}$ and increases the rate of the 3α reaction, transforming the helium into ${}^{12}\text{C}$. This is immediately transformed into ${}^{14}\text{O}$ and ${}^{15}\text{O}$ as long as hydrogen is present. The higher temperature moves the helium burning front further out at lower densities, destroying hydrogen through the HCNO cycle up to column densities of $y \sim 5 \times 10^7 \text{ g cm}^{-2}$.

After the hydrogen has been destroyed, energy generation decreases and the layer cools as it is advected down. Since there is no hydrogen, the 3α reaction creates ${}^{12}\text{C}$, which may capture another α particle to become ${}^{16}\text{O}$.

As the temperature of the envelope is now lower, the 3α reaction increases X_{HCNO} at a slower rate, whence hydrogen is burned slower. This allows hydrogen to survive to a depth of about $y \sim 9 \times 10^7 \text{ g cm}^{-2}$ until the increasing temperatures finally speed up the 3α reaction to make sufficient HCNO material to burn hydrogen off again. As a result the burning front of the hydrogen slowly moves back and forth between $y \sim 5 \times 10^7 \text{ g cm}^{-2}$ and $y \sim 9 \times 10^7 \text{ g cm}^{-2}$.

Even while burning in this stable mode (as defined by a one-dimensional model with a lower estimate of the ${}^{15}\text{O}(\alpha, \gamma){}^{19}\text{Ne}$ reaction rate) the neutron star may burst due to other reasons which are not considered in this model, e.g., localized burning or changes in the local accretion rate due to accretion instabilities. In this case a low ${}^{15}\text{O}(\alpha, \gamma){}^{19}\text{Ne}$ reaction rate will cause a restricted outflow of ${}^{15}\text{O}$ during the burst, thus preserving HCNO material for the next burst. This causes the HCNO cycle to run comparatively faster until the subsequent burst, which means that more hydrogen is depleted by stable burning, thereby increasing the observable α -parameter of the XRB source.

4. Implications for superbursts

Superbursts have been observed from a number of sources (Wijnands 2001; Kuulkers 2002; Cornelisse et al. 2002) and have been theorized to be caused by carbon burning in the neutron star ocean (Cumming & Bildsten 2001). The narrow parameter space in which superbursts are possible is given in Cumming & Bildsten (2001), but current calculations (Schatz et al. 1999, 2001; Woosley et al. 2004; Fisker 2004) have not been able to generate the required amounts of ${}^{12}\text{C}$; in addition, these calculations leave residual ${}^4\text{He}$ which will stably burn the ${}^{12}\text{C}$ into ${}^{16}\text{O}$ as matter sinks deeper into the ocean.

However, Fig. 3 shows that the ashes of stable burning almost solely comprise ${}^{12}\text{C}$ along with other isotopes, mainly ${}^{16}\text{O}$, ${}^{19}\text{F}$, ${}^{18}\text{F}$ and ${}^{18}\text{O}$. This means that stable burning of this kind need not be maintained at all times, but can work for short periods of a few months, which are sufficient to generate the required carbon for the next superburst. Cumming & Macbeth (2004) estimate a duration of weeks for the cooling time of a superburst, during which the ocean is still hot enough to prevent x-ray bursts from occurring. This means that continuously accreting matter burns stably during this time, whence a significant fraction of the nuclei shown in Fig. 3 could be generated.

One might also speculate that the local accretion rate is not the same all over the star, and that high local accretion rates might cause material to burn stably. It is therefore important to establish the value of the critical accretion rate where un-

stable burning turns stable (see Rembges (1999) and Fisker et al. (2003)) as well as obtain a good model of how the accretion flow distributes itself on the star.

5. Conclusions

We have demonstrated the significance of the $^{15}\text{O}(\alpha, \gamma)^{19}\text{Ne}$ reaction to x-ray burst behavior and suggested a lower limit on the rate which could and should be pursued experimentally.

Long intermittent periods of stable burning, which may last for months, have been observed from burst sources; a lower value of the $^{15}\text{O}(\alpha, \gamma)^{19}\text{Ne}$ reaction rate will help stabilize stable burning. The reaction rate determines the value of the critical accretion rate.

In addition we have shown a way to generate the necessary carbon for the superburst theory to be valid. We have also shown that several different kinds of $A \lesssim 20$ nuclei are generated; applying this to superburst calculations requires proper knowledge of the fusion rates between these nuclei.

We thank H. Schatz and S. Austin for suggesting an investigation of this rate and A.N. Ostrowski for discussions. JLF, JG, and MW were supported by NSF-PFC grant PHY02-16783 through the Joint Institute for Nuclear Astrophysics². BD acknowledges support from the Natural Sciences and Engineering Research Council of Canada.

REFERENCES

- Ayasli, S. & Joss, P. C. 1982, *Astrophys. J.*, 256, 637
- Belian, R. D., Conner, J. P., & Evans, W. D. 1976, *Astrophys. J. Lett.*, 206, L135
- Bildsten, L. 1998, in *The Many Faces of Neutron Stars*, ed. R. Buccheri, J. van Paradijs, & M. A. Alpar (Kluwer), 419
- Bildsten, L., Salpeter, E. E., & Wasserman, I. 1992, *Astrophys. J.*, 384, 143
- Brown, E. F. 2000, *Astrophys. J.*, 531, 988
- Caughlan, G. R. & Fowler, W. A. 1988, *At. Data Nucl. Data Tables*, 40, 283
- Cornelisse, R., Kuulkers, E., J. J. M. In't Zand, Verbunt, F., & Heise, J. 2002, *Astron. Astrophys.*, 382, 174
- Cumming, A. 2003, *Thermonuclear X-ray bursts: Theory vs. Observations*, astro-ph/0309626
- Cumming, A. & Bildsten, L. 2001, *Astrophys. J. Lett.*, 559, L127
- Cumming, A. & Macbeth, J. 2004, *Astrophys. J. Lett.*, 603, L37
- Dauids, B., van den Berg, A. M., Dendooven, P., Fleurot, F., Hunyadi, M., de Huu, M. A., Siemssen, R. H., Hernanz, M., Jose, J., Rehm, K. E., & Wuosmaa, A. H. 2003, *Phys. Rev.*, C67, 065808
- Davidson, J. & Roush, M. 1973, *Nucl. Phys.*, A213, 332
- Dufour, M. & Descouvemont, P. 2000, *Nucl. Phys.*, A 672, 153.
- Fisker, J. L. 2004, PhD thesis, Univ. Basel
- Fisker, J. L., Hix, W. R., Liebendörfer, M., & Thielemann, F.-K. 2003, *Nucl. Phys.*, A718, 614
- Fisker, J. L., Thielemann, F.-K., & Wiescher, M. 2004, *Astrophys. J. Lett.*, 608, L61
- Fujimoto, M. Y., Hanawa, T., & Miyaji, S. 1981, *Astrophys. J.*, 246, 267
- Fushiki, I. & Lamb, D. Q. 1987, *Astrophys. J.*, 323, L55
- Grindlay, J. E., Gursky, H., Schnopper, H., Parsignault, D. R., Heise, J., Brinkman, A. C., & Schrijver, J. 1976, *Astrophys. J. Lett.*, 205, L127.
- Hackman, G., Austin, S. M., Glasmacher, T., Aumann, T., Brown, B. A., Ibbotson, R. W., Miller, K., Pritychenko, B., Riley, L. A., Roeder, B., and Spears, E. 2000, *Phys. Rev. C*, 61, 052801(R).

²see <http://www.JINAweb.org>

- Hahn, K. I., Garca, A., Adelberger, E. G., Magnus, P. V., Bacher, A. D., Bateman, N., Berg, G. P., Blackmon, J. C., Champagne, A. E., Davis, B., Howard, A. J., Liu, J., Lund, B., Mao, Z. Q., Markoff, D. M., Parker, P. D., Smith, M. S., Stephenson, E. J., Swartz, K. B., Utku, S., Vogelaar, R. B., & Yildiz, K. 1996, *Phys. Rev.*, C54, 1999
- Hanawa, T. & Fujimoto, M. Y. 1984, *Publ. Astron. Soc. Japan*, 36, 199
- Joss, P. C. 1977, *Nature*, 270, 310
- . 1978, *Astrophys. J. Lett.*, 225, L123
- Kuulkers, E. 2002, *Astron. Astrophys.*, 383, L5
- Langanke, K., Wiescher, M., Fowler, W. A., & Görres, J. 1986, *Astrophys. J.*, 301, 629
- Lewin, W. H. G., van Paradijs, J., & Taam, R. E. 1995, in *X-Ray Binaries*, ed. W. H. G. Lewin, J. van Paradijs, & E. van den Heuvel (Cambridge Univ. Press), 175
- Liebendörfer, M., Rosswog, S., & Thielemann, F.-K. 2002, *Astrophys. J. Suppl.*, 141, 229
- Magnus, P., Smith, M., Howard, A., & Parker, P. 1990, *Nucl. Phys.*, A506, 332
- Mao, Z. Q., Fortune, H. T., & Lacaze, A. G. 1996, *Phys. Rev.*, C53, 1197
- Narayan, R. & Heyl, J. S. 2003, *Astrophys. J.*, 599, 419
- Rakavy, G. & Shaviv, G. 1967, *Ap&SS*, 1, 347
- Rehm, K., Wuosmaa, A., Jiang, C., Caggiano, J., Greene, J., Heinz, A., Henderson, D., Janssens, R., Moore, E. F., Mukherjee, G., Pardo, R.C., Pennington, T., Schiffer, J., Siemssen, R., Paul, M., Jisonna, L., & Segel, R.E. 2003, *Phys. Rev.*, C67, 065809
- Rembges, F. 1999, PhD thesis, University of Basel
- Rolfs, C. 1973, *Nucl. Phys.*, A217, 29
- Schatz, H., Aprahamian, A., Barnard, V., Bildsten, L., Cumming, A., Ouellette, M., Rauscher, T., Thielemann, F.-K., & Wiescher, M. 2001, *Phys. Rev. Lett.*, 86, 3471
- Schatz, H., Bildsten, L., Cumming, A., & Wiescher, M. 1999, *Astrophys. J.*, 524, 1014
- Strohmayer, T. E. & Bildsten, L. 2003, *New Views of Thermonuclear Bursts*, astro-ph/0301544
- Taam, R. E. 1980, *Astrophys. J.*, 241, 358
- . 1993, *Astrophys. J.*, 413, 324
- Taam, R. E. & Picklum, R. E. 1979, *Astrophys. J.*, 233, 327
- Taam, R. E., Woosley, S. E., & Lamb, D. Q. 1996, *Astrophys. J.*, 459, 271
- Wagoner, R. V. 1969, *Astrophys. J. Suppl.*, 18, 247.
- Wallace, R. K. & Woosley, S. E. 1981, *Astrophys. J. Suppl.*, 45, 389
- Wiescher, M., Görres, J., & Schatz, H. 1999, *J. Phys G: Nucl. Phys.*, 25, R133.
- Wilmes, S., Wilmes, V., Staudt, G., Mohr, P., & Hammer, J. W. 2002, *Phys. Rev. C* 66, 65802.
- Wijnands, R. 2001, *Astrophys. J.*, 554, L59
- Woosley, S. E., Heger, A., Cumming, A., Hoffman, R. D., Pruet, J., Rauscher, T., Fisker, J. L., Schatz, H., Brown, B. A., & Wiescher, M. 2004, *Astrophys. J. Suppl.*, 151, 75
- Woosley, S. E. & Taam, R. E. 1976, *Nature*, 263, 101