Measuring mass and angular momentum of black holes with high-frequency quasi-periodic oscillations

B. Aschenbach

Max-Planck-Institut für extraterrestrische Physik, P.O. Box 1312, Garching bei München, 85741, Germany

Received ...; Accepted ...

Abstract. 3:2 and/or 3:1 twin high frequency quasi-periodic oscillations (HFQPOs) have been measured for the three microquasars GRO J1655-40, XTE J1550-564 and GRS 1915+105. For a test particle orbiting a rotating black on a stable circular orbit there exist two different orbits at which the vertical and radial epicyclic oscillations are in either a 3:1 or 3:2 parametric resonance for any choice of the black hole angular momentum *a*. If the two orbits are required to be frequency commensurable Keplerian orbits there is only one solution for the two orbit radii and *a*. This model predicts that the microquasars have the same *a*, and it predicts their black hole masses on the basis of the measured HFQPOs in agreement with the dynamically determined masses. Application of this model to the Galactic Center black hole Sgr A* using the recently measured QPOs (Genzel et al., 2003, Aschenbach et al., 2004) leads to a black hole mass of $(3.28 \pm 0.13) \times 10^6 M_{\odot}$, and the same *a* as for the microquasars. The possibility that all four sources have a = 0.99616 suggests that this value is the upper limit of *a* imposed by general relativity. The same value for the lower orbit radius and the same value for *a* are also suggested by an analysis of the general relativistic expression for the radial gradient of the orbital velocity, which changes sign in a narrow annular region around the lower orbit when a > 0.9953.

Key words. accretion discs, QPOs, relativity, – Galaxy: center – Galaxy: nucleus – Galaxy: fundamental parameters – X-rays: individuals: Sgr A* – X-rays: individuals: GRO J1655-40 – X-rays: individuals: XTE J1550-564 – X-rays: individuals: GRS 1915+105 – X-rays: individuals: XTE J1859-226 – X-rays: general

1. Introduction

High-frequency gasi-periodic oscillations (HFQPO) have been observed in quite a number of X-ray binaries containing a compact object, i.e. neutron stars or black holes. HFQPOs are considered to originate in the accretion disk around the compact object. A special group is obviously set up by the galactic microquasars GRO J1655-40, XTE J1550-564 and GRS 1915+105. They are special because they do not show just one frequency but twin frequencies at a fixed ratio of 3:2 (Abramowicz & Kluźniak, 2001, Remillard et al., 2002), which are 450, 300 Hz (Strohmayer 2001a, Remillard et al., 1999), 276, 184 Hz (Remillard et al., 2002) and 168, 113 Hz (Remillard et al., 2003, McClintock & Remillard, 2004), respectively. Out of those three objects XTE J1550-564 might have an additional power spectral density peak at 92 Hz, the significance of which is modest, however (Remillard et al., 2002).

Around the time the discoveries were made, it was suggested independently that some resonance effect in the accretion disk could give rise to such a 3:2 frequency behaviour (Kluźniak & Abramowicz, 2001a, b). There are three fundamental oscillation modes for a test particle orbiting a black hole, which produce the orbital or azimuthal (Kepler) frequency, the radial (in the orbital plane) epicyclic frequency and the vertical or polar (perpendicular to the orbital plane) epicyclic frequency. Initially it has been suggested that the 3:2 frequency ratio is due to a coupling of orbital and radial frequency (Abramowicz & Kluźniak, 2001, Schnittman & Bertschinger, 2004). However, the proponents of the resonance theory then concentrated on a parametric 3:2 resonance between the polar and the radial epicyclic modes (Kluźniak & Abramowicz 2002, Abramowicz et al. 2002, 2003, Abramowicz & Kluźniak 2003, Kluźniak & Abramowicz 2003, Rebusco, 2004), and Remillard et al. (2002) found solutions for a 3:2 frequency ratio for each of the three possible couplings, i.e. orbital/radial, orbital/polar and radial/polar. The method of associating a frequency to one specific oscillation mode has in principle the benefit that from frequency measurements the mass M, the angular momentum a (the Kerr parameter) of the black hole and the radial position of the orbiting test particle in the accretion disk can be determined. But with the measurement of even several frequencies the relevant equations remain underdetermined and more information is needed. So, in general the mass, which has been determined from the dynamics of the binary orbit for each of the three microquasars, has been made use of and a value of a could be determined, which, however, is different for each of the three coupling possibilities.

Send offprint requests to: Bernd Aschenbach (bra@mpe.mpg.de)

Furthermore, as Remillard et al. (2002) have pointed out on their findings on XTE J1550-564 that the frequency ratio might not be just 3:2 but that 3:1 is another possibility, one ends up with a choice for a of one out of six, still adopting M from dynamical measurements. There may be a possibility to resolve this ambiguity by introducing another constraint in the resonance model.

I have investigated whether both a 3:2 and a 3:1 parametric resonance between the vertical and radial epicyclic frequencies would exist, of course at two different orbits, but that these two orbits are commensurable orbits. The commensurability is meant in the traditional sense that the Kepler frequencies of the two orbits come in ratios of natural numbers. Actually, there exists such a configuration and there is only one solution, so that the Kepler frequency of the inner orbit is three times the Kepler frequency of the outer orbit. Furthermore, this solution allows only one value for the angular momentum, which is a = 0.99616. The mass of the black hole M is uniquely determined after a choice for one of the two possible orbits has been made. It is likely that the discriminator between the orbits is the mass accretion rate. In any case the two possible values for M differ by a factor of 1.5 only. The masses of the three black holes in GRO J1655-40, XTE J1550-564 and GRS 1915+105, predicted by this model on the basis of their measured HFQPOs, agree in each case with the dynamically determined masses within their measurement uncertainty range. I have applied this model also to the Galactic Center black hole, Sgr A*, making use of the one quasi-period recently published by Genzel et al. (2003) and the quasi-periods published by Aschenbach et al. (2004). Again, the predicted black hole mass agrees very well with the dynamically determined mass (section 3). The possible relevance of the 3:2 resonance model to the periodicities reported for Sgr A* has been mentioned in the papers of Kluźniak, Abramowicz & Lee (2003) and Abramowicz et al. (2004).

I have checked the general relativistic expressions for the motion of a test particle orbiting a rotating black hole using the canonical Boyer-Lindquist functions for some unexpected behaviour near the two orbits and in the angular momentum range around a = 0.99616. Energy and angular momentum of the test particle remain unconspicuous, but the orbital velocity does not. Whereas for any a < 0.9953 the orbital velocity is monotonically increasing with decreasing radius over the full range of the radius down to the marginally stable orbit, for a > 0.9953 the orbital velocity starts to decrease with decreasing radius over a small radial range before it again rises with decreasing radius. This annular range of decreasing orbital velocity happens to be located where the 3:1 parametric resonance of the vertical and radial epicyclic frequencies appears for a = 0.99616. To me it seems that this finding in not a chance coincidence but is backing the resonance model above. The detailed physics still have to be explored. Further details are given in section 4. Some discussion about the implications is presented in section 5.

2. The model

There are three fundamental cyclic gravitational modes associated with black hole accretion disks (Nowak & Lehr 1998, Merloni et al. 1999), which are the Kepler frequency ($\Omega_{\rm K}$), the disk perturbation frequencies in vertical and radial direction called vertical ($\Omega_{\rm V}$) and radial ($\Omega_{\rm R}$) epicyclic frequency. Each frequency depends on the central, black hole mass M, its angular momentum a and the radial distance r from the center. Equations 1 to 3 show the relations, for which the standard notation of c=G=1 is used. Physical length scales are in units of GM/c² and angular frequencies Ω are in units of c³/GM. r =1 is defined as the gravitational radius r_g. The conversion from observed linear frequency ν measured in Hz to the normalized Ω is obtained through $\nu = \Omega \times c^3/(2 \pi \text{ GM})$ with c, G, M in cgs units.

$$\Omega_{\rm K} = (r^{3/2} + a)^{-1} \tag{1}$$

$$\Omega_{\rm V}^2 = \Omega_{\rm K}^2 \left(1 - \frac{4a}{r^{3/2}} + \frac{3a^2}{r^2} \right) \tag{2}$$

$$\Omega_{\rm R}^2 = \Omega_{\rm K}^2 \left(1 - \frac{6}{r} + \frac{8a}{r^{3/2}} - \frac{3a^2}{r^2} \right) \tag{3}$$

The model I propose to explain the twin HFQPOs observed at a ratio of 3:2 or 3:1 should have both $\Omega_V/\Omega_R = 3:2$ and $\Omega_V/\Omega_R = 3:1$ for the same angular momentum a. Of course, this requires two different orbits with different radii called r_{32} and r_{31} , which follow from Equations 1 to 3. Figure 1 shows r_{32} and r_{31} versus (1 - a). There is no limitation on a, and r_{32} and r_{31} exist for any a. The second requirement is that the two orbits should be commensurable orbits, which in traditional sense means that $\Omega_K(r = r_{31}) = n \times \Omega_K(r = r_{32})$ in it's simplest form, with n a natural number. Figure 2 shows $\Omega_K(r = r_{31}, a)/\Omega_K(r = r_{32}, a)$ versus (1 - a). The maximum value of this ratio is 3.26 and the minimum value is 2.026. Therefore there is a solution but only one solution for n = 3, which in turn fixes the values of a to a = 0.99616, $r_{31} = 1.546$ and $r_{32} = 3.919$. Values of a, r_{31} and r_{32} are truncated.

Table 1 summarizes the values of the relevant frequencies Ω including the Lense-Thirring precession frequency $\Omega_{\rm LT} = \Omega_{\rm K} - \Omega_{\rm V}$ (Merloni et al., 1999) for r_{31} and r_{32} . The parametric resonances are for ratios of 3:1 and 3:2. I note that if a beat frequency of $\Omega_{\rm b} = \Omega_{\rm V} - \Omega_{\rm R}$ exists, which may be indicated by the observation of the 92 Hz frequency in XTE J1550-564, then the parametric resonances would be a 3:2:1 triplet both at r_{31} and r_{32} . Therefore I include $\Omega_{\rm b}$ in Table 1.

It is evident from Table 1 that Ω_V is the upper frequency both in the 3:2 and the 3:1 resonance between Ω_V and Ω_R neglecting Ω_K . Accordingly, the black hole mass can be calculated for the 3:1 resonance (M_{31}) and the 3:2 resonance (M_{32}) from Equations 4 and 5 based on the HFQPO measured upper frequency ν_{up} in Hz:

$$M_{31}/M_{\odot} = 4603.3/\nu_{up} \tag{4}$$

$$M_{32}/M_{\odot} = 3046.2/\nu_{up} \tag{5}$$

Equations 4 and 5 illustrate that M_{31} and M_{32} differ by factor of 1.51 only.

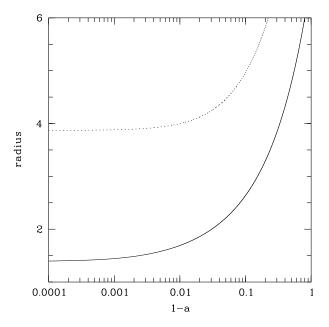


Fig. 1. Radii of orbits for which $\Omega_V / \Omega_R = 3:1$ (solid line) or $\Omega_V / \Omega_R = 3:2$ (dashed line) versus (1 - a).

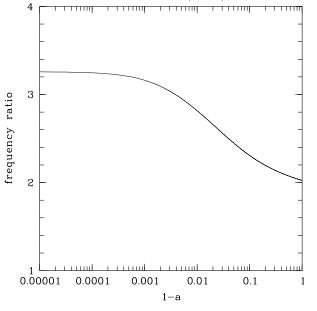


Fig. 2. Ratio of Kepler frequencies $\Omega_{\rm K}(r = r_{31}, a)/\Omega_{\rm K}(r = r_{32}, a)$ versus (1 - a).

Apart from the parametric resonances enforced by the initial requirements, i.e. $\Omega_V(r = r_{31})/\Omega_R(r = r_{31}) = 3:1$, $\Omega_V(r = r_{32})/\Omega_R(r = r_{32}) = 3:2$ and $\Omega_K(r = r_{31})/\Omega_K(r = r_{32}) = 3:1$ it turns out that there are 'cross' resonances connecting r_{31} and r_{32} , which are, apart from the Kepler commensurable orbits, $\Omega_R(r = r_{32})/\Omega_R(r = r_{31}) = 4:3$ and $\Omega_V(r = r_{32})/\Omega_R(r = r_{31}) = 2:1$ (c.f. Table 1). In summary, r_{31} and r_{32} show an extraordinary high degree of parametric resonances.

With a = 0.99616 some radii, useful to know, can be calculated. The event horizon is at $r_H = 1.088$; the static limit in the equatorial plane is at $r_0 = 2$ and the marginally stable orbit is at $r_{ms} = 1.25$ (defined by $\Omega_R = 0$; for the definition by Bardeen et al. (1972) $r_{ms} = 1.306$), which in either

Table 1. Compilation of frequency values for a = 0.99616, $r_{31} = 1.546$ and $r_{32} = 3.919$.

Ω	r_{31}	r_{32}
$\Omega_{\rm K}$	0.342684	0.114228
$\Omega_{\rm V}$	0.142370	0.0942112
Ω_{R}	0.0475116	0.0628118
$\Omega_{\rm b}$	0.0948583	0.0313993
$\Omega_{\rm LT}$	0.200313	0.0200171

case means that both r_{31} and r_{32} are stable orbits, and that r_{31} is within the ergosphere whereas r_{32} is outside of it. In fact, $r_{31} = (r_H + r_0)/2$, which is mid-way between the event horizon and the static limit in the equatorial plane.

3. Comparison with observations

The model so far has made use of just frequency ratios not so much of the absolute frequencies. The test of the model would consist of a comparison with otherwise measured masses or angular momenta. For the three microguasars GRO J1655-40, XTE J1550-564 and GRS 1915+105 measurements of their masses have been made but there is so far no way to determine the angular momenta, so the test is necessarily restricted to their masses. Masses are usually derived from the determination of the orbit parameters in case of a binary. This holds for the three microquasars but also for the black hole Sgr A* in the Galactic Center which is orbited by the S2 (S0-2) star (Schödel et al., 2002, Ghez et al., 2003). Genzel et al. (2003) have reported a QPO period of 16.8 min observed in two nearinfrared flares. Aschenbach et al. (2004) have claimed additionally quasi-periods around 219 s, 700 s, 1150 s and 2250 s, with the 1150 s period being consistent with the NIR period. This set of quasi-periods was found in the power density spectra of one X-ray flare observed with Chandra (Baganoff et al., 2001) and a second X-ray flare with XMM-Newton (Porquet et al., 2003). Interesting in this context is that the frequencies corresponding to the latter three quasi-periods are close to a 3:2:1 ratio. Enforcing such a ratio sequence in a best fit, it turns out that such a ratio is consistent with the measurements. Accordingly, I include the Galactic Center black hole in this test and predict the mass of Sgr A*.

3.1. GRO J1655-40

The frequencies in question are 450 and 300 Hz (Strohmayer 2001a, Remillard et al. 1999) with $\Omega_V = 450$ Hz. According to Equation 5 the predicted black hole mass is $M_{BH} = 6.76 \pm 0.1 M_{\odot}$. The relative uncertainty of the mass is the same as that of the HFQPO measurements of $\approx 1.5\%$. Dynamical mass measurements have been reported by Orosz & Bailyn (1997) with $M_{BH} = 7.02 \pm 0.22 M_{\odot}$ and more recently by Greene et al. (2001) who obtained a mass range of $M_{BH} = 5.8 - 6.8 M_{\odot}$.

The agreement between model prediction and observation is quite satisfactory.

3.2. XTE J1550-564

Frequencies of 276 and 184 Hz (Remillard et al., 2002) have been measured. With $\Omega_V = 276$ Hz Equation 5 predicts a black hole mass of $M_{BH} = 11.04 \pm 0.2 M_{\odot}$. The relative uncertainty of the mass is again due to the accuracy of the HFQPO measurements of $\approx 2\%$. Dynamical mass measurements have been reported by Orosz et al. (2002a) with a $\pm 1\sigma$ mass range of $M_{BH} = 8.4 - 11.6 M_{\odot}$, which is nicely matched by the predicted mass.

3.3. GRS 1915+105

The relevant 3:2 pair at 168 and 113 Hz has only recently been found (Remillard et al., 2003, McClintock & Remillard, 2004). With $\Omega_V = 168$ Hz Equation 5 predicts a black hole mass of $M_{BH}=18.13\pm0.36M_{\odot}.$ The relative uncertainty of the mass is due the accuracy of the HFQPO measurements of $\approx 2\%$. Dynamical mass measurements have been reported by Greiner at al. (2001) with $M_{BH} = 14.0 \pm 4.0 M_{\odot}$ and Harlaftis & Greiner (2004) with $M_{BH} = 14.0 \pm 4.4 M_{\odot}$. Also in this case the predicted mass matches the dynamically mass within the $\pm 1\sigma$ range, but the measurements of this source illustrate nicely the potential uncertainty in dynamical mass measurements. Harlaftis & Greiner (2004) point out that the biggest uncertainty is related to the inclination of the orbit, which for GRS 1915+105 is taken from the inclination of the associated jet assuming that the jet axis is orthogonal to the orbital plane of the binary. If, for instance, the inclination angle is changed from the adopted 66° to 56° the estimated black hole mass is $M_{BH} = 16.9 \pm 5.9 M_{\odot}$ (Harlaftis & Greiner, 2004). Actually, Kaiser et al. (2004) suggest that the inclination angle is 53° putting the best estimate for the dynamical black hole mass at 17.8 M_{\odot} , which is within the $\pm 1\sigma$ measurement of Harlaftis & Greiner (2004), but it is also pretty close to the predicted value of $18.1 M_{\odot}$.

3.4. XTE J1859-226

Cui et al. (2000) report the measurement of a single HFQPO at 187 Hz associated with XTE J1859-226. Filippenko & Chornock (2001) announced a mass function of the binary of $7.4M_{\odot}$, and Brocksopp et al. (2002) discovered associated radio jets suggesting that XTE J1859-226 is another galactic microquasar. Orosz et al. (2002b) and McClintock & Remillard (2004) finally quote an estimated mass of the black hole between 7.6 and 12.0 M_{\odot} . So far there is just one HFQPO measured so that a prediction based on the proposed model is difficult, but there are only two options. If the 187 Hz frequency corresponds to the vertical epicyclic 3:2 resonance the predicted mass (Equation 5) is about 16.3 M_{\odot} and a second HFQPO at 125 Hz, i.e. the radial epicyclic frequency, should be looked for. If, on the contrary, the 187 Hz frequency is the result of the radial epicyclic frequency the expected vertical epicyclic frequency is at 281 Hz and the predicted mass is about 10.9 M_{\odot} , which fits quite nicely in the mass range given by Orosz et al. (2002b) and McClintock & Remillard (2004), but these authors mark the mass range as quite uncertain. A deep search for a second HFQPO would be extremely useful.

3.5. The Galactic Center black hole Sgr A*

Aschenbach et al. (2004) have grouped the frequencies indicated in the power density spectra of two NIR flares (Genzel et al. 2003) and two X-ray flares. There are three groups for which there is evidence that each of the frequencies of one group occurred in at least one NIR and both X-ray flares. These three groups of quasi-periods in seconds, ordered by NIR, Chandra, XMM-Newton, are group 1: (733, 692, 701), group 2: (1026, 1117, 1173) and group 3: (-, 2307, 2178); the duration of the NIR flare was too short to cover the longest period. Looking at the average quasi-period within one group it appears as if the ratio of the average quasi-periods follows a 1:1.5:3 relation which is equivalent to a 3:2:1 relation in frequencies. This is at least consistent in view of the frequency measurement uncertainty. Each of these eight quasi-periods has been observed at low wave number which means that the systematic uncertainty of each period determined from the associated power density spectra is up to $\pm 20\%$. Enforcing a 3:2:1 ratio sequence in a best fit the highest frequency is $\nu_{up} = 1.4035 \pm 0.0574$ mHz or a period of 712 ± 29 s. The two remaining quasi-periods are at 1069 ± 44 s and 2138 ± 87 s. In the paper of Aschenbach et al. (2004) we associated the quasi-period of group 1 with the vertical epicyclic oscillation at the marginally stable orbit and the quasi-period of group 2 with the radial epicyclic oscillation at the radius at which the radial oscillations have their maximum frequency. This together with the association of the 219 s quasi-period to the Kepler period of the marginally stable orbit led to a unique value for the mass and the angular momentum of the black hole. For the quasi-period of group 3 (2150 s) we had no convincing suggestion. This together with the fact that we needed to employ different radial positions for the different frequencies is unsatisfactory. This is taken care now by the association of the quasi-periods of group 1, group 2 and group 3 with the epicyclic modes at just one radius.

Unlike the microquasars which show two frequencies Sgr A* appears to show three frequencies of about similar power spectral densities (Aschenbach et al., 2004), so that it makes sense to classify this as an example of the 3:1 resonance for which Equation 4 applies, and the black hole mass of Sgr A* is predicted to $M_{BH} = (3.28 \pm 0.13) \times 10^6 M_{\odot}$. Measurements of the orbital motion of the star S0-2 (S2) around the GC black hole have resulted in $M_{\rm BH} = 3.7 \pm 1.5$ \times 10⁶M_{\odot} (Schödel et al., 2002), M_{BH} = 4.07 \pm 0.62 \times $10^{6} M_{\odot} (R_0/8 \text{kpc})^3$ (Ghez et al., 2003) with R_0 the distance to the black hole, and $M_{\rm BH} = 3.59 \pm 0.59 \times 10^6 M_{\odot}$ (Eisenhauer et al., 2004). Errors quoted for each of the three mass measurements are 1σ . The mass predicted by the present model agrees with both the Schödel et al. (2002) mass and the mass given by Eisenhauer et al. (2003) but it is slightly out of the 1σ range of the Ghez et al. (2003) measurement for R = 8kpc.

(8)

Application of Equation 5, checking for a 3:2 resonance, gives $M_{BH} = (2.17 \pm 0.1) \times 10^6 M_{\odot}$, which is ruled out by the dynamical measurements. This supports that in the framework of this model the accretion disk around SgrA* is in a 3:1 resonance. The third frequency associated with the resonance state 2 may be either a beat frequency, i.e. $\Omega_{\rm V}$ - $\Omega_{\rm R}$ or the first harmonic of $\Omega_{\rm R}$. In either case a fourth frequency could be expected with is either $\Omega_V + \Omega_R$ or the third harmonic of $\Omega_{\rm R}$. This would correspond to resonance state 4, and the expected period is 534 ± 22 s. Such a period seems to be present in the power density spectrum of the Chandra flare at 494 ± 41 s and in the NIR flare of June 15, 2003 at 498 ± 100 s. It is absent in the NIR flare of June 16, 2003 and the XMM-Newton flare (Aschenbach et al., 2004). With a and M_{BH} given the orbital (Kepler) period is $P_K(r = r_{31}) = 296 \pm 12$ s; at the marginally stable orbit $P_K(r = r_{ms}) = 242 \pm 10$ s. The Chandra flare shows increased power spectral density at $P_{Chandra} = 256 \pm 10$ s and the XMM-Newton flare has significant power at $P_{XMM} = 219 \pm 15$ s (Aschenbach et al., 2004). These data are consistent with the view that the shortest quasiperiods observed in the X-ray flares correspond to Keplerian motion along orbits between r_{31} and r_{ms} , the actual radius might be different from flare to flare, not so are Ω_V and Ω_R , of course.

4. A physical mechanism?

With the distinct values for a, r_{31} and r_{32} given it comes to mind to look for a physical reason why these quantities are special. I checked the general relativistic expressions of energy, angular momentum and orbital frequency for a test particle moving around a rotating black hole on a stable orbit. These expressions (Shapiro & Teukolsky, 1983) change monotonically with r in (a, r) space. But this is not the case for the orbital velocity $v^{(\Phi)}$ described in the ZAMO-frame (the Zero Angular Momentum Observer or Bardeen observer). $v^{(\Phi)}$ is represented by Equation 6 (Müller & Camenzind, 2004):

$$v^{(\Phi)} = \frac{\tilde{\omega}}{\alpha} (\Omega - \omega). \tag{6}$$

The Boyer-Lindquist functions are (e.g., Müller & Camenzind, 2004):

$$\alpha = \frac{\rho\sqrt{\Delta}}{\Sigma},\tag{7}$$

$$\Delta = r^2 - 2Mr + a^2,$$

$$\rho^2 = r^2 + a^2 \cos^2\theta,\tag{9}$$

$$\Sigma^{2} = (r^{2} + a^{2})^{2} - a^{2}\Delta sin^{2}\theta,$$
(10)

$$\tilde{\omega} = \frac{\Sigma}{\rho} \sin\theta,\tag{11}$$

$$\omega = \frac{2aMr}{\Sigma^2},\tag{12}$$

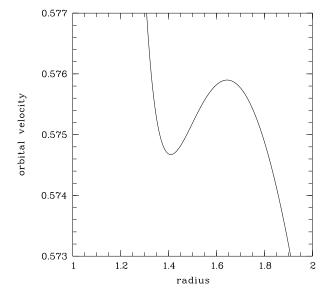
 θ is the polar angle with $\theta=\pi/2$ defining the equatorial plane.

As Müller and Camenzind (2004) state one usually assumes Keplerian rotation for $r \ge r_{ms}$ and sets $\Omega = \Omega_K$ (Equation

Fig. 3. Orbital velocity $v^{(\Phi)}$ versus orbital radius for a = 0.99616. Outside the radial range shown $v^{(\Phi)}$ decreases monotonically with radius.

1). Setting $\theta = \pi/2$ and $\Omega = \Omega_K$ I have solved numerically Equation 6 over the full (a, r) space. For large values of r and small values of $a, v^{(\Phi)}$ behaves as expected from Newtonian mechanics, i.e. $v^{(\Phi)}$ increases monotonically with decreasing r. But this monotonic behaviour changes for a > 0.9953; $v^{(\Phi)}$ develops a maximum at small values of r, decreases with decreasing r until it reaches a minimum and from thereon increases again with decreasing r until r_{ms} is reached. Figure 3 shows an example for a = 0.99616. The depression of $v^{(\Phi)}$ of 0.2% is small but it increases with increasing a. Figure 4 illustrates how the radial position of the local maximum (r_{max}) and the local minimum (r_{min}) of $v^{(\Phi)}$ change with a. The plot also demonstrates that always $r_{min} > r_{ms}$. Such a variation with ris absent for the particle energy E and its angular momentum l. A main role, that this is different for the orbital velocity, seems to play the appearance of ω , the frame-dragging frequency or potential for angular momentum, in Equation 6. The change of $v^{(\Phi)}$ implies that for $r_{min} \leq r \leq r_{max} \ \partial E / \partial v^{(\Phi)} \leq 0$ and $\partial l / \partial v^{(\Phi)} \ge 0.$

According to standard notion the orbits between r_{min} and r_{max} are stable. The region $r_{min} < r < r_{max}$ is the only region with $\partial v^{(\Phi)} / \partial r \ge 0$; it also has $\partial^2 v^{(\Phi)} / \partial r^2 = 0$. It is basically the rate of change of the orbital velocity per unit length of r seen by the ZAMO. It has the dimension of a frequency. I therefore define an angular 'frequency' $\Omega_c = 2\pi \frac{\partial v^{(\Phi)}}{\partial r} |_{max}$, by which the radial position is defined at which $\partial v^{(\Phi)} / \partial r$ has the maximum value for a given a. Figure 5 shows Ω_c in comparison with Ω_R , Ω_V and Ω_K versus (1-a). It might be a chance coincidence but Ω_c has the same value as Ω_R for a = 0.99616 at r_{31} , indicated by the lowest cross in Figure 5. It appears that there is a 1:1 resonance between Ω_c and Ω_K , and this is the only 'resonance' with Ω_R , Ω_V and Ω_K for a < 0.998, which is the 'Thorne' limit (Thorne, 1974). In summary, $\Omega_c = 2\pi \frac{\partial v^{(\Phi)}}{\partial r} |_{max}$ picks the same values for a and r as



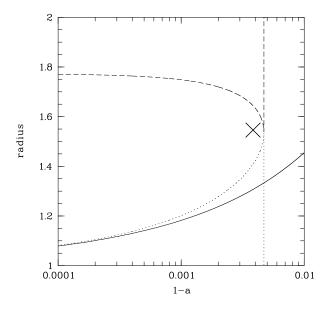


Fig. 4. As a function of (1 - a) are shown the radial position r_{max} of the local maximum of $v^{(\Phi)}$ (curved dashed line), the radial position r_{min} of the local minimum of $v^{(\Phi)}$ (curved dotted line). The vertical dashed line is at $a = a_c = 0.9953$. The cross marks r_{31} and $a = a_f = 0.99616$, which is the solution of the parametric resonance model with commensurable orbits. The solid line represents the innermost marginally stable orbit r_{ms} defined by $\Omega_R = 0$.

the parametric resonance model with commensurable Kepler orbits.

5. Discussion

The model predicts the mass of each of the four black hole objects with well estimated masses quite satisfactorily from measured HFQPOs. Nevertheless, there are a couple of interesting coincidencies which I would like to point out and discuss.

It is interesting to note that the model based on parametric resonances between the vertical and radial epicyclic frequencies constrained by the requirement that any associated orbits should be commensurable orbits has only one solution, which selects just two orbits with radii r_{31} and r_{32} , and restricts the angular momentum of the black hole to just one value of $a = a_f = 0.99616$. Even more interesting is the result that the orbital velocity $v^{(\Phi)}$ for the ZAMO changes its otherwise monotonical behaviour with radius and shows a local minimum and a local maximum which define a narrow radial annulus with $\partial v^{(\Phi)} / \partial r \geq 0$ for $a > 0.9953 = a_c$. To me it seems that this feature of very rapidly rotating black holes has been overlooked so far. This certainly needs more study. Furthermore, the fact that $\Omega_c = 2\pi \frac{\partial v^{(\Phi)}}{\partial r}|_{max} = \Omega_R(r = r_{31})$, suggests that there is a link between the 'strange' behaviour of $v^{(\Phi)}$ and the radial epicyclic oscillation, such that $\Omega_c(a_f) = \Omega_R(r_{31}, a_f)$ is the condition to excite the radial and vertical epicyclic oscillations. I note that so far all this is produced in a single test particle environment.

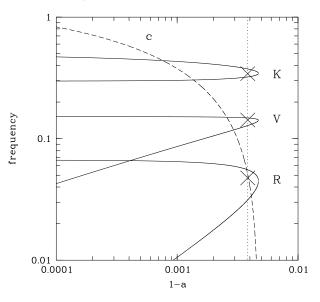


Fig. 5. As a function of (1 - a) are shown $\Omega_K(r = r_{min}, a)$ and $\Omega_K(r = r_{max}, a)$ (label K), which makes up the upper parabola like contour; the contour labelled V is for $\Omega_V(r = r_{min}, a)$ and $\Omega_V(r = r_{max}, a)$ and the lowest parabola like contour (R) is for $\Omega_R(r = r_{min}, a)$ and $\Omega_R(r = r_{max}, a)$. The vertical dashed line is for $a = a_f = 0.99616$ and the crosses mark the corresponding frequencies found from the commensurability considerations. Their positions are clearly within the radial section bounded by r_{min} and r_{max} . The dashed line labelled c represents $\Omega_c = 2\pi \frac{\partial v^{(\Phi)}}{\partial r} |_{max}$.

The model predicts that there is just one single value of $a = a_f$, and the HFQPOs of the three microquasars and the GC black hole are consistent with this. The same value of a for four sources suggests that this is some sort of final state of a; if correct this would replace the former 'Thorne' upper limit of a = 0.9982 - 0.9978 (Thorne, 1974). This would also imply that the excitation of the radial and vertical epicyclic oscillations at r_{31} somehow regulate the angular momentum flow towards the black hole to an equilibrium point. r_{31} is located in the ergosphere halfway between the horizon and the static limit; the distance δr to the ergosphere limit is $\delta r = 0.45$ in the equatorial plane. A radial oscillation with an amplitude greater than δr would traverse the ergosphere boundary back and forth.

The oscillations at r_{31} are likely to be powered by mass accretion and one could envisage the following scenario. At low mass accretion rates both the vertical and radial oscillations are stable and energy is stored in the corresponding wave; with increasing accretion rate the vertical oscillations become unstable because they are not any longer capable to store the energy and/or angular momentum but the energy is released in flares or bursts. I suggest that this is the state in which the GC black hole is. Observations show that the quiescent state X-ray luminosity of Sgr A* is about 11 orders of magnitude below the Eddington limit (Baganoff et al., 2001, Porquet et al., 2003), which might indicate that the accretion rate is fairly low, although other mechanisms for the low luminosity have been proposed. The time scale for the rise time of the flare should be a half up to a few times of the period of the vertical oscillations, i.e. about 350 to 1000 s, and the duration of such a flare should be about a few times of the period of the radial oscillations, i.e. 40 to 120 min. These timescales have been observed in the Chandra (Baganoff et al., 2001) flare and the XMM-Newton flare (Porquet et al., 2003, Aschenbach et al., 2004). Recently Bower et al. (2004) have reported measurements by which Sgr A* has been spatially resolved at a wavelength of 7 mm, and they estimate itssize to be $<2.4\times10^{12}$ cm at a wavelength of 1.3 mm for a distance of 8 kpc. I note that the diameter of the region, where the vertical epicyclic mode is at work, is $2 \times r_{31} = 1.5 \times 10^{12}$ cm, whereas the diameter of the r_{32} annulus is 3.8×10^{12} cm, which appears to be incompatible with the wavelength extrapolated radio measurements, if the X-ray emitting region is not more extended than the radio source. This result seems to confirm that the Sgr A* emission region is restricted to an area with a radius $r < r_{31}$.

At even greater accretion rates there are no stable vertical oscillations any more, the 3:1 resonance disappears, and probably a significant fraction of the energy of the accreting matter is lost in vertical direction in a non-periodic fashion or stored in the radial mode, the amplitude of which will grow. Eventually the radial wave will reach r_{32} and power the vertical and radial modes at r_{32} because of their parametric 'cross' resonances (section 2). This is the 3:2 state I suggest the three microquasars are in. The X-ray luminosities of the three microquasars are very high, close to or possibly slightly above the Eddington limit. The accretion rate is certainly fairly high. Eventually, outbursts may also occur in the 3:2 state, when the vertical mode oscillations become unstable temporarily. Of course, a quantitative relation between oscillation state and accretion rate is still to be worked out.

The three microquasars are known to have jets, and Bower et al. (2004) state that their radio measurements of Sgr A* are consistent with jet models, so that all four sources might have jets. Therefore one might ask the question, whether the properties twin or triple HFQPOs, $a = a_f$ and existence of a jet come together all three, and vice versa. For instance, has an accreting black hole with a jet $a = a_f$ and HFQPOs? If so, it could be profitable to search for instance the extragalactic jet sources, make an estimate of the HFQPOs from Equation 4 and Equation 5, and when found determine the black hole mass to percentage accuracy. Finally, though the idea might be foolish, it comes to mind. Is the instability of the vertical epicyclic oscillation at $r = r_{31}$ the seed for the creating of accretion driven black hole jets? The decrease of $v^{(\Phi)}$ of about 2% between r_{max} and r_{min} would correspond to an apparent loss of orbital kinetic energy of about 4.3 MeV/nucleon in nonrelativistic Newtonian approximation. Whether and how this energy can be made use of is unclear.

6. Conclusion

I have constructed a model built upon parametric 3:1 and 3:2 resonances between the vertical and radial epicyclic oscillations of a test particle orbiting a rotating black hole. If these two orbits are required to be commensurable orbits as far as their Keplerian frequencies are concerned there exists only one solution, which specifies uniquely the orbit radius $r_{31} = 1.546$ of the 3:1 resonance, the orbit radius $r_{32} = 3.919$ of the 3:2 resonance and the angular momentum $a_f = 0.99616$. The analysis of the general relativistic expression for the orbital velocity $v^{(\Phi)}$ in the ZAMO frame shows a deviation from the monotonic relationship between $v^{(\Phi)}$ and r for $a > 0.9953 = a_c$. $\partial v^{(\Phi)}/\partial r$ changes its sign over a narrow radial annulus, and there $\Omega_c = 2\pi \frac{\partial v^{(\Phi)}}{\partial r} \mid_{max} = \Omega_R$. It seems that this condition is responsible for the excitation of radial and vertical epicyclic oscillations. The effect of $\partial v^{(\Phi)}/\partial r$ changing its sign is likely to be related to energy and angular momentum transfer via vertical and radial waves. This effect seems to have been overlooked in the past and needs more study. Since so far the model is based on test particle motion the entire effect is due to general relativity and for rapidly rotating black holes. It is not a collective effect. This, in some sense, consistent model predicts a new upper limit of $a = a_f = 0.99616$, which is slightly lower than the 'Thorne' limit (Thorne, 1974). The model predicts the mass of fully spun-up black holes on the basis of measured twin (3:2) or triple (3:1) HFOPOs to the accuracy of the frequency measurements. It is suggested that the 3:1 resonance is active at low accretion rates, and the 3:2 resonance can be observed at very high accretion rates. At intermediate accretion rates $\Omega_R(r = r_{31})$ may be the only persistent frequency. The comparison of the masses derived with this model, on the basis of the measured HFQPOs, with the masses derived from dynamical measurements, i.e. binary orbit characteristics, shows an excellent agreement for the three microquasars GRO J1655-40, XTE J1550-564 and GRS 1915+105 and lowers the mass uncertainty significantly. The frequencies measured recently by Aschenbach et al. (2004) for Sgr A* appear to be arranged in a 3:2:1 ratio and the derived mass, which is 5.7 orders of magnitude higher than the lowest mass of the microquasars involved, agrees quite well with the dynamical mass at a much reduced uncertainty.

Acknowledgements. I like to thank Joachim Trümper for inspiring discussions.

References

- Abramowicz, M. A. & Kluźniak, W. 2001, A&A, 374, L19
- Abramowicz, M. A. & Kluźniak, W. 2002, astro-ph/0203314
- Abramowicz, M. A., Almergren, G. J. E., Kluźniak, W., Thampan, A. V., Wallinder, F. 2002, CQGra, 19, L57
- Abramowicz, M. A. & Kluźniak, W. 2003, 'Interpreting Black Hole QPOs', Workshop on X-ray Timing 2003: Rossi and Beyond, Boston 2003, astro-ph/0312396
- Abramowicz, M. A., Karas, V., Kluźniak, Lee, W. H., Rebusco, P. 2003, PASJ, 55, 467
- Abramowicz, M. A., Kluźniak, W., Stuchlík, Z., Török, G. 2004, astro-ph/0401464
- Abramowicz, M. A., Kluźniak, W., McClintock, J. E., Remillard, R. A. 2004, ApJ, 609, L63
- Aschenbach, B., Grosso, N., Porquet, D., Predehl, P. 2004, A&A, 417, 71
- Baganoff, F. K., Bautz M. W., Brandt W. N., et al. 2001, Nature, 413, 45
- Bardeen, J. M., Press, W. H., Teukolsky, S. A. 1972, ApJ, 178, 347
- Boyer, R. H. & Lindquist, R.W. 1967, J. Math. Phys., 8, 265

- Bower, G. C., Falcke, H., Herrnstein, R. M., et al. 2004, Science, 304, 704
- Brocksopp, C., Fender, R. P., McCollough, M., et al. 2002, MNRAS, 331, 765
- Cui, W., Shrader, C. R., Haswell, C. A., Hynes, R. I. 2002, ApJ, 535, L123
- Eisenhauer, F., Schödel, R., Genzel, R., et al. 2004, ApJ, 597, L121
- Filippenko, A. V. & Chornock, R. 2001, IAU Circ. 7644
- Genzel, R., Schödel, R., Ott. T., et al. 2003, Nature, 425, 934
- Ghez, A. M., Duchêne, G., Matthews, K., et al. 2003, ApJ, 586, L127
- Greene, J., Bailyn, C. D., Orosz, J. A. 2001, ApJ, 554, 1290
- Greiner, J., Cuby, J. G., McCaughrean, M. J. 2001, Nature, 414 522
- Harlaftis, E. T. & Greiner, J. 2004, A&A, 414, L13
- Kaiser, C. R., Gunn, K. F., Brocksopp, C., Sokoloski, J. L. 2004, astro-ph/0405206
- Kluźniak, W. & Abramowicz, M. A. 2001a, astro-ph/0105057
- Kluźniak, W. & Abramowicz, M. A. 2001b, Acta Physica Polonica, B 32, 3605
- Kluźniak, W. & Abramowicz, M. A. 2003, Proc. of the 12th Workshop on General Relativity, Tokyo 2002, eds. M. Shibata et al., p. 69 (astro-ph/0304345)
- Kluźniak, W., Abramowicz, M. A., Lee, W. H. 2003, 'Interpreting Black Hole QPOs', Workshop on X-ray Timing 2003: Rossi and Beyond, Boston 2003, astro-ph/0402013
- McClintock, J. E. & Remillard, R. A. 2004, astro-ph/0306213
- Müller, A. & Camenzind, M. 2004, A&A, 413, 861
- Merloni, A., Vietri, M., Stella, L., Bini, D. 1999, MNRAS, 304, 155
- Nowak, M. A. & Lehr, D. E. 1998, in *Theory of Black Hole Accretion Discs*, Cambridge University Press, eds. Abramowicz, M. A., Björnsson, G., Pringle, J. E., 233
- Orosz, J. A. & Bailyn, C. D. 1997, ApJ, 477, 876
- Orosz, J. A., Groot, P. J., van der Klis, M., et al. 2002a, ApJ, 568, 845
- Orosz, J. A., Polisensky, E. J., Bailyn, C. D., et al. 2002b, BAAS, 201, 1511
- Porquet, D., Predehl, P., Aschenbach, B., et al. 2003, A&A, 407, L17
- Rebusco, P. 2004, astro-ph/0403341
- Remillard, R. A., Morgan, E. H., McClintock, J. E., Bailyn, C. D., Orosz, J. A. 1999, ApJ, 522, 397
- Remillard, R. A., Muno, M. P., McClintock, J. E., Orosz, J. A. 2002, ApJ, 580, 1030
- Remillard, R. A., Muno, M. P., McClintock, J. E., Orosz, J. A. 2003, AAS meeting #35, #30.03
- Schnittman, J. D. & Bertschinger, E. 2004, ApJ, 606, 1098
- Schödel, R., Ott, T., Genzel, R., et al. 2002, Nature, 419, 694
- Shapiro, S. L. & Teukolsky, S. A. 1983, 'Black Holes, White Dwarfs, and Neutron Stars', 'The physics of compact objects', John Wiley & Sons, Inc.
- Strohmayer, T. E. 2001a, ApJ, 552, L49
- Stromayer, T. E. 2001b, ApJ, 554, L169
- Thorne, K. S. 1974, ApJ, 191, 507