The Fine-structure Constant as a Probe of Chemical Evolution and AGB Nucleosynthesis in Damped Lyman- α Systems

Timothy P. Ashenfelter, Grant J. Mathews

Department of Physics, Center for Astrophysics (CANDU) and Joint Institute for Nuclear Astrophysics (JINA), University of Notre Dame, Notre Dame, IN, 46556

Keith A. Olive

William I. Fine Theoretical Physics Institute, University of Minnesota, Minneapolis, MN 55455, USA

ABSTRACT

Evidence from a large sample of quasar absorption-line spectra in damped Lyman- α systems has suggested a possible time variation of the fine structure constant α . The most statistically significant portion of this sample involves the comparison of Mg and Fe wavelength shifts using the many-multiplet (MM) method. However, the sensitivity of this method to the abundance of heavy isotopes, especially Mg, is enough to imitate an apparent variation in α in the redshift range 0.5 < z < 1.8. We implement recent yields of intermediate mass (IM) stars into a chemical evolution model and show that the ensuing isotope distribution of Mg can account for the observed variation in α provided the early IMF was particularly rich in intermediate mass stars (or the heavy Mg isotope yields from AGB stars are even higher than in present-day models). As such, these observations of quasar absorption spectra can be used to probe the nucleosynthetic history of low-metallicity damped Lyman- α systems in the redshift range 0.5 < z < 1.8. This analysis, in conjunction with other abundance measurements of low-metallicity systems, reinforces the mounting evidence that star formation at low metallicities may have been strongly influenced by a population of IM stars. Such IM stars have a significant influence on other abundances, particularly nitrogen. We constrain our models with independent measurements of N, Si, and Fe in damped Lyman-alpha systems as well as C/O in low-metallicity stars. In this way, we obtain consistent model parameters for this chemicalevolution interpretation of the MM method results.

Subject headings: cosmological parameters —- galaxies: abundances —galaxies: evolution — stars: AGB —quasars: absorption lines

1. Introduction

The origin and dynamics of the fundamental constants of Nature is one of the deepest questions in physics. One of the most widely held tenets in physics is that the laws of nature are universal, constant, and favor symmetries. Nevertheless, in various unified theories (including string theory), gauge and Yukawa couplings often appear as dynamical variables which are only "fixed" when a related scalar field (such as a dilaton in string theory) picks up a vacuum expectation value. While one may naturally expect that couplings become constant at or near the unification scale, only experimental evidence can constrain the degree to which these constants vary at late times.

In this context there has been considerable excitement in recent years over the prospect that a time variation in the dimensionless fine structure constant, α , may have been observed (Webb et al. 1999, Murphy et al. 2001a,b, Murphy et al. 2003a). This evidence is based upon an application of the "many multiplet" (MM) method to quasar absorption lines in damped Lyman- α systems (DLAs). Attempts at constraining or measuring time variations of α in quasar absorption-line spectra have a long history going back to work by Bahcall & Salpeter (1965) using OIII and NeIII emission lines. This method was reexamined recently by Bahcall, Steinhardt, & Schlegel (2004). Other recent attempts include measurements of absorption line spectra in alkali-like atoms (Potekhin & Varshalovich 1994, Varshalovich & Potekhin 1994, Murphy et al. 2001c, Fiorenzano, Vladilo, & Bonifacio 2003). While many observations have led to interesting limits on the temporal variation of α (for a recent review, see Uzan 2003), only the MM method has led to a quantitatively positive result. Murphy et al. (2003a) deduce that $\delta \alpha / \alpha = (-0.54 \pm 0.12) \times 10^{-5}$ over a redshift range of 0.5 < z < 3, where $\delta \alpha$ is defined as the deviation from present value. The implications of this deduced variation in α at around a 5σ significance are phenomenal, and several cosmological models to explain its origin have been proposed (see e.g., Beckenstein 1982, Sandvik, Barrow, & Magueijo 2002, Olive & Pospelov 2002, Wetterich 2003, Anchordoqui & Goldberg 2003, Copeland, Nunes, & Pospelov 2004, Lee, Lee, & Ng 2003; Byrne & Kolda 2004). The caveat of implementing such a precise method, however, is its possible sensitivity to unknown systematic errors.

Some of the excitement concerning the evolution of the fine structure constant has been focused on finding alternative explanations of the observed line structures or other systematic errors. Chand et al. (2004) and Srianand et al. (2004) probed the sensitivity of the MM method with respect to synthetic signal alterations and found that the MM method may break down in well blended, multi-cloud systems. They also applied the MM method independently and found $\delta \alpha / \alpha = (-0.06 \pm 0.06) \times 10^{-5}$. Another group (Quast, Reimers, & Levshakov 2004) has also recently applied the MM method utilizing exceptionally high-resolution QSO absorption-line spectra. Their results are also consistent with a null hypothesis regarding the fine structure evolution. Other potential systematic errors in the MM method have been elicited by others. They involve the cloud velocity structure and line blending (Bahcall et al. 2004) or cloud inhomogeneity and spectrographic inconsistencies (Levshakov 2003).

A number of sources of possible systematic error in this method have been well documented (Murphy et al. 2001b and 2003b; see also Bahcall et al. 2004). Here, we will focus on one of these possible systematic errors for which there is recent evidence of a new interpretation, namely the isotopic abundances of Mg assumed in the analysis. In this paper, we expand on our earlier studies (Ashenfelter, Mathews & Olive 2004) of possible systematic effects from the chemical evolution of magnesium isotopes within DLA quasar absorptionline systems. All of the results quoted above are based on the assumption that the isotopic abundance ratios of Mg are Solar in these systems. Based upon galactic chemical evolution studies previously available (Timmes, Woosley & Weaver 1995), one could argue that the ratio of ${}^{25,26}Mg/{}^{24}Mg$ is expected to decrease at low metallicity. In this case, if it is assumed that only ²⁴Mg is present in the absorbers, the Murphy et al. (2003a) result becomes significantly stronger $\delta \alpha / \alpha = (-0.86 \pm 0.10) \times 10^{-5}$ (assuming also that only ²⁸Si is present) and the Chand et al. (2004) limit becomes a detection $\delta \alpha / \alpha = (-0.36 \pm 0.06) \times 10^{-5}$. Hence, it is possible that the detections of time-varying α are even more significant than the quoted confidence limits. However, we show that it is also plausible that the $^{25,26}Mg/^{24}Mg$ ratio was in fact sufficiently *higher* at low metallicity to account for the apparent variation in α as seen in the so-called "low redshift" (0.5 < z < 1.8) data. Thus, the MM method of analysis may provide important new insights into the chemical evolution of damped Lyman- α quasar absorption-line systems rather than conclusive evidence for a time-varying fine-structure constant.

We begin the present discussion by briefly reviewing the current observational limits on the variations of the fine structure constant. In section 3, we discuss the theory and observations of the Mg isotopes. The sensitivity of $(\delta \alpha / \alpha)$ to the Mg isotopic abundances is explained in section 4. In section 5, we describe a simple chemical evolution model, which we then utilize to address the question of the history of the Mg isotopes and other elements as a function of metallicity. Results of this study and the sensitivity to the model are discussed in section 6. Our summary and conclusions are given in section 7.

2. Limits on the fine-structure evolution

There are a number of important astrophysical and terrestrial constraints on the finestructure constant that must be respected. The most primordial of the limits comes from big bang nucleosynthesis (Kolb, Perry, & Walker 1986, Malaney & Mathews 1993; Scherrer & Spergel 1993, Campbell & Olive 1995, Bergstrom, Iguri, & Rubinstein 1999, Nollett & Lopez 2002), which tests for variations back to a redshift as high as ~ 10¹⁰. However, the limit attained is rather weak ($\delta \alpha / \alpha$) $\leq 10^{-2}$. If one assumes that variations in the fine structure constant are accompanied by variations in other gauge and Yukawa couplings (Campbell & Olive 1995, Langacker, Segre, & Strassler 2002, Dent & Fairbairn 2002, Calmet & Fritzsch 2003, Damour, Piazza & Veneziano 2002), this limit can be strengthened by about two orders of magnitude (Campbell & Olive 1995, Ichikawa & Kawasaki 2002). There is also a slightly weaker constraint ($\delta \alpha / \alpha$) \leq few ×10⁻² from the WMAP cosmic microwave background power spectrum corresponding to the epoch of photon last scattering at a redshift of $z \approx 1100$ (Rocha et al. 2003).

At smaller look-back times (lower redshifts), there are significantly stronger limits. Meteoritic data on the radioactive β -decay of ¹⁸⁷Re was used to place an upper bound of $\delta \alpha / \alpha \leq 10^{-7}$ (Olive et al. 2002, 2004, Fujii & Iwamoto 2004) and is applicable to a redshift of $z \leq 0.45$. This limit improves by a factor of ~ 25 when variations in α are assumed to be coupled with variations in other physical constants. The strongest limit is based on the ¹⁴⁹Sm resonant neutron-capture cross-section operating in the Oklo natural fission reactor (Shlyakhter 1976, Damour & Dyson 1996, Fujii et al. 2000) about 2 billion years ago $(z \sim 0.15)$. The limit on α is $\delta \alpha / \alpha \leq 10^{-7}$ and can be improved by 2-3 orders of magnitude when coupled with variations in other constants (Olive et al. 2002). Finally, atomic clocks provide very stringent constraints on the present-day rate of change of α . By comparing hyperfine transitions in ⁸⁷Rb and ¹³³Cs using atomic fountains over a period of 5 years, Marion et al. (2003) were able to derive the limit $\dot{\alpha}/\alpha < 1.5 \times 10^{-15}$ yr⁻¹. Combined with data from Hg⁺ and H, Fischer et al. (2003) obtain a slightly stronger bound $\delta \alpha / \alpha = (-0.9 \pm 4.2) \times 10^{-15}$ over a 3-4 year period. For a comprehensive review, see Uzan (2003).

Interestingly enough, none of the limits above cover the redshift range corresponding to the quasar absorption-line DLAs that yield the recent evidence of a variation in α . Hence, the door remains open for creative model building. Nevertheless, the strength of these limits, particularly the Oklo and ¹⁸⁷Re bounds, may indicate that something other than a time-varying α may be responsible for the effects seen in the many-multiplet method.

3. Mg: Theory and Observations

3.1. Expected trends of Mg production

The MM method is sensitive to the Mg isotope abundances for data in the 0.5 < z < 1.8 redshift range for which the apparent variation in α is most pronounced (Murphy et al. 2003b). Hence, it is imperative to carefully scrutinize the chemical-evolution history that one expects to occur within the QSO absorption systems. The DLAs that were studied to obtain the apparent variation in the fine-structure constant are likely to be galaxies in various stages of evolution. Fenner, Prochaska & Gibson (2004) conclude that the sources of DLAs span a wide range of galaxy morphological types and sizes, from dwarf irregulars to giant ellipticals. Hence, chemical evolution models that fall within these broad morphologies can be used to explore the expected trends in the abundance distributions.

Mg is produced in both Type I and Type II supernovae. In Type II supernovae, it is produced in the carbon and neon burning shells with an abundance somewhat less than 10 percent of the oxygen abundance produced in massive stars (Woosley & Weaver 1995; henceforth WW95). ^{25,26}Mg are produced primarily in the outer carbon layer by the reactions 22 Ne $(\alpha, n)^{25}$ Mg and 25 Mg $(n, \gamma)^{26}$ Mg. The Solar-metallicity models of WW95 eject Solar values with Mg isotopes ratios reasonably close to the terrestrially observed value of ²⁴Mg:²⁵Mg:²⁶Mg = 79:10:11 (Rosman & Taylor 1998). More massive stars tend to be slightly enhanced in the heavy isotopes (eg., the WW95 25 M_{\odot} model gives a ratio of 65:15:20). Furthermore, the abundance of ^{25,26}Mg scales linearly with metallicity in the carbon shell. As a result, it would be expected that the ejecta from the first generation of Type-II supernovae would contribute almost no ^{25,26}Mg. Some of the Solar abundance of Mg is produced in Type I supernovae but with the [Mg/Fe] far below Solar. For example, the models of Thielemann, Nomoto, & Yokoi (1986) give $[Mg/Fe] \cong -1.2$. Due to the absence of free neutrons, essentially no ^{25,26}Mg is produced in Type I supernovae. Thus, in previous chemical evolution models the heavy Mg isotopes could only be efficiently produced at late times in high metallicity Type II supernovae.

Moreover, of critical importance in the present study is that ^{25,26}Mg can also be produced in intermediate-mass (IM) asymptotic-giant-branch (AGB) stars. It has been recently noted (Karakas & Lattanzio 2003; Siess, Livio, & Lattanzio 2002; Forestini & Charbonnel 1996) that IM stars of low metallicity can in fact be *efficient* producers of the heavy Mg isotopes during the thermal-pulsing AGB phase.

It should be noted that the Mg yields of WW95 near 20 M_{\odot} are substantially lower than the predictions of other stellar models as is described in Argast, Samland, Thielemann, & Gerhard (2002). While this underestimate only affects a narrow mass range in the Type II yields, it may have an impact on the total Mg yield in IMF weighted chemical evolution models. If the ${}^{24}Mg$ production from the Type-II models were corrected upward with respect to the WW95 yields, the expected heavy isotopic ratio at low metallicity would decrease. ${}^{25,26}Mg$ scales with the metallicity, so it would not be affected by this uncertainty. The primary consequence of the ${}^{24}Mg$ underestimate in this mass range would be to slightly enhance the impact that the Mg yields from AGB stars on the Mg isotopic ratio. However, an enhancement of the Type-II Mg yields could be compensated by an appropriate adjustment to the IMF as described below in Section 5.

3.2. Mg production in AGB stars

Heavy magnesium isotopes are synthesized via two mechanisms both of which are particularly robust in 2.5 - 6 M_{\odot} stars with low metallicity. Such low-metallicity stars are precisely the kinds of objects which ought to produce the abundances observed in damped Lyman- α QSO absorption-line systems at high redshift for the reasons already described.

One process particularly effective in low-metallicity AGB stars (Boothroyd, Sackmann & Wasserburg 1995) is that of hot-bottom burning (HBB). During the AGB phase, stars develop an extended outer convective envelope and material in the hydrogen envelope is mixed downward to regions of high temperature at the base. Of particular interest is that the base of the envelope is more compact and at higher temperature in low-metallicity stars than in stars of Solar composition. This can be traced to the decreased opacity of these objects. Because these stars become sufficiently hot ($T > 7 \times 10^7$ K), proton capture processes in the Mg-Al cycle become effective. Proton capture on ²⁴Mg then leads to the production of ²⁵Mg (from the decay of ²⁵Al) and to ²⁶Al (which decays to ²⁶Mg). The relevant thermonuclear burning reactions have a strong sensitivity to temperature. Hence, IM progenitor stars of low metallicity can contribute abundant products from high-temperature burning to the interstellar medium. Moreover, these stars should also have a shorter timescale than their higher-metallicity counterparts, though this effect is not large as 5-6 M_☉ stars have relatively short lifetimes at any metallicity.

A second contributing process occurs deeper in the star during thermal pulses of the helium-burning shell. The helium shell experiences periodic thermonuclear runaways when the ignition of the triple-alpha reaction occurs under electron-degenerate conditions. Due to electron degeneracy, the star is unable to expand and cool. Hence, the temperature rapidly rises until the onset of convection to transport the energy away. During these thermal pulses, ²²Ne is produced by α -capture on ¹⁴N, which itself is left over from the CNO cycle. Heavy magnesium isotopes are then produced via the ²²Ne(α ,n)²⁵Mg and ²²Ne(α , γ)²⁶Mg reactions. Note that this process is important for stars with $M \approx 3 \,\mathrm{M}_{\odot}$ (Karakas & Lattanzio 2003), while HBB is more important for $M \gtrsim 4 \,\mathrm{M}_{\odot}$.

Several groups give credence to the assertion that AGB stars produce heavy Mg isotopes. Siess, Livio, & Lattanzio (2002) describe the ^{25,26}Mg production that occurs during the 3rd dredge-up. A key point is that even though seed material is less plentiful in low-metallicity stars, the reactions are very temperature sensitive. Hence, the increased temperature in the interior of low-metallicity stars more than compensates for the depleted seed material, leading to significant production of the heavy Mg isotopes. Moreover, seed material produced and mixed during the first two dredge-up episodes will also be more efficiently produced due to the heightened temperature. It has even been argued that these processes may also be net destroyers of ²⁴Mg (Forestini & Charbonnel 1996, Karakas & Lattanzio 2003) due to the extreme temperatures attained.

To illustrate this phenomenon regarding the Mg evolution in AGB stars, Denissenkov & Herwig (2003) modeled a typical low-metallicity (Z = 0.0001) AGB star of 5 M_{\odot} and found that it was capable of taking an initial ratio of ²⁴Mg:²⁵Mg:²⁶Mg = 90:5:5 to the extreme ratio of (13:71:16)! It should be noted that a Mg isotopic composition this enriched in ²⁵Mg has never been detected. Nevertheless, their model establishes an upper limit on the effect of HBB on material dredged up to the surface. The main impetus of their study was to qualitatively illustrate that neither low seed material nor recently updated reaction rates can prevent the efficient processing of Mg in AGB stars.

3.3. Observations of Mg abundances

The data on Mg abundances in low-metallicity stars exhibits considerable dispersion. This dispersion is in excess of a factor of 3 for a fixed value of [Fe/H]. While such dispersion could be a symptom of systematic error when data from several samples are combined, the observed intrinsic dispersion in abundances of low-metallicity stars is generally interpreted (e.g. Ishimaru & Wanajo 1999) as evidence for effects of local stochastic star-formation events. (We note, however, that the recent data of Cayrel et al. (2004) show considerably less dispersion in [Mg/Fe] and other [α /Fe] ratios in halo stars than previous results. Hence, the need for highly inhomogeneous halo evolution is correspondingly reduced.)

Gay & Lambert (2000) determined the Mg isotopic ratios in 20 stars in the metallicity range -1.8 < [Fe/H] < 0.0 with the aim of testing theoretical predictions (e.g. Timmes et al. 1995). These data exhibit a large dispersion in the ^{25,26}Mg/²⁴Mg isotope ratio. Hence, the case for a low ^{25,26}Mg/²⁴Mg ratio at low [Fe/H] was, perhaps, not yet unambiguously

established, although their results indicated that ${}^{25,26}Mg/{}^{24}Mg$ appears to decrease at low metallicity for normal stars. Nevertheless, based upon the large dispersion in these data, one could neither make the case for a high nor low ratio of heavy Mg isotopes. However, indirect evidence for Mg/Al-cycle element production in low-metallicity stars is suggested by the observations of Denissenkov et al. (1998), who found substantial Al enhancements in globular-cluster giants at the expense of Mg abundances.

Although many of the stars studied by Gay & Lambert (2000) were found to have Mg isotopic abundance ratios somewhat higher than predicted, even the "peculiar" stars which show enrichments in 25,26 Mg do not have abundance ratios substantially above Solar. Moreover, it should be noted that Timmes et al. (1995) point out that their model underestimates the 25,26 Mg by around a factor of 2 at a metallicity of [Fe/H] = -1, and that this discrepancy may indicate that another source of magnesium isotopes is in operation at low metallicity.

Based on the galactic chemical evolution models available at that time (e.g. Timmes et al. 1995), the adoption of Solar isotopic Mg ratios by Murphy et al. (2003a) in the MM method would appear to have been safe and conservative. Previous models seemed to indicate that the ²⁴Mg:^{25,26}Mg ratio was higher than 79:21 in the past, and it was shown that a composition more rich in ²⁴Mg only strengthens the case for the evolution of α . However, as we discuss in more detail below, increasing the abundances of the heavier Mg isotopes would yield a larger multiplet splitting from isotope shift effects. This would imply an apparently higher value for α (i.e. closer to the present value). Indeed, raising the heavy isotope concentration to ²⁴Mg:^{25,26}Mg = 63:37 could remove the significance of the signal for a time-varying the fine-structure constant.

In support of this possibility, a new study of Mg isotopic abundances in stars in the globular cluster NGC 6752 (Yong et al. 2003) affects the case for assuming a Solar isotopic composition. This study looked at 20 bright red giants with an assigned metallicity of [Fe/H] = -1.62. Since globular clusters may be the remnants of early galactic chemical evolution, their abundances might be representative of the abundances to be found in the DLAs of interest in the present study. The observations of Yong et al. (2003) show a considerable spread in the Mg isotopic ratios which range from ²⁴Mg:²⁵Mg:²⁶Mg = 84:8:8 (slightly poor in the heavies) to 53:9:39 (greatly enriched in ²⁶Mg). Of the 20 stars observed, 15 of them show ²⁴Mg fractions of 78% or less (i.e. enriched in heavy isotopes relative to Solar), and 7 of them show fractions of 70% or less with 4 of them in the range 53 - 67 %. This latter range, if representative of the abundances in the DLA systems, is sufficiently low to have substantially affected any determination of α . A previous study (Shetrone 1996) also found unusually high abundances of the heavy Mg isotopes in giant stars in the globular-cluster M13. For this system, ²⁴Mg:^{25,26}Mg as low as 50:50 and even 44:56 was found. Such values

exceed the necessary condition to account for the apparent variation in the fine structure constant in the low redshift sample of Murphy et al. (2003).

Other chemical evolution models of low-metallicity systems also suggest that there may be a missing contributor to the cosmic Mg abundance. Standard chemical evolution models were compared to observations of DLAs by Fenner et al. (2003; 2004). These studies indicate that supplemental sources of Mg beyond massive stars are needed. They concluded that, although Mg is dominated in the present-day ISM by SN ejecta, SNe probably played a lesser role to that of IM stars in earlier epochs.

It should be emphasized that the α derived from the MM method is sensitive to the isotopic ratio of Mg and not the total abundance. The missing Mg from chemical evolution models and abundance measurements points to another source, one which played a dominant role in the earliest epochs of star formation. In our models, this source is derived from AGB stars.

4. Sensitivity of the MM method to Isotopic Shifts of Mg

Before we describe the specifics of the chemical evolution model, it is necessary to illustrate how the heavy isotopes affect the determination of α from the MM method. Normally, the MM method would compare the line shifts of the species particularly sensitive to any real change in α to one with a comparatively minor sensitivity (referred to as an anchor). For the low redshift sample, which consists of 74 out of 128 measured absorption systems [and the most significant evidence for variation in the Murphy et al. (2003a) data as well as all of the data in the recent analysis of Chand et al. (2004)], Fe lines are compared to Mg lines (which serve as the anchor). For our purposes, the sensitivity of the MM method to the fine structure constant can be roughly approximated by subtracting the wavenumber shift of Fe from Mg

$$\Delta\omega_{Mg} - \Delta\omega_{Fe} = q_{eff}X = q_{eff}2\frac{\delta\alpha}{\alpha} \quad , \tag{1}$$

where $\Delta \omega_i$ is the difference between the observed wavenumber of line *i* and the laboratory value. The quantity X relates to the change in α , $X \equiv (\alpha_z/\alpha_0)^2 - 1 \approx 2\frac{\delta\alpha}{\alpha}$, where the approximation is adequate for the small variations of interest here. While the true method simultaneously fits ratios of Fe lines to Mg lines, the effects of isotope shifts can be estimated by taking the average trend as is described below. The quantity q_{eff} is the difference between the average value of q for Mg and that for Fe. From the q values given in Murphy et al. (2003a), we obtain $q_{eff} \simeq 1280 \pm 150$ from an average of the 74 low-*z* absorption systems. The same wavenumber shifts can be accomplished from the isotopic shift (IS) of Mg alone (since the IS for Fe is small)

$$\Delta\omega_{Mg} - \Delta\omega_{Fe} = \omega_{A'} - \omega_A \quad . \tag{2}$$

The IS depends sensitively on the field shifts, specific mass shifts, and normal mass shifts that in turn depend upon the nuclear charge configuration. Hence, it must be determined experimentally. Accordingly, Berengut, Dzuba & Flambaum (2003) have experimentally deduced the coefficients of these shifts. They also provided a relationship between isotopic abundances and frequency shifts,

$$\omega_{A'} - \omega_A = \frac{1}{c} [(k_{nms} + k_{sms})(\frac{1}{A'} - \frac{1}{A}) + F\delta < r^2 >^{A',A}] \quad , \tag{3}$$

where A' is the mean atomic mass (enhanced with the heavier isotopes) and A is the Solar atomic mass number (for Mg, A = 24.32). The quantity k_{sms} is the specific mass shift coefficient, while k_{nms} is the normal mass shift. F is the field shift, while $\delta < r^2 >^{A',A}$ is the difference in the mean square radius, and c is the speed of light. Incorporating the coefficients given in Berengut et al. (2003), we can determine the corresponding effective α -variation for the A' corresponding to a specific isotopic composition of Mg. Recall that increasing the abundances of the heavier Mg isotopes yields a larger value for the deduced α , and a ratio of ²⁴Mg:^{25,26}Mg = 63:37 is sufficient to obviate the need for a time-varying fine structure constant. Note that the IS also depends on the relative ratio of ²⁵Mg versus ²⁶Mg. The heavy isotopic ratio of (²⁵Mg+²⁶Mg)/²⁴Mg = 37/63 = 0.58 quoted above still assumes a Solar ratio of ²⁵Mg/²⁶Mg.

The change in the deduced values of $\delta \alpha / \alpha$ relative to those obtained when assuming a Solar isotopic composition (i.e. the correction to $\delta \alpha / \alpha$ due to non-Solar values of the Mg isotopic abundances) is shown in Fig. 1. Therefore, for Solar isotopic composition $[(^{25}Mg+^{26}Mg)/^{24}Mg = 0.27]$, the value of α is the same as that obtained by Murphy et al. (2003a) and Chand et al. (2004). When only ²⁴Mg is assumed to be present, there is a shift if about -0.67×10^{-5} , thereby amplifying the signal they would have reported. Note that this shift is somewhat stronger than the shift quoted in Murphy et al. (2003a) as we are using the more recent results of Berengut, Dzuba & Flambaum (2003) and Berengut et al. (2003).

In contrast, when the ratio of heavies to ²⁴Mg is larger, the deduced $\delta \alpha$ is smaller and can effectively cancel the effect obtained by Murphy et al. (2003a). Using our adopted mean value of q_{eff} , we find that the Mg isotopic ratio required to cancel the apparent result of Murphy et al. (2003a) is $({}^{25}Mg + {}^{26}Mg)/{}^{24}Mg = 0.62$. Figure 1 also shows the dependence of $\delta \alpha$ on the ratio of ${}^{26}Mg:{}^{25}Mg$ in addition to the total isotopic ratio. If the ratio ${}^{26}Mg:{}^{25}Mg$

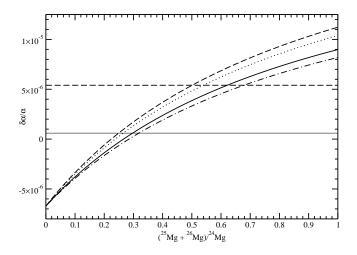


Fig. 1.— Effects of the Mg isotope shift. Plotted is the change in deduced values of $\delta \alpha / \alpha$ relative to values obtained from an assumed Solar Mg isotopic composition. The change in the deduced value is plotted as a function of the $({}^{25}\text{Mg} + {}^{26}\text{Mg})/{}^{24}\text{Mg}$ isotopic abundance ratio. The solid curve is the value deduced for a Solar ratio of ${}^{26}\text{Mg}$ with respect to ${}^{25}\text{Mg}$. The dotted (dashed) curve corresponds to ${}^{26}\text{Mg}$: ${}^{25}\text{Mg} = 2:1$ (3:1). The dot-dashed curve shows a sub-Solar ratio of ${}^{26}\text{Mg}$: ${}^{25}\text{Mg} = 8:10$. The horizontal lines mark the value of $\delta \alpha / \alpha$ needed to compensate for the apparent shift in α determined by Murphy et al. (2003a) (dashed) and Chand et al. (2004) (thin solid).

were 2:1 or 3:1, the necessary total isotopic ratio, $({}^{25}Mg + {}^{26}Mg)/{}^{24}Mg$, would be only 0.54 and 0.50, respectively. A sub-Solar ratio of ${}^{26}Mg/{}^{25}Mg = 8:10$ would require the total isotopic ratio to be 0.68. Fig. 1 also illustrates that the ratio of ${}^{26}Mg:{}^{25}Mg$ has a pronounced effect on the deduced value of $\delta\alpha/\alpha$. The deduced value of $\delta\alpha/\alpha$ increases by $\approx 1.5 \times 10^{-6}$ even for a Solar ratio of $({}^{25}Mg + {}^{26}Mg)/{}^{24}Mg = 0.27$ just by varying the ratio of ${}^{26}Mg:{}^{25}Mg$ from 1:1 to 3:1.

The change in the deduced value of $\delta \alpha / \alpha$ is also sensitive to the value of q_{eff} . While we have approximated the MM method with an effective average from the low-z absorption systems, this value is somewhat uncertain. In Fig. 2, we illustrate the sensitivity of the deduced value for $\delta \alpha / \alpha$ to q_{eff} . Adopting a Solar ratio for ²⁶Mg:²⁵Mg and taking the 1σ range of q_{eff} , we obtain a mean value and uncertainty in the Mg isotopic ratio needed to compensate the apparent deviation in the fine structure constant reported in Murphy et al. (2003a) of $({}^{25}Mg + {}^{26}Mg)/{}^{24}Mg = 0.62 \pm 0.05$. Similarly, we infer $({}^{25}Mg + {}^{26}Mg)/{}^{24}Mg =$

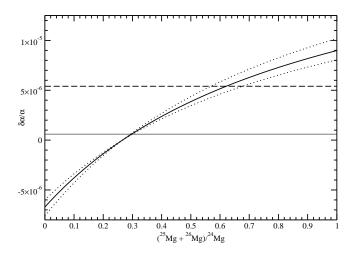


Fig. 2.— The shift in deduced values of $\delta \alpha / \alpha$ relative to values deduced from an assumed Solar Mg isotopic composition resulting from different values of q_{eff} . The solid line is the shift using the mean value of $q_{eff} = 1280$. The dotted lines show the effect of the 1σ limits on q_{eff} , ± 150 , where the uncertainty is dominated by the uncertainty of the q_{Fe} given in Murphy et al. (2003a). The steeper (flatter) slope corresponds to $q_{eff} = 1130$ (1430).

 0.30 ± 0.01 for the Chand et al. (2004) data. This uncertainty in q_{eff} translates into an uncertainty in $\delta \alpha / \alpha$ of $\pm 0.14 \times 10^{-5}$ near a shift in $\delta \alpha / \alpha$ near 5.4×10^{-6} .

While $\delta \alpha / \alpha$ is sensitive to the Mg isotopic composition in the low redshift sample, the systems at $z \ge 1.8$ primarily depend upon Si. In Berengut et al. (2003), it was determined that the SiII lines are relatively insensitive to a heavy isotopic shift, although heavy Si isotopes may be produced in an analogous fashion to the Mg isotopes in AGB stars. Fully accounting for the $\delta \alpha / \alpha$ in the sample with z > 1.8 via isotopic abundances would require (Berengut et al. 2003) a conspiracy of several isotopic abundances.

5. DLA chemical evolution with early AGB enrichment

In order to explore the Mg isotopic evolution in DLAs, it is important to build a plausible chemical evolution model that is constrained by observations. Unfortunately, detailed abundances for most of the systems observed in the Murphy et al. (2003a) have not been reported. Nevertheless, we can assume that their sample of DLA absorption systems have similar characteristics to those of measured DLA systems within the same redshift range. Systems in the redshift range of interest here (0.5 < z < 1.8) typically span a broad range of metallicities with the mean value around [Fe/H] = -1.1 (Pettini 1999, Cen et al. 2003). Pettini (1999) also demonstrated that there is no discernible evolution of metallicity in the redshift range of z = 0.4 - 3.5. This lack of metallicity evolution in DLAs is further supported by Prochaska & Wolfe (2000, 2002). DLAs are distinguished by their high neutral hydrogen column densities; however, if a system were to produce large amounts of metals, it would also tend to ionize the neutral hydrogen gas. Alternatively, systems with high column densities in neutral hydrogen should also have reached the conditions for star formation. In fact, no observed DLA has a metallicity lower than [Fe/H] < -3 (Cen et al. 2003). Hence, we confine our chemical evolution models to the broad range of metallicities observed in DLA systems.

In this section, we describe a chemical evolution model that can account for the observed variation in the fine structure constant. We utilize recent Mg isotopic yields from AGB stars. We then compare the model abundances to observed abundances in DLA systems as a constraint on this interpretation of the MM results.

For our purposes, a simple recalculation of the model of Timmes et al. (1995) with and without the enhanced contribution from AGB stars is sufficient. This allows us to make a direct comparison with the conclusions of the previous authors. We utilize the same metallicity-dependent yields of WW95 for Type II supernovae, using the same choices for explosion energies as in Timmes et al. (1995), [i.e. model A of WW95 for $m = 11 - 25 \text{ M}_{\odot}$, and model B for m = 30, 35, and 40 M_{\odot} , which was taken as the upper limit of the IMF.] We adopt the metallicity-dependent stellar lifetimes and the yields for the stellar mass range from $6 - 7M_{\odot}$ given by Portinari, Chiosi, & Bressan (1998). We supplement the IM yields of Marigo (2001) for stellar masses up to $5M_{\odot}$ (using the $\alpha = 2$ mixing length parameter model) with the recent AGB yields of Karakas & Lattanzio (2003) where the abundances of all three Mg isotopes are included.

Although the yields for massive stars are available from zero to Solar metallicity, we need to extrapolate the yields for IM stars below the lowest adopted metallicity model of Z = 0.004. We keep the yields constant when below the lowest metallicity model. This approach is adequate for primary elements, but needs to be justified for elements such as N and Mg, which are known to derive from secondary sources at high metallicity. Although N is largely a secondary element at high metallicity, it is known (Pagel 1997) to be largely primary at low metallicity ($Z \leq 0.004$). Hence, constant nitrogen for $Z \leq 0.004$) seems justified. Likewise, Mg yields can be held constant, since it roughly scales with N. Obviously, these assumptions leads to some uncertainty and needs to be checked with future calculations of IM stars at lower metallicity.

In addition to extrapolation to low metallicity, it was also necessary to interpolate in the mass range of $7 - 12 \text{ M}_{\odot}$ between the IM models and WW95 models. This leads to an uncertainty in the yields for that mass range. A simple linear interpolation between the IM and WW95 models would be dominated by the larger yields of the Type II SNe. Also, stars in that mass range at some point no longer experience the thermally pulsing AGB phase. Therefore, we adopt a more conservative approach whereby we interpolate the yields for both models to zero for 9 M_{\odot} stars in order to distribute the uncertainties in the yields between both sets of yield models. We also adopt the Solar abundances of Grevesse & Sauval (1998).

The model of Timmes et al. (1995) is based upon an exponential infall of primordial gas over a timescale of 4 Gyr, and a Schmidt law for the star formation rate. For our purposes, the efficiency of star formation can be modified to best account for the observed abundances in DLAs. This is particularly true given that they are most likely the progenitors of a wide range of galaxy morphologies.

We assume instantaneous mixing with no outflow. Hence, the evolution of the mass fraction X_i of isotope *i* can be written,

$$\frac{d(M_g(t)X_i)}{dt} = m_{CO}X_i^{Ia}R_{Ia} + \dot{M}_{g,i} - B(t)X_i(t) + \int_{0.8}^{40} B(t - \tau(m))\Psi(m)X_i^S(t - \tau(m))dm + \int_{2.5}^{7.0} B(t - \tau(m))\Psi(m)X_i^{AGB}(t - \tau(m))dm$$
(4)

where, B(t) (in units of M_{\odot} Gyr⁻¹) is the stellar birthrate function at time t, $\Psi(m)$ is the initial mass function (IMF), X_i^x is the mass fraction of isotope i ejected by various sources specified by superscripts (x = S for normal evolution, x = Ia for supernovae Type Ia ejecta, and x = AGB for the supplement ejecta of Karakas & Lattanzio(2003)). The lifetime of a progenitor star of mass m is denoted $\tau(m)$, while m_{CO} is the mass of the carbon-oxygen white-dwarf progenitor of the Type Ia supernovae, with R_{Ia} as the rate of Type Ia supernovae. The quantity M_{gas} is the gas mass at time t. $\dot{M}_{g,i}$ represents the galactic infall rate of isotope i (presumed to be primordial material). The third term on the right hand side of Eq. 4 refers to the amount of isotope i incorporated into new stars. The yields given by Karakas & Lattanzio (2003) are for AGB stars up to 6.5 M_{\odot}. Even at m = 6.5 M_{\odot} the production of heavy Mg isotopes is still increasing with mass. Therefore, we extrapolate the Karakas & Lattanzio (2003) yields to 7 M_{\odot}. Beyond that, the effective Mg yield is linearly interpolated to zero at 8 M_{\odot} because such stars do not ignite He shell burning under electron-degenerate conditions. Neither do they go through an AGB phase. Although our results are somewhat sensitive to this extrapolation, a change in our result due to a different extrapolation could be compensated by a change in the AGB enhanced IMF.

While the stellar evolution models of Karakas & Lattanzio (2003) show robust AGB evolution beyond 5 M \odot , the adopted CNO yields of Padova stellar models of Marigo (2001) and Portinari et al. (1998) do not exhibit AGB evolution beyond 5 M \odot . Until self-consistent yield models of AGB stars are developed that follow both Mg and CNO evolution, we are limited to supplementing Mg evolution in the manner previously described. Consequently, this approach may affect the direct coupling of the Mg to the associated CNO abundances.

In our model, the cosmic Type Ia supernova rate is given by the formulation of Kobayashi, Tsujimoto, & Nomoto (2001). This rate incorporates a minimum metallicity condition before the operation of Type Ia supernovae of [Fe/H] > -1.1. This is adopted as a necessary condition for the white dwarf progenitor to accrete effectively from the binary companion. This condition was hypothesized by Nomoto et al. (2003) based upon the fact that the stellar wind velocity from the binary companion is slower at low metallicity and also that the mass range of white-dwarf progenitors is somewhat limited for the short timescales corresponding to low metallicity.

We propose a modest early enhancement of the IMF along the lines of Fields et al. (1997; 2001). We present some theoretical and observational evidence for this enhancement below. Even though the early IMF is enhanced in the IM range, the usual normalization is still adopted

$$\int \Psi(m)dm = 1 \tag{5}$$

We then write the star formation rate $B\Psi$ as

$$B(t)\Psi(m) = B_1(t)\Psi_1(m) + B_2(t)\Psi_2(m)$$

$$= B_1m^{-2.31} + (B_2/m)\exp\left[-(\log(m/m_c)^2)/(2\sigma^2)\right].$$
(6)

The $\Psi_1(m)$ IMF accounts for a standard Salpeter distribution of stellar masses. $\Psi_2(m)$ is an additional log-normal component of stars peaked at $m_c \, M_{\odot}$. The dimensionless width, σ , allows the mass distribution to extend across the entire IM range. For the model of Ashenfelter, Mathews, & Olive (2004), $m_c = 5 \, M_{\odot}$ and $\sigma = 0.07$ was adopted. In the present work, a range for these parameters is adopted consistent with the constraints deduced in Adams & Laughlin (1996).

For the normal stellar component, we parametrize the time dependence of the stellar

birthrate function $B_1(t)$ as

$$B_1(t) = (1.0 - e^{-t/\tau_1})\epsilon_{SF} M_{tot}(t) \left[M_g/M_{tot}(t) \right]^2 \quad , \tag{7}$$

while for the IM component we similarly adopt

$$B_2(t) = A_2 e^{-t/\tau_2} \epsilon_{SF} M_{tot}(t) [\frac{M_g}{M_{tot}(t)}]^2 \quad . \tag{8}$$

This model thus contains an early burst of IM stars peaked at m_c , with a spread of masses governed by the dimensionless width σ . The burst is exponentially suppressed on a time scale of τ_2 . The B_1 component describes the standard quiescent star formation with a smooth transition from the burst. We note that the IM component obviously dominates the mass recycle rate early on (depending on the values for the free parameters), but quickly gets diluted as the normal Salpeter component evolves. The coefficient A_2 in $B_2(t)$ was adjusted to produce sufficient Mg isotope enhancement. Finally, ϵ_{SF} is the coefficient of star formation efficiency. For reference, Timmes et al. (1995) determined that the best fit for the Solar neighborhood was $\epsilon_{SF} = 2.8$.

It should be noted that this coefficient gets normalized with the IMF, so that it only affects the abundance ratio when the log-normal enhancement is competing with the normal power law component of the IMF. The normalized IMF is shown at four different times in Fig. 3. The sensitivity of our results to each of the parameter choices in Eqs. (6) - (8) will be discussed in section 6 below.

In addition to the overall star-formation efficiency, ϵ_{SF} , the model consists of two parameter categories: the parameters that determine the total amount of IM stars above the standard IMF (A_2, τ_1, τ_2) and those that determine the distribution within the enhancement (m_c, σ) . The exponential decay of the enhancement of IM stars ensures that a smooth transition into the standard IMF occurs. The combination of A_2 and τ_2 determines the ratio of the two IMFs while they are in competition.

5.1. Arguments for an AGB-enhanced IMF at low metallicity

To some extent, our adopted increase in the IMF for IM stars may simply be thought of as a compensation for the uncertainties in the nucleosynthesis yields of AGB stars. Indeed, a very small change in burning temperature or a more efficient dredge-up could easily accomplish the required enhanced ^{25,26}Mg yields. Nevertheless, there are also reasons to expect that the early IMF would be considerably different than the present day IMF. Hence, we adopt an enhanced AGB-star IMF as a reasonable parameterization.

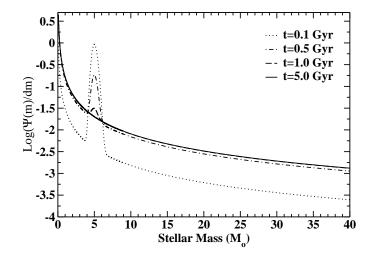


Fig. 3.— Evolution of our adopted AGB-enhanced IMF. The log-normal component is centered at 5 M_{\odot} with $\sigma = 0.07$ as in our model 1. This enhancement, however, quickly evolves to a standard Salpeter IMF. The values of τ_1 and τ_2 are 0.5 and 0.2 Gyr, respectively.

Arguments for an enhanced IMF for IM stars are as follows: with fewer metals initially, cooling in the dense protostellar cloud is predominantly done by atomic hydrogen, which is less efficient. Therefore, a more massive cloud is required to cool and gravitationally collapse into stars. The lower limit of the IMF depends sensitively on the length scale of density fluctuations and turbulent fragmentation. These density fluctuations in the presentday interstellar medium (ISM) are largely the result of previous star formation, which was obviously absent in the first star formation epoch. Moreover, these primordial clouds are at higher temperature in the low-metallicity ISM. Therefore, they further inhibit the smaller length scales of the density fluctuations. Uchara et al. (1996) set the lower mass limit of the extremely metal poor stars at $1.4M_{\odot}$, which consequently implies that all metal-free stars have since evolved into white dwarfs or other remnants. Although a 1.4 M_{\odot} cut-off does not necessarily imply a higher relative abundance of IM with respect to massive stars, arguments of a more steeply sloped early IMF have also been proposed which would suppress massive stars relative to the IM stars of interest here. For example, Padoan & Nordlund (2002) suggest a steeper IMF slope as due to weaker magnetic fields in molecular coulds at high redshift.

A further constraint is provided by the models of Yoshii & Saio (1986), who concluded, based on an opacity-limited fragmentation model, that a metal-free IMF should be peaked at

 $4-10M_{\odot}$. It should then decline steeply on both sides of the peak. Furthermore, competing models of a metal-free IMF have the peak at much higher mass (Hernandez & Ferrara 2001) and can even allow for very massive objects (VMOs) to form (Susa, Uehara, & Nishi 1996).

Further potential constraints on an enhanced IMF for IM stars exist from observations of stars in the Galactic halo, although we emphasize that details of the local Galactic environment do not necessarily apply to the Lyman- α systems of interest to the present study. Even so, Adams & Laughlin (1996) and Fields et al. (1997) (see also Ryu, Olive & Silk 1990) delved into the form of the IMF that could match the MACHO data of gravitational microlenses in the Galactic halo. They independently determined that the early IMF is tightly constrained to be in the mass range of $1 < M_{\odot} < 8$. These IM stars would evolve into white dwarfs and populate the halo if they had formed early enough to evolve and cool. Specifically, they determined that the maximum of the log-normal distribution is around $2 - 3M_{\odot}$ and is sharply peaked.

Regarding those earlier models that produce a very strong enhancement of IM stars, it has since been argued that those models overproduce current constraints on halo white dwarfs (Gibson & Mould 1997; Flynn, Holopainen & Holmberg 2003; Garcia-Berro et al. 2004, Lee et al. 2004). We note, however, that these MACHO IMFs are more significantly enhanced with IM stars than the models considered here. While their goal was to generate a significant fraction of the Galactic Halo in white dwarfs, our intention is to produce enough Mg isotopes from IM stars to imitate a variation in α . Since this model quickly vanishes at early times due to the exponential decay factor in equation (8), it only can partially populate the Galactic Halo. An important consideration since the earlier work on the MACHO IMF models is that the estimated age of the universe has been reduced so that the white dwarfs would have had less time to cool. A smaller estimated age of the universe could be offset by a mass distribution that is peaked at a higher mass.

Furthermore, MACHO IMF models are probably still difficult to reconcile with the C, N, and O constraint (Gibson & Mould 1997) and new observations of old white cool halo white dwarfs Flynn, Holopainen & Holmberg (2003). In spite of these difficulties with the halo MACHO models, we emphasize that the present models for Lyman- α systems are not affected by these constraints, both because the present models produce fewer white dwarfs than the MACHO models, and because the evolution of the Lyman- α systems is not necessarily the same as that of the Galactic halo.

5.2. Observational Evidence of AGB-heavy IMF at low metallicity

There is a large body of evidence suggesting a strong early contribution from IM stars. Indeed, ejecta from such AGB stars is needed to account for the observed abundances in both the low-metallicity stars in or near the Milky Way and those deduced in DLAs. Abia et al. (2001) give an overview of the abundances of the most extremely metal-poor stars in our galaxy and argue that an IMF peaked in the IM range of $3 - 8M_{\odot}$ is favored over an IMF populated by VMOs. This argument is based on the observed large number of low-metallicity halo stars with greatly enhanced C and N abundances. Intermediate-mass stars are particularly efficient at producing very large [C,N/Fe] ratios found in ~ 1/4 of the iron deficient stars (Norris, Beers, & Ryan 2000; Rossi, Beers, & Sneden 1999). The most likely source of these abundances is accretion from a binary AGB companion. Reinforcing this conclusion are the observations that s-process elements, especially Pb, appear even at the lowest of metallicities (Aoki et al. 2001; Sivarani, Bonifacio, & Molaro 2003, Sivarani et al. 2004). Only in some cases can the s-process enrichment be attributed to Roche-lobe overflow from a companion. In others, an alternative explanation may be necessary. Because massive stars pollute the ISM before IM stars of the same age, the s-process cannot "outpace" the r-process except in several special circumstances: The r-process elements may not have mixed efficiently into the ISM and cluster; or the local first epoch of star formation may have been dominated by IM stars as described herein.

It has also been argued that in order to account for the depletion of Deuterium, but still produce the observed white-dwarf population found the Galactic halo, a non-standard IMF is required (Fields et al. 1997; 2001). In particular, an early IMF dominated by IM stars has the advantage of matching these characteristics of galactic protodisks without the problem of metal over production from massive stars. In fact, our star formation rate, Eqs. (6) - (8), is based on the IMF proposed in Fields et al. (2001).

There are two obvious constraints on the magnitude of the enhancement in the AGB IMF at low metallicity. These are carbon and nitrogen production, and the implied Type Ia supernova rate. An early IMF enhancement has an insignificant effect on the Type Ia rate because of the adopted minimum metallicity requirement of Nomoto et al. (2003). By the time the ISM reaches the minimum metallicity, the IMF is dominated by the Salpeter IMF. An early IMF enhancement would, however, inevitably produce more carbon and nitrogen. Indeed, recent abundance determinations in low-metallicity systems have already shown a significant enhancement in carbon and nitrogen.

Two such systems are the low-metallicity ($Z \sim 0.004$) globular clusters 47 Tucanae and M71, which show a strong pollution of AGB ejecta early in their evolution, yet maintain a constant iron abundance (Briley et al. 2003; Harbeck, Smith, & Grebel 2002). Many of

the observed stellar abundances show C depletion correlated with strong N enhancements. This trend is observed in both red giants and main-sequence turnoff stars, thereby making consistent internal contamination unlikely. Because globular clusters are sensitive to feedback from supernovae, we argue that the earliest star formation had to be comprised of mostly IM stars and not massive stars. Otherwise, the massive stars would contribute to the ISM first, and the C,N enhancements with respect to iron group would be diluted. Furthermore, SNe and the UV contamination by massive stars would suppress the star formation rate through feedback processes. We note that this model does not contradict the possibility of a very early population of very massive stars which provide an effective prompt initial enrichment ($Z \sim 10^{-3}$) and possibly reionize the Universe at redshifts z > 6.

The Type Ia supernova rate does not depend upon our AGB enhanced IMF because of the adopted minimal metallicity constraint on the efficiency of binary accretion. Roughly 2/3 of the iron produced comes from Type II and the rest is from Type Ia, as is consistently implemented in other chemical evolution models. Matteucci & Recchi (2001) determined that a metallicity condition on Type Ia supernovae varies from the observations of the abundances in the Solar neighborhood. Allowing for Type Ia supernovae in our model at the earliest metallicities would shift the abundance evolution towards higher [Fe/H]. While the total abundance of Mg does not impact the QSO absorption spectra, a comparison of the degree to which an AGB enhanced IMF is distinguished from the constant IMF is detailed below. Both theoretical and observational studies of low-metallicity systems seem to point to an IMF dominated by AGB stars and their associated ejecta, at least in some systems. Competing hypotheses for the early IMF such as a constant IMF or VMOs have advantages in certain situations but often must also be fine-tuned to account for the full gamut of observations.

6. Results

We next probe the consequences of our adopted chemical evolution model on the production of the Mg isotopes and hence on the deduced shift $\delta \alpha$ of the fine-structure constant. We compare these results to a "standard" model of chemical evolution (Timmes et al. 1995), which does not include the yields of AGB stars. This is listed as model 0 in Table 1. We also compute the abundances of other elements and compare them to observations of DLA systems. It is particularly important to consider nitrogen and carbon abundances because these are also ejected from the IM stars responsible for Mg production.

We will begin with the model used in Ashenfelter, Mathews & Olive (2004) (all models are summarized in Table 1). For this model (Model 1 in Table 1), we compute the abundances of N, N/Si, and C/O as a function of [Fe/H], [Si/H], and [O/H] respectively. We then explore

the sensitivity of our results to our assumed star formation rate. From this study, we obtain a set of best-concordance parameters which reproduce the observed DLA abundances while still accounting for the data of Murphy et al. (2003a) (Model 2) or Chand et al. (2004) (Model 3) without varying the fine-structure constant.

ĺ	Model	m_c	σ	ϵ_{SF}	A_2	$ au_1$	$ au_2$
	0	-	-	2.8	-	-	-
	1	5.0	0.07	1.9	8.9	0.5	0.2
	2	6.0	0.1	5.0	11.0	0	0.4
	3	6.0	0.1	5.0	3.6	0.1	0.3

Table 1: Model Parameters

As shown in Ashenfelter, Mathews & Olive (2004), the birthrate function, Eqs. (6) - (8), provides for a large enhancement in the production of ²⁵Mg and ²⁶Mg due to the copious yields for these isotopes in IM stars at low metallicity. This result is shown in Fig. 4. The evolution of the heavy Mg isotopes can be explained as follows: Initially, the production of ^{25,26}Mg in the ejecta of IM stars is delayed by their relatively long lifetime (compared to massive stars). Initial contributions to the chemical enrichment of the DLA interstellar medium comes from the most massive and shortest lived stars. In this model, the burst of IM stars begins to produce ^{25,26}Mg at [Fe/H] ≥ -2.5 . At this stage, during the IM star-formation burst, ²⁵Mg and ²⁶Mg are efficiently produced relative to ²⁴Mg as per the yields of Karakas & Lattanzio (2003).

At higher metallicity, the ejecta from the standard population of (massive) stars (which is depleted in ^{25,26}Mg) begins to dilute the ratio relative to ²⁴Mg. This accounts for the decline from local maximum in ^{25,26}Mg/²⁴Mg around [Fe/H] $\gtrsim -1.5$. At late times, the impact of the early generation of IM stars is diluted by the ejecta from subsequent generations of stars. The dashed curve excludes the burst of IM stars, while the dotted curve excludes the AGB yields as well as the IM component. This latter curve essentially reproduces the result of Timmes et al. (1995), which we refer to as Model 0. We note that the new AGB yields were also included in the chemical evolution model of Fenner et al. (2003) who utilized a normal stellar IMF. Their results are similar to that shown by the dashed curve in Fig. 4. While these results show higher abundances of ^{25,26}Mg relative to ²⁴Mg than that given by the dotted curve, they are not high enough to account for the apparent variability in α .

As discussed in section 4, the degree to which the heavy isotopes of Mg can effectively shift the value of the deduced fine-structure constant, depends sensitively on the ${}^{26}Mg/{}^{25}Mg$ ratio. This evolution of this ratio for Model 1 is shown in Fig. 5. As one can see, the

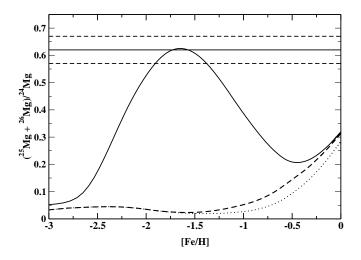


Fig. 4.— The chemical evolution of the 25,26 Mg isotopes relative to 24 Mg. The solid curve is our result based on Eq. (6) using the AGB Mg yields of Karakas & Lattanzio (2003) and the parameters of Model 1. The dashed curve is the result obtained when the burst of IM stars is excluded while still including the AGB Mg yields. The dotted curve (Model 0) excludes both the AGB Mg yields and the enhanced IMF. The horizontal lines indicate the range for the ratio of 25,26 Mg/ 24 Mg necessary to explain the shifts seen in the many-multiplet analysis as described in Section 4.

 26 Mg/ 25 Mg ratio remains slightly less than 1 for most of the metallicity range. This is due to the large enhancement of 25 Mg over 26 Mg in $\sim 6M_{\odot}$ stars. The fact that this ratio is slightly less than Solar, requires a slightly larger excess of 25,26 Mg relative to 24 Mg to explain the shift in α .

The most vital comparison we must make involves the determination of the effective α variation in our model as a function of metallicity. Using the results of section 4, shown in Fig. 1, we can determine the shift in $\delta \alpha$ based on the calculated Mg isotopic abundances. This result (for Model 1) is shown in Fig. 6. As one can see, the existence of the enhanced isotopic abundances of 25,26 Mg at a metallicity of [Fe/H] ~ -1.5 implies no true variation in the fine-structure constant. DLA systems like the ones used to measure $\delta \alpha / \alpha$ span a wide range of metallicities, $-1.75 \leq [Fe/H] \leq -0.75$ with an average value of [Fe/H] ~ -1.1 (Pettini 1999). By construction, this coincides with area of maximum effect from isotopic variations of Mg in our model. The horizontal lines show the shift in α needed to compensate for the variation deduced by Murphy et al. (2003a).

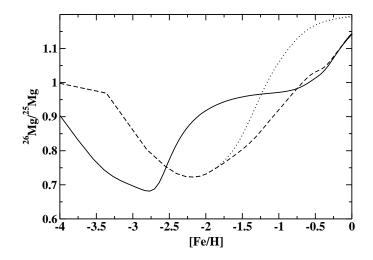


Fig. 5.— The chemical evolution of the ratio of ${}^{26}\text{Mg}/{}^{25}\text{Mg}$. The curves correspond to the chemical evolution models as described in Fig. 4. The Solar ratio is 1.1.

Since C and N are products of AGB stars, their observed abundances in DLA systems are capable of placing strong constraints on this particular chemical evolution model. In Fig. 7, we show the N abundance produced in Model 1 with and without the AGB contribution. Comparing the results with observations of the nitrogen abundance in DLAs indicates that the AGB enhancement in Model 1 overproduces nitrogen. Fig 7 also shows that the standard model without an enhanced IMF (model 0) underproduces nitrogen. While this apparent underproduction may be the result of the stochastic nature of the the star formation process, in the context of our models at least some enhancement of the IMF for IM stars seems required by these data. The model parameters can in fact be adjusted to minimize the discrepancy with [N/H], while maintaining the requisite Mg isotopic enhancement to account for the variation in α . Indeed, the result shown in Fig. 6 is clearly dependent on our choice of the six basic model parameters listed in Table 1. In order to optimize the model with respect to both its ability to account for the apparent shift in α and to fit the abundances of the CNO elements, we vary each of the these parameters. The result of this optimization will be referred to as Model 2. The results of these variations are shown in Figs. 8 - 13, where we illustrate the influence of each parameter on the shift in $\delta \alpha$ as well as their effect on the nitrogen abundance evolution as a function of [Fe/H]. In each of these figures, the solid curve corresponds to Model 1.

In an independent high-resolution observation, the variation of the fine-structure con-

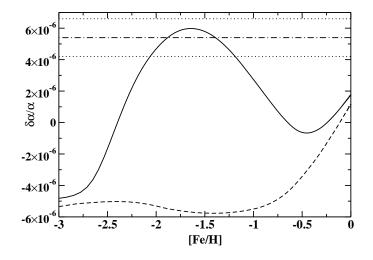


Fig. 6.— Shift in the fine-structure constant due to isotopic abundance variations in Mg. The shift in $\delta \alpha / \alpha$ relative to an assumed Solar Mg composition is shown for both models with (solid) and without (dashed) an AGB-enhanced IMF. The shift needed to compensate the value ascertained by Murphy et al. (2003) is given by the horizontal dot-dashed line with the $\pm 1\sigma$ errors given by the horizontal dotted lines.

stant was also measured by Chand et al. (2004). They ascertained that $\delta \alpha / \alpha = -0.06 \pm 0.06$ assuming Solar Mg isotopic abundances. In order to completely account for this variation, a much smaller IMF enhancement would be needed. A model that fits their results also fits the nitrogen abundance well compared to a model with a standard IMF. We have also performed an optimized fit to their independent result. This is given as Model 3 in Table 1.

To begin with, the star formation efficiency plays a major role in both the degree to which the heavy Mg isotopes are produced as well as the degree to which nitrogen is produced in these models. The parameters for the efficiency of star formation and the infall time for the gas can be freely adjusted as well, since the galaxies corresponding to the DLAs encompass a wide range of morphologies and conditions. Timmes et al. (1995) determined that the star-formation efficiency parameter, ϵ_{SF} , for the Milky Way in the local neighborhood was close to 3. Elliptical galaxies are generally regarded as being more efficient in forming stars than spirals, while smaller galaxies should be less efficient. Although the Mg isotopic ratio is largely insensitive to the star formation efficiency, it does affect the position of the peak with respect to [Fe/H]. A higher star-formation efficiency will produce more massive stars before the longer-lived IM stars recycle into the interstellar medium (ISM) as Fig. 8

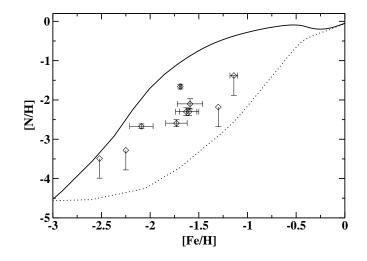


Fig. 7.— Comparison of nitrogen evolution to observations in DLA systems. With an AGB enhancement (solid line), an excess of [N/H] is produced, while a model without an AGB enhancement (dotted line) underproduces nitrogen. These data were taken from various abundance measurement of individual DLA systems (Centurion et al 2003; Pettini et al 2002; D'Odorico & Molaro 2004; Molaro et al. 2001; and Levshakov et al. 2002).

illustrates. Relaxing the metallicity requirement for Type Ia supernovae would shift this plot and others to higher [Fe/H]. However, this adjustment can be compensated by reducing the star formation efficiency.

In Fig. 8, we show the effect of varying ϵ_{SF} on $({}^{25}Mg + {}^{26}Mg)/{}^{24}Mg$ and [N/H] versus [Fe/H]. In addition, we see from Fig. 8b that indeed the trend in [N/H] abundances is better reproduced at low metallicity when ϵ_{SF} is larger.

As described earlier, several model parameters affect the size of the IMF enhancement. The parameter A_2 governs the weighting of the AGB enhancement with respect to the standard Salpeter IMF component before the AGB enhancement has been exponentially reduced. As expected, the peak of the Mg isotopic ratio is linearly dependent on the parameter A_2 as seen in Fig. 9. In effect, the Mg isotope peak can be scaled with this parameter. The nitrogen overproduction is tempered when A_2 is reduced.

The time constants, τ_1 and τ_2 also affect the total number of IM stars beyond the Salpeter IMF alone as shown in Figs. 10 and 11. The constant τ_1 determines the timescale for the onset of the normal component, and as one can see, has an important effect on

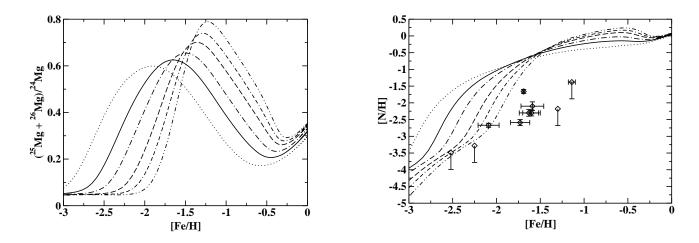


Fig. 8.— Dependence of the magnesium isotopic ratio (left) and the nitrogen abundances (right) on the coefficient of star formation efficiency, ϵ_{SF} . All parameters were kept constant except ϵ_{SF} , which had the values of 1 (dotted), 1.9 (solid), 3 (dot-dashed), 5 (dashed), 7 (dot-dash-dashed), and 10 (dot-dot-dashed).

the nitrogen abundance. At the same time, τ_1 causes the Mg isotope ratio to become less favorable toward accounting for the apparent variation in α . Fortunately, other parameters can boost the abundance of the heavy Mg isotopes without adversely affecting N/H. The time constant, τ_2 which determines how long the IM enhancement lasts is a prime example. By reducing τ_1 (0 corresponds to the standard component present at the onset of star formation) and increasing τ_2 , we can maintain the high abundance of heavy Mg isotopes and at the same time reduce the nitrogen abundance.

Other parameters do not change the total enhancement of IM stars; rather, they affect the distribution. The isotopic ratio is strongly dependent upon the center of the log-normal IMF enhancement, m_c . Because the yield of the Mg isotopes is most efficient for progenitor stars with mass between $5-6M_{\odot}$, the Mg peak will rise and fall depending upon the proximity of the peak in the IMF to this range. In Fig. 12a, the model parameters are kept constant except m_c . This figure shows that independent of the total size of the IM enhancement, the Mg isotopic ratio can be greatly enhanced by the choice of m_c . The effect of the variation of m_c on the nitrogen abundance is shown in Fig. 12b.

As Fig. 12a illustrates, the Mg ratio requires a value of m_c around 5-6 M_{\odot} , whereas models with such high values for m_c do more poorly for the evolution of N/H with respect to

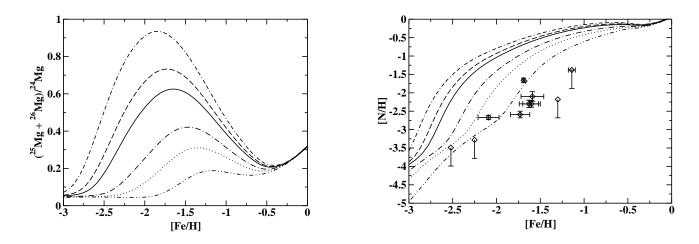


Fig. 9.— Dependence of the magnesium isotopic ratio and nitrogen abundance on the coefficient of the IM component of the IMF, A_2 . All parameters were kept constant except A_2 , which had the values of 1 (dot-dot-dashed), 3 (dotted), 5 (dot-dashed), 8.9 (solid), 11 (dashed), and 15 (dot-dash-dashed).

the data. To further constrain the optimum value of m_c , we can use a broader distribution of the AGB IMF component. However, the choice of m_c does constrain the allowed range of the model parameter, σ , given in Adams & Laughlin (1996). In Fig. 13, we show the corresponding effects of the variation of the width σ on the Mg isotopic ratio and nitrogen evolution.

Finally, using our understanding of the available parameter space, the chemical evolution model was adjusted to obtain an optimal concordance with the measured abundances in DLA systems. While these systems exhibit a large degree of scatter in their respective abundances, a qualitative comparison can be performed. This comparison may also detail the consequences of adopting an IMF enhanced with IM stars, especially when compared to the standard Salpeter IMF model. Fig. 14 shows a comparison of calculated and observed [N/H] vs. [Fe/H] for the various chemical evolution models described herein. The optimized models, 2 & 3, provide a fair reproduction of the overall trend in the observed abundances.

Fig. 15 shows the evolution of nitrogen relative to the alpha element silicon, which is dominantly produced in Type-II supernovae. This figure also illustrates the large abundance dispersions typical of DLA systems. The same models are compared to the $[N/\alpha]$ abundance as $[\alpha/H]$ evolves. The largest sample for Si abundances comes from the 20 measurements

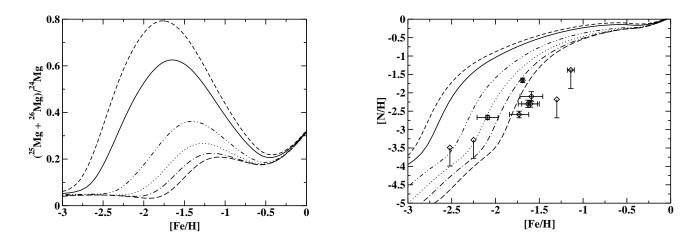


Fig. 10.— Dependence of the magnesium isotopic ratio (left) and nitrogen abundance (right) on the turn-on time-scale of the standard component of the IMF, τ_1 . All parameters were kept constant except τ_1 , which had the values of 0 (long-dashed), 0.05 (dot-dashed), 0.1 (dotted), 0.2 (dot-dot-dashed), 0.5 (solid), and 0.7 (short-dashed).

from Centurion et al. (2003). Although there is a great deal of scatter in these data, it has been interpreted that these abundances show a low dispersion |N/H| = -1.5 plateau and a second high dispersion plateau for [N/H]=-1. They contend that primary nitrogen from very massive objects would not be able to reproduce the lower plateau, while primary-yields from lower-mass stars do in fact produce this plateau. Both the AGB enhanced chemical evolution models and the standard IMF model show a plateau, however, the lower plateau is underestimated by 0.5 dex. This fact may indicate that the adopted WW95 primary yields underestimate nitrogen, or that an additional source of primary nitrogen has been overlooked. Another important consideration is that the Si yield depends sensitively on the adopted explosion energy and mass cutoff of Type II supernovae. The adopted choice of explosion energy in the no-metallicity model of WW95 leads to a dearth of Si produced. Consequently, this leads to a downward trend at the lowest values of [Si/H] in Fig. 15 instead of the observed plateau. Centurion et al. (2003) point out that the yields of Meynet & Maeder (2002) match this plateau well. They further contend that the second plateau is due to the addition of secondary N from IM stars. While we do not observe a higher plateau in either the enhanced or standard IMF case, the enhanced IMF is more consistent with these abundances than the standard IMF. While both models suffer from a steep slope in between the two plateaus (the steep slope can explain the expeditious transition from the

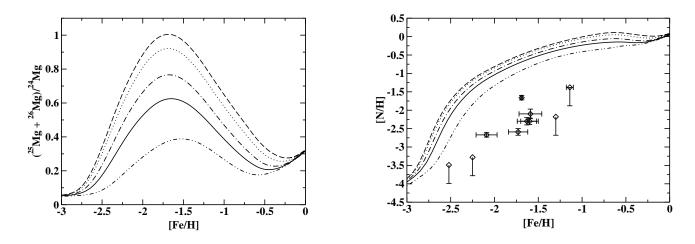


Fig. 11.— Dependence of the magnesium isotopic ratio and nitrogen abundance on the decay time-scale of the IM component of the IMF, τ_2 . All parameters were kept constant except τ_2 , which had the values of 0.1 (dot-dot-dashed), 0.2 (solid), 0.3 (dot-dashed), 0.5 (dotted), and 0.7 (dashed).

lower plateau to the higher one), the enhanced IMF model can be easily parametrized to account for the range of values of the upper plateau. The standard IMF is unable to account for the broad range of values in the upper plateau. However, one must keep in mind that the standard IMF does not have the parameter degrees of freedom that the enhanced IMF does.

Since carbon is also a possible product of IM stars, we also illustrate the evolution of C relative to O (primarily from SNII) in Fig 16. Here we see that essentially all of the curves give a similar good fit to the observed abundance (Akerman et al. 2004) of metal-poor halo stars. Here we see that all of the models do equally well. The basic trend of these data is that at first the C/O diminishes as supernovae produce more oxygen relative to carbon. Later for [Fe/H] > -0.5, C/O increases due to the late-time ejection of carbon from low-mass AGB stars. The enhanced early IMF considered here has little effect on these curves, except for Model 1 in which substantial early carbon enrichment causes the C/O to be a bit too high near $[Fe/H] \sim -1.5$. Nevertheless, our optimum models 2 & 3 do well in comparison to the data. We note that while it is reassuring that the models fit the data for local halo stars, chemical models for DLAs and the local neighborhood could be very different.

Finally, in Figs. 17a and b, we summarize our estimated shift in deduced $\delta \alpha / \alpha$ relative

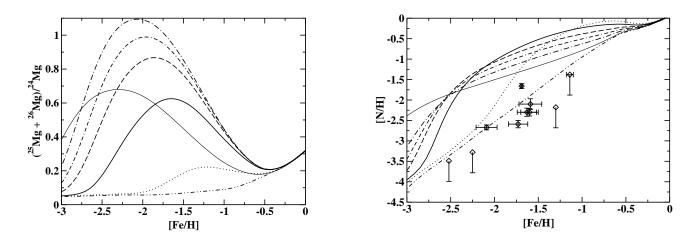


Fig. 12.— Dependence of the Mg isotopic ratio (left) and nitrogen abundance (right) on the value of m_c . All parameters were kept constant except m_c , which had the values of 2.0 (dot-dot-dashed), 4.0 (dotted), 5.0 (thick solid), 5.5 (dashed), 5.75 (dot-dash-dashed), 6.0 (dot-dashed), and 7.0 (thin solid).

to that obtained from a Solar Mg isotopic composition. It is clear that either of these models provide a possible alternative to the interpretation of a time varying fine-structure constant. Furthermore, the properties of these models of early AGB enhancements to the IMF are suggested by various abundance measurements in DLA systems and metal poor stars. In this interpretation, the MM method results have provided important new evidence into the star formation that occurred in the early epochs of DLAs.

Before concluding, we make two final points. First, we emphasize that there is considerable scatter in the data. Scatter is found in both N/H data as well as the data from which Murphy et al. (2003a) and Chand et al. (2004) infer a value for $\delta \alpha / \alpha$ for each individual absorber. Our model can only be viewed as an average star formation history over many individual DLAs. Indeed, because of the stochastic nature of star formation, particularly at early times, we might expect large variations in the production of IM stars, and hence the production of the heavy Mg isotopes. For this reason, we believe that the MM method may provide a unique window to the star formation history in DLAs. Second, we also emphasize that, although the Chand et al. (2004) data are consistent with no variation in α , this is only so, because they chose Solar abundances for ^{25,26}Mg. As one can see from Fig. 17b, Model 3 which fits this data still requires a strong IM component in order to produce nearly Solar

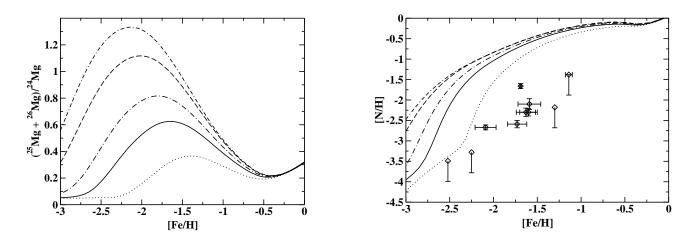


Fig. 13.— Dependence of the magnesium isotopic ratio evolution on dimensionless width of the log-normal distribution, σ . All other parameters were kept constant except σ , which had the values of 0.03 (dotted), 0.07 (solid), 0.1 (dot-dashed), 0.15 (dashed), and 0.2 (dot-dashed).

isotopic abundances of Mg.

7. Summary and Conclusions

We have made a study of possible relations among stellar nucleosynthesis, the galactic chemical evolution of damped Lyman- α systems, and the apparent detections of a time-varying fine structure constant. In particular, we have explored the important effects of high temperature thermonuclear burning in low-metallicity AGB stars. We have shown that ejecta from these stars could have had a dominant effect on the early galactic chemical evolution of the crucial Mg isotopes in DLA systems.

We have explored a variety of models in which the early initial mass function favors the formation of IM stars. Such an enhanced contribution from early IM stars allows for sufficient modification of the Mg isotope ratios to explain the many-multiplet results without a time-varying fine structure constant. Such a modified IMF may to some extent be a simple parametrization of uncertainties in theoretical estimates of ejected yields from AGB stars, but it is motivated by both theoretical and observational constraints.

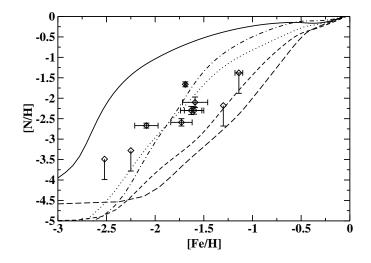


Fig. 14.— Comparison of nitrogen evolution to observations in DLA systems. With Model 1 (solid curve), a marginal excess is produced of [N/H]. The standard IMF corresponding to Model 1 (short dash curve) underproduces N these DLA systems. Models 2 (dot-dash) and 3 (dotted) match the observed [N/H] considerably better than their standard IMF curve (long dash). The data was taken from individual abundance ratios of DLA systems (Centurion et al. 2003; Pettini et al. 2002; D'Odorico et al. 2002; Molaro et al. 2001; and Levshakov 2001).

To compare with the MM method results, we have utilized an approximate treatment that qualitatively relates computed Mg isotopic abundances to the deduced fine structure constant for DLA systems in the redshift range of 0.5 < z < 1.8. Although this is only an approximation to the MM approach, we have shown that it reproduces the basic conclusions of detailed analysis (Murphy et al. 2003a). There is a real need to redo the MM method analysis in the context of evolving isotopic abundances as derived here. Incorporating isotopic variation would help to better quantify the need (or lack thereof) for IM stars and AGB nucleosynthesis in DLA systems. We hope that the present work will stimulate efforts along this line.

In the context or our schematic analysis, we have explored a variety of chemical evolution models with an eye toward unraveling the time-varying alpha mystery while still satisfying the available constraints from observed elemental abundances in DLA systems. We have concentrated on the chemical evolution of N abundances, which are also produced in AGB stars. We also considered C as well as O and Si largely from Type II supernovae, and Fe from SNIa and SNII. We find that the observed high nitrogen abundances in DLA systems indeed

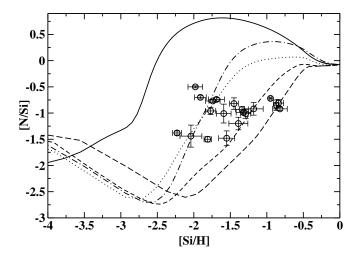


Fig. 15.— Plot of [N/Si] for [Si/H] for models with and without an AGB enhanced IMF. The data is compared to the DLA abundances of Centurion et al. (2003). Model 1 (solid), Model 2 (dot dash), and Model 3 (dotted) are compared to the standard (without an AGB enhanced) IMF models for 1 (short dash) and 2& 3 (long-dash). This data points illustrate two plateaus in the distribution of [N/Si] equal to around -1.5 and -0.9.

confirm the need for enhanced ejecta from low-metallicity AGB stars. Even so, our previous model (Ashenfelter et al. 2004), which attempted to explain the MM results of (Murphy et al 2003a) tends to overproduce nitrogen and is therefore constrained by the observations. In this paper, however, we report on a parameter search which considers both data sets. We find a new optimum model (Model 2 in the present work) which simultaneously fits the observed N/H, C/O, and N/Si trends vs [Fe/H] while still eliminating the need for the time-varying fine structure constant as deduced from the Murphy et al. (2003a) data for systems in the redshift range 0.5 < z < 1.8.

At the same time, we have also constructed a new model (Model 3) that can account for the results of the independent MM method analysis of Chand et al. (2004), which indicate smaller apparent variations in the fine structure constant. Even though these authors claim results that are consistent with no variation in α , this conclusion is based on the assumption that the Mg isotopic ratio is equal to the Solar one. As we have shown, in order to obtain a Solar isotope ratio at low metallicity, we must again rely on the role of IM stars and AGB nucleosynthesis.

One conclusion of the present study is that important tests can be made of the hypoth-

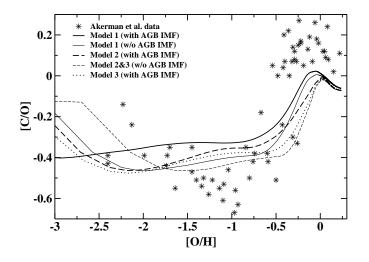


Fig. 16.— Plot of [C/O] for [O/H] for models with and without an AGB enhanced IMF. The data is compared to the stellar abundances (Akerman et al.). Model 1 (solid), Model 2 (long-dash), and Model 3 (dotted) are compared to the standard (without an AGB enhanced) IMF models for 1 (thin solid) and 2& 3 (short-dash).

esis that AGB nucleosynthesis can account for the apparent variation in the fine structure constant. The best measurement (though probably impossible) would be to directly detect Mg isotopic abundances from spectral lines. In our picture, the apparent variations in α should correlate directly with the fraction of heavy Mg isotopes. Conversely, if heavy magnesium abundances are significantly depleted relative to Solar, then the MM method results are actually understating the variation in the fine structure constant. Furthermore, if sufficiently precise data could be obtained to distinguish the ²⁵Mg and ²⁶Mg abundances, then large enhancements of ²⁶Mg observed in some systems could be indicative of Mg production that is specifically attributable to the Mg-Al cycle. If so, large enhancements of ²⁶Mg may also be anti-correlated with Al abundances.

We further suggest that nitrogen (and/or carbon) abundances provide an easier test of the present hypothesis with regards to an enhanced IMF for low-metallicity IM stars. Nitrogen should be measured and correlated with $\delta \alpha / \alpha$ in the same DLA systems to which the MM method is applied. A correlation of [N/H] with the largest variations in α would argue in favor of the present hypothesis. As another test of an enhanced IMF, the highest [Fe/H] or [Si/H] (Si and Fe are very correlated) in DLA systems should exhibit a significant over abundance of [N/ α] if our IMF is correct. One caveat in using Si abundances is its

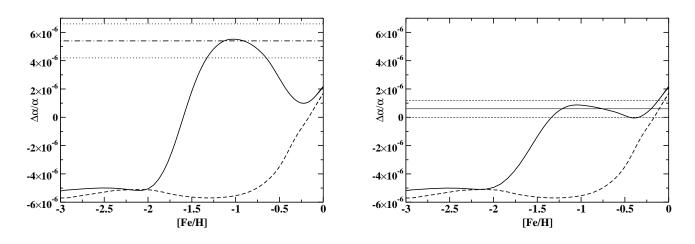


Fig. 17.— As in Fig. 6, the shift in the fine-structure constant due to isotopic abundance variations in Mg corresponding to Model 2 (left), the fit to the Murphy et al. (2003a) result and to Model 3 (right), the fit to Chand et al. (2004).

dependence on the explosion conditions for the Type II supernovae. Future work regarding these tests should examine the consequences of adopting these different explosion criteria and compare with different yield models.

Determining whether or not a metallicity condition exists for Type Ia supernovae is decisively related to an IMF enhanced with intermediate-mass stars. It may very well be that the reduced efficiency of Type Ia supernovae is offset by the enhanced numbers of intermediate mass stars, which may satisfy the previous work of Matteucci & Recchi (2001) and the metallicity conditions of Nomoto et. al (2003). Comparison of abundances of N, C, and Mg with [O/H] may be able to test the viability of IM mass enhanced IMF models independent of Sn Ia rates.

One should interpret the large scatter in the inferred variation in α , as well as the observed variation in element abundances like Mg, in the context of the stochastic nature of the star formation process at low metallicity. Our models simply represent a global average, and the contribution of IM stars may very well vary in individual DLAs.

Clearly, more work needs to be done in constraining the effect of chemical evolution on the interpretations of DLA observations. Nevertheless, we have established that at least some fraction of the deviations in the fine-structure constant deduced from the MM method could be due to chemical evolution effects. Among work that needs to be done, more stellar models of low-metallicity AGB stars over a broader mass and metallicity range are needed to quantify the model predictions, particularly in the extrapolated mass range of 7 < M < 12 M_{\odot} between the AGB and Type II regimes. In particular, it would be very useful to have have a full complement of stellar yields (including C, N and Mg) in the IM range derived from a self-consistent set of stellar models. Out of necessity, we supplemented the Mg yields of Karakas & Lattanzio (2003) with the Padova CNO yield models; however, a self-consistent model would more accurately quantify the correlation of Mg from AGB sources to N.

At the same time, more observations of abundances in DLA systems are needed. Most importantly, the DLAs that are used in the MM-method should have their associated abundances quantified in order to see if there are correlations between the apparent variations in α and various abundances. Additionally, more atomic physics work needs to be done to more accurately quantify the possible isotopic shifts in the absorption lines (particularly for the high-z data).

The MM method has presented a very important question as to whether the fine structure constant varies with time. It is hoped that the present study will stimulate further efforts along all of the above lines with a goal of clarifying this important physical question. If the fine structure constant does vary in time or space, it provides an important window into the physics beyond the standard model. As such, the chemical evolution effects described herein should be carefully quantified to reduce the systematic uncertainties in the deduced result. Even if our chemical-evolution interpretation of the MM results prove to be verified, the MM method will have provided valuable insight into the mysteries of early cosmic star formation and galaxy evolution.

We thank V. Flambaum for helpful conversations. The work of K.A.O. was partially supported by DOE grant DE–FG02–94ER–40823. Work at the University of Notre Dame was supported by the U.S. Department of Energy under Nuclear Theory Grant DE-FG02-95-ER40934. One of the authors (T.A.) also wishes to acknowledge partial support from NSF grant PHY02-16783 through the Joint Institute for Nuclear Astrophysics physics (JINA).

REFERENCES

- Abia, C., Dominguez, I. Straniero, O, Limongi, M., Chieffi, A., & Isern, J. 2001, ApJ, 557, 126
- Adams, F. & Laughlin, G. 1996, ApJ, 468, 586
- Akerman, C. J., Nissen, P. E., Pettini, M. & Asplund, M. 2004, A&A, 414, 931A

- Anchordoqui, L. & Goldberg, H. 2003, Phys. Rev., D68, 083513
- Argast, D., Samland, M., Thielemann, F. K., & Gerhard, O. E., 2002, A&A, 388, 842
- Aoki, W. et al. 2001, ApJ, 561, 346.
- Ashenfelter, T. P., Mathews, G. J., & Olive, K. A. 2004, Phys. Rev. Lett., 92, 041102
- Bahcall, J. N., & Salpeter, E. E. 1965, ApJ, 142, 1677
- Bahcall, J. N., Steinhardt, & C. L., Schlegel, D. 2004, ApJ, 600, 520B
- Beckenstein, J.D. 1982, Phys. Rev., D25. 1527
- Berengut, J. C., Dzuba, V. A., & Flambaum, V. V. 2003a, Phys. Rev., A68, 022502
- Berengut, J. C., Dzuba, V. A., Flambaum, V. V., & Kozlov, M. G. 2003b, arXiv:physics/0312137
- Bergstrom, L., Iguri, S., & Rubinstein, H. 1999, Phys. Rev., D60, 045005
- Boothroyd, A. I., Sackmann, I.-J., & Wasserburg, G. J. 1995, ApJL, 442, L21
- Briley, M. M., Harbeck, D., Smith, G., Grebel, & E. K. 2003, arXiv:astro-ph/0312316
- Bryne, M. & Kolda, C. 2004, hep-ph/0402075
- Calmet, X. & Fritzsch, H. 2002, Phys Lett, B540, 173
- Campbell, B. A., & Olive, K. A. 1995, Phys. Rev. Lett. B, 345 429
- Cayrel R., et al. 2004, A&A, 416, 1117
- Cen, R., Ostriker, J. P., Prochaska, J. X., & Wolfe, A. M., 2003, ApJ, 598, 741
- Centurion, S. A., Molaro, P., Vladilo, G., Peroux, C., Levshakov, V., & D'Odorico, V. 2003, A&A 403, 55
- Chand, H., Srianand, R., Petitjean, P., & Aracil, B. 2004, arXiv:astro-ph/0401094
- Copeland, E.J., Nunes, N.J., & Pospelov, M. 2004, Phys. Rev., D69, 023501
- Damour, T. & Dyson, F. 1996, Nucl. Phys., B480, 37
- Damour, T., Piazza, F. & Veneziano, G. 2002, Phys. Rev. Lett., 89, 081601
- Denissenkov, P. A., Da Costa, G. S., Norris, J. E., & Weiss, A. 1998, A&A 333, 926D

- Denissenkov, P. A., & Herwig, F. 2003 ApJ, 590, L99
- Dent, T. & Fairbairn, M. 2003, Nucl. Phys., B653, 256D
- D'Odorico, V., & Molaro, P. 2004, A&A, 415, 879
- Fenner, Y., Gibson, B. K., Lee, H. C., Karakas, A. I., Lattanzio, J.C., Chieffi, A., Limongi, M., & Yong, D. 2003, PASA, 20, 4, 340
- Fenner, Y. Prochaska, J. X., & Gibson, B. 2004 arXiv:astro-ph/0401413
- Fields, B. D., Mathews, G. J. & Schramm, D. N. 1997, ApJ, 483, 625
- Fields, B. D., Olive, K. A., Silk, J., Casse, M., & Vangioni-Flam, E. 2001 ApJ, 563, 653
- Fiorenzano, A.F., Vladilo, G. & Bonifacio, P. 2003, astro-ph/0312270
- Fischer, M., et al. 2003, physics/0311128
- Flynn, C., Holopainen, J. & Holmberg, J. 2003, MNRAS, 339, 817
- Forestini, M., Charbonnel, C. 1996 A&A Supp., 129, 241
- Fujii, Y., et al. 2000, Nucl. Phys., B573, 377
- Fujii, Y. & Iwamoto, A. 2004, Phys. Rev. Lett., 91, 261101
- Garci-Berro, E., Torres, S., Isern, J. & Burkert, A. 2004, A&A, 418, 53
- Gay, P., & Lambert, D. L. 2000, ApJ, 533, 260
- Gibson, B. & Mould, 1997, ApJ, 482, 98
- Grevesse, N., & Sauval, A. J. 1998, Space Sci. Rev., 85, 161
- Harbeck, D., Smith, G. H., & Grebel, E. K., AJ, 125, 197
- Hernandez, X., & Ferrara, A. 2001, MNRAS, 324, 484
- Ichikawa, K., & Kawasaki M. 2002, Phys. Rev. D, 65, 123511
- Ishimaru, Y. & Wanajo, S. 1999, ApJL, 511, L33
- Karakas, A. I., & Lattanzio, J. C. 2003, PASA, 20, 279
- Kobayashi, C., Tsujimoto, T., & Nomoto, K. 2000, ApJ, 539, 26

- Kolb, E. W., Perry, M. J., & Walker, T. P. 1986, Rhys. Rev. D33, 869
- Langacker, P., Segre, G., & Strassler, M. J. 2002, Phys. Lett. B528, 121
- Lee, D.S., Lee, W., & Ng, K.W. 2003, astro-ph/0309316
- Lee, H.-c., et al. 2004, astro-ph/0401282
- Levshakov, S. A., Dessauges-Zavadsky, M., D'Odorico, S. D., & Molaro, P. 2002, ApJ, 565,696
- Levshakov, S. A. 2003, arXiv:astro-ph/0309817
- Malaney, R. A. & Mathews, G. J. 1993, Phys. Rep., 229, 145
- Marion, H., et al. 2003, Phys. Rev. Lett., 90, 150801
- Marigo, P. 2001, A&A, 370, 194
- Matteucci, F. & Recchi, S., ApJ, 558, 351
- Meynet, G. & Maeder, A. 2002, A & A, 381, 25
- Molaro, P., Levshakov, S. A., D'Odorico, S, Bonifacio, P., & Centurion, M. 2001, Apj, 549, 90
- Murphy, M. T., et al. 2001a, MNRAS, 327, 1208
- Murphy, M. T., Webb, J. K., Flambaum, V. V., Churchill, C. W., & Prochaska, J. X. 2001b, MNRAS, 327, 1223
- Murphy, M. T., Webb, J. K., Flambaum, V. V., Prochaska, J. X., & Wolfe, A.M. 2001c, MNRAS 327, 1237
- Murphy, M. T., Webb, J. K., & Flambaum, V. V. 2003a, MNRAS, 345, 609M
- Murphy, M. T., Webb, J. K., Flambaum, V. V., & Curran, S.J. 2003b, Astrophys. Sp. Sci., 283, 577
- Nollett, K.M. & Lopez, R.E. 2002, PRD, 66, 063507
- Nomoto, K, Uenishi, T., Kobayashi, C., Umeda, H., Ohkubo, T., Hachisu, I., & Kato, M., 2003 in From Twilight to Highlight: The Physics of Supernovae, ESO/Springer Serier, ESO Astrophysics Symposia, arXiv:astro-ph/0308138

- Norris, J. E., Beers, T. C., & Ryan, S. G. 2000, ApJ, 540, 456
- Olive K. A. & Pospelov, M. 2002, Phys. Rev., D65, 085044
- Olive K. A., Pospelov, M., Qian, Y. Z., Coc, A., Casse, M., & Vangioni-Flam, E. 2002 Phys. Rev. D., 66, 045022
- Olive K. A., Pospelov, M., Qian, Y. Z., Coc, A., Casse, M., & Vangioni-Flam, E. 2004 Phys. Rev. D., 69, 027701
- Pagel, B. E. J. 1997, in Nucleosynthesis and Chemical Evolution of Galaxies, (Cambridge University Press: Cambridge, UK).
- Pettini, M., Ellison, S. L., Bergeron, J., & Petitjean, P. 2002, A&A, 391, 21
- Padoan, P. & Nordlund, A. 2002, ApJ, 576, 870
- Pettini, M. 1999, in *Chemical Evolution from Zero to High Redshift*, Proceeding of the ESO Workshop held at Garching, Germany, 14-16 October, 1998, Berlin: Springer-Verlag, 233 arXiv:astro-ph/9902173
- Pettini, M., Ellison, S. L., Bergeron, J., & Petitjean, P. 2002, A&A, 391, 21
- Portinari, L., Chiosi, C., & Bressan, A. 1998, A&A, 334, 505
- Potekhin, A. Y., & Varshalovich, D. A. 1994, A&AS, 104, 89
- Prochaska, J. X., & Wolfe, A. M. 2000, ApJ, 533, L5
- Prochaska, J. X., & Wolfe, A. M. 2002, ApJ, 566, 68
- Quast, R., Reimers, D., & Levshakov, S. A. 2003, arXiv:astro-ph/0311280
- Rocha, G., Trotta, R., Martins, C.J.A.P., Melchiorri, A.A., Avelino, P.P., Viana, P.T.P. 2003, New Astron. Rev., 47, 863
- Rosman, K. J. R., & Taylor, P. D. P. 1998, J. Phys. Chem. Ref. Data., 27, 1275
- Rossi, S., Beers, T.C. & Sneden, C. 1999, In *The Third Stromlo Symposium: The Galactic Halo*, eds. Gibson, B.K., Axelrod, T.S. & Putman, M.E., ASP Conference Series Vol. 165, p. 264
- Ryu, D.-S., Olive, K.A. & Silk, J. 1990, ApJ, 353, 81
- Sandvik, H.B., Barrow, J.D., & Magueijo, J. 2002, Phys. Rev. Lett. 2002, 88, 1302

- Scherrer, R.J. & Spergel, D.N. 1993, Phys. Rev., D47, 4774
- Shetrone, M. D. 1996, Astron. J. 112, 2639
- Shlyakhter, A. I. 1976, Nature, 264, 340
- Siess, L., Livio, M., & Lattanzio, J. C. 2002, ApJ, 570, 329
- Sivarani, T., Bonifacio, P., & Molaro, P. 2003 MSAIS, 3, 105
- Sivarani, T., et al. 2004, A&A, 413, 1073
- Srianand, R., Chand, H., Petitjean, P., & Aracil, B. 2004, arXiv:astro-ph/0402177
- Susa, H., Uehara, H., & Nishi, R. 1996, Progress of Theoretical Physics, 96, 1073
- Thielemann, F. K., Nomoto, K., & Yokoi, K. 1986, A&A, 158, 16
- Timmes, F. X., Woosley, S. E., & Weaver, T. A. 1995, ApJ Supp., 101, 181
- Uehara, H., Susa, H., Nishi, R., Masako, Y., & Nakamura, T. 1996, ApJLett., 473, 95
- Uzan, J. P. 2003, Rev. Mod. Phys, 75, 403
- Varshalovich, D. A., & Potekhin, A. Y. 1994, Astron. Lett., 20, 771
- Webb, J. K., Flambaum V. V., Churchill C. W., Drinkwater, M. J., & Barrow, J. D. 1999, Phys. Rev. Lett., 82, 884
- Wetterich, C. 2002, JCAP, 0310, 002
- Woosley, S. E., & Weaver, T. A. 1995, ApJ Supp. 101, 181 (WW95)
- Yong, D., Grundahl, F., Lambert, D. L., Nissen, P. E., & Shetrone, M. 2003, A&A, 402, 985
- Yoshii, Y., & Saio, H. 1985, ApJ, 295, 521

This preprint was prepared with the AAS IATEX macros v5.2.