

Superhumps and Repetitive Rebrightenings of the WZ Sge-Type Dwarf Nova, EG Cancr

Taichi KATO

Department of Astronomy, Kyoto University, Sakyo-ku, Kyoto 606-8502
tkato@kusastro.kyoto-u.ac.jp

Daisaku NOGAMI

Hida Observatory, Kyoto University, Kamitakara, Gifu 506-1314
nogami@kwasan.kyoto-u.ac.jp

Katsura MATSUMOTO

Astronomical Institute, Osaka Kyoiku University, Asahigaoka, Kashiwara, Osaka 582-8582
katsura@cc.osaka-kyoiku.ac.jp

and

Hajime BABA

*Center for Planning and Information Systems, The Institute of Space and Astronautical Science (ISAS),
Sagamihara, Kanagawa 229-8510*
baba@plain.isas.ac.jp

(Received ; accepted)

Abstract

We report on time-resolved photometric observations of the WZ Sge-type dwarf nova, EG Cnc (Huruhata’s variable), during its superoutburst in 1996–1997. EG Cnc, after the main superoutburst accompanied with development of superhumps typical of a WZ Sge-type dwarf nova, exhibited a series of six major rebrightenings. During these rebrightenings and the following long fading tail, EG Cnc persistently showed superhumps having a period equal to the superhump period observed during the main superoutburst. The persistent superhumps had a constant superhump flux with respect to the rebrightening phase. These findings suggest the superhumps observed during the rebrightening stage and the fading tail are a “remnant” of usual superhumps, and are not newly triggered by rebrightenings. By comparison with the 1977 outburst of this object and outbursts of other WZ Sge-type dwarf novae, we propose an activity sequence of WZ Sge-type superoutbursts, in which the current outburst of EG Cnc is placed between a single-rebrightening event and distinct outbursts separated by a dip. The post-superoutburst behavior of WZ Sge-type dwarf novae can be understood in the presence of considerable amount of remnant matter behind the cooling front in the outer accretion disk, even after the main superoutburst. We consider the premature quenching of the hot state due to the weak tidal effect under the extreme mass ratio of the WZ Sge-type binary is responsible for the origin of the remnant mass.

Key words: accretion, accretion disks — stars: novae, cataclysmic variables — stars: dwarf novae — stars: individual (EG Cancr)

1. Introduction

WZ Sge-type dwarf novae are an unusual subtype of SU UMa-type dwarf novae (Bailey 1979; Downes, Margon 1981; Patterson et al. 1981; O’Donoghue et al. 1991; Kato et al. 2001b). WZ Sge-type dwarf have properties common to SU UMa-type dwarf novae (Vogt 1980; Warner 1985; Warner 1995) in that they show superoutbursts and superhumps. The most unusual properties of WZ Sge-type dwarf novae are characterized by the extremely low frequency of outbursts (usually once in years to decades), the extremely large outburst amplitude (exceeding 6 mag) and long (in some cases reaching ~ 100 d before the quiescence is reached) duration, and the lack or extreme deficiency of normal (short) outbursts, which, in ordinary SU UMa-type dwarf novae, occur more frequently than superoutbursts (cf. Warner 1995).

The origin of such unique characters has been long sought, both from the observational and theoretical sides. Two basic ideas have been historically proposed, just like a descendant from historical discussions on the mechanism of dwarf nova outbursts. One is the mass-transfer instability model, which assumes the outer atmosphere of the extreme low-mass secondary in WZ Sge-type dwarf novae become unstable to the irradiation from the outbursting accretion disk, thus giving rise to an enhanced mass-transfer from the secondary, which leads to a long-lasting superoutburst (the best historical example of this application being Patterson et al. 1981).

The other is an application of the disk-instability model, which, with an assumption of very low quiescent viscosity of the accretion disk, can produce the main characteristics of WZ Sge-type dwarf novae, namely the long outburst intervals and the absence of normal outbursts (Smak 1993;

Osaki 1995b). The required quiescent viscosity (α_C) to reproduce such long outburst intervals has been shown to be extremely small ($\alpha_C < 0.00005$: Smak 1993; $\alpha_C < 0.003$: Osaki 1995b). These values of the required quiescent viscosity has usually been considered too small for a disk with a developed magneto-rotational instability Balbus, Hawley (1991), although this problem is recently becoming more positively resolved by considering a suppression of this instability in a cold disk with a low electric conductivity Gammie, Menou (1998).

The apparent difficulty with the low quiescent viscosity has historically invoked modifications of the disk-instability model exemplified by the truncated inner disk Lasota et al. (1995). This model supposed a cold steady state-solution during quiescence, and a slight variation in mass-transfer rate was supposed to be the cause of infrequent outbursts. Warner et al. 1996 proposed another possibility of the magnetically truncated disk. Although these truncated disks were successful in reproducing one of the characteristics of WZ Sge-type dwarf novae (the long recurrence time), these models with a high α_C (~ 0.01) have been shown by Osaki 1998 to meet difficulties in reproducing long-lasting superoutbursts. Although there have been attempts (e.g. Buat-Ménard, Hameury 2002) to reproduce long outbursts by considering an enhanced mass-transfer during superoutbursts, the resultant light curve is very different from observation. Furthermore, the supposed observational evidence for an enhanced mass-transfer is excluded by later careful analysis (Osaki, Meyer 2003).

In addition to these outburst properties, WZ Sge-type dwarf novae are shown to have other properties common to all members, but are absent in ordinary SU UMa-type dwarf novae. One is the presence of *early superhumps*¹ during the earliest stage of superoutbursts of WZ Sge-type dwarf novae (cf. Kato 2002). The early superhumps have a stable period almost identical with the orbital period [during the best observed 2001 superoutburst of WZ Sge, the period of the early superhumps was reported to be very slightly shorter than the orbital period (Ishioka et al. 2002)].

This feature was historically first detected and described in WZ Sge itself (Bohusz, Udalski 1979; Patterson et al. 1981), although the origin of this variation was not properly discussed or identified at this time. The common existence of early superhumps among WZ Sge-type dwarf novae has been progressively confirmed: AL Com (Kato et al. 1996; Howell et al. 1996; Patterson et al. 1996; Nogami et al. 1997a; Ishioka et al. 2002), HV Vir (Kato et al. 2001b; Ishioka et al. 2003), RZ Leo (Ishioka et al. 2001), and the main focus of this paper, EG Cnc (Matsumoto, Schmeer 1996; Matsumoto et al. 1998b). The other is occasional “dips” (transient fading episodes lasting for one to several days) during the later stage of superoutburst, which was first clearly described in the 1978 outburst of WZ Sge (e.g. Ortolani et al. 1980),²

and was repeated in the 1995 outburst of AL Com (Kato et al. 1996; Howell et al. 1996; Patterson et al. 1996; Nogami et al. 1997a). Nogami et al. (1997a) reported that the stage after the dip phenomenon shares the characteristics common to superoutbursts of ordinary SU UMa-type dwarf novae: the presence of a likely precursor and the subsequent growth of usual superhumps. From these findings, the 1977-1978 outburst of WZ Sge and the 1995 outburst of AL Com were interpreted as “double superoutbursts” (Nogami et al. 1997a).³

An argument naturally rises why such a sequence of superoutburst can be only realized in WZ Sge-type dwarf novae. A naive explanation may be a consequence of enhanced-mass transfer, but is rather difficult to reconcile considering the low proper angular momentum of the “fresh” transferred matter, accumulation of which will more easily produce normal outbursts than a second superoutburst. Osaki (1995b), Howell et al. (1996), and Kuulkers et al. (1996) instead suggested a possibility of the cooling and heating waves originating before the termination of the entire superoutburst. Nogami et al. 1997a presented observational evidence in AL Com that the second superoutburst was triggered by a short outburst, which, from the absence of superhumps, was attributed to a normal outburst as seen in ordinary SU UMa-type dwarf novae. Independent observations during the second (super)outburst are critically needed to confirm the universality of the claimed observational features, and to explain the unique outburst pattern of WZ Sge-type dwarf novae.

On 1996 November 30, an alert (vsnet-alert 599) through the VSNET alert system (Kato et al. 2003d) notifying a bright outburst of the suspected WZ Sge-type star,⁴ EG Cnc (Schmeer et al. 1996) announced the opening of a new story.

EG Cnc was originally discovered by Huruata (1983) from his photographic archive on the occasion of an outburst in 1977. Subsequent searches for other photographic materials between 1977 and 1983, and searches for further outbursts by Huruata himself and a number of amateur astronomers have yielded a null result until 1995. McNaught (1986) correctly identified the quiescent counterpart on Palomar Sky Survey prints, and suggested from its marked blue color and the apparent low frequency of outbursts that this object is similar to the dwarf nova WZ Sge.

Upon the alert by Schmeer, we started time-resolved

dency of the existence of “dips” in outbursts for stars with infrequent outbursts. This discussion, however, has been considered rather ambiguous mainly from the imaginary interpolation of the data, and from the general lack of knowledge of that time regarding individual dwarf-nova subtypes.

³ The dwarf nova V2176 Cyg, discovered by Hu et al. (1997), probably showed the same course of double superoutbursts (Vanmunster, Sarneczky 1997; Novák et al. 2001). See also T. Kato, vsnet-alert 1195 (1997), (<http://www.kusastro.kyoto-u.ac.jp/vsnet/Mail/alert1000/msg00195.html>).

⁴ (<http://www.kusastro.kyoto-u.ac.jp/vsnet/Mail/vsnet-alert/msg00599.html>) and (<http://www.kusastro.kyoto-u.ac.jp/vsnet/DNe/egcnc.html>).

¹ This feature is also referred to as *orbital superhumps* (Kato et al. 1996) or *outburst orbital hump* (Patterson et al. 1998).

² Richter (1992) was the first to discuss on the systematic ten-

CCD photometry using telescopes at Osaka Kyoiku University (OKU) and Ouda Station (Ohtani et al. 1992), Kyoto University. The initial results proving the existence of early superhumps ($P = 0.05877$ d) and the subsequent development of usual superhumps ($P = 0.06038$ d) were already discussed in our earlier paper (Matsumoto et al. 1998b). We discuss mainly on its peculiar late-stage phenomenon, particularly focusing on repetitive rebrightenings.

2. The Course of the 1996–1997 Outburst

2.1. Observations

The methods of observation and reduction were the same as in Matsumoto et al. (1998b). The observations at Osaka Kyoiku University were carried out using the 50-cm telescope at the Cassegrain focus (focal length = 6.0m) equipped with an Astromed EEV 88200 CCD camera (1152×790 pixels) and a V -band filter. The observations at Ouda Station were carried out using the 60-cm telescope at the Cassegrain focus (focal length = 4.8m) equipped with a Thomson TH 7882 CCD camera (576×384 pixels). We used an interference filter designed to reproduce the Johnson V band. The 2×2 on-chip binning mode was used. The frames obtained at Osaka Kyoiku University were reduced using the IRAF.⁵ The frames obtained at Ouda Station were reduced with a microcomputer-based automatic aperture and PSF photometry packages developed by one of the authors (TK). We used GSC 1948.1452 ($V = 12.82$) as the local comparison star, whose constancy during the observation was confirmed to 0.01 mag using the check star GSC 1948.1193 ($V = 13.86$). Heliocentric correction were applied before the following analysis. Table 1 lists the log of CCD photometry.

2.2. Course of the 1996–1997 Outburst

Figure 1 represents the overall course of the outburst from CCD and visual observations reported to the VSNET, including the available V -band CCD observations, averaged to one to a few points per night. The object was first detected in outburst on 1996 November 30.917 UT at $m_{\text{vis}} \sim 12$ (Schmeer et al. 1996). The last available negative observation was done on November 22.685 UT, giving an upper limit of 13.3 (T. Watanabe, private communication). The early rise was unfortunately not observed due to the interference by the Moon. The outburst thus started some time between November 22 and 30. The existence of early superhumps (Matsumoto et al. 1998b), which are known to rapidly decay within several days of the maximum light of a WZ Sge-type superoutburst, and the recorded maximum brightness ($m_{\text{vis}} = 11.8$) close to that of the 1977 outburst, suggest that the detection by Schmeer was made within a few days of the start of the outburst.

The main superoutburst lasted until December 15 (HJD 2450433), followed by a precipitous decline. The object

Table 2. List of rebrightenings.

Date of maximum*	Magnitude [†]	T (d) [‡]
50439	13.3	...
50446	13.4	7
50453	13.3	7
50458	13.2	5
50465	13.3	7
50475	13.2	10

*JD–2400000.

[†]Maximum visual magnitude.

[‡]Time since the preceding rebrightening.

then faded close to or below $V = 16$. On December 20 (HJD 2450438), the first hint of rebrightening was recorded in the Ouda data. On the next night, the object reached the peak brightness of $V = 13.29$, and soon started fading rapidly. This rebrightening was first considered to be of the rather common phenomenon among short orbital-period SU UMa-type dwarf novae (e.g. V1028 Cyg: Baba et al. 2000, see also Kato et al. 1998), not necessarily confined to WZ Sge-type dwarf novae. The unique property of EG Cnc, however, emerged after this.

The star remained about 3 mag brighter than its quiescence, and again showed a rebrightening 7 days after its first one. Similar rebrightenings repetitively occurred six times in total (counting those exceeding $V = 14$ at maximum), separated by five to eleven days. Table 2 summarizes the observed post-superoutburst rebrightenings. Although there was a suggestion of two rebrightenings after the 1994 superoutburst of another WZ Sge-type candidate, UZ Boo (Kuulkers et al. 1996),⁶ such a large number of repetitive brightenings had been never observed in any dwarf novae until this outburst of EG Cnc.

After its sixth rebrightening on 1997 January 26, EG Cnc then entered a stage of slow, steady decline, keeping the rate of slow fading between rebrightenings. This stage lasted at least until our last observation on 1997 April 25 (146 d after Schmeer’s detection of the outburst), when EG Cnc had a magnitude of $V = 18.6$, which was still 0.6 mag above the quiescence (cf. Matsumoto et al. 1998b). EG Cnc thus reproduced the long-fading tail of WZ Sge observed in 1978 (cf. Ortolani et al. 1980) and AL Com in 1995 (Nogami et al. 1997a), accompanied by numerous short rebrightenings instead of a superoutburst-looking second outburst in WZ Sge and AL Com. Figure 2 shows the comparison of outburst light curves of three best-observed WZ Sge-type dwarf novae in the recent years.

⁶ Our own examination of the available data, together with those presented in Kuulkers et al. (1996), led to a less conclusive result regarding the separate occurrence of rebrightenings in UZ Boo. The firm conclusion has been hindered by the insufficient detection threshold, and by the unfavorable visibility condition just before the solar conjunction.

⁵ IRAF is distributed by the National Optical Astronomy Observatories, U.S.A.

Table 1. Journal of CCD photometry.

	Date	Start–End (UT)	N	Exp(s)	Mean V mag	Obs*		
1996	December	2.625 – 2.791	195	30-90	12.38	OKU		
		3.625 – 3.708	66	60-80	12.51	OKU		
		7.679 – 7.811	208	45	12.42	Ouda		
		8.715 – 8.870	176	60	12.48	Ouda		
		9.629 – 9.755	195	45	12.54	Ouda		
		11.635 – 11.870	345	45	12.76	Ouda		
		13.746 – 13.877	166	60	13.18	Ouda		
		14.683 – 14.882	322	45	14.32	Ouda		
		20.666 – 20.860	112	120	16.13	Ouda		
		21.550 – 21.871	478	45-60	13.29	Ouda		
		22.770 – 22.824	49	80-90	14.10	Ouda		
		23.555 – 23.856	264	90	15.39	Ouda		
		24.555 – 24.870	277	90	15.92	Ouda		
		25.586 – 25.697	102	60	15.59	Ouda		
		26.700 – 26.883	140	45-60	16.23	Ouda		
		27.619 – 27.883	322	60	16.22	Ouda		
		30.600 – 30.871	320	45-90	15.84	Ouda		
		31.519 – 31.745	195	90	16.30	Ouda		
		1997	January	2.543 – 2.753	144	90	16.25	Ouda
				3.862 – 3.863	2	120	16.35	Ouda
4.473 – 4.888	721			40-50	13.37	Ouda		
6.616 – 6.730	72			90	15.98	Ouda		
10.725 – 10.795	82			60	13.92	Ouda		
11.640 – 11.804	97			90	15.29	Ouda		
12.614 – 12.755	78			90	16.32	Ouda		
13.605 – 13.751	122			90	16.23	Ouda		
15.647 – 15.811	137			90	16.27	Ouda		
19.756 – 19.745	75			90	16.35	Ouda		
20.501 – 20.843	284			90	16.22	Ouda		
February	1.664 – 1.669		5	90	17.17	Ouda		
	3.433 – 3.439		5	120	17.38	Ouda		
	5.443 – 5.454		6	180	17.29	Ouda		
	27.512 – 27.697		87	90-120	17.82	Ouda		
	28.490 – 28.617		61	150	17.78	Ouda		
March	1.619 – 1.727		57	150	17.83	Ouda		
	3.589 – 3.726		63	150	17.95	Ouda		
	4.634 – 4.727		49	150	17.94	Ouda		
	5.522 – 5.680		82	150	18.02	Ouda		
	7.631 – 7.639		4	150	17.92	Ouda		
	8.493 – 8.675		96	150	18.01	Ouda		
	11.486 – 11.616		58	180	18.09	Ouda		
	28.431 – 28.516		39	150	17.94	Ouda		
	30.503 – 30.600		50	150	18.25	Ouda		
	31.469 – 31.604		61	180	18.26	Ouda		
April	1.435 – 1.602		58	240	18.15	Ouda		
	13.455 – 13.463		5	150	17.97	Ouda		
	14.467 – 14.472		4	150	17.73	Ouda		
	24.442 – 24.450		5	170	18.45	Ouda		
	25.459 – 25.463		3	150	18.55	Ouda		

*OKU: Osaka Kyoiku University, Ouda: Ouda Station (Kyoto University).

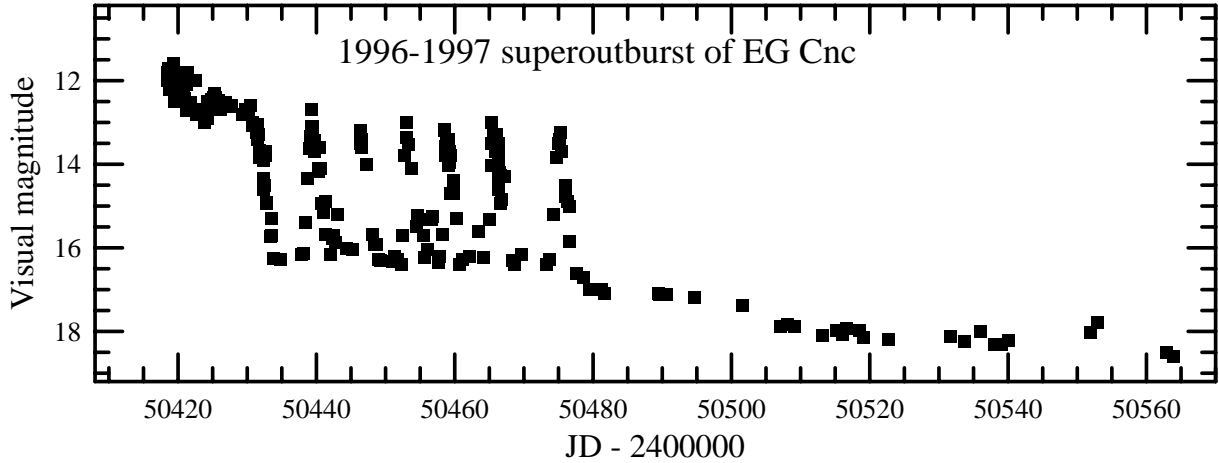


Fig. 1. Light curve of the 1996–1997 outburst of EG Cnc. Data are from visual and CCD observations reported to the VSNET, and V measurements from this study and from Patterson et al. (1998). The same symbols for different observers were chosen to best illustrate the complex light curve. The overall course of the outburst is characterized by the initial main outburst and six short outbursts (rebrightenings).

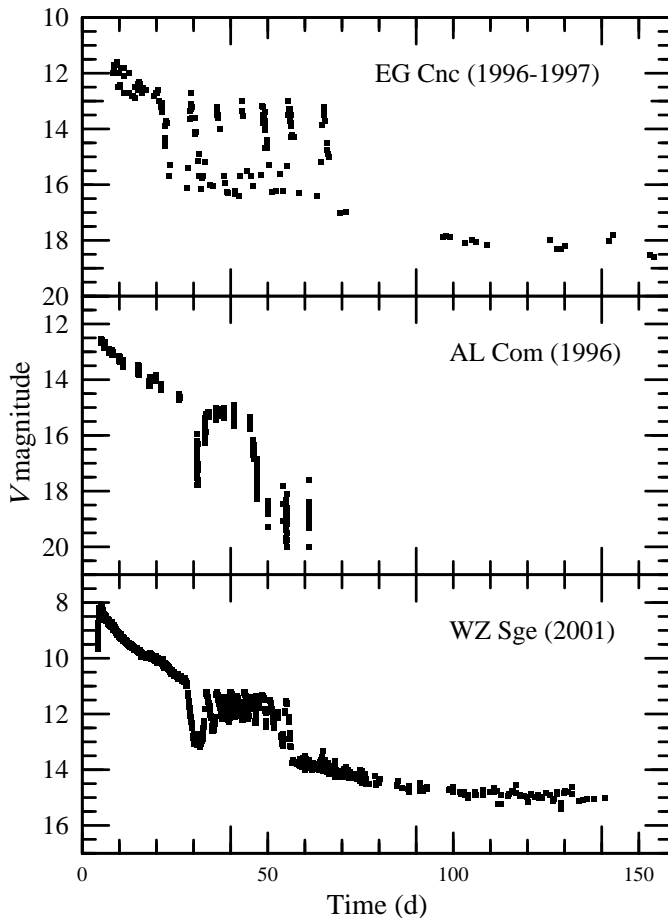


Fig. 2. Comparison of outburst light curves of three best observed WZ Sge-type dwarf novae in the recent years. The data of AL Com and WZ Sge are taken from Nogami et al. (1997a) and R. Ishioka et al. in preparation, respectively.

3. Superhumps and rebrightenings

3.1. Superhumps

As already described in Matsumoto et al. (1998b), doubly humped early superhumps were observed during the earliest two nights of our observations. Since the raw light curve was not presented in Matsumoto et al. (1998b), we present the light curve in figure 3. Then “textbook” superhumps (often referred to as *common superhumps* or *ordinary superhump* when discussing on WZ Sge-type stars) emerged (e.g. figure 4).

Figures 5 and 6 show the comparison of the profiles of these two kinds of superhumps between the recent three well-observed WZ Sge-type dwarf novae (the data of AL Com from Kato et al. 1996, HV Vir from Kato et al. 2001b). The periods (0.05877 d and 0.06038 d) used in folding the data of EG Cnc are our revised estimates, using the PDM (Phase Dispersion Minimization: Stellingwerf 1978) technique to the datasets for 1996 December 2–3 (the stage showing early superhumps) and 1996 December 7–13 (common superhumps), after subtracting the trend of linear decline in each dataset. The new best periods were determined using a minimum determination algorithm developed by one of the authors (TK). The $1-\sigma$ errors for these periods were determined to be 0.00017 and 0.00001 d, respectively, using Fernie’s application to Lafler-Kinman class of statistics (Fernie 1989). Statistical F-tests yielded significance levels of the signals 87% ($N = 261$) and $>99.9\%$ ($N = 805$), respectively. As is evident from these figures, all of these three WZ Sge-type dwarf novae showed doubly peaked early superhumps, sometimes with a rather complex structure (cf. Kato 2002).

The smallness of the amplitude in EG Cnc probably suggests that this early modulation had already started to decay at the time of observations, or that this system has a low orbital inclination (cf. Osaki, Meyer 2002). The existence of these early superhumps, whose periods are

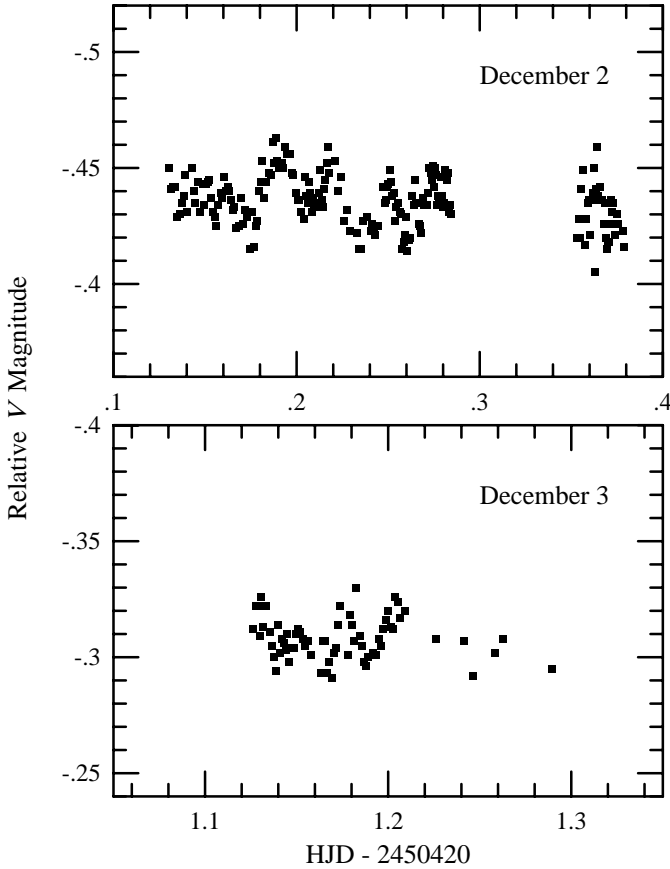


Fig. 3. Enlargement of the light curve of EG Cnc showing early superhumps.

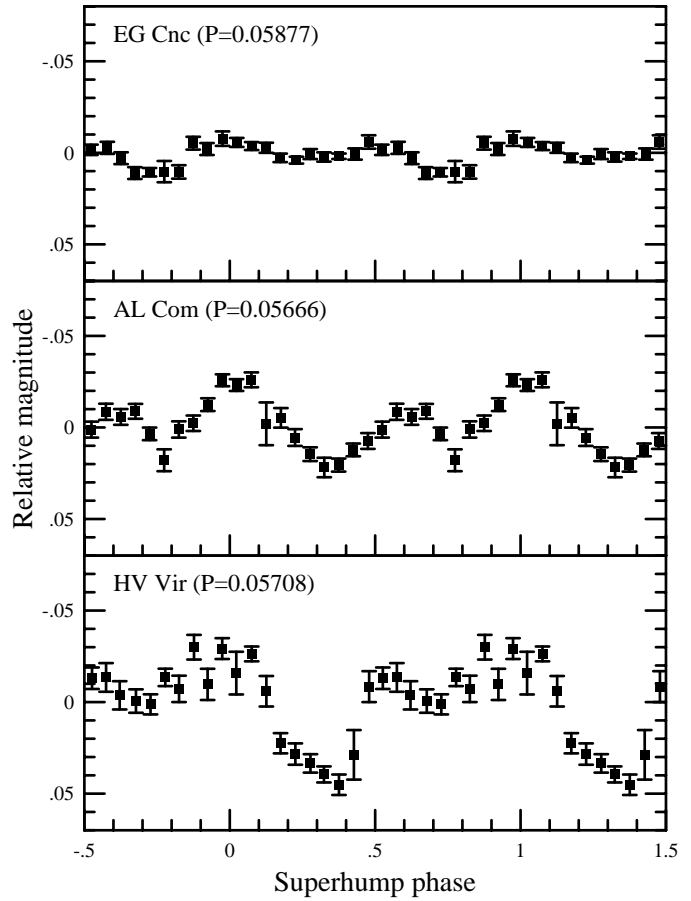


Fig. 5. Comparison of the profiles of early superhumps of the recent three well-observed WZ Sge-type dwarf novae. Each error bar represents the 1σ error of each phase bin. All of the them showed doubly humped superhumps during the earliest stage of superoutburst.

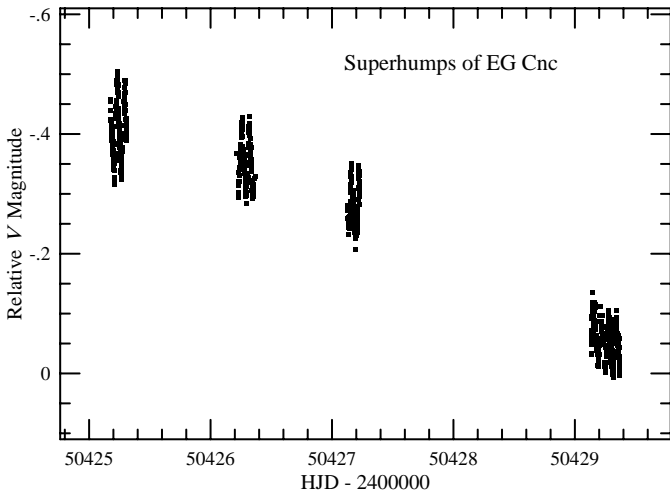


Fig. 4. Enlargement of the light curve of EG Cnc showing common superhumps.

considered to be very close to the orbital periods (WZ Sge: Bohusz, Udalski 1979; Patterson et al. 1981; Ishioka et al. 2002; Patterson et al. 2002), AL Com: Patterson et al. 1996), is now regarded as an independent criterion for discriminating WZ Sge-type dwarf novae (Kato 2002). The common superhumps appearing later are very similar between different objects, and have almost identical profiles to those of ordinary SU UMa-type dwarf novae (cf. Vogt 1980; Warner 1985).

3.2. Superhumps during the Rebrightening Stage and the Fading Tail

We then analyzed short-term variation during the post-superoutburst rebrightening stage. We first divided the observations during these stages into the following three representative stages: (1) *between rebrightenings* (faint state between repetitive rebrightenings; data for 1996 December 26-31 and 1997 January 2 were used), (2) *rebrightening maximum* (around peak brightness of rebrightenings; the 1997 January 4 data were used; note that the unique period identification is improbable because of the short duration of the data segment), and (3) *fading*

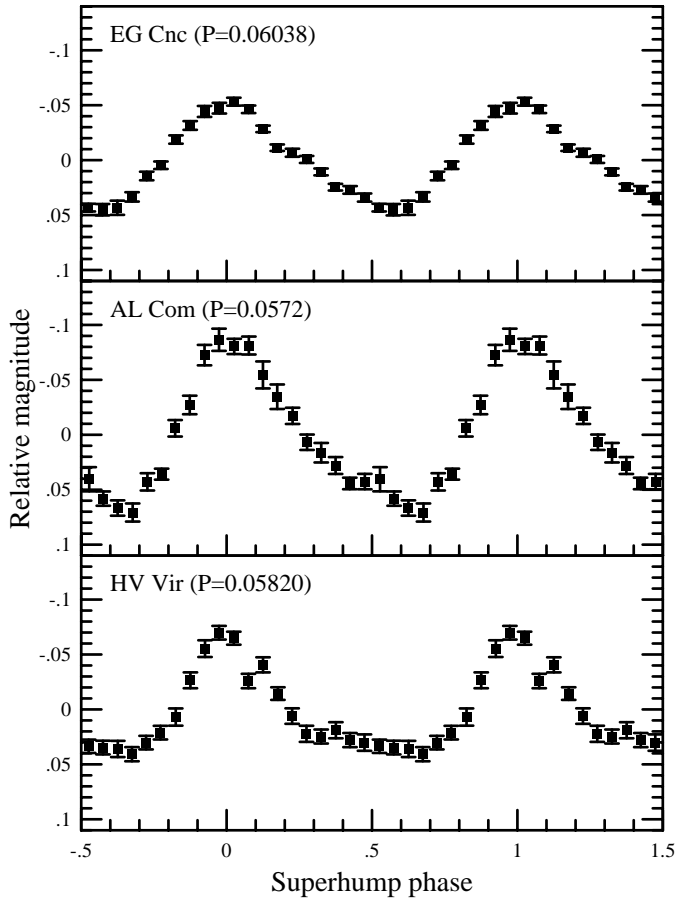


Fig. 6. Comparison of the profiles of common superhumps of the recent three well-observed WZ Sge-type dwarf novae.

tail (1997 February 27 and after). We then removed the long-term trend of each dataset by subtracting a linear fit, and applied the PDM technique to the datasets. The resultant theta diagrams, together with those of the main superoutburst, are shown in figure 7 (the weaker signals arounds 0.0569 and 0.0643 d are one-day aliases, which are not true signals).

Although the result of the second set is less conclusive in terms of period, the common presence of signals (minima in theta) around 0.0603 d suggest⁷ that the period of usual (later) superhumps during the main superoutburst persisted throughout the rebrightening phase and the fading tail. Statistical F-tests yielded significance levels of the signals 59% ($N = 1041$), 87% ($N = 716$), and 84% ($N = 494$) for the above three stages, respectively.

Figure 8 shows the phase-averaged light curves of individual data sets. The hump profiles, though amplitudes are very different, resemble each other and that of usual superhumps. This observation of strong superhump modulation after the main superoutburst safely preclude the possibility of the cooling white dwarf as a main source of

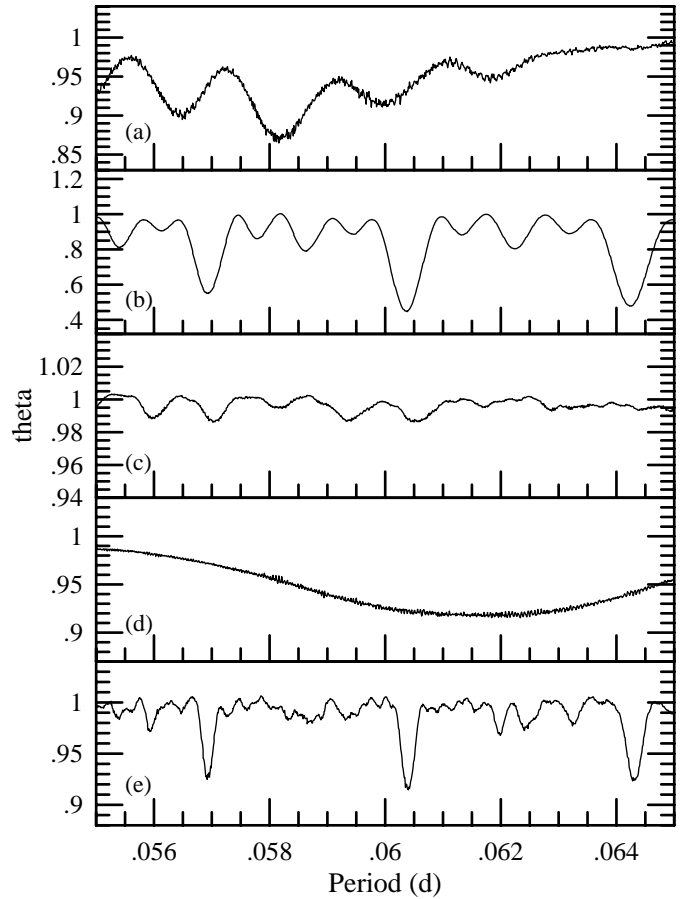


Fig. 7. Theta diagrams of different stages of the outburst of EG Cnc using PDM (Phase Dispersion Minimization, Stellingwerf 1978): (a) early superoutburst (1996 December 2 and 3), (b) main superoutburst (1996 December 7–13), (c) between rebrightenings (1996 December 26–31 and 1997 January 2), (d) rebrightening maximum (1997 January 4), and (e) fading tail (1997 February 27 and after). The signal (minima) around 0.0603 d represents that the period of ordinary superhumps of the main superoutburst. (The weaker signals arounds 0.0569 and 0.0643 d are one-day aliases, which are not true signals). The theta diagrams likely suggests that persistence of the 0.0603-d signal throughout the rebrightening phase and the fading tail of EG Cnc. This can be also confirmed in the phase-averaged profiles shown in figure 8.

⁷ The best period determined solely from observations during the fading tail 0.06039(3) d, which agrees with the main superhump period within the estimated errors.

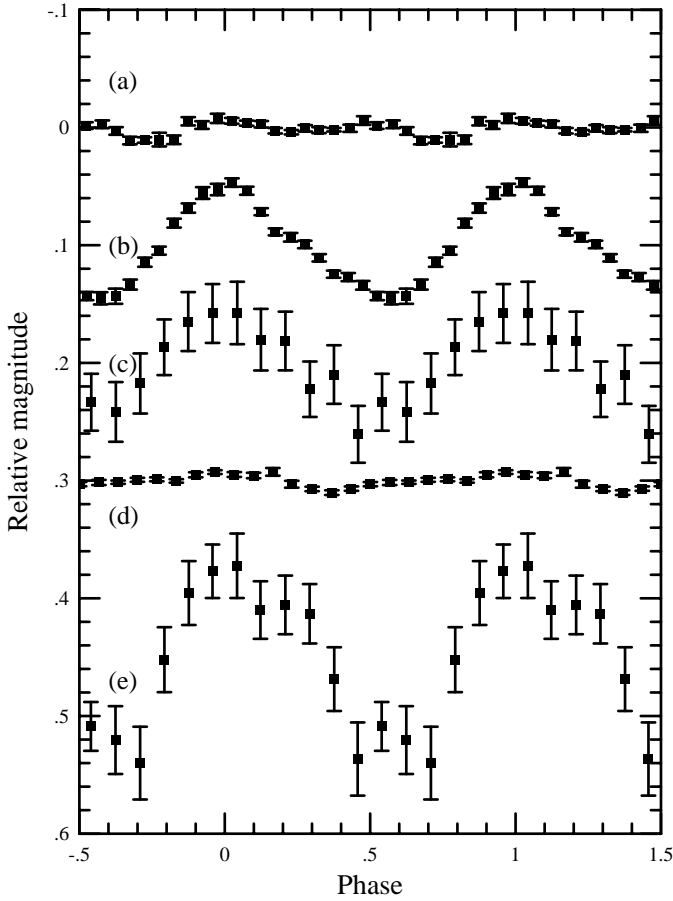


Fig. 8. Phase-averaged light curves of different stages of the outburst of EG Cnc. The notations (a)–(e) are the same as in figure 7. The hump profiles during the rebrightening stage and the fading tail resembled that of usual superhumps, although the amplitudes were very different at different epochs.

the fading tail of WZ Sge-type dwarf novae, as suggested by Smak (1993).

We further examined the evolution of these persistent superhumps with respect to the rebrightening stages. We used the data between 1996 December 20 and 23, which best covered the rebrightening (the second rebrightening). The resultant phase-averaged light curves are shown in figure 9, which again show the stability of the 0.0603-d persistent superhumps, despite that these persistent superhumps become weaker when the system brightens. Figure 10 shows the time-variation of the pulsed (superhump) flux and the total flux of the object. Both fluxes are shown in magnitude scale corresponding to apparent V magnitudes (i.e. 10% flux modulations at mean magnitude $V = 14.0$ corresponds to a pulsed flux corresponding to $V = 16.5$). Despite the ~ 3 mag magnitude brightening of the system during the rebrightening, the pulsed (superhump) flux remained rather constant within a factor of two.

We then estimated the times of superhump maxima by eye examination of the light curve (except at the peak of rebrightening) and from the phase-averaged light curve (around the rebrightening maximum). The values,

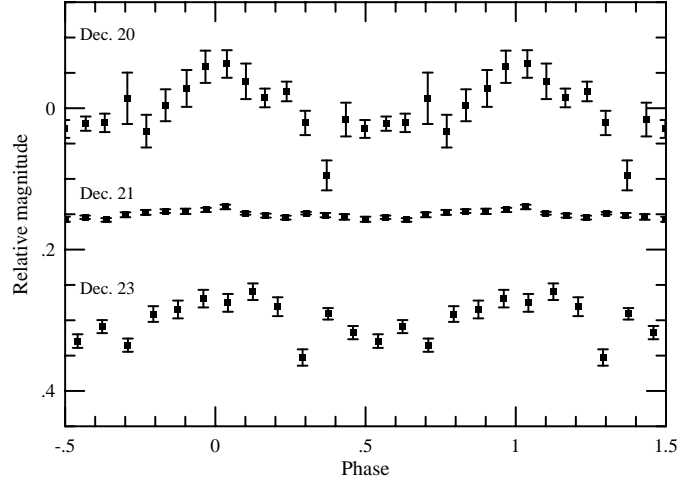


Fig. 9. Time-evolution of persistent superhumps with respect to the rebrightening stage. The phase-averaged light curves again show the stability of the 0.0603-d persistent superhumps, despite that these persistent superhumps become weaker when the system brightens.

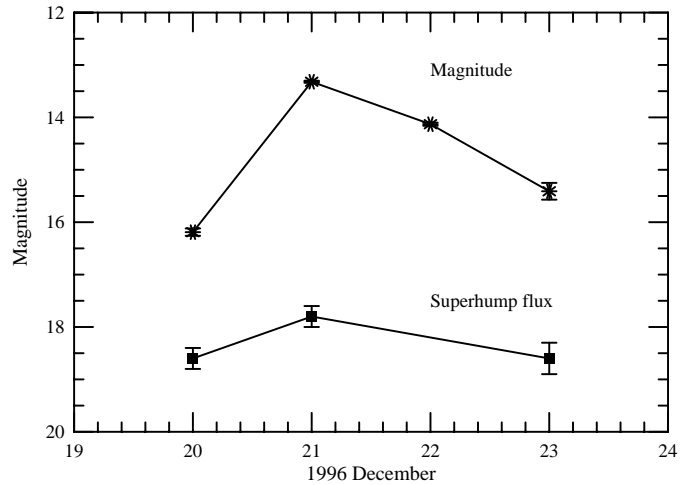


Fig. 10. Variation of the pulsed (superhump) flux and the total flux, shown in the apparent magnitude scale. Despite the ~ 3 mag magnitude brightening of the system during the rebrightening, the pulsed (superhump) flux remained rather constant within a factor of two.

Table 3. Times of superhump maxima.

E^*	HJD-2450000	Source [†]	$O - C^{\ddagger}$	E^*	HJD-2450000	Source [†]	$O - C^{\ddagger}$
-39	422.882	2	0.007	128	432.959	2	-0.008
-38	422.943	2	0.008	129	433.020	2	-0.007
-23	423.853	2	0.011	159.5	434.862	2	-0.008
-7	424.809	2	0.000	209.5	437.890	2	-0.002
-6	424.872	2	0.003	214.5	438.188	1	-0.006
-5	424.935	2	0.005	215.5	438.252	1	-0.003
-4	424.993	2	0.003	216.5	438.311	1	-0.004
-3	425.055	2	0.004	223.5	438.728	2	-0.010
0	425.236	1	0.004	230.5	439.158	1	-0.003
1	425.299	1	0.007	258.5	440.856	2	0.003
10	425.839	2	0.003	259.5	440.913	2	-0.000
11	425.900	2	0.003	260.5	440.974	2	0.000
12	425.961	2	0.004	261.5	441.039	2	0.005
13	426.022	2	0.005	262.5	441.091	1	-0.004
17	426.263	1	0.004	263.5	441.163	1	0.008
18	426.324	1	0.004	264.5	441.214	1	-0.002
25	426.743	2	0.000	265.5	441.288	1	0.012
26	426.805	2	0.002	291.5	442.855	2	0.008
27	426.861	2	-0.002	307.5	443.820	2	0.006
28	426.923	2	-0.001	387.5	448.654	2	0.005
32	427.165	1	-0.001	487.5	454.700	2	0.008
33	427.225	1	-0.001	503.5	455.675	2	0.017
41	427.707	2	-0.002	521.5	456.760	2	0.014
42	427.768	2	-0.002	538.5	457.787	2	0.014
43	427.828	2	-0.002	586.5	460.690	2	0.016
44	427.892	2	0.001	668.5	465.638	2	0.009
45	427.950	2	-0.001	684.5	466.599	2	0.003
65	429.162	1	0.002	720.5	468.783	2	0.011
67	429.282	1	0.001	738.5	469.858	2	-0.002
68	429.343	1	0.002	752.5	470.704	2	-0.002
93	430.846	2	-0.006	853.5	476.812	2	0.003
94	430.909	2	-0.003	868.5	477.716	2	0.001
95	430.970	2	-0.003	885.5	478.740	2	-0.003
96	431.031	2	-0.002	934.5	481.700	2	-0.004
100	431.272	1	-0.003	1064.5	489.555	2	-0.005
101	431.330	1	-0.005	1083.5	490.699	2	-0.009
104	431.510	2	-0.007	1148.5	494.627	2	-0.009
106	431.630	2	-0.007	1513.5	516.678	2	-0.015
107	431.691	2	-0.007	1544.5	518.561	2	-0.005
108	431.753	2	-0.005	1613.5	522.717	2	-0.019
110	431.870	2	-0.009	1762.5	531.733	2	-0.007
111	431.932	2	-0.008	1794.5	533.669	2	-0.005
112	431.992	2	-0.008	1811.5	534.705	2	0.004
116	432.233	1	-0.009	1845.5	536.755	2	-0.001
117	432.295	1	-0.007	1853.5	537.252	2	0.013
118	432.355	1	-0.008	1861.5	537.727	2	0.004
125	432.780	2	-0.006	1877.5	538.701	2	0.011
126	432.842	2	-0.004	1886.5	539.240	2	0.007
127	432.900	2	-0.006				

* $E > 159$ are late superhumps.[†]1. this work, 2. Patterson et al. (1998).[‡]1. Against equation (1).

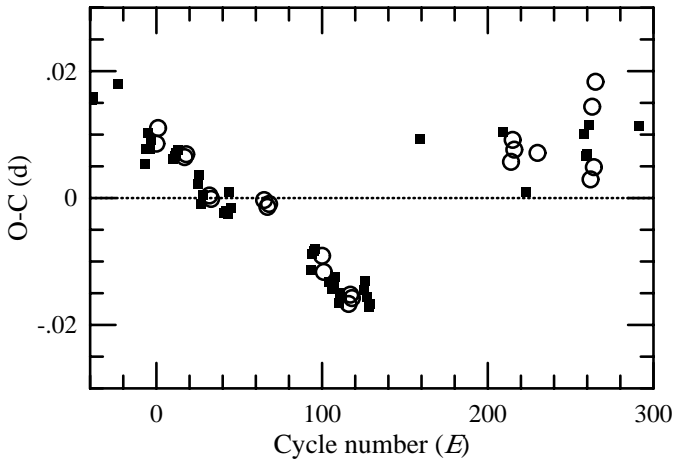


Fig. 11. $O - C$ diagram of the superhump maxima not assuming a phase 0.5 jump. The open circles and filled squares represent observations from this paper and from Patterson et al. (1998). The large $O - C$ values and a discontinuous $O - C$ change is apparent when compared to lower panel of figure 12.

together with the literature values, are listed in table 3, with cycle counts (E) starting with $E = 0$ at HJD 2450425.236. The accuracy of maximum determination is typically 0.001 d during the main superoutburst, and 0.002 d during the rebrightening stage.

In order to see whether the observed maximum times can be expressed by a continuous period change of a coherent variation, or we need to introduce a discontinuous phase jump (cf. Kato et al. 2003a), we calculated residuals to linear fits to the observed times in both cases assuming the superhumps having no phase jump and a 0.5 phase jump. The latter (0.5 phase jump, or phase reversal) corresponds to the phenomenon what is called late superhumps (Haefner et al. 1979; Vogt 1983; van der Woerd et al. 1988; Hessman et al. 1992).

In the former case, the superhump period was confirmed to show a discontinuous change and larger $O - C$ values (figure 11), while the latter case showed a more reasonable, smooth period change when we assume $E > 159$ maxima are late superhumps. This identification looks reasonable that $E = 159$ corresponds to the termination of the main superoutburst, at which a 0.5 phase jump is known to be most frequently observed (e.g. Haefner et al. 1979; Vogt 1983). In table 3, we provide E numbers assuming the 0.5 phase jump for $E > 159$.

A linear regression to the observed superhump times (table 3) yielded the following ephemeris:

$$\text{HJD}(\text{maximum}) = 2450422.8750 + 0.060430E. \quad (1)$$

The $O - C$'s given in table 3 were calculated against this linear regression (see figure 12). The superhump period initially increased during the main superoutburst and the first rebrightening, and the period started to decrease following the main superoutburst. A similar sequence of the superhump period change is frequently observed in other

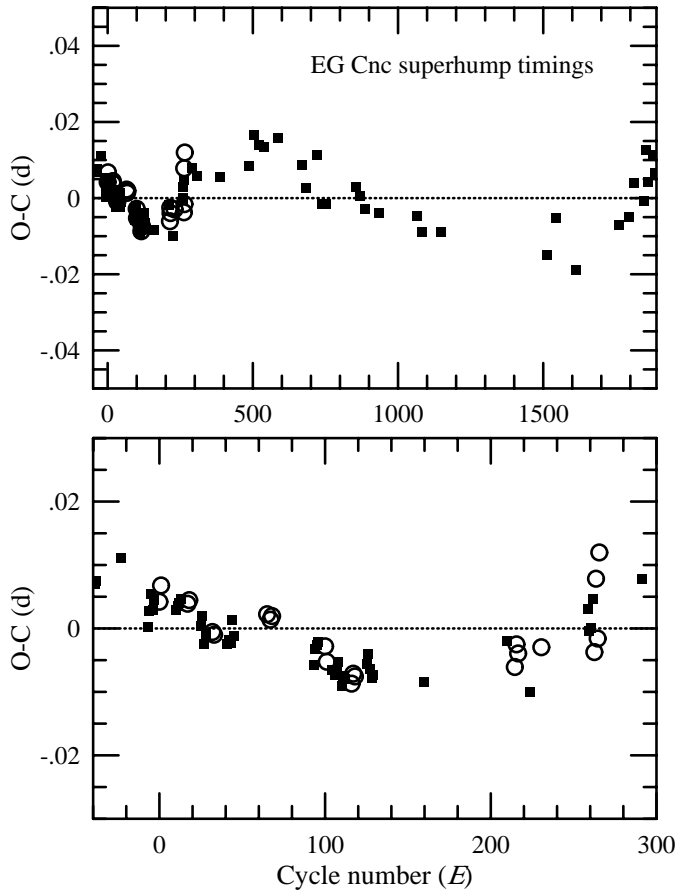


Fig. 12. $O - C$ diagram of the superhump maxima. The open circles and filled squares represent observations from this paper and from Patterson et al. (1998). The $O - C$'s are taken from table 3, assuming a phase 0.5 jump (corresponding to the appearance of late superhumps) between $E = 129$ and $E = 159$. (Upper:) all data. (Lower:) enlargement of initial stage of the main superoutburst and the first rebrightening.

WZ Sge-type dwarf novae or infrequently outbursting SU UMa-type dwarf novae (e.g. Kato et al. 2001a; Ishioka et al. 2003; Uemura et al. 2003).

A quadratic fit to the observed $O - C$'s for $E < 210$ yielded a definitely positive period derivative of $\dot{P}/P = +1.7(1)10^{-5}$.

To summarize, the 0.0603-d superhump signal persisted throughout the rebrightening stage and the fading tail. Rebrightenings do not seem to affect the profile, superhump phase and pulsed flux. These findings make a clear contrast to what are observed during the initial stages of an ordinary SU UMa-type superoutburst (Warner 1985). The repetitive brightenings less likely represent the start of another superoutburst in spite of accompanying superhumps. Instead, they bear more characteristics of normal outbursts. The persistent superhumps should be rather considered to be the consequence of a persistent eccentricity in the accretion disk, and rebrightening must have occurred independent of these superhumps.

4. Discussion

4.1. Outburst Statistics

As briefly discussed in section 1, no confirmed outburst was observed since the 1977 (discovery) outburst until 1995. In order to estimate the possibility of missed outbursts (owing to the observational gaps) we applied Monte-Carlo simulations on actual observations by the VSOLJ members. The total number of observations was 238, distributing between JD 2445344 and 2450933, spanning ~ 15 yr. The results were that 52% of simulated superoutbursts (the light curve was assumed to identical with the present one) and 86% of simulated normal outbursts (maximum magnitude of 13.3 and decay rate of 1 mag d^{-1} assumed) were missed. These probabilities can be considered as upper limits, since the VSOLJ database contains no observations by Huruhata himself, and the object had been equally intensively monitored by a number of skilled visual observers, including P. Schmeer. Though it is still premature to conclude on the previous occurrence of outbursts, the $1\text{-}\sigma$ lower limit of recurrence times of superoutbursts (T_s) and normal outbursts (T_n) can be set 4 and 1 yr, respectively, assuming the Poisson statistic of the outburst occurrence. The low number of outbursts has been also confirmed by the absence of a confirmed outburst in the VSNET observations after the 1996–1997 one.

These lower limits of recurrence times are located at the longest end of the distribution of T_s among all SU UMa-type dwarf novae (e.g. Nogami et al. 1997b; Kato et al. 2003b).

4.2. Comparison with the 1977 Outburst

According to Huruhata (1983), the 1977 outburst started between 1977 November 9.8 and 12.8 UT. The brightest measured magnitude was 11.9 on 1977 November 12.8. Since the photometric sequence of the comparison stars by Huruhata closely matches the present scale (M. Huruhata, private communication), we can safely compare Huruhata’s values with our modern V -magnitudes. The object declined to 12.4 mag on November 22.8 UT, 10.9 d after the initial detection. The duration of the outburst indicates that the 1977 outburst was also a superoutburst. After an observational gap of 11 d, Huruhata (1983) further positively detected the variable on three films taken in two separate occasions in early December, giving estimates $\sim 14.0 \text{ mag}$ 21–22 d and 25 d after the initial detection.

Considering that the duration of the main superoutburst in 1996 did not exceed 23 d, even taking the observational gap into account, some of these December positive detections may be interpreted as a hint of rebrightenings, or a part of a second (super)outburst. The main difference from the 1996–1997 outburst is the faintness (14.0 mag) during this stage. It is, however, clear no evidence was found regarding repeated rebrightenings as in 1996–1997, and the 1977 outburst seems to more resemble the 1913 and 1946 outbursts of WZ Sge. It would be important to note the same star at times exhibit different patterns of

activity.

4.3. Orbital Period

Based on our own analysis, we propose the period of early superhumps ($P = 0.05877 \text{ d}$) to be the candidate orbital period. Patterson et al. (1998) alternatively proposed a different (0.05997 d) period, which is extremely close to the superhump period. We suspect that this period identification suffered from ambiguity from two reasons. The spectroscopic period by Patterson et al. (1998) was *not* directly from radial velocity variations but from a periodic variation of the asymmetry of the profile. We must note that this method of period determination could have suffered from the remaining eccentricity in the disk, as would be naturally expected from the long persistence of the superhumps. The photometric method was even more ambiguous; our own analysis of the early-stage variations gave a different result (Matsumoto et al. 1998b), which was also favored by quiescent photometry Matsumoto et al. (1998a). We absolutely need an independent determination from *true* radial velocity observation before concluding on the true identification of the orbital period. In this paper, we adopt our own identification ($P = 0.05877 \text{ d}$) in the following discussion.

4.4. EG Cnc as a WZ Sge-Type Dwarf Nova

As Matsumoto et al. (1998b) pointed out, the optical behavior of the present outburst bears all the characteristics common to those of known WZ Sge-type dwarf novae. Table 4 summarizes the comparison of the observed properties between these objects. The late-stage behavior of superoutbursts has a wide range of diversity between objects, and even between different outbursts of the same object, in spite of the marked similarity of the general light curve and the time evolution of superhumps during the early stage of outbursts.

Phenomenologically, the superoutbursts of WZ Sge-type dwarf novae seem to make a continuous sequence ranging from superoutburst without noticeable rebrightenings (WZ Sge in 1913 and 1946), ones accompanied by a single rebrightening (EG Cnc in 1977; possibly HV Vir in 1992, cf. Kato et al. 2001b), double to multiple rebrightenings (EG Cnc in 1996–1997; UZ Boo in 1994; Kuulkers et al. 1996), and to two distinct outbursts separated by a “dip” (WZ Sge in 1978–1979, 2001; AL Com in 1961, 1995 and 2001), some of which may be double superoutbursts.

A similar idea of a continuum of types of outbursts of large-amplitude, infrequently outbursting dwarf novae (Tremendous Outburst Amplitude Dwarf Novae or TOADs: Howell et al. 1995a) was discussed in Howell et al. (1995b), who mainly treated the diversity of duration and brightness of superoutbursts in these systems. An ideal model of WZ Sge-type dwarf novae should reproduce this wide and continuous variety of outburst activity by changing some input parameters.

Table 4. Comparison of WZ Sge-type dwarf novae.

	EG Cnc*	AL Com†	HV Vir‡	WZ Sge§
Year of outbursts	1977, 1996	1892, 1941, 1961 1965, 1974, 1975, 1995, 2001	1929, 1939, 1970, 1981, 1992	1913, 1946, 1978, 2001
Maximum magnitude	11.9	12.0	11.5	7.0
Minimum magnitude	19.1	20.5	19.1	15.5
Outburst amplitude (mag)	7.2	8.5	7.6	8.5
Supercycle (yr)	19?	10–20	10:	23–33
Normal outbursts?	no?	yes	yes?	no
Superoutburst duration (d)	>100	>70	>50	130
Long fading tail	yes	probably yes	yes	yes
Type(s) of rebrightening	repeated short outbursts	superoutburst-like	probably yes (short?)	long (similar to AL Com)
Early superhumps	yes	yes	yes	yes
Period of early superhumps (d)	0.05877	0.05666	0.05708	0.05667
Period of common superhumps (d)	0.06038	0.05722	0.05820	0.05721
Superhump excess (%)	2.7	1.0	2.0	1.0
Quiescent humps	?	double	?	double+eclipses

*this paper.

†Kato et al. (1996); Patterson et al. (1996); Nogami et al. (1997a).

‡Kato et al. (2001b); Ishioka et al. (2003); Leibowitz et al. (1994).

§Ishioka et al. (2002); Patterson et al. (2002); R. Ishioka et al. in preparation.

||Calculated from the periods of early superhumps and common superhumps except for WZ Sge.

4.5. Are rebrightenings inside-out-type or outside-in-type outbursts?

In observationally interpreting the rebrightening phenomenon, discrimination of *inside-out*-type (heating wave originating from the inner accretion disk), or *outside-in*-type outbursts (Cannizzo et al. 1986; the terminology corresponding to type B and type A outbursts in Smak 1984), is potentially important: different parameters of the disk instability model predict different origins of the instability (e.g. Osaki 1996; Cannizzo 1996), which may provide a potential observational diagnostic to the underlying mechanisms.

A close examination of the light curve of each rebrightening revealed the presence of five rebrightenings which showed a rapid rise and one which showed a much slower rise. Figure 13 demonstrates enlarged light curves of each rebrightening. The first five rebrightenings showed rather common outburst behavior: an abrupt rise and a 3-mag fade in 3 d. The time needed for the rise is well confined to less than 0.4 d from the observations of the fourth and fifth rebrightenings. The sixth rebrightening is different, accompanied with a slow rise lasting more than a day before reaching maximum.

A similar phenomenon, but with a lesser amplitude, was also observed in time-resolved CCD photometry of the first rebrightening (figures 14 and 15). A fast-rising type rebrightening occurred at around HJD 2450439, while a more slowly rising brightening followed at around HJD 2450443 (not counted as one of six major rebrightenings because of its faintness) shows much a slower rise and faint

peak brightness (the faintness of the peak was also confirmed from the subsequent CCD observations reported to the VSNET).⁸ Although whether or not this small brightening can be treated in the same context of other (major) rebrightenings is an open question, the slow rising stage of this small brightening was more analogous to the sixth rebrightening, possibly implying the common underlying mechanism.

The existence of two types (fast-rising and slow-rising) of rebrightenings may represent the coexistence of *inside-out*-type and *outside-in*-type outbursts, more usual ones being the faster *outside-in*-type. The sixth rebrightening may be related to the former, “slow” rebrightening.

4.6. On the Interpretation of Rebrightenings

Since the disk instability theory predicts the cycle length of normal outbursts, for a certain range of parameters, is roughly inversely proportional to the mass-transfer rate (e.g. Ichikawa, Osaki 1994), it would be natural to attribute the increased outburst activity after the main superoutburst to an enhanced mass-transfer somehow caused by the superoutburst. Since the measured short outburst intervals (5–10 d) are one of the shortest even among frequently outbursting SU UMa-type dwarf novae (cf. Warner 1995; Nogami et al. 1997b), this interpretation would require (assuming no change in other parameters before and after the superoutburst) a mass-

⁸ We regard this phenomenon as a kind of rebrightening, not a result of flickering, since the duration (~ 1 d) of the phenomenon, as well as the continued slow rising for 7 hr, was much longer than the superhump period.

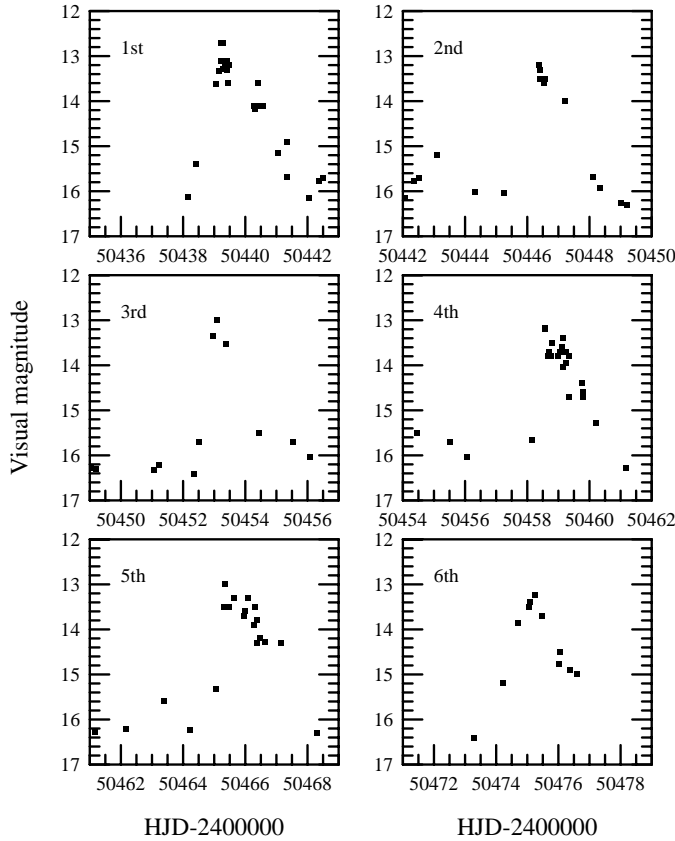


Fig. 13. Enlarged light curves of each rebrightening. The data are from VSNET visual observations and V-band observations from this work. The first five rebrightenings seem to show rather common outburst behavior: an abrupt rise and a 3-mag fade in three days. The time needed for the rise is well confined to less than 0.4 day from the 4th and 5th rebrightenings. The sixth rebrightening seems to be different, showing a slow rising trend more than a day before reaching maximum.

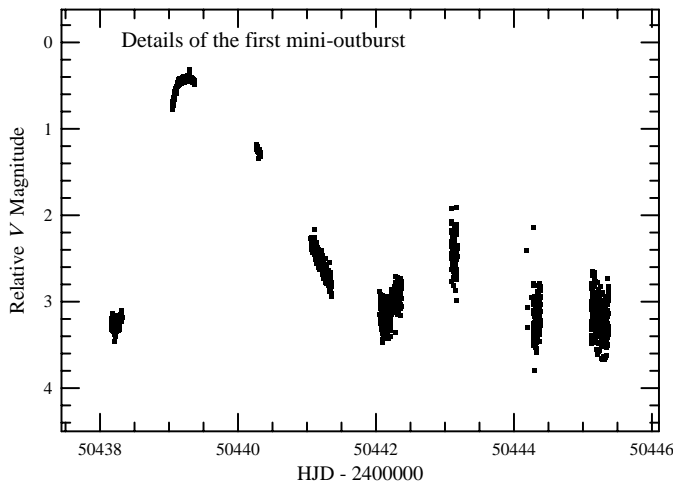


Fig. 14. Light curve showing the first rebrightening (HJD 2450439) and an immediately following small rebrightening (HJD 2450443).

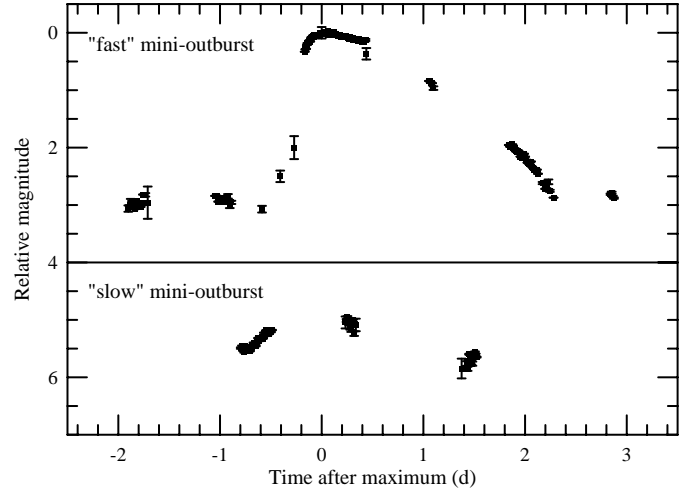


Fig. 15. Enlarged light curve of the first rebrightening and a small rebrightening immediately following the first rebrightening. The rebrightening occurring around HJD 2450439 represents a “fast” rebrightening, while the small one (not counted as one of six major rebrightenings because of the faintness) occurring around HJD 2450443 shows a much slower rise and fainter peak brightness.

transfer rate something between ordinary SU UMa-type dwarf novae and ER UMa stars (Kato, Kunjaya 1995; Robertson et al. 1995; Misselt, Shafter 1995; Nogami et al. 1995; Kato et al. 1999). The ER UMa stars are peculiar SU UMa-type stars which are proposed to have mass-transfer rates several times higher than in ordinary SU UMa-type dwarf novae (Osaki 1995a; Osaki 1995c).

Although the initial pattern and amplitudes of rebrightenings of EG Cnc closely resembled those of ER UMa stars, the enhanced mass-transfer and the enhanced hot spot brightness would not solely by themselves explain the later behavior, since the brightness of the system was shown to decrease gradually (see figure 1), even after the sixth rebrightening. This smooth decrease in brightness should require *smoothly decreasing* frequency of rebrightenings, which is contrary to the observation if the system brightness actually reflects the brightness of the hot spot or the mass-transfer rate.

Osaki et al. (1997) instead proposed a model to reproduce these rebrightenings, by assuming increased quiescent viscosity after the main superoutburst. This model, by adjusting the time dependence of the quiescent viscosity and its radial dependence through the disk, could at least reproduce the observed rebrightenings without an assumption of an enhanced mass-transfer.

Osaki et al. (1997) originally suggested that such increased quiescent viscosity is somehow related to the turbulent motion in the disk resulting from the tidal instability. They also proposed the extremely low mass-transfer rate in WZ Sge-type dwarf novae would be responsible for the slow circularization of the eccentric disk, leading to the slow decrease in the quiescent viscosity after the outburst and multiple rebrightenings never seen in usual dwarf no-

vae. The underlying physical mechanism for the decay of the disk viscosity has been recently proposed by Osaki et al. (2001) by considering a decay of MHD turbulence under the condition of the low magnetic Reynolds numbers in the cold accretion disk (Gammie, Menou 1998).

A potential difficulty of this model (Osaki et al. 2001) is that the disk after the main superoutburst would not expand enough to trigger a second superoutburst as reported in AL Com (Nogami et al. 1997a). [Note that the outburst of AL Com after the “dip” was not composed of recurring small rebrightenings, as observed in the 2001 superoutburst of WZ Sge.]

Howell et al. (1996) and Kuulkers et al. (1996)⁹ proposed the idea that some material can be piled up just behind the cooling wave, causing it to be reflected as a heating wave, which they considered to cause an additional brightening.

Regarding the reason why such a condition is predominantly met in WZ Sge-type dwarf novae, or TOADs, Kuulkers et al. (1996) suggested that the stored disk material survives being depleted by accretion, owing to the low occurrence of normal outbursts in these systems. However, the degree of depletion of the disk mass during one supercycle is rather expected to affect the initial condition of superoutburst, but not necessarily that of the late-stage condition of superoutburst. As Osaki (1995b) has shown, the late stage of WZ Sge-type superoutbursts is expected to follow the same time-evolution as those of usual dwarf novae. The initial excessive matter is effectively accreted on a viscous time-scale; it is not still convincingly clear how the low occurrence of normal outbursts (or its precondition) naturally explains the unique late-stage phenomenon in WZ Sge-type superoutbursts. Though the discussion was more limited to SXTs, Cannizzo et al. (1995) could reproduce a similar pattern of rebrightenings by modifying the radial dependence of the α viscosity. This model, however, would suffer, as in the model proposed by Osaki et al. (1997), from the depletion of high-angular momentum matter necessary to invoke an immediate second superoutburst.

We alternately consider a possibility that the matter in the outer accretion disk may be left from being accreted during the main superoutburst, by way of the premature quenching of the hot state in the outer disk. We propose the weaker turbulence and resultant heating caused by the weaker tidal instability in the outer disk than in ordinary SU UMa-type dwarf novae can be responsible for this possibility. This weaker tidal torque can be reasonably achieved under conditions of extreme mass ratios in WZ Sge-type dwarf novae, which can hold the 3:1 reso-

nance radius well inside the Roche lobe of the primary, or the maximum dimension of the expanded disk. This possibility was originally proposed in 1997 by Kato et al. 1997 and Kato et al. (1998), which was further explored by Hellier (2001) and Osaki et al. (2001). The unusual presence of Na D absorption line (Patterson et al. 1998) could be attributed to the cool reservoir in the disk required by this interpretation.

Superoutbursts in ordinary SU UMa-type dwarf novae are believed to be triggered when the disk radius, upon the ignition of the outburst, first reaches the radius of the 3:1 resonance during the normally outbursting cycle (Osaki 1989). The eccentricity wave (Lubow 1992) caused by the tidal instability should naturally start in the outermost region of the disk, and should propagate inward, accounting for the general decrease in the superhump period during superoutbursts of ordinary SU UMa-type dwarf novae (Lubow 1992).

In WZ Sge-type dwarf novae, however, the absence of normal outbursts may lead to an accumulation of a large amount of matter, leading to more violent expansion of the disk during superoutburst enabling the disk expanding beyond the 3:1 resonance. The above picture then predicts the eccentricity wave can propagate outward. The presence of positive period derivatives of superhump periods in some WZ Sge-type dwarf novae and infrequently outbursting, large-amplitude SU UMa-type dwarf novae (e.g. AL Com: Nogami et al. 1997a; V1028 Cyg: Baba et al. 2000; SW UMa: Semeniuk et al. 1997; Nogami et al. 1998; HV Vir: Ishioka et al. 2003; see also Kato et al. 2003c for a recent summary of period derivatives in SU UMa-type dwarf novae) would strengthen the idea of the relative difference in the location of generation and propagation of tidal instability between WZ Sge-type and ordinary SU UMa-type dwarf novae. The extremely low mass-ratios in WZ Sge-type dwarf novae could play the key role in generating tidal instability well inside the entire disk radius.

5. Summary

We obtained extensive CCD photometry during the 1996–1997 superoutburst of EG Cnc. This outburst showed an unprecedented series of six major rebrightenings spaced by 5–10 d. During this rebrightening stage and the following slow fading tail, photometric modulations with a period of 0.0603 d persisted, which is equal to the superhump period observed in the latter course of the main superoutburst. We suggest that the superhumps observed during the rebrightening stage and the fading tail are a “remnant” of usual superhumps, and are not a result of rebrightenings. By comparison with the 1977 outburst of this object and outbursts of other WZ Sge-type dwarf novae, we propose an activity sequence of WZ Sge-type superoutbursts, in which the current outburst of EG Cnc is placed between a single-rebrightening event and distinct outbursts separated by a dip. We propose a new potential explanation of post-superoutburst behavior of the WZ Sge-type dwarf novae, by considering the effect of extreme mass ratios in these binaries on the generation

⁹ Kuulkers et al. (1996) also discussed outburst properties of soft X-ray transients (SXTs). At least one of SXTs (GRO J0422+32 = V518 Per) definitely shows similar rebrightenings (mini-outbursts). The cause of such rebrightenings have been discussed (e.g. Chen et al. 1993; Augusteijn et al. 1993). These authors favored the irradiation-induced mass-transfer in SXTs as the cause of rebrightenings. As already discussed Kuulkers et al. (1996), this effect is expected to be much smaller, however, in dwarf novae than in SXTs. See also Kuulkers (1998) and Kuulkers (2000) for recent discussions.

and propagation of the tidal instability.

We are grateful to many amateur observers for supplying their vital visual and CCD estimates via the VSNET alert network, and especially to Patrick Schmeer for his detection and early notification of the long-awaited outburst. We are grateful to the VSOLJ staffs and members providing earlier observations. We are also grateful to Jonathan Kemp for providing up-to-date information, and people involved in extensive on-line discussions in *vsnet-chat*; part of this log can be electronically accessed at <http://www.kusastro.kyoto-u.ac.jp/vsnet/DNe/egcnc.html> and its related links. We express our sincere gratitude to Yoji Osaki and Shin Mineshige for valuable discussions made at the Annual Meeting of the Astronomical Society of Japan. Part of this work was supported by a Research Fellowship of the Japan Society for the Promotion of Science for Young Scientists (DN).

References

- Augusteijn, T., Kuulkers, E., & Shaham, J. 1993, *A&A*, 279, L13
- Baba, H., Kato, T., Nogami, D., Hirata, R., Matsumoto, K., & Sadakane, K. 2000, *PASJ*, 52, 429
- Bailey, J. 1979, *MNRAS*, 189, 41P
- Balbus, S. A., & Hawley, J. F. 1991, *ApJ*, 376, 214
- Bohusz, E., & Udalski, A. 1979, *Inf. Bull. Variable Stars*, 1583
- Buat-Ménard, V., & Hameury, J.-M. 2002, *A&A*, 386, 891
- Cannizzo, J. K. 1996, *Mem. Soc. Astron. Ita.*, 67, 227
- Cannizzo, J. K., Chen, W., & Livio, M. 1995, *ApJ*, 454, 880
- Cannizzo, J. K., Wheeler, J. C., & Polidan, R. S. 1986, *ApJ*, 301, 634
- Chen, W., Livio, M., & Gehrels, N. 1993, *ApJL*, 408, L5
- Downes, R. A., & Margon, B. 1981, *MNRAS*, 197, 35P
- Fernie, J. D. 1989, *PASP*, 101, 225
- Gammie, C. F., & Menou, K. 1998, *ApJL*, 492, L75
- Haefner, R., Schoembs, R., & Vogt, N. 1979, *A&A*, 77, 7
- Hellier, C. 2001, *PASP*, 113, 469
- Hessman, F. V., Mantel, K.-H., Barwig, H., & Schoembs, R. 1992, *A&A*, 263, 147
- Howell, S. B., DeYoung, J. A., Mattei, J. A., Foster, G., Szkody, P., Cannizzo, J. K., Walker, G., & Fierce, E. 1996, *AJ*, 111, 2367
- Howell, S. B., Szkody, P., & Cannizzo, J. K. 1995a, *ApJ*, 439, 337
- Howell, S. B., Szkody, P., Sonneborn, G., Fried, R., Mattei, J., Oliverson, R. J., Ingram, D., & Hurst, G. M. 1995b, *ApJ*, 453, 454
- Hu, J.-Y., Qiu, Y.-L., Li, W.-D., Wei, J.-Y., & Esamdin, A. 1997, *IAU Circ.*, 6731
- Huruhata, M. 1983, *Inf. Bull. Variable Stars*, 2401
- Ichikawa, S., & Osaki, Y. 1994, in *Theory of Accretion Disks-2*, ed. W. J. Duschl, J. Frank, F. Meyer, E. Meyer-Hofmeister, & W. M. Tscharnuter (Dordrecht: Kluwer Academic Publishers), 169
- Ishioka, R., et al. 2001, *PASJ*, 53, 905
- Ishioka, R., et al. 2003, *PASJ*, 55, 683
- Ishioka, R., et al. 2002, *A&A*, 381, L41
- Kato, T. 2002, *PASJ*, 54, L11
- Kato, T., & Kunjaya, C. 1995, *PASJ*, 47, 163
- Kato, T., Matsumoto, K., Nogami, D., Morikawa, K., & Kiyota, S. 2001a, *PASJ*, 53, 893
- Kato, T., Nogami, D., Baba, H., Masuda, S., Matsumoto, K., & Kunjaya, C. 1999, in *Disk Instabilities in Close Binary Systems*, ed. S. Mineshige, & J. C. Wheeler (Tokyo: Universal Academy Press), 45
- Kato, T., Nogami, D., Baba, H., & Matsumoto, K. 1998, in *ASP Conf. Ser. 137, Wild Stars in the Old West*, ed. S. Howell, E. Kuulkers, & C. Woodward (San Francisco: ASP), 9
- Kato, T., Nogami, D., Baba, H., Matsumoto, K., Arimoto, J., Tanabe, K., & Ishikawa, K. 1996, *PASJ*, 48, L21
- Kato, T., Nogami, D., & Masuda, S. 2003a, *PASJ*, 55, L7
- Kato, T., Nogami, D., Matsumoto, K., & Baba, H. 1997, <ftp://vsnet.kusastro.kyoto-u.ac.jp/pub/vsnet/preprints/EG.Cnc/>
- Kato, T., Nogami, D., Moilanen, M., & Yamaoka, H. 2003b, *PASJ*, in press (astro-ph/0307064)
- Kato, T., et al. 2003c, *MNRAS*, 339, 861
- Kato, T., Sekine, Y., & Hirata, R. 2001b, *PASJ*, 53, 1191
- Kato, T., Uemura, M., Ishioka, R., Nogami, D., Kunjaya, C., Baba, H., & Yamaoka, H. 2003d, *PASJ*, in press (astro-ph/0310209)
- Kuulkers, E. 1998, *New Astron. Rev.*, 42, 1
- Kuulkers, E. 2000, *New Astron. Rev.*, 44, 27
- Kuulkers, E., Howell, S. B., & van Paradijs, J. 1996, *ApJL*, 462, L87
- Lasota, J. P., Hameury, J. M., & Huré, J. M. 1995, *A&A*, 302, L29
- Leibowitz, E. M., Mendelson, H., Bruch, A., Duerbeck, H. W., Seitter, W. C., & Richter, G. A. 1994, *ApJ*, 421, 771
- Lubow, S. H. 1992, *ApJ*, 401, 317
- McNaught, R. H. 1986, *Inf. Bull. Variable Stars*, 2926
- Matsumoto, K., Kato, T., Ayani, K., & Kawabata, T. 1998a, *Inf. Bull. Variable Stars*, 4613
- Matsumoto, K., Nogami, D., Kato, T., & Baba, H. 1998b, *PASJ*, 50, 405
- Matsumoto, K., & Schmeer, P. 1996, *IAU Circ.*, 6517
- Misselt, K. A., & Shafter, A. W. 1995, *AJ*, 109, 1757
- Nogami, D., Baba, H., Kato, T., & Novák, R. 1998, *PASJ*, 50, 297
- Nogami, D., Kato, T., Baba, H., Matsumoto, K., Arimoto, J., Tanabe, K., & Ishikawa, K. 1997a, *ApJ*, 490, 840
- Nogami, D., Kato, T., Masuda, S., Hirata, R., Matsumoto, K., Tanabe, K., & Yokoo, T. 1995, *PASJ*, 47, 897
- Nogami, D., Masuda, S., & Kato, T. 1997b, *PASP*, 109, 1114
- Novák, R., Vanmunster, T., Jensen, L. T., & Nogami, D. 2001, *Inf. Bull. Variable Stars*, 5108
- O'Donoghue, D., Chen, A., Marang, F., Mittaz, J. P. D., Winkler, H., & Warner, B. 1991, *MNRAS*, 250, 363
- Ohtani, H., et al. 1992, *Memoirs of the Faculty of Science, Kyoto University, Series A of Physics, Astrophysics, Geophysics and Chemistry*, 38, 167
- Ortolani, S., Rafanelli, P., Rosino, L., & Vittone, A. 1980, *A&A*, 87, 31
- Osaki, Y. 1989, *PASJ*, 41, 1005
- Osaki, Y. 1995a, *PASJ*, 47, L11
- Osaki, Y. 1995b, *PASJ*, 47, 47
- Osaki, Y. 1995c, *PASJ*, 47, L25
- Osaki, Y. 1996, *PASP*, 108, 39
- Osaki, Y. 1998, in *ASP Conf. Ser. 137, Wild Stars in the Old West*, ed. S. Howell, E. Kuulkers, & C. Woodward (San Francisco: ASP), 334
- Osaki, Y., & Meyer, F. 2002, *A&A*, 383, 574

- Osaki, Y., & Meyer, F. 2003, *A&A*, 401, 325
- Osaki, Y., Meyer, F., & Meyer-Hofmeister, E. 2001, *A&A*, 370, 488
- Osaki, Y., Shimizu, S., & Tsugawa, M. 1997, *PASJ*, 49, L19
- Patterson, J., Augusteijn, T., Harvey, D. A., Skillman, D. R., Abbott, T. M. C., & Thorstensen, J. 1996, *PASP*, 108, 748
- Patterson, J., et al. 1998, *PASP*, 110, 1290
- Patterson, J., McGraw, J. T., Coleman, L., & Africano, J. L. 1981, *ApJ*, 248, 1067
- Patterson, J., et al. 2002, *PASP*, 114, 721
- Richter, G. A. 1992, in *ASP Conf. Ser. 29, Vina del Mar Workshop on Cataclysmic Variable Stars*, ed. N. Vogt (San Francisco: ASP), 12
- Robertson, J. W., Honeycutt, R. K., & Turner, G. W. 1995, *PASP*, 107, 443
- Schmeer, P., Waagen, E., Poyner, G., Vanmunster, T., Hanson, G., & Burrows, T. 1996, *IAU Circ.*, 6513
- Semeniuk, I., Olech, A., Kwast, T., & Nalezyty, M. 1997, *Acta Astron.*, 47, 201
- Smak, J. 1984, *Acta Astron.*, 34, 161
- Smak, J. 1993, *Acta Astron.*, 43, 101
- Stellingwerf, R. F. 1978, *ApJ*, 224, 953
- Uemura, M., et al. 2003, *PASJ*, submitted
- van der Woerd, H., van der Klis, M., van Paradijs, J., Beuermann, K., & Motch, C. 1988, *ApJ*, 330, 911
- Vanmunster, T., & Sarneczky, K. 1997, *IAU Circ.*, 6740
- Vogt, N. 1980, *A&A*, 88, 66
- Vogt, N. 1983, *A&A*, 118, 95
- Warner, B. 1985, in *Interacting Binaries*, ed. P. P. Eggleton, & J. E. Pringle (Dordrecht: D. Reidel Publishing Company), 367
- Warner, B. 1995, *Ap&SS*, 226, 187
- Warner, B., Livio, M., & Tout, C. A. 1996, *MNRAS*, 282, 735