Magellan Echelle Spectroscopy of TW Hydrae Brown Dwarfs

Subhanjoy Mohanty

Harvard-Smithsonian Center for Astrophysics, Cambridge, MA 02138, USA.

Ray Jayawardhana

Department of Astronomy, University of Michigan, Ann Arbor, MI 48109, USA.

and

David Barrado y Navascués

Laboratorio de Astofísica Espacial y Física Fundamental, INTA, 28080 Madrid, Spain.

ABSTRACT

We present high-resolution optical spectroscopy of four candidate members of the nearby TW Hydrae young association including three brown dwarfs (2MASS 1207-3932, 2MASS 1139-3159 and TWA 5B) and one T Tauri multiple star (TWA 5A). Using echelle spectra from the Magellan Baade 6.5-meter telescope, we confirm the pre-main sequence status and cluster membership of the substellar candidates, through the detection of LiI, NaI consistent with low gravity, and radial velocity. Given their late spectral type ($\sim M8$) and the youth of the association (age ~ 10 Myr), cluster membership certifies these three objects as very low-mass young brown dwarfs. One of them (2MASS 1207-3932) shows strong emission both in the Hydrogen Balmer series (H α to H ϵ) and in HeI (4471, 5876, 6678 and 7065Å), compared to other young brown dwarfs of similar spectral type. The ${\rm H}\alpha$ line is also relatively broad (10% width \sim 200 km ${\rm s}^{-1}$) and asymmetric. These characteristics suggest that 2MASS 1207-3932 is a (weak) accretor. While we cannot rule out activity, comparison to a flaring field dwarf implies that such activity would have to be quite anomalous. The verification of accretion would make 2MASS 1207-3932 the oldest actively accreting brown dwarf known to date, suggesting that inner disk lifetimes in substellar objects can be comparable to those in stars, consistent with a similar formation mechanism. Finally, TWA 5A appears to be a variable accretor: observations separated by two days show broad accretion-like H α (10% width ~270 km s⁻¹), with significant changes in the H α profile, as well as in the strengths of HeI, Na D and [OI6300]. TWA 5A is known to be a close triple; thus, our result implies that long-lived disks can exist even in multiple systems.

Subject headings: stars: low mass, brown dwarfs — stars: pre-main-sequence — circumstellar matter — open clusters and associations: individual (TW Hydrae)

1. Introduction

The recent identification of several groups of young stars within 100 parsecs of the Sun has generated widespread interest (Jayawardhana & Greene 2001). Given their proximity and age differences, these groups are ideally suited for detailed studies of the origin and early evolution of stars, brown dwarfs (BDs) and planets. Perhaps the most intensely studied among these groups is the TW Hydrae Association (TWA), which consists of ~20 co-moving stars (Zuckerman et al. 2001) at a distance of 47–67 pc and dispersed over some 20 degrees on the sky. The members are mostly late-type (K and M) stars, and include several interesting multiple systems (Brandeker, Jayawardhana & Najita 2003, BJN03 hereafter, and references therein) and one A star. At an age of ~10 Myr, the TWA fills a significant gap in the age sequence between ~1-Myr-old T Tauri stars in molecular clouds like Taurus-Auriga and the ~50-Myr-old open clusters such as IC 2391. That is particularly useful for deriving strong constraints on disk evolution timescales. Their diverse disk properties suggest that the TWA stars are at an age when disks are rapidly evolving, through coagulation of dust and dissipation of gas (Jayawardhana et al. 1999a; 1999b).

Lowrance et al. (1999) found a BD candidate $\sim 2''$ from TWA 5A (CD -33° 7795); TWA 5A and 5B are now confirmed as a common proper motion pair (BJN03 and references therein). Recently, Gizis (2002) reported two isolated substellar candidates from the 2-Micron All-Sky Survey that may be members of the TWA. Together, these three objects constitute a unique sample to explore the evolution of BD characteristics on a 10-Myr timescale. Here we report high-resolution optical spectroscopy that confirm the youth, group membership, and substellar status of these three objects. We also present a spectrum of the T Tauri multiple system TWA 5A, to which TWA 5B is bound. We use these spectra to investigate accretion, rotation and chromospheric activity.

2. Observations & Analysis

We obtained high resolution optical spectra using the Magellan Inamori Kyocera Echelle spectrograph (Bernstein et al. 2002) on the Baade 6.5-meter telescope at Las Campanas Observatory, Chile in 2003 May. Consecutive spectra were obtained for the three BD candidate members: $3 \times 1200s$ for 2MASS 1207-3932 (May 8), $3 \times 1500s$ for 2MASS 1139-2649 (May 9),

and 2×1800 s for TWA 5B (May 10). Additionally, we obtained two 600s exposures of TWA 5A, one each on May 8 and 10. The spectra of the 2MASS objects (from now on, 2M1207 and 2M1139) and the May 8 spectrum of TWA 5A were taken with a 1"-wide by 5"-long slit. The May 10 spectra of TWA 5A and 5B were obtained with a narrower $0.7'' \times 5''$ slit. The separation between TWA 5A and 5B is $\sim 2''$, and TWA 5B is ~ 7 magnitudes fainter in the optical. To ensure no contamination of the 5B spectrum by 5A, therefore, we observed 5B with a narrower slit (0.7''), under optimal seeing conditions (better than 0.5''), with the slit positioned roughly perpendicular to the 5A-5B axis. The coverage obtained was ~ 3200 -4800A in the blue, and $\sim 4800-8800$ A in the red, with overlapping orders. The spectra are unbinned in wavelength, and binned by 2 pixels in the spatial direction. The 1'' slit yielded a spectral resolution of $R \sim 19000$ in the red, and 25000 in the blue; the 0.7'' slit resulted in $R \sim 27000$ and 36000 respectively. The data were reduced in standard fashion using IDL routines. We derive rotational velocities $(v \sin i)$ for our targets by cross-correlating with a 'spun-up' template of a slowly rotating standard. We used a combination of dwarf and giant spectra for the template (see Mohanty & Basri 2003). Radial velocities (v_{rad}) were found by cross-correlating against the M6 dwarf Gl 406 ($v_{rad} \approx 19 \text{ km s}^{-1}$). The $v \sin i$ and v_{rad} are listed in Table 1.

3. Results & Discussion

3.1. Membership & Substellar Status

All three TWA BD candidates have spectral types of ~M8-M8.5 (Gizis 2002; Webb et al. 1999), consistent with the features in our high-resolution data (e.g., strong TiO bands). In all three, we detect LiI 6708 Å. They also exhibit narrow NaI (~ 8200Å) absorption profiles indicative of low gravity (intermediate between giants and dwarfs), and strong dMe-like $H\alpha$ emission (Fig. 1; equivalent widths –EW– for $H\alpha$ and LiI given in Table 1). In concert, these facts confirm the Pre-Main Sequence (PMS) status of TWA 5B, 2M1207 and 2M1139: we can confidently exclude field M dwarfs (no LiI), low-mass field BDs with undepleted Li (type ~ L2 or later; gravity \gtrsim dwarfs values), Li-rich giants (much lower gravity; $H\alpha$ in absorption) and sub-giants (MS lifetime of M dwarfs too long for M-type subgiants to have formed yet).

For all three objects, our derived v_{rad} are commensurate with those found for other, bona-fide members of the association (Torres et al. 2003). TWA 5B is also confirmed as a common proper motion companion to TWA 5A (BJN03 and references therein). Gizis (2002) has found a proper motion consistent with membership for 2M1207. In conjunction with our v_{rad} measurements and confirmation of PMS status, these observations verify TWA membership for both TWA 5B and 2M1207. For 2M1139, Gizis (2002) found a proper motion apparently inconsistent with membership. However, he notes that the astrometric uncertainty is large. Therefore, given its PMS status and a v_{rad} consistent with other members, we consider it likely that 2M1139 also belongs to the TWA. More precise astrometric measurents are required to verify this.

All objects with detected Lithium and T_{eff} less than about 2800K are expected to be substellar, regardless of age (see Basri 2000). The M8-8.5 spectral type of 2M1207, 2M1139 and TWA 5B, which implies $T_{eff} < 2800$ K (e.g., Luhman 1999), therefore ensures that they are BDs, since they all show Li. An age is required, however, to derive a mass. Since we confirm association membership for at least 2M1207 and TWA 5B, an age of ~ 10 Myr is justified for them. Comparing to the evolutionary tracks of Chabrier et al. (2000) then yields ~ 35 Jupiters for both. The same value is obtained for 2M1139, if it too is a member. Even if it is not, one can still use the fact of Li detection, and a T_{eff} estimate (~2700K; Luhman 1999), to put upper limits on mass and age of ~ 65 Jupiters and ~ 250 Myr respectively, using the same models.

3.2. Accretion

At very low masses and weak accretion rates, usual accretion indicators (e.g., Stark broadening of $H\alpha$ wings, emission in OI and CaII) may disappear. Simultaneously, other lines commonly associated with accretion at higher masses (e.g., HeI, upper Balmer lines) may appear in non-accreting, chromospherically active low-mass objects due to the lowering of the photospheric continuum with decreasing T_{eff} (e.g., Jayawardhana, Mohanty, & Basri 2003, hereafter JMB03). Consequently, it is difficult to distinguish between accretion and activity in weakly accreting low-mass objects.

Here we conservatively identify probable accretors based on asymmetric and broad $H\alpha$ (10% width \geq 200km s⁻¹, following JMB03) and the detection of usual indicators of accretion at larger masses, such as HeI and upper Balmer lines, at a level *higher* than the average for a given spectral type (the same criteria adopted by Muzerolle et al. 2003). By these conditions, 2M1139 and TWA 5B are chromospherically active, but not accreting. 2M1207 and TWA 5A, however, do appear to be accretors, as discussed below.

2MASS 1207-3932: As Fig. 2 shows, significant emission is seen in HeI and in the upper Balmer series lines up to H ϵ in this object. A perusal of the recent study by Muzerolle et al. (2003), meanwhile, shows that non-accreting M7-8.5 objects in their sample usually do not show HeI (at 6678Å, the only HeI line they include), or Balmer lines beyond $H\beta$.

Next, in Fig. 3, we show the normalized $H\alpha$ profiles from our 3 consecutive spectra of 2M1207. A clear asymmetry is seen in the first and third profiles, with much enhanced emission blueward of line-center. In the second profile, the full-width at 10% of peak flux is $\sim 200 \text{ km s}^{-1}$: not unreasonable for very low-mass, low accretion-rate objects, and similar to that seen by JMB03 in a couple of mid- to late M accretors. In the first and last profiles, the width is slightly less, at $\sim 170 \text{ km s}^{-1}$. However, superimposing the three spectra (not shown) reveals that the line wings are exactly the same; the smaller 10% width in the first and last is artificially induced simply by the increase in peak flux. We therefore adopt $\sim 200 \text{km s}^{-1}$ as the more robust value. By all our criteria, therefore, 2M1207 appears to be (weakly) accreting. Can the emission in this object simply be a result of enhanced activity compared to other, similar spectral type objects? While we cannot rule this out, the following argument makes this seem unlikely. In one of our high-resolution spectra of the field M7.5 dwarf LHS 2397A, taken during a flare, the $H\alpha$ EW is ~ 30 Å (Mohanty & Basri 2003), i.e., almost exactly the same as observed in 2M1207. If the emission in 2M1207 were due to chromospheric activity, we would expect its line profiles to look very similar to

Basri 2003), i.e., almost exactly the same as observed in 2M1207. If the emission in 2M1207 were due to chromospheric activity, we would expect its line profiles to look very similar to those of LHS 2397A. given the nearly identical spectral types. The line profile comparison is shown in Fig.3. Clearly, the LHS 2397A $H\alpha$ profile much more symmetric compared to the first and last 2M1207 spectra, and significantly narrower in all three cases: 2M1207 exhibits broader $H\alpha$ line wings, as expected from accretion. The HeI line at 6678Å is also much stronger in 2M1207 than in LHS 2397A; since the spectral types (and hence the underlying continuum) are almost the same, the actual flux in HeI emission is thus also higher. This too indicates that the same physical process is not responsible for the emission in the two objects; in particular, excess HeI emission can arise from the very hot accretion-shock region. We suggest, therefore, that 2M1207 is a bona-fide accretor. However, our arguments against activity are not ironclad, and the presence of accretion needs to be checked through other diagnostics. The lack of a K - L' excess in 2M1207 (Jayawardhana et al. 2003) could be the result of a nearly edge-on disk inclination or grain growth.

If accretion in 2M1207 is confirmed, it would suggest that inner disk lifetimes of substellar objects can be comparable to those of their stellar counterparts, and further strengthen the case for a common formation mechanism for BDs and stars.

TWA 5A: The 10% full-width of the $H\alpha$ line in TWA 5A is ~ 270 km s⁻¹, which is commensurate with accretion (e.g., JMB03). However, this object is known to be a triple, with a ~ 0".06 binary resolved by adaptive optics (BJN03) as well as a spectroscopic companion (Torres et al. 2003). To discount the possibility that the $H\alpha$ line is broadened to accretion-like widths simply due to blending of $H\alpha$ from the three stars, we compare our two spectra of TWA 5A, obtained two days apart. Fig. 4 shows that the spectra are exactly the same, *except* in lines that are accretion indicators. This implies that the spectral change is not due to variations in line-blending, but in the intrinsic parameters of (at least) one of the TWA 5A components. In particular, we see that the first spectrum (in black) shows excess red-shifted emission and blue-shifted absorption in $H\alpha$, HeI5876Å and Na D, as well as excess emission in [OI6300], compared to the second spectrum (in grey). Though $H\alpha$, NaD and HeI emission may conceivably arise from chromospheric activity, the blue-shifted absorption seen in these three lines strongly suggests accretion. Furthermore, [OI6300] is an excellent diagnostic of outflowing winds associated with accretion; it is often seen in accreting CTTs, but never in non-accreting WTTs (Muzerolle et al. 2003). All this supports ongoing accretion in the TWA 5A system. The fact that the two spectra differ significantly in the accretion diagnostics implies that the process is variable. Our results also suggest that inner disks can be long-lived even in close multiple systems.

3.3. Rotation & Activity

In field dwarfs down to ~ M8, a saturation-type rotation-activity connection is seen: those rotating faster than ~ 5 km s⁻¹ exhibit saturated levels of chromospheric $H\alpha$ emission, while slower rotators show a range of smaller $H\alpha$ fluxes (Mohanty & Basri 2003). For our young sample, we will discuss this issue in more detail in a future paper, after deriving accurate T_{eff} in order to convert the observed $H\alpha$ EWs to fluxes. However, we note here that the $H\alpha$ EW observed in our three M8 PMS objects are, at the very least, comparable to those seen in saturated field dwarfs of the same spectral type; this is in keeping with their moderately rapid rotation (> 10km s⁻¹). In 2M1207, the $H\alpha$ emission is far stronger than in merely saturated field dwarfs; as discussed above, the EW in this case is comparable to that in strongly flaring M8 dwarfs. Similar EWs have been seen in some other young, (apparently) non-accreting late-M objects, lending support to the idea that activity may be enhanced in young low-mass objects compared to field objects of similar spectral type (e.g., Jayawardhana, Mohanty, & Basri 2002, 2003). However, the $H\alpha$ profile in these cases is narrow and symmetric. If 2M1207 were a non-accretor, then the strong asymmetries seen in at least two of its $H\alpha$ profiles would be puzzling.

We are most grateful to Gibor Basri for insightful discussions. We thank the referee Jeff Valenti for a prompt review and the Magellan staff for their assistance. S.M. is indebted to the SIM-YSO group for the postdoctoral fellowship that made this research possible. This work was supported in part by NSF grant AST-0205130 and NASA grant NAG5-11905 to R.J.

REFERENCES

- Basri, G. 2000, ARA&A, 38, 485
- Bernstein, R.A., et al. 2002, Proc. SPIE 4841, 1694
- Brandeker, A., Jayawardhana, R. & Najita, J. 2003, AJ, in press [BJN03]
- Chabrier, G., et al. 2000, ApJ, 542, 464
- Gizis, J.E. 2002, ApJ, 575, 484
- Jayawardhana, R. et al. 1999a, ApJ, 520, L41
- Jayawardhana, R. et al. 1999b, ApJ, 521, L129
- Jayawardhana, R. & Greene, T.P. (ed.) 2001, Young Stars Near Earth: Progress and Prospects, ASP Conf. Ser. 244 (San Fransisco: ASP)
- Jayawardhana, R., Mohanty, S., & Basri, G. 2002, ApJ, 578, L141
- Jayawardhana, R., Mohanty, S., & Basri, G. 2003, ApJ, in press [JMB03]
- Jayawardhana, R., Ardila, D.R., Stelzer, B., & Haisch, K.E., Jr. 2003, AJ, in press
- Lowrance, P.J., et al. 1999, ApJ, 512, L69
- Luhman, K. 1999, ApJ, 525, 466
- Mohanty, S., & Basri, G. 2003, ApJ, 583, 451
- Muzerolle, J., et al. 2003, ApJ, in press
- Torres, G., et al. 2003, AJ, 125, 825
- Webb, R.A., et al. 1999, ApJ, 512, L63
- Zuckerman, B., Webb, R.A., Schwartz, M., & Becklin, E.E. 2001, ApJ, 549, L233

This preprint was prepared with the AAS LATEX macros v5.0.

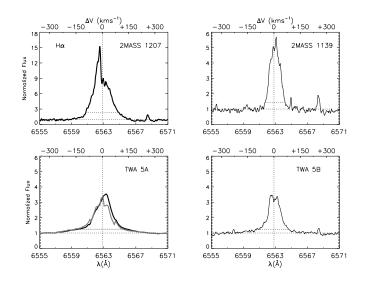


Fig. 1.— Averaged $H\alpha$ profiles for our targets (both profiles shown for TWA 5A). Thick lines indicate the two probable accretors. The horizontal dashed lines indicate the continuum and 10% of peak emission. All profiles are shifted to zero-velocity (approximate for TWA 5A; we have not calculated its v_{rad}).

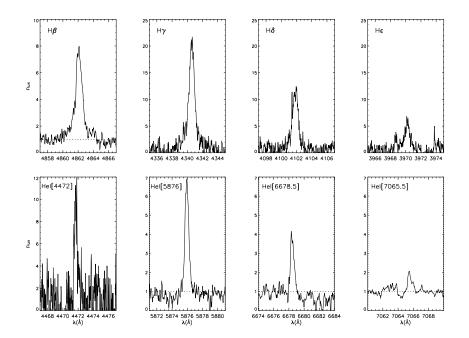


Fig. 2.— Averaged HI and HeI emission in 2MASS 1207. A continuum was detected around only some of these lines; these have been continuum-normalized (continuum: dashed horizon-tal line). In the others, no true continuum was detected, making flux or EW measurements impossible; these have only been divided by the r.m.s. of the surrounding noise for clarity.

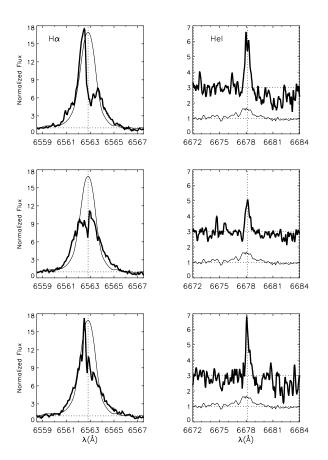


Fig. 3.— Top to bottom, left panels: $H\alpha$ from our 3 spectra of 2MASS 1207 (thick lines) compared to the $H\alpha$ in the flaring field M7.5 dwarf LHS 2397A (observed at similar resolution on Keck HIRES). Top to bottom, right panels: HeI6678Å comparison.

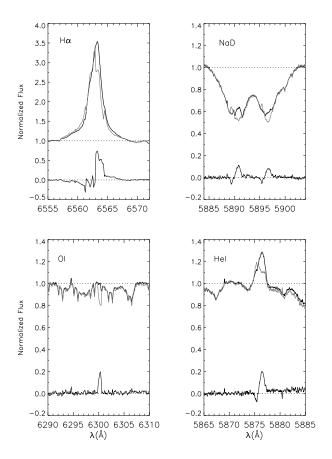


Fig. 4.— Comparison of two TWA 5A spectra, in regions containing accretion-indicating lines ($H\alpha$, NaD, [OI6300], HeI5876). The two spectra are exactly the same, except one of them (black) shows excess emission in $H\alpha$, NaD, OI & HeI, and blue-shifted absorption in $H\alpha$, NaD & HeI, compared to the other spectrum (grey).

Object	Sp Type ^a	$(\mathrm{km} \mathrm{s}^{-1})$	$v \sin i$ (km s ⁻¹)	LiI EW ^b (Å)	$\begin{array}{c} \mathrm{H}\alpha \ \mathrm{EW^{b}} \\ \mathrm{(Å)} \end{array}$	$\frac{\mathrm{H}\alpha\ 10\%\ \mathrm{FW^{c}}}{\mathrm{(km\ s^{-1}\)}}$
2MASS 1207-3932	M8	11.2 ± 2	13 ± 2	0.5	27.7	$204{\pm}10$
2MASS 1139-3159	M8	11.6 ± 2	25 ± 2	0.5	7.3	111 ± 10
TWA 5B	$\sim M8.5$	13.4 ± 2	16 ± 2	0.3	5.1	162 ± 10
TWA $5A^{d}$	M1.5	_	—	0.6	$7.2/6.6^{\rm e}$	$266{\pm}10$

 Table 1.
 Spectroscopic Properties of TWA Targets

^aSpectral types for 2MASS objects from Gizis (2002) and for TWA 5A & 5B from Webb et al. (1999).

^b*Pseudo*-equivalent widths, for LiI & $H\alpha$; estimated $H\alpha$ EW errors $\leq 10\%$.

^cFor 2M1139 & TWA 5B, we quote the average width from their consecutive spectra over a single night. For 2M1207, we adopt the $H\alpha$ 10% width of only the second spectrum as the realistic value (see text); the average width from all three spectra is 187±10 km s⁻¹. For TWA 5A, we quote 10% FW values for both nights; they are very similar.

^dWe did not derive v_{rad} or $v \sin i$ for the TWA 5A system, given its known v_{rad} variability (Torres et al. 2003), and the questionable accuracy of $v \sin i$ given possible line blending.

^eIn TWA 5A, the larger $H\alpha$ EW is for the spectrum with excess accretion-related emission.