JENAM 2002 Galaxy Dynamics Workshop, Porto, Portugal, 2002 September 3-7 Editors : will be set by the publisher EAS Publications Series, Vol. ?, 2017

SPHEROID AND DISK SIGNATURES IN GALAXY BULGES

Marc Balcells¹

Abstract. Recent progress on the structure and dynamics of bulges is reviewed. Those aspects that link galaxy bulges either to oblate spheroids akin to elliptical galaxies or to rapidly-rotating, flattened systems more nearly resembling the products of disk internal transformations, are highlighted. The analysis of surface brightness profiles derived from HST data is reviewed to show that unresolved nuclear components detected by HST have biased the determination of surface brightness profiles obtained from the ground; $r^{1/4}$ profiles are virtually nonexistent in galaxy bulges. Predictions from accretion N-body models on the shape of surface brightness profiles are discussed. The position of bulges on the Fundamental Plane (FP) of elliptical galaxies is examined to infer clues on bulge population ages and bulge dynamical structure. Kinematic diagnostics on the internal dynamics of bulges are examined. Finally, a new approach to the kinematic analysis of galaxies, based on the use of synthetic spectra of single stellar population models instead of the standard stellar templates, is presented.

1 Introduction

In mature disk galaxies of early to intermediate Hubble type, the central regions *bulge* above the disk: in edge-on views, the isophotes defining the disk bend up when approaching the galaxy center. Such central *bulges* have other distinct properties; foremost, they have a smooth appearance in edge-on views, implying little dust and no current star formation activity outside of the plane of the disk. This motivates the notion of bulges being a separate galaxian component, with structure, dynamics, populations and formation history distinct from those of the disk. The prominence of the central bulge is an important discriminant of the Hubble sequence, the other being the morphology of the spiral arms (Sandage & Bedke 1994; see Gilmore 1999).

The high luminosity densities of bulges make them accessible to observation even at high redshift. On the other hand, their small sizes relative to those of the

¹ Instituto de Astrofísica de Canarias, 38200 La Laguna, Tenerife, Spain (balcells@ll.iac.es)

disk (ratio of scale sizes $r_e/h \sim 0.1$; Courteau et al. 1996; Graham 2001, hereafter G01; MacArthur et al. 2003), make the study of the inner structure of bulges difficult; in small bulges, r_e is comparable to the scale height of the disk.

Work in the eighties led to the view that galaxy bulges are in most ways identical to elliptical galaxies that acquired a stellar disk around them. These similarities supported bulge formation models based on the monolithic collapse paradigm, or on mergers as explored by, e.g., Kauffmann (1996). During the past decade, observational results and theoretical modeling have provided new clues to re-address the basic questions on the nature of bulges: How similar are bulges to elliptical galaxies? How old are bulges? Is bulge formation prior to or after disk formation? Do bulges grow such that galaxies evolve along the Hubble sequence?

Recent extensive reviews on bulges are found in Wyse et al. (1997) and Carollo et al. (1999). In this paper bulge properties are reviewed to highlight evidence for the spheroid vs. disky nature of bulges. Since the Kormendy (1993) review, this field has grown, mostly due to HST imaging work and to new kinematic studies.

2 Definitions of bulges

In § 1 we gave the original definition of a bulge: a smooth light distribution that protrudes from the central part of the disk in highly-inclined galaxies. This definition emphasizes the old age of the bulge stars, the lack of both star formation and patchy dust. To implement this definition in practice, we look for a central region with lower ellipticity than that of the disk. This isophotal criterion was used by Kent (1986) and by Andredakis et al. (1995, hereafter APB95).

Component analysis of galaxy structure (Kormendy 1977) introduced a powerful, easy-to-apply methodology to characterize bulges via fitting analytic surface brightness profile models such as the $r^{1/4}$ model. This led to a surface-brightness definition of bulges as the extra central light above the inward extrapolation of the constant-scale length exponential disk. The STScI workshop on bulge formation (Carollo, Ferguson & Wyse 1999) took this as the operational definition of a bulge. Widely used today, this definition might not be ideal, as it leads to assigning to the bulge any inner brightening of the disk.

The co-existence of two definitions (isophote-based and surface brightnessbased) for bulges is less than ideal. While the isophotal definition associates bulges with spheroidal structures, and suggests formation models similar to those of other galaxian spheroids such as elliptical galaxies, the surface-brightness criterion allows one to find *bulges* in late-type dwarf galaxies, as long as the surface brightness profile shows a central excess with respect to an exponential law. Most likely, the latter bulges do not share the same formation mechanism as the large bulges of early-type galaxies.

3 Early results

At the end of the eighties, bulges were understood to follow the $r^{1/4}$ surface brightness profile (Simien & de Vaucouleurs 1986). Early spectroscopy (Kormendy &

Illingworth 1982) placed large bulges along the oblate rotator line in the rotational support V/σ_0 vs ϵ diagram (some bulges in barred galaxies were found above the oblate-rotator line; Kormendy 1982). The stellar populations of bulges were understood as having metallicities higher than solar, after the pioneering work by Whitford (1977) and subsequent studies of the MW Baade's Window by Rich and collaborators (e.g. Rich 1988). The high metallicities are properties typical of giant elliptical galaxies.

The similarities of bulges and ellipticals strengthened the approach of galaxian component analysis whereby a galaxy can be analyzed into largely independent structural units, foremost disks and spheroids. Spheroids would encompass bulges and ellipticals, sharing similarities in structure, internal dynamics and populations. Such similarities would imply similar formation histories and presumably old ages.

4 Surface brightness profiles

There is now ample evidence that bulges do not follow the $r^{1/4}$ law. Kent et al. (1991), using Spacelab IR telescope data, found that the vertical profile of the MW bulge at 2.5 μ m is well fit with an exponential law. Andredakis & Sanders (1994) and de Jong (1996) showed that bulge-disk decompositions of external galaxies led to more stable fits and smaller residuals when the exponential law was used for bulges rather than the $r^{1/4}$ law.

A breakthrough in the characterization of bulge surface brightness profiles came with the application of the Sérsic (1968) $r^{1/n}$ model,

$$I(r) = I_e \cdot \exp\{-b_n \cdot [(r/r_e)^{1/n} - 1]\},\tag{4.1}$$

where r_e is the effective radius, I_e is the brightness at r_e , n is the shape index and $b_n \approx 1.9992n - 0.3271$ (Caon et al. 1993). APB95 showed that K-band bulge profiles are well fit with $r^{1/n}$ models, with a continuous distribution of shape indices, ranging from $n \approx 4 - 6$ for early types to $n \approx 0.5$ for late types (Fig. 1). Later fitting by G01, Khosroshahi et al. (2000a), Möllenhoff & Heidt (2001), and Trujillo et al. (2001) confirmed this dependency. The ability of Sérsic's law to fit the range of structures of bulges is comparable to its ability to fit elliptical galaxies (Caon et al. 1993), suggesting a common range of structures for galaxian ellipsoids of a wide range of luminosities.

Balcells et al. (2003a, hereafter B03) reanalyzed the sample studied by APB95 using HST/NICMOS F160W images to extend the NIR profiles inward to ~0.1 arcsec. At the increased resolution, Sérsic+exponential modeling yields strong central residuals: galaxy centers are brighter than the inward extrapolation of the Sérsic model. B03 show that for most cases (63%) adding a single point source (PSF-convolved) provides a good fit (Fig.2). In some cases, a central exponential component, instead of a point source, improves the fit. Such central components, with colors corresponding to reddened stellar populations (Peletier et al. 1999), are largely unresolved by the NICMOS Camera 2 (PSF = 0.19 arcsec FWHM). Although the Nuker model (Lauer et al. 1995) can provide good fits to the inner

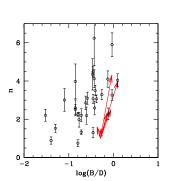


Fig. 1. Points: the distribution of bulge Sérsic index n against the bulge-to-disk luminosity ratio B/D (APB95). Arrows: growth vectors for bulges derived from N-body simulations of satellite accretion onto exponential bulges (Aguerri et al. 2001). Arrows of increasing length correspond to $M_{sat}/M_{bulge} = 1/6, 1/3, 1$, respectively.

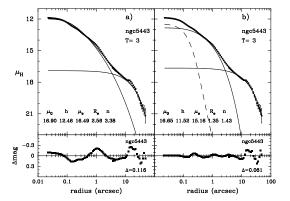


Fig. 2. (a) *H*-band HST+groundbased profile of NGC 5443 (Sb) fitted with PSF-convolved Sérsic bulge and exponential disk components. (b) The same profile with a PSF-convolved point source (dashed line) added to the fitting function. Residuals in lower panels. From Balcells et al. (2003a).

regions of the profiles, out to a few arcsec, it cannot model the entire bulge profile. We address nuclear components in bulges in $\S 5$.

Once nuclear components are included in the fitting function, the best-fit Sersic models have considerably lower shape incides n than obtained from ground-based profiles. For the B03 galaxies, the n distribution has an upper envelope that rises toward more luminous bulges, and a highest value of n = 3.0 is found.

Bulge structure shows strong links to internal dynamics. Trujillo et al. (2001b) define a concentration index, $C_{r_e}(\alpha)$, as the ratio of luminosities inside r_e and inside αr_e ($\alpha < 1$). For Sérsic profiles, $C_{r_e}(\alpha)$ is a monotonic function of the shape index n. $C_{r_e}(\alpha)$ is useful because of its low sensitivity to the depth of the images. $C_{r_e}(\alpha)$ is shown to correlate strongly with the central velocity dispersion and with the mass of the Supermassive Black Hole inferred in galaxy centers from kinematics measurements (Graham et al. 2001). The correlation with velocity dispersion opens an avenue for measuring the Fundamental Plane of spheroids using imaging data only (Graham 2002; see also Khosroshahi et al. 2000b).

4.1 The scaling of bulge and disk parameters

Studies of well-defined samples of disk galaxies have clarified that the properties of bulges are intimately related to those of the disks. While common sense would suggest that earlier-type bulges are larger in relation to their disks, it turns out that the ratio of bulge effective radius to disk scale length is independent of Hubble type: $r_e/h \approx 0.1$ (de Jong 1996; Courteau et al. 1996; Graham 2001; MacArthur et al. 2003). Also, bulge colors are very similar to the inner colors of their disks (Peletier & Balcells 1996). These two relations are hard to establish if disks accreted onto previously-formed old spheroids; rather, they suggest a coupled formation of bulges and disks.

5 Nuclear structures

HST imaging at visible and NIR wavelengths has provided an important increase in spatial resolution to study galaxy nuclei. At the distances of typical nearby samples ($cz \leq 3000$ km/s), ground-based images (1" FWHM seeing) resolve 150 pc, while WFPC2 (PSF 0.1" FWHM) resolves nuclei down to ~15 pc. Bulges have been targeted in programs by Carollo and collaborators, and by Peletier and collaborators, in addition to many programs on ellipticals which also image S0 galaxies.

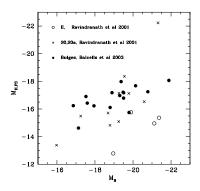
At HST resolution, galaxy nuclei show a wealth of structure that contrasts with the conception of bulges as smooth spheroids, including nuclear spirals, dust, star formation and central sources often unresolved at HST resolution (Carollo et al. 1998; Peletier et al. 1999; Ravindranath et al. 2001; Rest et al. 2001; Seigar et al. 2002). Because the nuclei of ellipticals show similar levels of complexity (Phillips et al. 1995; Ravindranath et al. 2001), such structures are often associated with the galaxy's bulge. Their vertical sizes are smaller than the disk vertical extent, hence we might associate them with the bulge-spheroid or with the inner disk.

Unresolved sources have been detected in every study of galaxy centers using HST imaging (Phillips et al. 1995; Faber et al. 1997; Carollo, Stiavelli & Mack 1998; Ravindranath et al. 2001; B03). Figure 3 shows point-source absolute magnitudes against galaxy absolute magnitude from various sources. Both the frequency of detection and the inferred luminosities depend on the method applied to subtract the underlying bulge light, so results differ among the studies. The frequency of detection ranges from 50% to 85%. Point source luminosities are of order of 10^{-3} of the bulge luminosities, and, in B03, they scale as $L_{PS} \sim (L_{Bul})^{0.5}$.

6 Kinematics

Kinematic studies have provided strong evidence that not all bulges follow the oblate-spheroid picture derived from V/σ vs. ϵ studies in the eighties (Kormendy & Illingworth 1982).

Kormendy (1993) summarizes the evidence for disk-like dynamics in bulges. This includes flatness, low velocity dispersion and rapid rotation, as well as spiral structure. An example of the type of analysis involved is given in Erwin et al. (2003) on the bulges of two barred galaxies (NGC 2787, NGC 3945). The bulges show flattened light distributions with exponential surface brightness profiles, and high rotation parameters $(V/\sigma)^* \approx 1.5$, which hint that the light previously adscribed to their bulges comes instead from luminous disks embedded in






Fig. 3. *H*-band absolute magnitudes of nuclear unresolved sources against galaxy *B*-band absolute magnitudes, for samples of ellipticals (open circles, Ravindranath et al. 2001), S0's (crosses, Ravindranath et al. 2001) bulges (filled circles, B03). For the latter, bulge rather than total magnitudes are plotted.

Fig. 4. Position-velocity diagrams for the peanut-shaped galaxy NGC 5746, showing the figure-of-eight pattern given by gaps between orbit families in a bar (Bureau & Freeman 1999).

the bars. Smaller, non-exponential, rounder structures are found inside the inner disks. Falcón-Barroso et al. (2003), working on a sample of 18 inclined disk galaxies, find that minor-axis velocity dispersion gradients decrease with increasing bulge ellipticity. Such flat dispersion profiles in high-ellipticity bulges link smoothly with dispersions in the disk, indicating a continuity of dynamical temperature from bulge-dominated to disk-dominated regions of the galaxies. This behavior is not restricted to late types; it occurs in galaxies as early as S0 and with high photometric B/D.

Boxy or peanut-shaped bulges show a cylindrical velocity field, and very low velocity dispersions except in a central peak (Shaw et al. 1993), linking box-peanut bulges to thickened disks. The connection of these bulges to evolved disks was clearly established with the use of high-order kinematic analysis. Kuijken & Merrifield (1995) and later Bureau & Freeman (1999) applied the Unresolved Gaussian Decomposition (UGD) technique to analyze gas and stellar kinematics of edge-on, box-peanut bulges, showing the figure-of-eight pattern in the position-velocity diagrams expected from X1 and X2 orbits in bars (Fig. 4). That such a feature does not appear in bulges with elliptical isophotes strongly links box-peanut bulges to bars.

The above studies reveal that some photometric bulges are really disks with

brightness in excess of the inward extrapolation of the outer exponential disk. The frequency of kinematically disky bulges can be established by studying welldefined samples with the upcoming generation of 3D spectrographs, e.g. SAURON (de Zeeuw et al. 2002).

Bulges rotate around the same axis as the disk does, i.e. they do not show minor axis rotation (Falcón-Barroso et al. 2003), with a few notable exceptions. As an example, the bulge of NGC 4698 rotates about an axis perpendicular to the disk rotation axis (Bertola et al. 1999). These objects indicate that accretion or merging has been important for some bulges. The misaligned fraction may be related to the frequency of accretion events. However, while monolithic collapse is unlikely to lead to disk-bulge kinematic misalignment, mergers do not necessarily generate kinematic misalignment. Hence, the fraction of misaligned bulges is a lower limit to the fraction of bulges with a rich accretion history.

6.1 New kinematic spectral analysis techniques

Falcón-Barroso et al. (2003) have succesfully used single-burst stellar population (SSP) models as templates for kinematic spectral analysis. This has become possible thanks to the development of new SSP NIR spectral energy distributions (SED) at 1.5Å resolution (Vazdekis et al. 2003; see also Vazdekis 1999). The method consists of measuring the spectrograph's broadening function in calibration arc exposures, and convolving the synthetic spectral templates to match that broadening. Determining galaxy kinematics can often be done better with SSP templates than with stellar templates, probably as a result of reduced template mismatch. The method allows a reduction in telescope time requirements, and has strong potential for high-redshift galaxy kinematics, where target galaxy and stellar templates would be observed in different wavelength ranges.

7 Fundamental Plane, and bulge population ages

The distribution of a galaxy sample on the Fundamental Plane (FP) defined by old ellipticals can in principle provide three types of diagnostics. The FP is usually expressed as

$$\log(r_e) = \alpha \log(\sigma_0) + \beta < \mu >_e + \gamma \tag{7.1}$$

while, assuming Virial equilibrium, one has

$$\log(r_e) = 2\,\log(\sigma_0) + 0.4 < \mu >_e + \log(C_r C_v) - \log(\frac{M}{L}) + \gamma' \tag{7.2}$$

(Djorgovski, de Carvalho & Han 1988; Bender et al. 1992; Graham & Colless 1995), where variations of the structural and kinematic parameters C_r and C_v reflect non-homology. First, the thinness of the distribution provides a measure of the sample homogeneity. Second, if one believes that all the objects in the sample are structurally and dynamically homologous, M/L trends with luminosity may

be inferred (leading to $M/L \sim L^{0.25}$, Faber et al. 1987). This provides population age trends with luminosity. Finally, one may investigate whether broken homology can reconcile the FP with the VT prediction without recourse to M/L variations (Hjorth & Madsen 1995; Capelato et al. 1995).

Key difficulties in establishing the FP of bulges are the disk contamination to the surface brightness and the velocity dispersion, and dust extinction. Falcón-Barroso et al. (2002) address these problems by measuring structural parameters from K-band images, and using colors unaffected by dust to convert those to the standard B-band. These authors find a small but significant offset of early-tointermediate type bulges with respect to the Coma ellipticals of Jörgensen et al. (1996). Their result rests on an exquisite attention to details such as aperture corrections for the velocity dispersions. Similar offsets had been found by Bender et al. (1993) using B-band imaging data.

Can the FP offset of bulges w.r.t. Coma ellipticals be due to non-homology rather than to population differences? González (2003) shows that, for a range of ellipsoids produced by collisionless mergers of spirals, C_r and C_v (eqn. 7.2) do vary from object to object, but the product $(C_r C_v)$ remains constant among merger remnants. The structure and internal dynamics conspire to bring non-homologous ellipsoids onto the same FP (see also Trujillo, Graham, & Caon 2001), implying that merger-driven non-homology may not contribute to offsets or thickening of the FP. In terms of kinematic non-homology only, Falcón et al. (2002) find that the non inclusion of a rotational support term in the FP can explain the observed offset of bulges w.r.t. ellipticals.

The FP results are generally interpreted as evidence that bulges are, on the whole, slightly younger than cluster ellipticals. By how much? When assuming homology and ignoring rotation, Falcón et al. (2002) derive bulge ages of around 10 Gyr if ellipticals are 12.5 Gyr old. This result is consistent with those obtained from colors and from line strengths. Optical colors suffer the well-known agemetallicity degeneracy. In bulges, dust in the disk only aggravates the problem. The degeneracy can however be partially broken by the combined use of optical and NIR colors, e.g. U - R vs. R - K or B - I vs. I - H (Bothum & Gregg 1990; Peletier & Balcells 1996; Peletier et al. 1999). U - R is sensitive to age and dust, while R - K is sensitive to dust and metallicity. Fitting single-stellar population (SSP) models to colors on dust-free lines of sight, Peletier et al. (1999) infer bulges ages above 10^{10} Gyr, at most about 2 Gyr younger than the ages of Coma ellipticals. Most importantly, no clearly young bulges are found in a sample of early- to intermediate-type bulges (Sbc galaxies do show slightly younger ages). Line-strength indices yield similar results; in an ongoing program of minor-axis spectroscopy of bulges, using $H\gamma$ to disentangle age from metallicity, Goudfrooij, Gorgas, & Jablonka (1999) also find bulge population ages slightly younger than cluster ellipticals, and with a similar age span as field ellipticals.

Dating bulge populations to answer who formed first, the bulge or the disk, is a subtle problem. Peletier & Balcells (1996) infer that bulges are older than the inner regions of the disks by at most $\Delta \log t = 0.11$ ($\Delta t = 3$ Gyr for $t_{disk} = 10$ Gyr), assuming equal metallicities, and by much less if bulge metallicities are higher.

One may argue that SSP models applied to local galaxy samples are too simplistic to resolve the small age differences between bulges and diks, but the results may not be too far off. The ages given above would put the bulk of the star formation in bulges and disks at redshifts $z \ge 1.5$, a result that is consistent with the onset of structurally mature disk galaxies at $z \sim 1$ (Lilly et al. 1998). A powerful avenue to improve these results will be to study epochs closer in time to the epoch when the bulge-disk structures assembled. This demands studying galaxy samples approaching z = 1, something now feasible with recourse to HST optical and NIR imaging (e.g. Ellis et al. 2001).

8 Formation models

8.1 Accretion

In a soft version of the merger origin proposed by CDM-based galaxy formation models, bulges may form/grow by accreting smaller structural units. Evidence for accretion comes from, e.g., orthogonal bulge kinematics $(\S 6)$. Orbital decay by dynamical friction will indeed feed the galaxy's central bulge. The question is whether the numbers add up: i.e. did satellites exist with the right numbers and the right masses for dynamical friction orbital decay to build up a bulge mass in a Hubble time?. Fu et al. (2003) investigate orbital decay of Super Star Clusters (SSC) to explain the formation of small, late-type bulges with cuspy cores. At the other end of the B/D spectrum, accretion formation models for large bulges were studied by Pfenniger (1993). He modeled the accretion of several satellites onto a disk-halo galaxy. The satellites end up at the core, while the disk thickens to a Sombrero-like shape. His model, with rigid satellites which do not lose mass, is probably simplistic; nevertheless, it highlights that bulges grown by accretion are not composed of stars from the accreted galaxies only, and that other mechanisms besides bar buckling instabilities may pump disk material up into a bulge-like distribution.

Aguerri, Balcells, & Peletier (2001) investigate the accretion hypothesis by checking whether bulges grown by accreting satellites follow the trend of Sérsic index n with B/D observed by APB95. They study whether the accretion of satellites onto model galaxies harboring exponential bulges provides not only additional mass to the bulge but also a structural change toward higher-n Sérsic profiles. The results of the N-body models are shown in Figure 1, with arrows tracing growth vectors for bulges in the n-B/D plane, together with the points from APB95. It is promising that the trends are the same, although growth of n appears steeper in the models. As it turns out, exponential profiles are very fragile to merging. Hence, it is unlikely that bulges with exponential profiles grew significantly through collisionless mergers. The models have several limitations. The disks thicken during satellite accretion, and rebuilding of a thin disk needs to be postulated (the thick disk left over after the accretion may be related to the thick disks of early-type disk galaxies). It is not clear how bulge growth via mergers plus rebuilding of the thin disk can explain the observed scaling of bulge and

disk parameters (§ 4.1). Accretion of satellites could explain the class of distorted, thick boxy bulges studied by Lütticke et al. (2000).

8.2 Coupled bulge-disk formation models

Van den Bosch (1998, 2000) included bulges in the Fall & Efstathiou (1980) theory of disk formation. Gas cooling inside a virialized halo is highly unstable and forms a central bulge component rather than a disk. When the bulge has grown sufficiently, its central potential allows subsequent gas to settle into an ordered disk. The stability condition determines a higher bulge-to-disk ratio at increasing formation redshift. This model broadly accounts for the ages of bulges and disks, and allows for the formation of a central bulging component without recourse to merging; the bulge stars did not dominantly form in disks as they do in the merger hypothesis.

9 Conclusions

The ability of the Sérsic model to describe the shapes of the surface brightness profiles of both bulges and ellipticals suggests that bulges and ellipticals belong to a single family of ellipsoidal galaxian components. The proximity of the FP of both bulges and ellipticals also emphasizes their similar structure. Merger models account for some of these properties. On the other hand, both the detailed structure and kinematics of some bulges of all Hubble types display properties more typical of thickened disks than of oblate spheroids. Kinematic studies of large, well-defined samples will be useful for determining the prevalence of disky "bulges" across the Hubble sequence and the bulge luminosity sequence. Once we know how to distinguish disky from classical spheroidal bulges, a new term might be desirable to refer to disky bulges.

Structural parameters and colors of bulges and disks are coupled, arguing against a clean separation of the epochs and formation mechanisms for bulges and disks. Population diagnostics show that populations in early-type bulges are old, with ages above 10^{10} Gyr, approaching those of cluster ellipticals. These two results place the assembly of disk-bulge galaxies at redshifts $z \ge 1.5$.

Acknowledgements: I would like to thank R. Peletier, A. Graham and P. Erwin for discussions and for comments on the manuscript.

References

Andredakis, Y. C., Peletier, R. F., & Balcells, M. 1995, MNRAS, 275, 874 (APB95)

Andredakis, Y. C. & Sanders, R. H. 1994, MNRAS, 267, 283

- Balcells, M., Graham, A. W., Domínguez-Palmero, L., Peletier, R. F. 2003a, ApJ, 582, L79 (B03)
- Balcells, M., Graham, A. W., Domínguez-Palmero, L., Peletier, R. F. 2003b, in preparation.

Balcells, M., Peletier, R. F. 1994, AJ, 107, 135

Marc Balcells: Spheroid and disk signatures in galaxy bulges

11

- Bertola, F., Corsini, E. M., Vega Beltrán, J. C., Pizzella, A., Sarzi, M., Cappellari, M., & Funes, J. G. 1999, ApJL, 519, L127
- Bender, R., Burstein, D., & Faber, S. M. 1992, ApJ, 399, 462
- Bothun, G. D. & Gregg, M. D. 1990, ApJ, 350, 73
- Bureau, M., Freeman, K. C. 1999, AJ, 118, 126
- Carollo, C. M., Stiavelli, M., Mack, J. 1998, AJ, 116, 68
- Caon, N., Capaccioli, M., & D'Onofrio, M. 1993, MNRAS, 265, 1013
- Carollo, C. M., Ferguson, H. C., Wyse, R. F. G. 1999, The formation of galactic bulges, (Cambridge:Cambridge U. Press)
- Courteau, S., de Jong, R. S., & Broeils, A. H. 1996, ApJL, 457, L73
- de Jong, R. S. 1996, A&A, 313, 45
- de Zeeuw, P. T. et al. 2002, MNRAS, 329, 513
- Djorgovski, S., de Carvalho, R., & Han, M.-S. 1988, ASP Conf. Ser. 4: The Extragalactic Distance Scale, 329
- Ellis, R. S., Abraham, R. G., Dickinson, M. 2001, ApJ, 551, 111
- Erwin, P., Vega Beltrán, J. C., Graham, A. W., Beckman, J. E. 2003, ApJ, submitted
- Faber, S. M., Dressler, A., Davies, R. L., Burstein, D., & Lynden-Bell, D. 1987, Nearly Normal Galaxies. From the Planck Time to the Present, 175
- Faber, S. M. et al. 1997, AJ, 114, 1771
- Falcón-Barroso, J., Balcells, M., Peletier, R. F., Vazdekis, A. 2003, A&A, submitted
- Falcón-Barroso, J., Peletier, R. F., & Balcells, M. 2002, MNRAS, 335, 741
- Fu, Y. N., Huang, J. H., Deng, Z. G. 2003, MNRAS, accepted.
- Gilmore, G. 1999, in *The Formation of Galactic Bulges*, eds. C. M. Carollo, H. C. Ferguson, R. F. G. Wyse, (Cambridge:Cambridge U. Press), 1
- González, A. C. 2003, PhD Thesis, University of Groningen
- Goudfrooij, P., Gorgas, J., & Jablonka, P. 1999, Ap&SS, 269, 109
- Graham, A. W. 2001, AJ, 121, 820 (G01)
- Graham, A. W. 2002, MNRAS, 334, 859
- Graham, A. & Colless, M. 1997, MNRAS, 287, 221
- Graham, A. W., Trujillo, I. & Caon, N. 2001, AJ, 122, 1707
- Hjorth, J. & Madsen, J. 1995, ApJ, 445, 55
- Kauffmann, G. 1996, MNRAS, 281, 487
- Kent, S. M. 1986, AJ, 93, 1301
- Kent, S. M., Dame, T. M., & Fazio, G. 1991, ApJ, 378, 131
- Khosroshahi, H. G., Wadadekar, Y., & Kembhavi, A. 2000a, ApJ, 533, 162
- Khosroshahi, H. G., Wadadekar, Y., Kembhavi, A., & Mobasher, B. 2000b, ApJ, 531, L103
- Kormendy, J. 1977, ApJ, 217, 406
- Kormendy, J. 1982, ApJ, 257, 75
- Kormendy, J. 1993, in IAU Symp. 153, Galactic Bulges, eds. H. B. Dejonghe & H. J. Habing (Kluwer: Dordrecht), 209
- Kormendy, J., Illingworth, G. I. 1982, ApJ, 256, 460
- Kuijken, K. & Merrifield, M. R. 1995, ApJL, 443, L13

- Lauer, T. R., et al. 1995, AJ, 110, 2622
- Lilly, S. J., et al. 1998, ApJ, 500, 75
- Lutticke, R., Dettmar, R.-J., Pholen, M. 2000, A&AS, 145, 405
- MacArthur, L. A., Courteau, S., Holtzman, J. A. 2003, ApJ, accepted
- Möllenhoff, C., & Heidt, J. 2001, A&A, 368, 16
- Peletier, R. F., Balcells, M. 1996, AJ, 111, 2238
- Peletier, R. F., Balcells, M., Davies, R. L., Andredakis, Y., Vazdekis, A., Burkert, A., & Prada, F. 1999, MNRAS, 310, 703
- Phillips, A. C., Illingworth, G. D., MacKenty, J. W., & Franx, M. 1996, AJ, 111, 1566
- Pfenniger, D. 1993, in *Galactic Bulges, IAU Symposium 153*, eds. H. Dehonghe & H. J. Habing (Kluwer: Dordrecht), 387
- Pfenniger, D., Norman, C. 1990, ApJ, 363, 391
- Ravindranath, S., Ho, L. C., Peng, C. Y., Filippenko, A. V., & Sargent, W. L. W. 2001, AJ, 122, 653
- Rest, A., van den Bosch, F. C., Jaffe, W., Tran, H., Tsvetanov, Z., Ford, H. C., Davies, J., & Schafer, J. 2001, AJ, 121, 2431
- Rich, R. M. 1988, AJ, 95, 828
- Sandage, A. & Bedke, J. 1994, *Carnegie Atlas of Galaxies*, Washington, DC: Carnegie Institution of Washington with The Flintridge Foundation, —c1994
- Shaw, M., Wilkinson, A., & Carter, D. 1993, A&A, 268, 511
- Seigar, M., Carollo, C. M., Stiavelli, M., de Zeeuw, P. T., & Dejonghe, H. 2002, AJ, 123, 184
- Sérsic, J. L. 1968, Atlas de Galaxias Australes (Córdoba:Observatorio Astronómico)
- Simien, F. & de Vaucouleurs, G. 1986, ApJ, 302, 564
- Trujillo, I., Aguerri, J. A. L., Gutiérrez, C. M., & Cepa, J. 2001, AJ, 122, 38
- Trujillo, I., Graham, A. W., & Caon, N. 2001, MNRAS, 326, 869
- van den Bosch, F. C. 1998, ApJ, 507, 601
- van den Bosch, F. C. 2000, ApJ, 530, 177
- Vazdekis, A. 1999, ApJ, 513, 224
- Vazdekis, A., Cenarro, A. J., Gorgas, J., Cardiel, N., Peletier, R. F. 2003, MNRAS, accepted
- Whitford, A. E. 1977, ApJ, 211, 527