RESONANT CONVERSION OF PHOTON MODES DUE TO VACUUM POLARIZATION IN A MAGNETIZED PLASMA: IMPLICATIONS FOR X-RAY EMISSION FROM MAGNETARS

Dong Lai and Wynn C. G. Ho

Center for Radiophysics and Space Research, Department of Astronomy, Cornell University, Ithaca, NY 14853

E-mail: dong, wynnho@astro.cornell.edu

Draft version November 24, 2018

ABSTRACT

It is known that vacuum polarization can modify the photon propagation modes in the atmospheric plasma of a strongly magnetized neutron star. A resonance occurs when the effect of vacuum polarization on the photon modes balances that of the plasma. We show that a photon (with energy $E \gtrsim$ a few keV) propagating outward in the atmosphere can convert from one polarization mode into another as it traverses the resonant density, $\rho_{\rm res} \simeq Y_e^{-1} \eta^{-2} (B/10^{14} \text{ G})^2 (E/1 \text{ keV})^2 \text{ g cm}^{-3}$, where Y_e is the electron fraction and $\eta \sim 1$ is a slowly-varying function of the magnetic field B. The physics of this mode conversion is analogous to the Mikheyev-Smirnov-Wolfenstein mechanism for neutrino oscillation. Because the two photon modes have vastly different opacities in the atmosphere, this vacuum-induced mode conversion can significantly affect radiative transport and surface emission from strongly magnetized neutron stars.

Subject headings: magnetic fields - radiative transfer - stars: neutron

1. INTRODUCTION

Soft gamma-ray repeaters (SGRs) and anomalous X-ray pulsars (AXPs) are enigmatic objects. It has been suggested that these are neutron stars (NSs) endowed with superstrong magnetic fields, $B \gtrsim 10^{14}$ G (see Thompson & Duncan 1996). Support for the "magnetar" hypothesis has come from several recent observations (e.g., Kouveliotou et al. 1998; Hulleman et al. 2000; Kaplan et al 2001; Kaspi et al. 2001; see Hurley 2000 for SGR review; Mereghetti 2000 for AXP review). Thermal radiation, attributable to surface emission at $T_{\rm eff} = (3-7) \times 10^6$ K, has already been detected in four of the five AXPs and in SGR 1900+14 (see Mereghetti 2000; Perna et al. 2001). These surface X-ray emissions can potentially reveal much about the physical conditions and true nature of SGRs and AXPs. Theoretical studies on the atmospheres and radiation spectra from magnetars are still in the early stages (see Ho & Lai 2001a and references therein).

In this paper, we are concerned with the effect of vacuum polarization on the radiative transport in the atmospheric plasma of strongly magnetized NSs. It is well known that in strong magnetic fields, vacuum polarization due to virtual e^+e^- pairs can modify the dielectric property of the plasma and the polarization of photon modes, thereby altering the radiative opacities (e.g., Adler 1971, Tsai & Erber 1975; Mészáros & Ventura 1979; Pavlov & Gnedin 1984; Heyl & Hernquist 1997; see Mészáros 1992 for review). Of particular interest is the "vacuum resonance" phenomenon, which occurs when the vacuum and plasma effects on the linear polarization of the modes cancel each other, giving rise to a "resonant" feature in the opacities (e.g., Pavlov & Shibanov 1979; Ventura et al. 1979). Recent works have begun to address this opacity effect of vacuum polarization on the radiation spectra from magnetars (Bezchastnov et al. 1996; Bulik & Miller 1997; Özel 2001). At a given density ρ (in g cm⁻³), the vacuum resonance is located at photon energy $E_V \simeq 1.0 (Y_e \rho)^{1/2} B_{14}^{-1} \eta$ keV, where $Y_e = Z/A$ is the electron fraction and $\eta \sim 1$ is a slowly-varying function of the magnetic field *B* [see eq. (11)]. Because E_V depends on ρ (which spans a wide range in the atmosphere), one expects that any spectral feature associated with E_V will be significantly spread out in the spectra of magnetars (Ho & Lai 2001b).

Here we study a new physical effect overlooked by all previous works: a photon propagating down the density gradient in the NS atmosphere can change from one polarization mode to another at the vacuum resonance. This conversion is particularly effective for photons with $E \gtrsim$ a few keV. The physics of such mode conversion is analogous to the Mikheyev-Smirnov-Wolfenstein (MSW) neutrino oscillation which is thought to take place in the Sun (e.g., Bahcall 1989; Haxton 1995)¹. We show that the mode conversion can dramatically affect radiative transport in magnetar atmospheres.

2. PHOTON MODES IN A MAGNETIZED ELECTRON-ION PLASMA INCLUDING VACUUM POLARIZATION

In a magnetized plasma + vacuum medium, the dielectric tensor $\boldsymbol{\epsilon}$ and inverse permeability tensor $\bar{\boldsymbol{\mu}}$ can be written as the sums of the usual plasma terms and the vacuum correction, i.e., $\boldsymbol{\epsilon} = \boldsymbol{\epsilon}^{(p)} + \Delta \boldsymbol{\epsilon}^{(v)}$, $\bar{\boldsymbol{\mu}} = \mathbf{I} + \Delta \bar{\boldsymbol{\mu}}^{(v)}$ (where **I** is the unit tensor). The plasma (electrons and ions) dielectric tensor $\boldsymbol{\epsilon}^{(p)}$ is given in, e.g. Shafranov (1967). The vacuum corrections can be written as

$$\Delta \boldsymbol{\epsilon}^{(v)} = (a-1)\mathbf{I} + q\hat{\mathbf{B}}\hat{\mathbf{B}}, \qquad \Delta \bar{\boldsymbol{\mu}}^{(v)} = (a-1)\mathbf{I} + m\hat{\mathbf{B}}\hat{\mathbf{B}}, \quad (1)$$

where $\hat{\mathbf{B}}$ is the unit vector along the magnetic field \mathbf{B} , and a, q, and m are functions of B. For $B \ll B_Q = m_e^2 c^3 / e\hbar = 4.414 \times 10^{13} \text{ G}$,

$$a = 1 - 2\delta, \ q = 7\delta, \ m = -4\delta, \text{ with } \delta = \left(\frac{\alpha}{45\pi}\right)b^2, \ (2)$$

¹ This adiabatic mode conversion is not to be confused with the physically different (and less drastic) effect of mode switching due to scattering (see Mészáros 1992), which has been included in previous works (e.g., Pavlov et al. 1995; Ho & Lai 2001a; Özel 2001).

where $\alpha = 1/137$ and $b \equiv B/B_Q$ (Adler 1971). For $B \gtrsim B_Q$, using the expansion in Heyl & Hernquist (1997) (see also Tsai & Erber 1975), we have

$$a \simeq 1 + \frac{\alpha}{2\pi} \left[1.195 - \frac{2}{3} \ln b - \frac{1}{b} (0.855 + \ln b) - \frac{1}{2b^2} \right] (3)$$

$$q \simeq -\frac{\alpha}{2\pi} \left[-\frac{2}{3}b + 1.272 - \frac{1}{b}(0.307 + \ln b) - \frac{0.7}{b^2} \right], \quad (4)$$

$$m \simeq -\frac{\alpha}{2\pi} \left[\frac{2}{3} + \frac{1}{b} (0.145 - \ln b) - \frac{1}{b^2} \right].$$
 (5)

An electromagnetic (EM) wave with a given frequency ω satisfies the wave equation

$$\nabla \times (\bar{\boldsymbol{\mu}} \cdot \nabla \times \mathbf{E}) = \frac{\omega^2}{c^2} \boldsymbol{\epsilon} \cdot \mathbf{E}.$$
 (6)

For normal modes propagating along the z-axis, with $\mathbf{E} \propto e^{ik_{\pm}z}$, this reduces to

$$-k_{\pm}^{2}\hat{z} \times [\bar{\boldsymbol{\mu}} \cdot (\hat{z} \times \mathbf{E}_{\pm})] = \frac{\omega^{2}}{c^{2}} \boldsymbol{\epsilon} \cdot \mathbf{E}_{\pm}, \qquad (7)$$

where the subscripts "±" specify the two modes ("plusmode" and "minus-mode"). Using the procedure of Mészáros & Ventura (1979; who neglected ions and considered the $b \ll 1$ limit), the mode eigenvector \mathbf{E}_{\pm} can be expressed explicitly: In the xyz coordinates with \mathbf{k} along the z-axis and \mathbf{B} in the x-z plane (such that $\hat{k} \times \hat{\mathbf{B}} =$ $\sin \theta_B \hat{y}$, where θ_B is the angle between \mathbf{k} and \mathbf{B}), we write $\mathbf{E}_{\pm} = \mathbf{E}_{\pm T} + E_{\pm z}\hat{z}$, and the transverse part is

$$\mathbf{E}_{\pm T} = \frac{1}{(1+K_{\pm}^2)^{1/2}} (iK_{\pm}, 1), \tag{8}$$

where

$$K_{\pm} = \beta \pm \sqrt{\beta^2 + r},\tag{9}$$

with $r = 1 + (m/a) \sin^2 \theta_B \simeq 1$, and (assuming $v \ll 1$)

$$\beta \simeq \frac{u_e^{1/2}(1-u_i)\sin^2\theta_B}{2\cos\theta_B} \left[1 - \frac{q+m}{v} \left(1 - u_e^{-1} \right) \right].$$
(10)

Here $u_e = (\omega_{Be}/\omega)^2$, $u_i = (\omega_{Bi}/\omega)^2$, $v = (\omega_p/\omega)^2$, and the electron cyclotron frequency ω_{Be} , the ion cyclotron frequency ω_{Bi} , and the electron plasma frequency ω_p are given by $\hbar\omega_{Be} = \hbar eB/(m_ec) = 1158 B_{14}$ keV, $\hbar\omega_{Bi} = \hbar Z eB/(Am_pc) = 0.6305 B_{14}$ keV, $\hbar\omega_p = \hbar (4\pi n_e c^2/m_e)^{1/2} = 28.71 (Y_e \rho_1)^{1/2}$ eV. We shall be interested in photon energies such that $u_e \gg 1$ and $v \ll 1$.

The standard way of classifying photon modes in a magnetized plasma (e.g., Mészáros 1992) relies on the value of $|K| = |E_x/E_y|$: the extraordinary mode (X-mode) has $|K| \ll 1$, and its **E** is mostly perpendicular to the \hat{k} -**B** plane; the ordinary mode (O-mode) has $|K| \gg 1$, and is polarized along the \hat{k} - $\hat{\mathbf{B}}$ plane. The advantage of such classification is that the X-mode and O-mode interact very differently with matter: the O-mode opacity is largely unaffected by the magnetic field, while the X-mode opacity is significantly reduced (by a factor of order ω^2/ω_{Be}^2) from the zero-field value. However, this classification becomes ambiguous when $|\beta| \leq 1$ ($|K| \sim 1$). Obviously, $\beta = 0$ for $\omega = \omega_{Bi}$. But even for general energies $(E \neq \hbar \omega_{Bi})$, a photon traveling in an inhomogeneous medium encounters $\beta = 0$ when the vacuum resonance (v = q + m) occurs, namely at the resonance density

$$\rho_{\rm res} = 0.964 \, Y_e^{-1} (B_{14} E_1)^2 \eta^{-2} \, {\rm g \ cm^{-3}}, \qquad (11)$$

where $E_1 = E/(1 \text{ keV})$ and $\eta = [3\delta/(q+m)]^{1/2}$ is a slowvarying function of $b \ [\eta = 1 \text{ for } b \ll 1 \text{ and } \eta \to (b/5)^{1/2} = 0.673 B_{14}^{1/2}$ for $b \gg 1$; η varies from 0.99 at $B_{14} = 1$ to 6.7 at $B_{14} = 100$].

Figure 1 shows the values of K_{\pm} and the refractive indices $n_{\pm} = ck_{\pm}/\omega$ for the plus and minus-modes near the resonance density. The plus-mode (minus-mode) manifests as O-mode (X-mode) at high densities but becomes X-mode (O-mode) at low densities. A natural question arises: how does the polarization state evolve as a photon traverses from the high density region through $\rho_{\rm res}$ to the low density region? Before we proceed, it is convenient to introduce the "mixing" angle θ_m via $\tan \theta_m = 1/K_+$, so that

$$\operatorname{an} 2\theta_m = \beta^{-1}, \qquad (12)$$

where we have used $r-1 \ll 1$. The eigenvectors of the modes are $\mathbf{E}_{+T} = (i \cos \theta_m, \sin \theta_m)$ and $\mathbf{E}_{-T} = (-i \sin \theta_m, \cos \theta_m)$. Clearly, at the resonance $\theta_m = 45^\circ$, the X-mode and O-mode are maximally "mixed".

3. MODE CONVERSION IN AN INHOMOGENEOUS PLASMA

If the density variation is sufficiently gentle, an O-mode photon created at high densities will remain on the K_+ -trajectory (Fig. 1) as it travels outward and will adiabatically convert into the X-mode after traversing the resonance density. This is analogous to the MSW mechanism for neutrino oscillation. To quantify this, we write the general, polarized EM wave with frequency ω traveling in the z-direction as

$$\mathbf{E}(z) = A_{+}\mathbf{E}_{+}e^{i\phi_{+}} + A_{-}\mathbf{E}_{-}e^{i\phi_{-}}, \qquad (13)$$

where $\phi_{\pm}(z) = \int^{z} k_{\pm} dz$. We shall adopt the WKB (or geometric optics) approximation, in which the A_{\pm} and \mathbf{E}_{\pm} vary on a length scale much longer than the photon wavelength. Substituting eq. (13) into eq. (6), using eq. (7) and the approximations $a - 1 \ll 1$ and $m \ll 1$, and then multiplying the resulting equation by \mathbf{E}_{+T}^{*} and \mathbf{E}_{-T}^{*} , respectively, we obtain the amplitude evolution equations

$$\begin{pmatrix} A'_{+} \\ A'_{-} \end{pmatrix} = \begin{bmatrix} -\frac{k'_{+}}{2k_{+}} & \frac{k_{-}}{k_{+}}\theta'_{m}e^{-i\Delta\phi} \\ -\frac{k_{+}}{k_{-}}\theta'_{m}e^{i\Delta\phi} & -\frac{k'_{-}}{2k_{-}} \end{bmatrix} \begin{pmatrix} A_{+} \\ A_{-} \end{pmatrix},$$
(14)

where ' stands for d/dz and $\Delta \phi = \phi_+ - \phi_-$. Neglecting the off-diagonal terms, we find $A_{\pm}(z) \propto |k_{\pm}(z)|^{-1/2}$, which is a standard WKB result. Defining $\mathcal{A}_{\pm} \equiv A_{\pm} e^{i\phi_{\pm}}$, we can cast eq. (14) into a form analogous to that of quantum mechanics:

$$i \begin{pmatrix} \mathcal{A}'_{+} \\ \mathcal{A}'_{-} \end{pmatrix} \simeq \begin{pmatrix} -\Delta k/2 & i\theta'_{m} \\ -i\theta'_{m} & \Delta k/2 \end{pmatrix} \begin{pmatrix} \mathcal{A}_{+} \\ \mathcal{A}_{-} \end{pmatrix}, \quad (15)$$

where $\Delta k = k_+ - k_-$, and we have subtracted a nonessential unity matrix and used $k_+ \simeq k_-$ and $|k'_{\pm}/k_{\pm}| \ll |k_{\pm}|$. Clearly, when $|\theta'_m| \ll |\Delta k/2|$, or

$$\gamma \equiv \left| \frac{(n_+ - n_-)\omega}{2\theta'_m c} \right| \gg 1, \tag{16}$$

the polarization vector will evolve adiabatically (e.g., a photon in the plus-mode will remain in the plus-mode). Using eqs. (12) and (10), we find

$$\theta'_m = -\frac{1}{2}\sin^2 2\theta_m \frac{u_e^{1/2}(1-u_i)\sin^2\theta_B}{2\cos\theta_B} \left(\frac{\rho_{\rm res}}{\rho}\right) \frac{\rho'}{\rho}.$$
 (17)

The difference in refractive indices of the two modes is

$$n_{+} - n_{-} \simeq -\frac{v \cos \theta_B}{u_e^{1/2} (1 - u_i) \sin 2\theta_m}.$$
 (18)

Clearly, the adiabaticity condition (16) is most easily violated at the resonance ($\theta_m = 45^\circ$). Evaluating eq. (16) at $\rho = \rho_{\rm res}$, we obtain

$$_{\rm res} = (E/E_{\rm ad})^3,$$
 (19)

$$E_{\rm ad} = 2.52 \, \left(\eta \, \tan \theta_B\right)^{2/3} |1 - u_i|^{1/3} \left(\frac{1 \, \rm cm}{H_\rho}\right)^{1/3} \, \rm keV,$$
(20)

where $H_{\rho} = |dz/d \ln \rho|$ is the density scale height along the ray (evaluated at $\rho = \rho_{\rm res}$). For an ionized hydrogen atmosphere, $H_{\rho} \simeq 2kT/(m_pg\cos\theta) = 1.65 T_6/(g_{14}\cos\theta)$ cm, where $T = 10^6T_6$ K is the temperature, $g = 10^{14}g_{14}$ cm s⁻² is the gravitational acceleration, and θ is the angle between the ray and the surface normal. Thus, for $E \gtrsim$ $2E_{\rm ad}$, resonant conversion between X-mode and O-mode is essentially complete; for $E \leq 0.5E_{\rm ad}$, a photon will "jump" across the adiabatic curves (Fig. 1), and an Xmode (O-mode) will remain an X-mode (O-mode) in passing through the resonance. In general, the jump probability can be calculated with the Landau-Zener formula

$$P_{\rm jump} = e^{-\pi\gamma_{\rm res}/2} \tag{21}$$

(see Haxton 1995). The width of the resonance region can be estimated by considering $|\beta| = 1$ as defining the edge of the resonance; this gives

$$(\Delta z)_{\rm res} \simeq 1.7 \times 10^{-3} |1 - u_i|^{-1} \frac{\cos \theta_B}{\sin^2 \theta_B} \left(\frac{E_1}{B_{14}}\right) H_{\rho}, \quad (22)$$

which is much smaller than the photon mean-free path.

4. IMPLICATIONS FOR SURFACE EMISSION FROM MAGNETARS

To understand qualitatively the effects of vacuum polarization (and mode conversion, in particular) on the radiation spectra from magnetar atmospheres, we begin by estimating the location of the decoupling layer (at which the optical depth is 2/3) for photons of different energies and polarizations. For simplicity, we neglect scattering and consider fully-ionized H atmospheres.

First, let us turn off the vacuum polarization and proton effects. The free-free absorption opacity can be written as $\kappa = \kappa_0 \xi$, where $\kappa_0 = 9.3 \rho_1 T_6^{-1/2} E_1^{-3} G \,\mathrm{cm}^2 \mathrm{g}^{-1}$ (with $G = 1 - e^{-E/kT}$) is the zero-field opacity and $\xi \sim 1$ for the O-mode and $\xi \sim u_e^{-1}$ for the X-mode (we set the Gaunt factor to unity). Hydrostatic equilibrium yields the column density $y \simeq 0.83 \rho_1 T_6 \mathrm{g \ cm}^{-2}$ (for $g_{14} = 2$). The decoupling densities of the two modes are then $\rho_0^{(\mathrm{nv})} \simeq$ $0.42 T_6^{-1/4} E_1^{3/2} G^{-1/2} \mathrm{g \ cm}^{-3}$ and $\rho_X^{(\mathrm{nv})} \simeq \rho_O u_e^{1/2}$ [see Fig. 2; the superscript "(nv)" stands for "no vacuum"; note that we have treated the temperature as a constant; this a good approximation when estimating the decoupling density since T varies by only a factor of a few while ρ varies by many orders of magnitude above the decoupling layer]. The X-mode photons emerge from deeper in the atmosphere, and thus they are the main carriers of the X-ray flux.

Next we include vacuum polarization and protons, but turn off mode conversion (e.g., X-mode remains X-mode across the vacuum resonance). The decoupling density ρ_O for the O-mode is still $\rho_O^{(nv)}$. For the X-mode, when $\rho_X^{(nv)} \gtrsim \rho_{res}$, or

$$E \lesssim E_{c2} \simeq 63 T_6^{-1/6} (B_{14}/\eta^2)^{-2/3} \text{ keV},$$
 (23)

the photons created at $\rho_X^{(\mathrm{nv})}$ will encounter the resonance, near which the X-mode opacity is greatly enhanced; thus the decoupling density $\rho_X^{(\mathrm{nc})}$ ["(nc)" stands for "no conversion"] will be smaller than $\rho_X^{(\mathrm{nv})}$ (see Fig. 2; for $E \gtrsim E_{c2}$, $\rho_X^{(\mathrm{nc})}$ is close but not equal to $\rho_X^{(\mathrm{nv})}$ because the opacity is modified slightly by the vacuum effect even away from the resonance). In fact, the optical depth across resonance region (say $0.9 < \rho/\rho_{\mathrm{res}} < 1.1)^2$ is a factor $\sim u_e^{1/2}$ larger than that of the non-resonant region ($\rho \lesssim 0.9\rho_{\mathrm{res}}$). Thus, as E decreases below E_{c2} , we expect $\rho_X^{(\mathrm{nc})}$ to follow closely ρ_{res} , until E drops below another critical energy E_{c1} (see Fig. 2), which is set by $\Delta \tau \simeq 2/3$, or

$$E_{c1} \simeq 6 T_6^{-1/4} B_{14}^{-3/2} \eta^2 \text{ keV}$$
 (24)

(the numerical prefactor 6 is for $\theta_B = 45^{\circ}$). Below E_{c1} , we find that $\rho_X^{(\rm nc)}$ becomes close to $\rho_X^{(\rm nv)}$ again, except for the proton cyclotron feature at $E_{Bi} = 0.63 B_{14}$ keV (studied previously by Ho & Lai 2001a and Zane et al. 2001).

Now consider the effect of mode conversion at the vacuum resonance. For $E > 1.3 E_{\rm ad}$, adiabatic mode conversion is nearly complete $(P_{\rm jump} < 3\%)$. The O-mode photons traveling from high densities through $\rho_{\rm res}$ are converted to X-mode photons, which then freely stream out of the atmosphere. Thus for $1.3 E_{\rm ad} \leq E \leq E_{c2}$, the effective decoupling density for X-mode is $\rho_X = \rho_{\rm res}$. For $E \geq E_{c2}$, vacuum resonance occurs inside both the X and O-mode decoupling layers, and therefore $\rho_X \simeq \rho_X^{(\rm nv)}$. For $E \ll E_{\rm ad}$, mode conversion is ineffective, and thus $\rho_X = \rho_X^{(\rm nc)}$. Around $E_{\rm ad}$, the X-mode photons are emitted from both $\rho_X^{(\rm nc)}$ (with probability $P_{\rm jump}$) and $\rho_{\rm res}$ [with probability $(1 - P_{\rm jump})$]. To translate Fig. 2 into emergent spectra from NS

To translate Fig. 2 into emergent spectra from NS atmospheres, we need to know the temperature profile $T(\rho)$. Obviously, $T(\rho)$ can only be determined from self-consistent atmosphere modeling, and different photon decoupling behaviors will give rise to different temperature profiles. This is beyond the scope of this paper. Here, for illustrative purposes, we consider a fixed temperature profile, obtained from the $B = 10^{14}$ G, $T_{\rm eff} = 5 \times 10^6$ K, hydrogen atmosphere model (which includes the proton effect but not vacuum polarization) of Ho & Lai (2001a; see Fig. 4 in that paper); this profile is strongly non-Eddington, showing a mild plateau around $\rho = 2 - 20$ g cm⁻³ (T_6 varies from 3.5 to 3.7), as a result of radiative transport by two modes with vastly different opacities. Given this $T(\rho)$, we calculate the emergent spectral flux by $F_{\nu} \simeq (\pi/2) \{B_{\nu}[T(\rho_X)] + B_{\nu}[T(\rho_O)]\}$, where

² The X-mode opacity is $\kappa = \kappa_0 \xi$, with $\xi = \sin^2 \theta_B / (2\beta)^2 + u_e^{-1}$ for $|\beta| \gg 1$ and $\xi = \sin^2 \theta_B / 2$ for $|\beta| \ll 1$ (see Ho & Lai 2001a). For $|x| \equiv |\Delta \rho / \rho_{\rm res}| \lesssim 0.1$, we have $\beta \sim u_e^{1/2} x$. Thus $\xi \sim 1 / (u_e x^2)$ for $u_e^{-1/2} \ll |x| \lesssim 0.1$ and $\xi \sim 1$ for $|x| \ll u_e^{-1/2}$ (for typical θ_B 's). Note that the $|x| \lesssim 2u_e^{-1/2}$ region contributes most to $\Delta \tau$.

 $B_{\nu}(T)$ is the Planck function and ρ_X , ρ_O are given as in Fig. 2. In the case of partial mode conversion, we replace $B_{\nu}[T(\rho_X)]$ by $(1 - P_{\text{jump}})B_{\nu}[T(\rho_{\text{res}})] + P_{\text{jump}}B_{\nu}[T(\rho_X^{\text{inc}})]$. Figure 3 shows the results for the different cases discussed in the previous paragraphs. We see that the vacuum polarization reduces the flux in the energy band $E_{\rm ad} \leq E \leq E_{c2}$. Part of the depletion in Fig. 3 is caused by our assumption of fixed temperature profile (e.g., the heavy-solid curve and the dashed curve have different total fluxes), but Fig. 3 is indicative of the potentially important effects of vacuum polarization (and mode conversion) on the radiation spectra from magnetars.

- Adler, S.L. 1971, Ann. Phys., 67, 599
- Bahcall, J. 1989, Neutrino Astrophysics (Cambridge Univ. Press: Cambridge)
- Cambridge)
 Bezchastnov, V.G., Pavlov, G.G., Shibanov, Yu.A., & Zavlin, V.E.
 1996, in Gamma-Ray Bursts, AIP Conf. Proc. Ser. vol. 384, eds.
 C. Kouveliotou et al. (AIP, NY), p. 907
 Bulik, T. & Miller, M.C. 1997, MNRAS, 288, 596

- Haxton, W.C. 1995, ARAA, 33, 459 Heyl, J.S. & Hernquist, L. 1997, Phys. Rev. D, 55, 2449

- Ho, W.C.G. & Lai, D. 2001a, MNRAS, 327, 1081 Ho, W.C.G. & Lai, D. 2001b, in preparation Hulleman, F., van Kerkwijk, M.H., & Kulkarni, S.R. 2000, Nature,
- 408, 689 Hurley, K. 2000, in Gamma-Ray Bursts (AIP Conf. Proc. 526), eds.
- R.M. Kippen, R.S. Mallozzi, & G.J. Fishman (New York: AIP)
 Kaplan, D.L., et al. 2001, ApJ, 556, 399
 Kaspi, V.M., Gavriil, F.P., Chakrabarty, D., Lackey, J.R., & Muno, M.P., 2001, ApJ, 558, 253
 Kouveliotou, C. et al. 1998, Nature, 393, 235

For $\rho_O^{(\mathrm{nv})} \gtrsim \rho_{\mathrm{res}}$, i.e., $B_{14} \lesssim 0.66 \, Y_e^{1/2} E_1^{-1/4}$, the vacuum resonance occurs outside the O and X-mode decoupling layers, thus the total spectral flux $(F_X + F_O)$ is largely unaffected by the vacuum resonance, although the polarization will still be affected.

Previous studies (e.g., Ozel 2001; see footnote 1) neglected adiabatic mode conversion as discussed in this paper. We expect that including this effect in the radiative transport would produce a qualitatively different spectrum for magnetars (see Ho & Lai 2001b for details).

This work is supported in part by NASA grant NAG 5-8484 and an Alfred P. Sloan fellowship to D.L.

REFERENCES

- Mereghetti, S. 2000, in The Neutron Star-Black Hole Connection (NATO ASI) (astro-ph/9911252)
- Mészáros, P. 1992, High Energy Radiation from Magnetized Neutron Stars (The Univ. of Chicago Press: Chicago) Mészáros, P. & Ventura, J. 1979, Phys. Rev. D19, 3565

- Özel, F. 2001, ApJ, in press (astro-ph/0103227) Pavlov, G.G. & Gnedin, Y.N. 1984, Sov. Sci. Rev. E, 3, 197 Pavlov, G.G. & Shibanov, Yu.A. 1979, Sov. Phys. JETP, 49, 471 Pavlov, G.G., Shibanov, Yu.A., Zavlin, V.E., & Meyer, R.D. 1995,
- in Lives of the Neutron Stars, eds. M.A. Alpar, U. Kiziloglu, & J. van Paradijs (Boston: Kluwer Academic)
- Van Falanjs (Boston: Ruwer Readenne)
 Perna, R., Heyl, J.S., Hernquist, L.E., Juett, A.M., & Chakrabarty, D. 2001, ApJ, 557, 18
 Shafranov, V.D. 1967, in "Reviews of Plasma Physics," vol. 3, ed. M.A. Leontovich (New York: Consultants Bureau)
 Thompson, C. & Duncan, R.C. 1996, ApJ, 473, 322
 Tasi, W. & Faker, T. 1075, Dava Bar, D12, 1122

- Tionipson, C. & Duncai, R.C. 1996, ApJ, 473, 522
 Tsai, W. & Erber, T. 1975, Phys. Rev. D12, 1132
 Ventura, J., Nagel, W., & Meszaros, P. 1979, ApJ, 233, L125
 Zane, S., Turolla, R., Stella, L., & Treves, A. 2001, ApJ, in press (astro-ph/0103316)

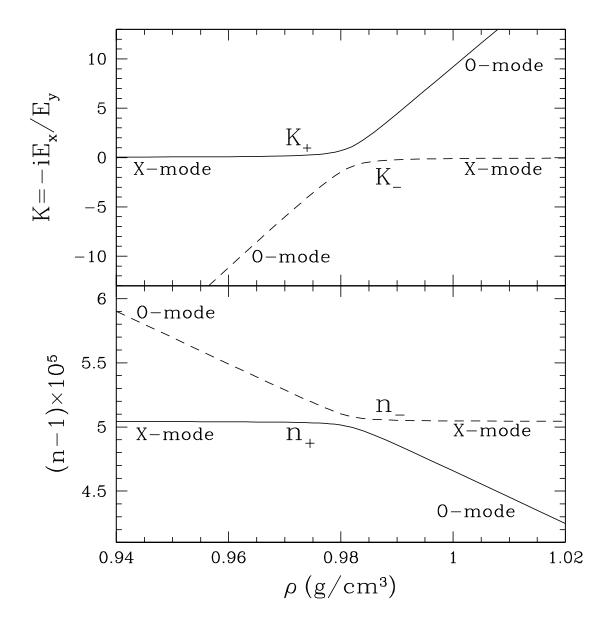


FIG. 1.— The polarization parameters (upper panel) and refractive indices (lower panel) of photon modes as functions of density near the vacuum resonance for $B_{14} = 1$, E = 1 keV, $Y_e = 1$, and $\theta_B = 45^{\circ}$.

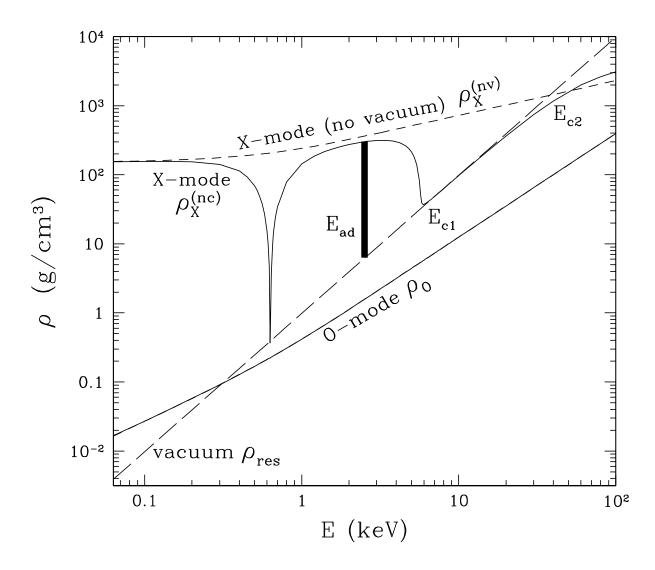


FIG. 2.— The decoupling densities (at which $\tau = 2/3$) of different polarization modes as a function of photon energy for $B_{14} = 1$, $\theta_B = 45^{\circ}$, and $T \simeq 5 \times 10^6$ K. The solid lines show the case when vacuum polarization is included but mode conversion is turned off; the short-dashed line shows the case when the vacuum polarization and proton effects are turned off (note ρ_O is unaffected by vacuum effect); the long-dashed line shows the vacuum resonance density. The thick vertical line corresponds to the critical energy E_{ad} for adiabatic mode conversion.

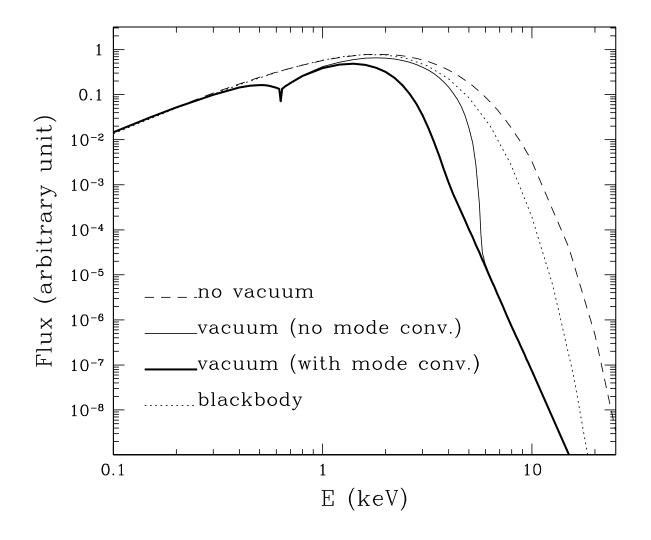


FIG. 3.— Spectral fluxes from NS atmospheres at $B_{14} = 1$. All models assume the same temperature profiles based on the $T_{\text{eff}} = 5 \times 10^6$ K model of Ho & Lai (2001a). Note that the results are deduced from Fig. 2 (see text) and are qualitative; they serve to illustrate the effects of vacuum polarization and mode conversion.