On the Dynamic Stability of Cool Supergiant Atmospheres

A. Lobel

Harvard-Smithsonian Center for Astrophysics, 60 Garden Street, Cambridge MA 02138 (alobel@cfa.harvard.edu)

ABSTRACT

We have developed a new formalism to compute the thermodynamic coefficient Γ_1 in the theory of stellar and atmospheric stability. We generalize the classical derivation of the first adiabatic index, which is based on the assumption of thermal ionization and equilibrium between gas and radiation temperature, towards an expression which incorporates photo-ionization due to radiation with a temperature $T_{\rm rad}$ different from the local kinetic gas temperature. Our formalism considers the important non-LTE conditions in the extended atmospheres of supergiant stars. An application to the Kurucz grid of cool supergiant atmospheres demonstrates that models with $T_{\rm rad} \simeq T_{\rm eff}$ between 6500 K and 7500 K become most unstable against dynamic perturbations, according to Ledoux' stability integral $<\Gamma_1>$. This results from Γ_1 and $<\Gamma_1>$ acquiring very low values, below 4/3, throughout the entire stellar atmosphere, which causes very high gas compression ratios around these effective temperatures. Based on detailed NLTE-calculations, we discuss atmospheric instability of pulsating massive yellow supergiants, like the hypergiant ρ Cas (Ia⁺), which exist in the extension of the Cepheid instability strip, near the Eddington luminosity limit.

Subject headings: instabilities — stars: atmospheres — stellar dynamics — pulsations — supergiants — stars: variables: hypergiants — Cepheids

1. Introduction

The atmospheres of cool massive supergiants are unstable, which causes pulsationvariability, strongly developed large-scale atmospheric motion fields, excessive mass-loss, and extended circumstellar envelopes. One of the best studied examples of these very luminous supergiants is the yellow hypergiant ρ Cas (F2–G Ia⁺). This evolved star exhibits stable pulsation (quasi-) periods of 300–500 d.

Although the κ - and γ -mechanisms have been identified as the main cause for driving pulsations of the less luminous high-gravity atmospheres of Cepheids, little is known about the efficiency of these effects for the much more extended and tenuous atmospheres of cool massive supergiants. In detailed calculations of the first generalized adiabatic index Γ_1 , Lobel et al. (1992) (paper I) found that this quantity assumes very small values, below 4/3, in low-gravity model atmospheres with 5000 K $\leq T_{\rm eff} \leq 8000$ K, primarily due to the partial thermal ionization of hydrogen. Stothers & Chin (1999) recently suggested that enhanced mass-loss due to ionization-induced dynamical instability of the outer envelope of luminous supergiants which evolve redwards, would terminate their redward movement, and provide an explanation for an observational lack of yellow and red supergiants with $\log(L_*/L_{\odot}) \geq 6.0$.

However, the major problem for evaluating supergiant dynamic (in)stability, based on detailed calculations of Γ_1 , is the breakdown of LTE conditions in these very extended atmospheres. The importance of NLTE ionization- and excitation-conditions is evident from modeling the spectra of these stars, which are formed in conditions of very small gravity acceleration. The local ionization equilibrium is strongly determined by the stellar radiation field, which determines important thermodynamic quantities such as the heat capacities, and the related mechanic compressibility of these atmospheres.

In this paper we develop, for the first time, a self-consistent thermodynamic formalism which accounts for departures from LTE for the calculation of Γ_1 . This goal is accomplished by introducing the temperature of the radiation field as an independent state variable which can differ from the local kinetic gas temperature. We discuss in Sect. 2 the departure from thermal ionization equilibrium by an incident and diluted stellar radiation field in the Eddington approximation. Section 3 provides a historical overview of the development of the theory of the adiabatic indices. The complete analytical expressions for the computation of Γ_1 and the heat capacities in mixtures of monatomic gas, interacting with radiation are given in Sect. 4. We account for departures from LTE conditions due to the interaction of matter and radiation, by evaluating the thermodynamic quantities accordingly. Section 5 presents a discussion of the effects of NLTE conditions on Γ_1 in cool supergiants. These detailed NLTE calculations of Γ_1 are applied in Sect. 7, to evaluate their dynamic stability according Ledoux' stability integral $\langle \Gamma_1 \rangle$ for radial fundamental mode oscillations (Sect. 6). We apply our calculations to a new (Kurucz) grid of cool supergiant model atmospheres, which we compute down into the stellar envelope. We will demonstrate that NLTE-ionization of hydrogen strongly enhances the destabilization of supergiant atmospheres with 6500 K $\leq T_{\rm eff}$ \leq 7500 K. For models towards smaller gravity acceleration the stability integral decreases.

and the destabilizing regions occur at lower densities over a larger geometric fraction of the atmosphere. A discussion of these results in relation to pulsation driving in yellow hypergiants, and atmospheric instability regions recently identified in the upper portion of the HR-diagram by de Jager & Nieuwenhuijzen (1997), is given in Sect. 8. The conclusions of this theory and application are listed in Sect. 9.

2. Non-LTE ionization

In the atmospheres of supergiants the ionization balance of tenuous gas is not solely determined by a collisional equilibrium according the Saha-equation. Significant departures from thermal (equilibrium) ionization occur due to photo-ionization by an incident radiation field. The local ionization state then becomes dependent of both kinetic gas temperature, and the temperature of the radiation field. For example, stellar UV radiation strongly influences the Balmer continuum in hot stars. In deeper atmospheric layers, where the atmosphere is sufficiently optically thick for all wavelengths, both temperatures thermalize, and the equilibrium radiation field assumes an intensity distribution determined by the local kinetic gas temperature. In the upper layers the radiation field dilutes with distance from a point in the atmosphere where the gas becomes sufficiently optically thin, and the radiation temperature decouples from the local thermodynamic conditions.

2.1. Eddington approximation

A comprehensive description of partially ionized systems which deviate from equilibrium, due to a radiation field of temperature $T_{\rm rad}$, not in equilibrium with the electron Maxwell distribution of temperature $T_{\rm e}$, is given in Elwert (1952). All particle components (neutrals, ions and electrons) are assumed to be in a Maxwell distribution. For the calculation of ionization fractions, this statistical theory assumes that the detailed balance between collisional and/or radiative ionization, and recombination processes applies. It enables to express the ionization fractions through a departure coefficient b from the Saha equilibrium (also the 'NLTE Saha-equation'), which can be evaluated using a reduced form of the collision ionization cross-section and, for the photo-ionization coefficient, a diluted Planck distribution with a cross-section obtained from quantum-mechanical calculations. The Elwert-equation is given by:

$$\frac{n_{j+1} n_{\rm e}}{n_j} = \left(\frac{n_{j+1} n_{\rm e}}{n_j}\right)_{\rm Saha} \frac{1}{b_j},\tag{1}$$

where n_j denotes the number density of particles in the *j*-th ionization stage, and n_e is the electron number density. The Saha-Boltzmann equation for thermal ionization form the *r*-th excitation level is:

$$\left(\frac{n_{j+1} n_{\rm e}}{n_j}\right)_{\rm Saha} = 2 \, \frac{u_{j+1}}{u_j} \frac{g_{r,j+1}}{g_{r,j}} \left(\frac{2\pi m_{\rm e} \, k \, T_{\rm e}}{h^2}\right)^{\frac{3}{2}} \exp\left(-\frac{I_j - \chi_{r,j}}{k \, T_{\rm e}}\right) \,, \tag{2}$$

with the partition function $u_j = \sum_{r=0}^{\infty} g_{r,j} \exp\left(-\frac{\chi_{r,j}}{kT_e}\right)$, and I_j the ionization energy from the ground state. $\chi_{r,j}$ is the excitation energy of level r and $g_{r,j}$ its statistical weight. h is the Planck constant and the other symbols have their usual meaning. The departure coefficient (for ionization from the ground level) in Eq. (1) is:

$$b_{j} = \frac{1 + \frac{B}{A n_{\rm e}} \frac{1}{y_{\rm e}^{\frac{1}{2}}} F(y_{\rm e}, y_{\rm e})}{1 + W \frac{B}{A n_{\rm e}} \frac{y_{\rm e}^{\frac{1}{2}}}{y_{\rm rad}} \exp(y_{\rm e} - y_{\rm rad}) F(y_{\rm e}, y_{\rm rad})},$$
(3)

with the function:

$$F(y_{\rm e}, y_{\rm rad}) \simeq \frac{\left(1 - \frac{1}{y_{\rm rad}}\right)}{\left(1 - \frac{2}{y_{\rm e}}\right)},\tag{4}$$

where we denote; $y_{\rm e} = I_j/(k T_{\rm e})$ and $y_{\rm rad} = I_j/(k T_{\rm rad})$. A and B are constants which depend on the ionization energy, the Thompson cross-section, and the Bohr radius. Note that Eq. (2) depends only on the kinetic gas temperature $T_{\rm e}$, whereas Eq. (1) is dependent of $T_{\rm rad}$ as well. The dilution factor with geometric height d from the stellar surface R_{\star} is:

$$W(z) = 1/2 \left(1 - \sqrt{1 - 1/z^2}\right), \tag{5}$$

where $z=d/R_{\star}$. At the surface z=1, the dilution factor W(z=1)=1/2, because a gas particle is irradiated at most by half the stellar hemisphere.

Ecker (1978) distinguished two important conditions of partial ionization from the general equation (1), based on a critical electron density n_c , which is a function of the kinetic temperature, and the ratio of the radiation and kinetic temperature:

$$n_{\rm c}(T_{\rm e}, T_{\rm rad}/T_{\rm e}) = \frac{B}{A} \frac{y_{\rm e}^{\frac{1}{2}}}{y_{\rm rad}} \exp(y_{\rm e} - y_{\rm rad}) F(y_{\rm e}, y_{\rm rad}) \,. \tag{6}$$

i. The Corona case assumes that the radiation density is so small that photo-ionization is negligible in comparison with electron collision-ionization, and the electron density is still so small that three-body recombination is negligible in comparison with radiative recombination:

$$n_{\rm c}(T_{\rm e}, 1) \gg n_{\rm e} \gg W \, n_{\rm c}(T_{\rm e}, T_{\rm rad}/T_{\rm e}) \,.$$
 (7)

Hence the departure coefficient can be approximated by:

$$b_j \simeq \frac{B}{A n_{\rm e}} \frac{1}{y_{\rm e}^{\frac{1}{2}}} F(y_{\rm e}, y_{\rm e}) = \frac{n_{\rm c}(T_{\rm e}, 1)}{n_{\rm e}},$$
(8)

which demonstrates that for coronal conditions the plasma becomes 'under'-ionized to a degree smaller than the Saha-equilibrium, and for which the ionization fraction becomes independent of the local electron number density, since it cancels out in Eq. (1) with Eq. (8).

ii. The Eddington case assumes that the electron density is so small that ionization is dominated by photo-ionization, and three-body recombination is dominated by radiative recombination:

$$n_{\rm c}(T_{\rm e}, 1) \gg n_{\rm e}$$
 and $W n_{\rm c}(T_{\rm e}, T_{\rm rad}/T_{\rm e}) \gg n_{\rm e}$. (9)

Hence, the departure coefficient can be approximated by:

$$b_j \simeq \frac{1}{W} \frac{y_{\rm rad}}{y_{\rm e}} \exp(y_{\rm rad} - y_{\rm e}) \frac{F(y_{\rm e}, y_{\rm e})}{F(y_{\rm e}, y_{\rm rad})}$$
(10)

$$= \frac{1}{W} \frac{T_{\rm e}}{T_{\rm rad}} \exp\left(\frac{I_j}{k} \left(\frac{1}{T_{\rm rad}} - \frac{1}{T_{\rm e}}\right)\right) \frac{\left(1 - \frac{kT_{\rm e}}{I_j}\right)}{\left(1 - \frac{kT_{\rm rad}}{I_j}\right)}.$$
(11)

Note that for these conditions of relatively low electron density and high radiation density, the ionization fraction still depends on the electron temperature through the radiative recombination mechanism.

2.2. Governing ionization equation

For our calculation of Γ_1 in the atmospheres of supergiants we consider the Eddington approximation, for which photo-ionization dominates collisional ionization. The departures from LTE become very large in low density, optically thin, regions. Because of the radial variation of the local temperature and the wavelength variation of the opacity sources, the emitted spectrum departs from a blackbody at any particular temperature. However, for $T_{\rm eff}$ above 4000 K, the local gas density and temperature are only weakly determined by the ambient radiation field, because important molecular opacity sources remain limited for these conditions. For our calculations we can assume that the stellar radiation field in the atmosphere where $\tau_{\rm Ross} < 2/3$ (i.e. above R_{\star}), can be approximated by the effective temperature; $T_{\rm rad} \simeq T_{\rm eff}$. For 'grey' atmospheres in radiative equilibrium, the color (surface brightness or radiation) temperature is $0.811 \times T_{\rm eff}$ (Woolley & Stibbs 1953). We also consider non-LTE ionization conditions in atmospheric regions where $\tau_{\text{Ross}} < 2/3$, with T_{e} and T_{rad} below 20,000 K, for ionization energies I_j in excess of 7 eV. Hence, the trailing factor at the right-hand side of Eq. (11) approaches unity or:

$$b_j \simeq \frac{1}{W} \frac{T_{\rm e}}{T_{\rm rad}} \exp\left(\frac{I_j}{k} \left(\frac{1}{T_{\rm rad}} - \frac{1}{T_{\rm e}}\right)\right)$$
 (12)

It represents a more tractable expression for our further derivation of important thermodynamic derivatives in Sect. 4.2. The NLTE-Saha equation in the Eddington approximation is hence obtained from Eq. (1), Eq. (2), and Eq. (12), for single ionization (j=0-1) from the ground level (or $\chi_{r,j} = 0$) of element *i*:

$$\frac{n_i n_{\rm e}}{n_0} = 2 W \frac{u_{1,i}}{u_{0,i}} \left(\frac{2\pi m_{\rm e} k T_{\rm rad}}{h^2}\right)^{\frac{3}{2}} \exp\left(-\frac{I_i}{k T_{\rm rad}}\right) \left(\frac{T_{\rm e}}{T_{\rm rad}}\right)^{\frac{1}{2}}.$$
(13)

Eddington (1926) first considered ionization of the interstellar medium due to ionizing radiation from nearby stars, and obtained:

$$\frac{n_i n_{\rm e}}{n_0} = 2 W \frac{u_{1,i}}{u_{0,i}} \left(\frac{2\pi m_{\rm e} \, k \, T_{\rm rad}}{h^2}\right)^{\frac{3}{2}} \exp\left(-\frac{I_i}{k \, T_{\rm rad}}\right) \,, \tag{14}$$

with $T_{\rm rad}$ of the order of the effective temperatures of stellar atmospheres. The factor at the right-hand side of Eq. (13), $(T_{\rm e}/T_{\rm rad})^{\frac{1}{2}}$ is due to thermal motions, and first appears in Rosseland (1936). Strömgren (1948) gave a further refinement of Eq. (13) for photo-ionization from the ground state, which includes recombinations onto energy levels above the ground level. Weymann (1962) applied Eq. (13) in a study of the ionization equilibrium in the upper atmosphere of the supergiant α Ori (M2 Iab), where $T_{\rm e} \leq 5500$ K. Similar applications to the wind conditions of stellar chromospheres are for example given in Hartmann & McGregor (1980).

We conclude this section by emphasizing that the condition of detailed balance, for photo-ionizations by an equal number of recombinations (per unit volume and unit time) in the Eddington approximation, is required for applying Eq. (13). Next to the condition of detailed balance, our calculations of thermodynamic quantities also require that the kinetic temperatures of the neutrals, ions, and electrons thermalize on a time-scale shorter than the characteristic time-scale of heat exchange within the fluid; i.e. due to an atmospheric temperature gradient. The proton-electron relaxation-time (Spitzer 1972) is:

$$t_{\rm s}({\rm p,e}) = \frac{3 \, m_{\rm p} \, (2\pi)^{\frac{1}{2}} \, (k \, T_{\rm e})^{\frac{3}{2}}}{8 \, \pi \, m_{\rm e}^{\frac{1}{2}} \, n_{\rm e} \, Z_{\rm p}^2 \, e^4 \ln \Lambda} = \frac{503 \, A_{\rm p} \, T_{\rm e}^{\frac{3}{2}}}{n_{\rm e} \, Z_{\rm p}^2 \, \ln \Lambda} \, \text{sec.} \,, \tag{15}$$

where $Z_{\rm p} = 1$ the proton charge number, e the electron charge and $A_{\rm p}$ the proton mass $m_{\rm p}$ in atomic units ($\simeq 1$). For 2×10^3 K $\leq T_{\rm e} \leq 2 \times 10^4$ K, in the atmospheres of supergiants, where $n_{\rm e} \sim 10^{12}$ cm⁻³, and which are mainly composed of hydrogen, we compute for $\ln \Lambda \simeq 10$ (as tabulated in Spitzer 1962), that large hydrodynamic perturbations of the local state variables should not occur on time scales shorter than 9×10^{-7} s $\leq t_{\rm s} \leq 5 \times 10^{-6}$ s, or on characteristic length scales smaller than $V_{\rm flow} \times t_{\rm s}$. Equilibrium thermodynamic conditions can for example not establish within the thin layer trailing strong shock waves, where the electron temperature departs from the heavy particle gas temperature, or by the presence of strong electro-magnetic fields which can separate the neutral and charged particle temperatures of a tenuous plasma.

3. Stellar stability coefficients

Eddington (1918, 1919, 1926) first derived an analytical expression for the first adiabatic index Γ_1 , for a mixture of material gas with radiation. His equation (129.52) is:

$$\Gamma_1 = \beta + \frac{(4 - 3\beta)^2 (\gamma - 1)}{\beta + 12(\gamma - 1)(1 - \beta)},$$
(16)

where γ is the specific heat ratio, and β the ratio of the material gas pressure to the total pressure (using modern symbols). He distinguished a general, or 'effective', ratio of specific heats from the exponent to the density in the polytropic equation of state: $P = K\rho^{\Gamma}$, where K is a constant. Strictly thermodynamically speaking, the quantities Γ and Γ_1 are not identical, but the terminology of 'an exponent' to indicate Eddington's adiabatic quantity:

$$\Gamma_1 \equiv \left(\frac{\partial \ln P}{\partial \ln \rho}\right)_{\rm ad} \tag{17}$$

has been adopted since in the astrophysical literature. Eddington's consideration of evaluating *adiabatic* thermodynamic derivatives for studying adiabatic stellar oscillations was later more rigorously addressed by Chandrasekhar (1939). He defined the two other adiabatic indices:

$$\frac{\Gamma_2}{\Gamma_2 - 1} \equiv \left(\frac{\partial \ln P}{\partial \ln T}\right)_{\rm ad} \,, \tag{18}$$

and

$$\Gamma_3 - 1 \equiv \left(\frac{\partial \ln T}{\partial \ln \rho}\right)_{\rm ad} \,, \tag{19}$$

and also first obtained detailed expressions for a mixture of material gas and radiation. P denotes the total pressure, i.e. the sum of partial material gas pressures and radiation

pressure. Only two of the three adiabatic indices are independent because a non-degenerate gas state is determined by at least two independent state variables:

$$\Gamma_3 - 1 \equiv \frac{(\Gamma_2 - 1)\Gamma_1}{\Gamma_2} \,. \tag{20}$$

With these definitions, Chandrasekhar also obtained more general expressions for the specific heats C_p and C_v , and clearly distinguished Γ_1 from C_p/C_v . His equation (148);

$$\Gamma_1 = \frac{C_p}{C_v} \beta \,, \tag{21}$$

where

$$C_p = \frac{c_p}{\gamma \beta^2} \left(\beta^2 + (\gamma - 1)(4 - 3\beta)^2 + 12(\gamma - 1)\beta(1 - \beta) \right) , \qquad (22)$$

and

$$C_{v} = \frac{c_{v}}{\beta} \left(\beta + 12(\gamma - 1)(1 - \beta)\right) , \qquad (23)$$

with c_p and c_v the specific heats of the material gas, marks an important step towards a self-consistent description of thermodynamic derivatives required in the theory of dynamical, convective, and pulsational stability of stellar atmospheres. Fowler & Guggenheim (1925) were the first to derive expressions for the specific heats with radiation, where various stages of ionization of the material are allowed. However, they made certain assumptions about the weight factors and the excitation of atoms and ions, which were too restricted. Independently, Möglich, Riewe, & Rompe (1939) derived expressions for the specific heats of a singly-ionizing one-component monatomic gas without radiation, which were corrected shortly after by Biermann (1942). He calculated:

$$c_p = \frac{Nk}{2}(1+x)\left(5+x(1-x)\left(\frac{5}{2}+\frac{I}{kT}\right)^2\right),$$
(24)

and

$$c_v = \frac{Nk}{2}(1+x)\left(3 + \frac{2x}{2-x}\frac{1-x}{1+x}\left(\frac{3}{2} + \frac{I}{kT}\right)^2\right),$$
(25)

where I is the ionization energy, x the ionization fraction, and N is the number of atoms per unit mass. Biermann also derived the correct expression for the first adiabatic index (evidently, without using this terminology), for negligible radiation pressure:

$$\Gamma_1 = \frac{5 + x(1 - x)\left(\frac{5}{2} + \frac{I}{kT}\right)^2}{3 + x(1 - x)\left(\frac{3}{2} + \left(\frac{3}{2} + \frac{I}{kT}\right)^2\right)}.$$
(26)

Note that the expression simplifies to Eq. (16) without partial ionization (x=0), since $\beta \rightarrow 1$ with vanishing radiation pressure, and hence $\Gamma_1 \rightarrow \gamma = \frac{5}{3}$ for monatomic gas.

Rosa & Unsöld (1948) extended the expressions for the specific heats by considering a mixture of partially ionizing hydrogen and helium gas. They also provided a detailed numerical evaluation of their expressions. These calculations followed an investigation by Unsöld (1938) of Schwarzschild's convection criterion. He improved upon earlier work by Siedentopf (1933a, 1933b, 1935), and obtained the correct equation for the adiabatic temperature derivative:

$$\frac{\Gamma_2}{\Gamma_2 - 1} = \frac{5 + x(1 - x)\left(\frac{5}{2} + \frac{I}{kT}\right)^2}{2 + x(1 - x)\left(\frac{5}{2} + \frac{I}{kT}\right)}.$$
(27)

Unsöld (1938) introduced the 'mean' degree of ionization $\bar{x} = \sum_{i}^{m} \nu_{i} x_{i}$, with ν_{i} the abundance of element *i*, and hence $\bar{x} = 1$ for a fully ionized gas. It enabled to obtain an extended analytical expression for $\frac{\Gamma_{2}}{\Gamma_{2}-1}$ in terms of summations over the ionization fractions of *m* elements of a gas mixture [see his equation (93,20)]. In the second edition of his monograph on stellar atmospheres, Unsöld (1968) also derived an expression for c_{p} , by means of the definition of \bar{x} . A similar treatment for c_{v} is given in Menzel, Bhatnagar, & Sen (1963). These equations however omit the important influence of a radiation field, as Chandrasekhar demonstrated. This problem has been investigated by Krishna-Swamy (1961), who computed the adiabatic temperature derivative for a multi-component mixture of singly-ionizing monatomic gas and radiation, using an equation of state of the form: $P_{t} = N k T (1+\bar{x})\rho + \frac{1}{3} a T^{4}$. The complete analytical expressions for the specific heats of this mixture were first derived by Mihalas (1965):

$$\frac{c_{P_{t}}}{N\,k} = \left(\frac{5}{2} + 20\alpha + 16\alpha^{2}\right)\left(1 + \bar{x}\right) + \sum_{i}\nu_{i}x_{i}(1 - x_{i})\left(\frac{I_{i}}{k\,T}\right)^{2} \\
+ \left(\frac{5}{2} + 4\alpha\right)\sum_{i}\nu_{i}x_{i}(1 - x_{i})\frac{I_{i}}{k\,T} + \left(\frac{5}{2} + 4\alpha + \frac{\sum_{i}\nu_{i}x_{i}(1 - x_{i})\frac{I_{i}}{k\,T}\right)}{\bar{x} - \langle x^{2} \rangle}\right) \\
\times \frac{\bar{x} - \langle x^{2} \rangle}{\bar{x}^{2} - 2\bar{x} - \langle x^{2} \rangle} \left(\bar{x}(1 + \bar{x})\left(\frac{5}{2} + 4\alpha\right) - \sum_{i}\nu_{i}x_{i}(1 - x_{i})\frac{I_{i}}{k\,T}\right), \quad (28)$$

and

$$\frac{c_v}{Nk} = \left(\frac{3}{2} + 12\alpha\right)(1+\bar{x}) + \frac{3}{2}\sum_i \nu_i x_i(1-x_i)\left(\frac{I_i}{kT}\right) + \sum_i \nu_i x_i(1-x_i)\left(\frac{I_i}{kT}\right)^2 \\
+ \left(\frac{3}{2}\bar{x} - \sum_i \nu_i x_i(1-x_i)\frac{I_i}{kT}\right)\frac{\frac{3}{2}(\bar{x} - \langle x^2 \rangle) + \sum_i \nu_i x_i(1-x_i)\frac{I_i}{kT}}{2\bar{x} - \langle x^2 \rangle},$$
(29)

where $\langle x^2 \rangle = \sum_i \nu_i x_i^2$, I_i is the ionization energy of element *i*, α is the ratio of the radiation pressure and the material gas pressure, and the other symbols have their usual meaning. These equations simplify to Eq. (24) and Eq. (25) in case the radiation pressure vanishes $(\alpha \to 0)$, for a one-component gas m=1 (hence $\bar{x} = x$ and $\langle x^2 \rangle = x^2$). They also simplify to Eq. (22) and Eq. (23) when partial ionization of all elements vanishes $(x_i \to 0)$, since $\alpha = 1/\beta - 1$, and for monatomic ideal gas $c_p = 5/2 N k$, $c_v = 3/2 N k$, or $\gamma = c_p/c_v = 5/3$. The analytical representation of Eq. (28) and Eq. (29) appears rather complex, but we will show in Sect. 4.2 that their further generalization, in which the gas temperature differs from the radiation temperature, enables to define for every element *i* two functions G_i and H_i , which reduce c_{P_t} and c_v to basically two terms.

The calculation of the adiabatic indices for real gas in the context of equilibrium thermodynamics was first given by Cox & Giuli (1968). The specific heat ratio is related to the ratio of the isothermal and adiabatic compressibility coefficient via the Maxwell relations:

$$\frac{c_p}{c_v} = \frac{\kappa_T}{\kappa_S},\tag{30}$$

with the coefficients:

$$\kappa_T \equiv \left(\frac{\partial \ln \rho}{\partial P}\right)_T \text{ and } \kappa_S \equiv \left(\frac{\partial \ln \rho}{\partial P}\right)_S,$$
(31)

where S denotes the thermodynamic entropy function. Hence, Γ_1 can be expressed by:

$$\Gamma_{1} \equiv \left(\frac{\partial \ln P_{t}}{\partial \ln \rho}\right)_{S} = \frac{c_{p_{t}}}{c_{v}} \left(\frac{\partial \ln P_{t}}{\partial \ln \rho}\right)_{T} .$$
(32)

The thermodynamic derivative $\left(\frac{\partial \ln P_{t}}{\partial \ln \rho}\right)_{T}$, is the β -factor at the right-hand-side of Eq. (21), which Chandrasekhar distinguished from the specific heat ratio by calculating Eddington's index for a mixture of ideal material gas and radiation. Cox & Giuli (1968) proposed to term this factor $\left(\frac{\partial \ln P_{t}}{\partial \ln \rho}\right)_{T}$ the "density exponent in the pressure equation of state" χ_{ρ} , probably following the adopted designation of 'adiabatic exponent' for Γ_{1} ;

$$\chi_{\rho} \equiv \left(\frac{\partial \ln P_{\rm t}}{\partial \ln \rho}\right)_{T}, \text{ hence } \Gamma_{1} = \frac{c_{p_{\rm t}}}{c_{v}} \chi_{\rho}.$$
(33)

Although this terminology has widely been adopted in the literature, we note that this quantity is by no means a true 'exponent' in the polytropic equation of state. It is merely a coefficient to the specific heat ratio, required to determine an important adiabatic derivative. Fowler & Guggenheim (1925) also calculated this quantity and aptly called it 'the isothermal factor' (see their Eq. 9), since it is inversely proportional to the isothermal compressibility coefficient: $\kappa_T = (P_t \chi_{\rho})^{-1}$. Cox & Giuli (1968) also introduced the "temperature exponent"

(more adequately 'the isochoric factor'):

$$\chi_T \equiv \left(\frac{\partial \ln P_{\rm t}}{\partial \ln T}\right)_{\rho},\tag{34}$$

which provides an important general relation for the thermodynamics of real gas:

$$c_{p_{\rm t}} - c_v = \frac{P_{\rm t}}{\rho T} \frac{\chi_T^2}{\chi_\rho} \,. \tag{35}$$

Thermodynamic stability demands that both heat capacities and both compressibilities are positive. For every real gas $c_{P_t} > c_v$ and $\kappa_T > \kappa_S > 0$, and $c_{P_t} - c_v$ does not equal the universal gas constant. The latter equality applies only to simple ideal gas, for which $\chi_T = \chi_{\rho} = 1$.

With the definitions of the isothermal and isochoric factor, the two other adiabatic indices are obtained with:

$$\frac{\Gamma_2}{\Gamma_2 - 1} = \frac{c_{P_{\rm t}}}{c_{P_{\rm t}} - c_v} \chi_T , \qquad (36)$$

and

$$\Gamma_3 - 1 = \frac{c_{P_t} - c_v}{c_v} \frac{\chi_\rho}{\chi_T},\tag{37}$$

which yields the general identity Eq. (20). The complete expressions for χ_{ρ} and χ_T for a singly-ionizing multi-component monatomic gas with radiation are (Lobel et al. 1992):

$$\chi_{\rho} = \frac{\beta \left(\bar{x}^2 + \bar{x} + \sum_i \nu_i x_i (1 - x_i)\right)}{(1 + \bar{x}) \left(\bar{x} + \sum_i \nu_i x_i (1 - x_i)\right)},\tag{38}$$

and

$$\chi_T = (4 - 3\beta) + \frac{\beta \bar{x} \sum_i \nu_i x_i (1 - x_i) (\frac{3}{2} + \frac{I_i}{kT})}{(1 + \bar{x}) (\bar{x} + \sum_i \nu_i x_i (1 - x_i))}.$$
(39)

Note that for a hypothetically non-ionizing gas $(x_i, \bar{x}) \rightarrow 0$, whence $\chi_{\rho} \rightarrow \beta$ and $\chi_T \rightarrow 4-3\beta$. These expressions simplify to those of Cox & Giuli (1968) for a gas composed of one ionizing element ($\bar{x} = x$) and radiation. Note that Biermann (1942) first derived χ_{ρ} without radiation ($\beta = 1$), however expressed as a factor to c_{P_t}/c_v :

$$\chi_{\rho} \equiv \left(\frac{\partial \ln P_{\rm t}}{\partial \ln \rho}\right)_T = 1 - \left(\frac{\partial \ln \mu}{\partial \ln \rho}\right)_T = \frac{2}{(1+x)(2-x)},\tag{40}$$

where μ is the mean molecular weight. In the partial ionization zone of an abundant element the mean molecular weight reduces because $\mu = \mu_0/(1+\bar{x})$, where μ_0 is the mean molecular weight of the unionized gas (e.g. $\mu_0=1.26$ for the abundance of cosmic material). In these regions the mean ionization fraction \bar{x} increases ($0 \le \bar{x} \le 1$) and, as can be seen from Eq. (38), χ_{ρ} assumes values below unity. The increased compressibility in the thermal ionization regions reduces with Eq. (32) the value of the first adiabatic index Γ_1 to below the monatomic gas value of 5/3. Here, compression energy is mainly converted into ionization energy, which also changes the local heat capacities. An equilibrium radiation field reduces $\beta \to 0$, and hence $\chi_{\rho} \to 0$ and $\chi_T \to 4$.

Lobel et al. (1992) demonstrated that Γ_1 can assume values below unity when isotropic radiation pressure is important in the partial ionization region of an abundant element, although $\gamma = c_{P_t}/c_v > 1$ for every stable gas. The higher compressibility of radiation, compared to pure material gas of the same temperature and pressure, diminishes χ_{ρ} to very low values for 6100 K $\leq T_e \leq 9000$ K, in the partial ionization region of hydrogen. Hence, Γ_1 can decrease to very small values of 0.84. Note however that when radiation vanishes, the product of the specific heat ratio and χ_{ρ} always exceeds unity ($\Gamma_1 \geq 1$). The extended Eqns. (28), (29), (38), and (39) also enable to correctly compute the compressibility of atmospheric regions where simultaneous ionizations of various elements (e.g. H \rightarrow H⁺ and He \rightarrow He⁺) considerably lower the values of $\Gamma_{1,2,3}$.

The combination of ionization and radiation can diminish Γ_1 to below 4/3, which plays an important role in the study of dynamic stability of gas spheres, which we discuss in Sect. 6. Conventional calculations of the adiabatic indices assume however that the gas and radiation temperature are equal, and that no interaction occurs between the material gas and the radiation field. We presently investigate the effects of a radiation field on the adiabatic indices due to photo-ionization in the Eddington approximation. The local ionization state is no longer determined by pure collisional processes, but by the incident and diluted radiation field as well. Radiative deviations from the Saha equilibrium produce important effects on the overall compressibility of the plasma, which directly determines the dynamic stability of supergiant atmospheres.

4. First adiabatic index with photo-ionization

4.1. Definition of the generalized functions

When the radiation temperature differs from the local kinetic gas temperature, the classic equation of state, which assumes thermal equilibrium between material gas and radiation $P_{\rm t} = N k T (1 + \bar{x})\rho + \frac{1}{3} a T^4$, is replaced by:

$$P_{\rm t} = N \, k \, T_{\rm e} \, (1 + \bar{x}) \rho + \frac{W}{3} \, a \, T_{\rm rad}^4 \,, \tag{41}$$

where the first term is the material gas pressure $P_{\rm g}$, and the second term the diluted radiation pressure $P_{\rm rad}$. The gas state is hence determined by three independent state variables, instead of two. Therefore, the calculation of the first adiabatic index must consider $T_{\rm e}$ and $T_{\rm rad}$ as independent state variables. The constituent heat capacities

$$c_{P_{\rm t}} = \left(\frac{\partial h}{\partial T}\right)_{P_{\rm t}}, \text{ and } c_v = \left(\frac{\partial e}{\partial T}\right)_{\rho},$$
(42)

are replaced by:

$$c_{P_{\rm t}} = \left(\frac{\partial h}{\partial T_{\rm e}}\right)_{P_{\rm t}, T_{\rm rad}} + \left(\frac{\partial h}{\partial T_{\rm rad}}\right)_{P_{\rm t}, T_{\rm e}},\tag{43}$$

and

$$c_v = \left(\frac{\partial e}{\partial T_{\rm e}}\right)_{\rho, T_{\rm rad}} + \left(\frac{\partial e}{\partial T_{\rm rad}}\right)_{\rho, T_{\rm e}},\tag{44}$$

where e denotes the internal energy function, and h is the enthalpy function. The lower case symbols denote 'specific' quantities, or expressed per unit mass. The isothermal factor

$$\chi_{\rho} = \left(\frac{\partial \ln P_{\rm t}}{\partial \ln \rho}\right)_T,\tag{45}$$

is replaced by:

$$\chi_{\rho} = \frac{1}{P_{\rm t}} \left(\left(\frac{\partial P_{\rm g}}{\partial \ln \rho} \right)_{T_{\rm e}} + \left(\frac{\partial P_{\rm rad}}{\partial \ln \rho} \right)_{T_{\rm rad}} \right) \,. \tag{46}$$

It is important to note that the three adiabatic indices become fully independent by the introduction of an additional state variable $T_{\rm rad}$. Since the second and third adiabatic indices are temperature derivatives they are also re-defined by:

$$\frac{\Gamma_{2g}}{\Gamma_{2g}-1} \equiv \left(\frac{\partial \ln P_{\rm t}}{\partial \ln T_{\rm e}}\right)_{\rm ad}, \text{ and } \frac{\Gamma_{2\,\rm rad}}{\Gamma_{2\,\rm rad}-1} \equiv \left(\frac{\partial \ln P_{\rm t}}{\partial \ln T_{\rm rad}}\right)_{\rm ad}, \tag{47}$$

and by

$$\Gamma_{3g} - 1 \equiv \left(\frac{\partial \ln T_{e}}{\partial \ln \rho}\right)_{ad}, \text{ and } \Gamma_{3rad} - 1 \equiv \left(\frac{\partial \ln T_{rad}}{\partial \ln \rho}\right)_{ad}.$$
 (48)

With these definitions the identity Eq. (20) no longer applies, because it is only valid for thermodynamic systems with a unique temperature.

4.2. Derivation of the generalized functions

In the Appendix we obtain the detailed expression for the specific heat capacities for which $T_{\rm e}$ differs from $T_{\rm rad}$. The appendix is self-contained and can be read without further cross-references. All thermodynamic quantities and functions are defined, and their detailed expressions are presented there. Major intermediate results, required to obtain the detailed expression for c_{P_t} and c_v , are also provided. We denote $\theta = T_e/T_{rad}$, and find after considerable algebra:

$$\frac{c_{P_{t}}}{Nk} = \left(\frac{5}{2} + 4\alpha \left(4\theta \left(\alpha + 1\right) + 1\right)\right) \left(1 + \bar{x}\right) + \sum_{i} \nu_{i} x_{i} (1 - x_{i}) H_{i}, \qquad (49)$$

and

$$\frac{c_v}{N\,k} = \left(\frac{3}{2} + 12\,\alpha\,\theta\right)(1+\bar{x}) + \sum_i \nu_i x_i(1-x_i)\,G_i\,,\tag{50}$$

with the functions:

$$X = \sum_{i} \nu_i x_i (1 - x_i) , \qquad (51)$$

$$Y = \sum_{i} \nu_{i} x_{i} (1 - x_{i}) \frac{I_{i}}{k T_{e}}, \qquad (52)$$

and for every element i:

$$Q_i = \frac{1}{2} + \theta \left(1 + \frac{I_i}{k T_{\rm rad}} \right), \tag{53}$$

$$G_i = Q_i \left(\frac{\frac{3}{2}\bar{x} - Y}{\bar{x} + X} + \frac{I_i}{kT_e} \right) , \qquad (54)$$

$$H_{i} = (Q_{i} + 1 + 4\alpha\theta) \left(\frac{(\frac{5}{2} + 4\alpha)\bar{x}(1 + \bar{x}) - Y}{\bar{x}(1 + \bar{x}) + X} + \frac{I_{i}}{kT_{e}}\right).$$
(55)

It can be shown that for $\theta = 1$, Eq. (49) and Eq. (50) simplify to Eq. (28) and Eq. (29). The first term in Eq. (49) and Eq. (50) is the heat capacity due to the translational motion of neutral atoms, ions, and electrons, and α is dependent of the diluted radiation pressure. The second term increases the heat capacities due to extra internal degrees of freedom, which results from partial photo-ionization by the incident radiation field. When $T_{\rm rad} \rightarrow T_{\rm e}$, the NLTE-ionization balance assumes the thermal Saha-equilibrium, and the generalized heat capacities simplify to the heat capacities for a unique temperature T.

The analytical expression for the isothermal factor χ_{ρ} , in which $T_{\rm rad}$ differs from $T_{\rm e}$, is formally identical with Eq. (38):

$$\chi_{\rho} = \frac{\beta \left(\bar{x}^2 + \bar{x} + \sum_i \nu_i x_i (1 - x_i)\right)}{\left(1 + \bar{x}\right) \left(\bar{x} + \sum_i \nu_i x_i (1 - x_i)\right)}.$$
(56)

However, the dilution of the radiation pressure enters this generalized expression through β . The second term at the right-hand-side of Eq. (46) vanishes because $P_{\rm rad}$ is invariable for constant $T_{\rm rad}$, and $P_{\rm rad}$ is independent of $T_{\rm e}$. The derivative in the first term is evaluated for variable $T_{\rm rad}$, because the radiation temperature determines the NLTE-ionization fraction.

In Sect. 7 we investigate numerically the properties of the NLTE Γ_1 for multi-component monatomic gas with radiation. If we consider only one element of material gas (m=1 and $\bar{x} = x$), Eq. (49) simplifies to (see Lobel 1997):

$$\frac{c_{P_{t}}}{Nk} = \left(1+x\right) \left\{ \left(\frac{5}{2}+4\alpha\left(4\theta\left(\alpha+1\right)+1\right)\right) + \frac{x\left(1-x\right)}{2}\left(\frac{5}{2}+\frac{I}{kT_{e}}+4\alpha\right)\left(\frac{3}{2}+\theta\left(1+\frac{I}{kT_{rad}}\right)+4\alpha\theta\right) \right\}, \quad (57)$$

and Eq. (50) to:

$$\frac{c_v}{Nk} = \left(\frac{3}{2} + 12\,\alpha\,\theta\right)\,(1+x) + \frac{x(1-x)}{2-x}\left(\frac{3}{2} + \frac{I}{k\,T_{\rm e}}\right)\left(\frac{1}{2} + \theta\left(1 + \frac{I}{k\,T_{\rm rad}}\right)\right)\,.\tag{58}$$

Because the isothermal factor Eq. (56) simplifies to:

$$\chi_{\rho} = \frac{2\beta}{(1+x)(2-x)},$$
(59)

we obtain after some algebra the NLTE 'one-component' first adiabatic index:

$$\Gamma_{1} = \frac{c_{P_{t}}}{c_{v}} \chi_{\rho}$$

$$= \beta \frac{\frac{5}{2} + 4\alpha (4\theta(\alpha + 1) + 1) + \frac{x}{2}(1 - x) \left(\frac{3}{2} + \Phi + 4\alpha\right) \left(\frac{3}{2} + \theta\Psi + 4\alpha\theta\right)}{\frac{3}{2} + 12\alpha\theta + \frac{x}{2}(1 - x) \left(\left(\frac{1}{2} + \Phi\right) \left(\frac{1}{2} + \theta\Psi\right) + \frac{3}{2} + 12\alpha\theta\right)}, \quad (60)$$

where we denote:

$$\Phi = 1 + \frac{I}{k T_{\rm e}} \text{ and } \Psi = 1 + \frac{I}{k T_{\rm rad}}.$$
 (61)

For $T_e = T_{rad} = T$, hence $\theta = 1$ and $\Phi = \Psi = 1 + \frac{I}{kT}$, it follows that Eq. (60) simplifies to (e.g. Eq. (71.16) of Mihalas & Weibel Mihalas 1984):

$$\Gamma_{1} = \beta \, \frac{\frac{5}{2} + 20\alpha + 16\alpha^{2} + \frac{x}{2}(1-x)\left(\frac{5}{2} + \frac{I}{kT} + 4\,\alpha\right)^{2}}{\frac{3}{2} + 12\alpha + \frac{x}{2}(1-x)\left(\left(\frac{3}{2} + \frac{I}{kT}\right)^{2} + \frac{3}{2} + 12\alpha\right)},\tag{62}$$

which simplifies without radiation ($\alpha=0$ and $\beta=1$) to Eq. (26).

We have also obtained the detailed expressions for the two other adiabatic indices Γ_2 and Γ_3 along similar lines, defined with Eq. (47) and Eq. (48), but which will be presented elsewhere. These generalized functions do not simplify to the classic expressions derived for a unique T, because the partial *temperature* derivatives, computed with the Saha equilibrium equation, differ from those obtained using the NLTE-Saha equation. It should be remembered that the latter is an approximate expression for which the condition of detailed balance is assumed to sustain the condition of (ionization-) equilibrium. The (LTE) Sahaequation, however, is exact and follows from the minimization of the free energy function, which dictates the condition of thermodynamic equilibrium.

Note that for the computation of thermodynamic quantities free energy minimization techniques have been applied to include the effects of pressure ionization due to Coulomb forces, and the effect of degenerate states (see Hummer & Mihalas 1988; Mihalas, Däppen, & Hummer 1988; Däppen et al. 1988). This numerical approach offers the advantage, for example, to incorporate the temperature dependency of the (properly truncated) internal partition functions, and to compute their effect on the heat capacities and the compress-ibilities. However, the free energy minimization scheme is strictly numerical because a large system of non-linear equations is to be solved iteratively for astrophysical mixtures (e.g. Mihalas et al. 1990).

In contrast, our formal approach for mixtures with simultaneously ionizing elements and $T_{\rm rad} \neq T_{\rm e}$, offers the advantage to track analytically the complex behavior of the adiabatic indices. For example, the remarkable occurrence of conditions where $\Gamma_1 < 1$. Our formalism applies however to supergiant atmospheres, for which electrostatic interactions and degenerate states are negligible. Possibly, relativistic or degenerate gas effects on Γ_1 can be incorporated by the analytical approximations outlined in Cox & Giuli (1968), Beaudet & Tassoul (1971), Elliot & Kosovichev (1998), and Stolzmann & Blöcker (2000). Ecker & Kroll (1963) presented an interesting statistical method, based on the minimum entropy production principle of irreversible thermodynamics, to compute the lowering of ionization energy for a Saha-type equation which considers Coulomb interaction. Note also that Mollikutty, Das, & Tandon (1989) computed effects of a uniform magnetic field on the adiabatic indices, and provided generalized LTE expressions for the heat capacities, including the magnetic pressure.

4.3. General thermodynamic relation for Γ_1

We conclude this section with an important thermodynamic relation for Γ_1 . From the first law the relationship among P_t , ρ , and e along an isentrope (dS=0) is:

$$\left(\frac{d\ln e}{d\ln\rho}\right)_{\rm ad} = \frac{h}{e} - 1\,,\tag{63}$$

where $h = e + P_t/\rho$. The introduction of an additional state variable T_{rad} defines surfaces of constant (total) entropy with the specific entropy function $s=s(\rho, T_e, T_{rad})$ in the space of three independent state variables. For adiabatic changes: $de=P_t/\rho^2 d\rho$ and $dh=1/\rho dP_t$, the first adiabatic index can be expressed by:

$$\Gamma_1 \equiv \left(\frac{d\ln P_{\rm t}}{d\ln \rho}\right)_{\rm ad} = \left(\frac{dh}{de}\right)_{\rm ad} \,. \tag{64}$$

The value of Γ_1 is related with the slope along an adiabate in the (P_t, ρ) -plane, for a given $T_{\rm rad}$ or $T_{\rm e}$. Since the NLTE-Saha equation considers local interactions of material gas with the incident radiation field, the total entropy function cannot classically be obtained by summing over the particle entropy fractions, the entropy of released electrons, and the entropy of equilibrium radiation (i.e. by means of the Sackur-Tetrode equation; see Lobel 1997). $s(\rho, T_{\rm e}, T_{\rm rad})$ is to be obtained from the temperature derivative of the free energy, defined for the gas state determined by $T_{\rm e}$ and $T_{\rm rad}$. Similarly, for conditions of equilibrium, $e=e(\rho, T_{\rm e}, T_{\rm rad})$ and $h=h(\rho, T_{\rm e}, T_{\rm rad})$ are uniquely defined functions, and it can be shown that their ratio $\gamma_{\rm H} = h/e$ is related to the first adiabatic index by:

$$\Gamma_{1} = \gamma_{\rm H} + \frac{\gamma_{\rm H}}{\gamma_{\rm H} - 1} \left(\frac{d \ln \gamma_{\rm H}}{d \ln \rho} \right)_{\rm ad} \,. \tag{65}$$

Hence, the decrease of Γ_1 due to partial ionization and the release of bound electrons is related with the decrease of γ_H (e.g. Nieuwenhuijzen et al. 1993). While the value of Γ_1 is related with the adiabatic compressibility of the fluid (e.g. the bulk modulus) by local mechanic perturbations, the value of γ_H is determined by the corresponding changes of the internal energy.

5. Behavior of Γ_1 in supergiant atmospheres

Figure 1 shows the behavior of Γ_1 and the mean ionization fraction \bar{x} , for variable T_e and $T_{\rm rad}$. We compute the thermodynamic quantities for a mixture of 16 elements comprising H, He, C, N, O, Ne, Na, Mg, Al, Si, S, Ar, K, Ca, Cr, and Fe, for solar abundance values (Anders & Grevesse 1989). The internal partition functions are derived according the methods developed by Claas (1951) and by Baschek, Holweger, & Traving (1966). The left-hand panels display the NLTE Γ_1 computed at the stellar radius (W=1/2), and the right-hand panels show \bar{x} . In the upper panels the material gas pressure is set to 10 dyn cm⁻², whereas 0.5 dyn cm⁻² is used for the lower panels. These conditions are typical for the atmospheres of cool supergiants. Figure 1 reveals that Γ_1 acquires minimum values for $T_{\rm rad}$ between 7000 K and 9000 K, primarily due to the partial ionization of hydrogen. Towards very low $T_{\rm rad}$, Γ_1

approaches the value of 5/3 for monatomic ideal gas, whereas for high $T_{\rm rad} \Gamma_1$ assumes the equilibrium radiation value of 4/3. The intermediate regions with lowest Γ_1 correspond to $\bar{x} \simeq 0.5$. The NLTE-ionization equation causes a strong dependence of the local mean ionization fraction on the value of $T_{\rm rad}$. For a given radiation temperature, however at constant gas pressure, the ionization fraction decreases towards higher kinetic gas temperatures, because the NLTE-ionization fraction remains dependent of the local kinetic temperature through the factor $T_{\rm e}^{\frac{1}{2}}$ in Eq. (13) (but which is $T_{\rm e}^{\frac{3}{2}}$ for pure collisional ionization).

We find minimum values for Γ_1 which can decrease to below 0.7 for very small gas pressures and low $T_{\rm e}$. The minima gradually increase for larger gas pressures, by shifting towards higher $T_{\rm rad}$. This is also shown by the Γ_1 -surface plots of Fig. 2. The deep minimum around $T_{\rm rad} \approx 8000$ K (lower panel) becomes shallower and broadens for increased kinetic pressures (upper panel). The relative decrease of the radiation pressure also enhances the partial ionization of He, which is visible for $T_{\rm rad}$ between 14,000 K and 16,000 K. Note that we have also included the partial ionization of He⁺ in our calculations. Its ionization can be treated as a separate 'element', because the ionization energy is very high, and partial ionization occurs around 25,000 K for $P_{\rm g}=1$ dyn cm⁻². Electrons from less abundant metal atoms, with smaller ionization energies, contribute only slightly to the total electron pressure. The much larger abundance of hydrogen (by about a factor of ten larger than He) causes the large decrease of Γ_1 to occur for $T_{\rm rad}$ between 7000 K and 9000 K, for the small gas pressure conditions of supergiant atmospheres.

An important influence on the local mean ionization fraction is the dilution of radiation pressure with distance above R_{\star} , which we further discuss in Sect. 7.1. Calculations with W(z) < 1/2 (for z > 1) reveal that the minima of Γ_1 increase, which is expected when kinetic pressure dominates the gas state.

6. Theory of stellar dynamic stability

The theory of adiabatic oscillation of gas spheres shows that, for homologous radial motion, the square of the angular frequency of the lowest radial pulsation mode, in the linear approximation, is given by (Ledoux 1945, 1965):

$$\sigma_0^2 = \frac{\int_0^R (3\,\Gamma_1 - 4)\,3\,P_{\rm t}\,dV}{\int_0^R r^2\rho\,dV} = <\Gamma_1 - \frac{4}{3} > \frac{3\,\Omega_0}{I_0}\,,\tag{66}$$

where Ω_0 is the gravitational potential of the star in its equilibrium state, and I_0 denotes the moment of inertia with respect to the center of the star. Since Γ_1 is a function of depth in the star, the integration requires geometrical depths down to the stellar center for the computation of σ_0^2 . When $\sigma_0^2 > 0$ the configuration is stable, because the standing wave solution of the equation of motion does not grow with time. For supergiants we can assume that the fundamental eigenfrequency σ_0 is not affected by magnetic fields, and that rotational kinetic energy can be neglected.

Stellar dynamic stability depends on the volume-averaged value of Γ_1 , and vanishes when this average

$$<\Gamma_{1}> = \frac{\int_{0}^{R}\Gamma_{1} P_{t} dV}{\int_{0}^{R} P_{t} dV}$$

$$(67)$$

is less than 4/3, hence $\sigma_0^2 \leq 0$. Because our detailed knowledge of Γ_1 is limited to the atmospheric layers, it is not straightforward to infer stellar dynamic stability from Eq. (67). However, Stothers (1999) recently argued that the integral can be limited to 'an effective basis', or a point where $\langle \Gamma_1 \rangle$ becomes constant in deeper parts of the atmosphere near the base of the stellar envelope. Numerical integrations of the equation of motion demonstrate that this truncation is allowed, because the radius eigenfunction $\delta(r)/r$ (the relative pulsation amplitude) at the base of the outer envelope is already many orders of magnitude smaller than its value at the stellar surface (so small that it is virtually indistinguishable from zero). Since regular stellar pulsation is caused by envelope mechanisms, this limitation of Ledoux' stability integral provides a useful means to test for atmospheric stability throughout the HRdiagram. Note, however, that a sound analytical foundation for this numerical 'criterion' is currently lacking, and that important thermodynamic effects due to improved descriptions of Γ_1 , as we present here, are crucial to ascertain its validity. Nevertheless, atmospheric regions where ionization and radiation cause Γ_1 to locally decrease to below 4/3 are of great interest. These real gas effects also influence Γ_2 and Γ_3 in supergiants (e.g. Lobel et al. 1992). It is well-known that the local lowering of Γ_2 causes the onset of convective motions. Unsöld (1948) mentions convective 'instability'-regions in the partial ionization zones of H and He. For dynamically stable atmospheres the local decrease of Γ_3 is linked with an increase or decrease of oscillation amplitudes over time, which determines the star's pulsational stability.

7. Application to supergiant model atmospheres

7.1. Model grid

Based on the NLTE expression for Γ_1 in Sect. 4.2 we investigate dynamic stability of atmospheric models we calculate for a range of effective temperatures and gravity accelerations for cool supergiants. The new model grid is computed to very high optical depths of log(τ_{Ross}) \simeq 5 with ATLAS9 (R. Kurucz, private communication). A modified version of ATLAS9 is used which, for certain models, includes 999 optical depth points. The number of points per decade has been improved for the computation of numerical derivatives in the treatment of convection. In deep model layers the convection decreases or completely vanishes. More information on the ATLAS9 code and these plane-parallel hydrostatic models is available from Kurucz¹ web site. The temperature structure for models with spherical symmetric geometry will change significantly, and more detailed solutions of the NLTE-problem (i.e. by solving detailed rate equations) will influence the behavior of Γ_1 . In the present application we assume that the stellar radiation field in the optically thin part of the model atmospheres ($\tau_{\text{Ross}} < 2/3$) can be approximated by the stellar effective temperature for our computation of Γ_1 with height (see Sect. 8 for a discussion).

The upper panel of Fig. 3 shows the behavior of Γ_1 (bold solid line) in the model with T_{eff} =8000 K and log(g)=1.0. In the partial NLTE-ionization region of hydrogen Γ_1 decreases to ~0.8, around log(τ_{Ross})=-2. Towards smaller τ_{Ross} , Γ_1 increases and assumes values of ~4/3 (dotted horizontal line) in the outermost atmospheric layers. It results from the ionizing stellar radiation field which enhances the mean ionization fraction (solid line in the lower panel) of very optically thin layers. When only collisional ionization is considered (dash-dotted line), the local kinetic temperature becomes too low to appreciably partially ionize the fluid, and Γ_1 exceeds unity. The Γ_1 -minimum is therefore determined by the incident stellar radiation field which dilutes above R_{\star} ($\tau_{\text{Ross}} < 2/3$). The influence of lowering W(z) in the NLTE-ionization equation and in the radiation pressure is shown by the dashed lines for different values of z. The dilution of the ionizing radiation field diminishes the local value of \bar{x} , and the point where $\bar{x} \simeq 0.5$ occurs in layers of increasingly smaller optical depth. Hence, the corresponding minimum in Γ_1 (upper panel) displaces towards smaller τ_{Ross} -values.

At large optical depths ($\tau_{\text{Ross}} > 2/3$) the radiation temperature approaches the kinetic gas temperature. Γ_1 decreases to below 4/3 due to thermal (LTE) ionization of hydrogen and helium, whereas a smaller decrease of Γ_1 results from He⁺-ionization at the base of the model. At very large optical depths ($\tau_{\text{Ross}} > 10,000$) we compute that the fluid becomes fully ionized, and Γ_1 assumes constant values around 1.45. Deeper down at the base of the stellar envelope, the value of Γ_1 approaches asymptotically 4/3, because radiation pressure outweighs the gas pressure for high temperatures above 10⁵ K.

Figure 4 shows the behavior of Γ_1 in model atmospheres for 4000 K $\leq T_{\text{eff}} \leq 20,000$ K, with small $\log(g)$ -values. The models are plane-parallel and assume a constant value of 2 km s⁻¹ for microturbulence with depth (Kurucz 1996). Although the effect of spherical geometry of extended atmospheres on the hydrostatic solution for the thermodynamic state

¹http://kurucz/grids.html

is not negligible, we presently compare differences in $T_{\rm rad}$ of at least 500 K, which are sufficient to outweigh this effect. We therefore infer global trends in Γ_1 for a wide range of effective temperatures. In the model with $T_{\rm eff}$ =4000 K (upper left panel) Γ_1 assumes values around 5/3 in the outer atmospheric regions. In deeper layers Γ_1 lowers to $\simeq 1.15$, primarily due to thermal (LTE) ionization of hydrogen. For $T_{\rm eff}$ =5000 K the stellar radiation field becomes sufficiently intense to partially photo-ionize hydrogen at very small optical depths, which strongly diminishes Γ_1 . We set W=1/2 in our further calculations. When $T_{\rm eff}$ is increased to 6000 K, 7000 K, and 8000 K (upper panel right), we find that the partial photo-ionization region displaces towards larger optical depths. Γ_1 assumes very small local values ~0.8 for models with $T_{\rm rad}=7000$ K and 8000 K. This results from the thermal ionization zone of hydrogen, but which displaces towards smaller optical depths for models with higher $T_{\rm eff}$. This combined effect whereby the partial thermal ionization zone displaces Γ_1 to assume very small values (below unity) over a large geometrical fraction of supergiant models with 7000 K $\leq T_{\rm eff} \leq 8000$ K.

In models with 9000 K $\leq T_{\text{eff}} \leq 13,000$ K (*lower left panel*) we find that the minima in Γ_1 increase above R_{\star} . This is because hydrogen becomes further ionized, or $\bar{x}>0.5$ towards higher T_{rad} . For the model with $T_{\text{eff}}=11,000$ K, hydrogen becomes nearly fully ionized, and Γ_1 exceeds 4/3 in the upper atmosphere. In these models the thermal He-ionization region occurs at increasingly smaller optical depths, and for $T_{\text{eff}}=13,000$ K the region approaches $\tau_{\text{Ross}}=2/3$ ($\sim R_{\star}$). Around these effective (or radiation) temperatures, the partial photo-ionization zone of helium enhances in the upper atmospheric layers, and becomes noticeable by the decrease of Γ_1 to below 4/3. The lower right-hand panel of Fig. 4 shows the model with $T_{\text{eff}}=15,000$ K, in which the thermal and photo-ionization regions of helium merge, which reduces Γ_1 to ~1.25 around R_{\star} . We find that atmospheric regions with Γ_1 below 4/3 are absent in models with $T_{\text{eff}} > 16,000$ K. For the latter, the partial ionization of He⁺ causes a minor decline in Γ_1 , but which exceeds 4/3 throughout the entire model atmosphere.

7.2. Model gravity dependence

A comparison of Γ_1 for models with extended atmospheres reveals that their dynamic stability, according Eq. (67), strongly depends on T_{eff} , or the ionizing stellar radiation field. However, differences in Γ_1 with depth in these models also depend on the gravity acceleration. Figure 5 shows the contour-map of Γ_1 in the $(\log(P_g), T_e)$ -plane. We compute Γ_1 with $T_{\text{rad}}=T_{\text{eff}}$, for models with 6000 K (*upper panel*), 8000 K (*middle panel*), and 11,000 K (*lower panel*), by setting W=1/2. For $T_{\text{eff}}=6000$ K, and P_g between 0.1 and 1 dyn cm⁻², the Γ_1 -minima occur for 2000 K < T_e <8000 K. This region marks the upper atmospheric layers where $-6 \leq \log(\tau_{\text{Ross}}) \leq -4$ in the model with $\log(g) = 1.0$ (see upper right-hand panel of Fig. 4). The solid diamonds in the upper panel of Fig. 5 show the $(\log(P_g), T_e)$ -values of this model, whereas the filled triangles and boxes are plotted for models with $\log(q)=0.5$ and 0.0, respectively. The plots reveal that the Γ_1 -values in layers of small optical depth and $T_{\rm e} \leq 4000$ K, are not dependent of $\log(g)$, and assume comparable values determined by the local gas pressure. However, in layers with $\tau_{\rm Ross} > 2/3$, where $T_{\rm e} > T_{\rm eff} = 6000$ K, Γ_1 assumes very different values ranging between 1.6 and 1.36, but which decrease towards smaller $\log(q)$ -values. The same trend is noticeable in the Γ_1 contour-map for $T_{\rm eff}$ =8000 K. The solid diamonds are shown for $\log(g)=2.0$, the triangles for 1.5, and the boxes for 1.0. Around $\tau_{\rm Ross} = 2/3$ (where $T_{\rm e} \simeq T_{\rm eff}$) Γ_1 decreases to below unity towards smaller log(g)-values, as a result of enhanced partial photo-ionization of hydrogen. It also reveals that models computed for lower $\log(q)$ -values would assume even smaller Γ_1 -values in the optically thin region of the atmosphere. However, for $\log(g)$ -values below 1.0 we could not converge models to a hydrostatically stable solution with $T_{\rm eff}$ =8000 K. This results from the outwards directed radiation pressure which strongly increases the atmospheric density scale-height with smaller gravity acceleration, and which reduces $\langle \Gamma_1 \rangle$ to below 4/3. In the next section we show that the $\langle \Gamma_1 \rangle$ -integral yields the atmospheric gravity values for which hydrostatic models of a given T_{eff} become unstable.

The lower panel of Fig. 5 shows the Γ_1 contour-map for $T_{\text{eff}}=11,000$ K. The partial hydrogen ionization region, with small Γ_1 -values, occurs at high kinetic pressures of $\log(P_g)\simeq 1.5$, because of the increased radiation temperature. The decrease of Γ_1 in the partial ionization region of helium is also noticeable at these pressures around $T_e\simeq 16,000$ K. Three atmospheric models are plotted for $\log(g)=3.0$ (diamonds), 2.5 (triangles), and 2.2 (boxes). However, the latter has been extrapolated from the former two models. The detailed contour map reveals that the extrapolation does not lower Γ_1 to appreciably smaller values (i.e. to below unity) in the atmosphere. It results from hydrogen becoming nearly fully ionized by the incident radiation field, whereby Γ_1 assumes values around 4/3, also shown in the lower left panel of Fig. 4.

7.3. Stability of model atmospheres

We evaluate $\langle \Gamma_1 \rangle$ for our grid of model atmospheres. With $dV = -d\rho/\rho^2$, Eq. (67) transforms to:

$$<\Gamma_{1}>=\frac{\int_{\rho_{\rm R}}^{\rho_{\star}}\Gamma_{1}\frac{P_{\rm t}}{\rho}\,d\ln\rho}{\int_{\rho_{\rm R}}^{\rho_{\star}}\frac{P_{\rm t}}{\rho}\,d\ln\rho}\,,\tag{68}$$

where $\rho_{\rm R}$ is the density of the outermost atmospheric layer, and ρ_{\star} is the density at the base of the stellar envelope. In layers of very high optical depth, beyond the partial H- and He-ionization zones, Γ_1 becomes locally constant, and $\langle \Gamma_1 \rangle$ assumes an almost constant value. The models are dynamically stable against radial mechanic perturbations when $\langle \Gamma_1 \rangle$ exceeds 4/3. In general, we find that this condition is valid for models which we can converge to a stable solution. However, towards smaller $\log(g)$, $\langle \Gamma_1 \rangle$ can decrease to values very close to 4/3.

Figure 6 shows the run of Γ_1 with $\log(\tau_{Ross})$ (thin solid lines). The corresponding changes in $\langle \Gamma_1 \rangle$ (bold solid lines) are shown by integrating over the atmosphere with Eq. (68), to the density at this optical depth. The atmospheric density structure of these cool supergiants is also shown for different $\log(g)$ -values of 0.5 (solid lines), 1.0 (short dash-dotted), 1.5 (long dashed), and 2.0 (long dash-dotted). For these small gravity accelerations density inversions occur by the increase of continuum opacity in the hydrogen ionization region, which causes the outward directed radiative pressure gradient to exceed the gravitational pull. The condition of hydrostatic equilibrium therefore requires an outward increasing kinetic pressure (for a review see Maeder 1992). Pressure inversions occur in our models with 5250 K $\leq T_{\text{eff}} \leq 8250$ K, and $0.0 \leq \log(g) \leq 1.5$. The density-inversion layers occur at smaller optical depth with increasing T_{eff} , because the thermal hydrogen ionization region displaces outwards.

Our calculations demonstrate that NLTE-ionization of hydrogen in the upper atmospheric layers of cool and extended atmospheres strongly diminishes $\langle \Gamma_1 \rangle$ to below 4/3. The value of $\langle \Gamma_1 \rangle$ at a given depth point in Fig. 6 is a measure for the dynamic stability of the entire atmosphere above this point. A comparison of atmospheric conditions for different $T_{\rm eff}$ between 5500 K and 8500 K reveals that changes in the radiation temperature by 1000 K strongly influence the behavior of $\langle \Gamma_1 \rangle$ with depth. The partial NLTE-ionization region of hydrogen displaces to higher depths by raising $T_{\rm eff}$ from 5500 K to 6500 K (upper panels). The minimum of Γ_1 moves deeper in the atmosphere, and consequently, $\langle \Gamma_1 \rangle$ assumes smaller values around these depths. An integration of our model with $T_{\rm eff}$ =6500 K and $\log(g)=0.5$ to higher depths yields a strong decrease of $\langle \Gamma_1 \rangle$ to below unity around $\log(\tau_{\text{Ross}}) = 1.5$ (upper panel right). It partly results from the density-inversion which occurs around these depths. The stability integral Eq. (68) is determined by the local behavior of Γ_1 and the atmospheric pressure- and density-structure. Towards larger optical depths $<\Gamma_1>$ increases rapidly, because Γ_1 assumes local values above 4/3 (dotted horizontal line), and the density increases steeply. Above $\tau_{\rm Ross} \simeq 1000$, the stability integral assumes almost constant values of $\simeq 1.37$ at the base of the stellar envelope. The integration reveals that this supergiant model, with very low gravity acceleration, is dynamically stable because the deeper evelope strongly contributes to the overall stability integral. However, we could not converge a model with $T_{\text{eff}}=6500$ K and a smaller $\log(g)$ of 0.3 to a stable solution. Models with very small gravity yield $\langle \Gamma_1 \rangle$ -values below 4/3 when integrating Eq. (68) to the base of the stellar envelope.

Towards higher T_{eff} of 7500 K (lower left panel) we compute that the minimum of Γ_1 due to NLTE-ionization displaces further down the atmosphere, whereas the thermal H- and He-ionization regions occur at lower densities, higher in the atmosphere. However, in this model of higher T_{eff} , but for the same $\log(g)=0.5$, the gas density and pressure also diminish. Therefore, the inward integration of the local Γ_1 causes a smaller decrease for $<\Gamma_1>$ at comparable optical depths, although Γ_1 assumes locally very small minimum values of ~0.8. On the other hand, we find that by integrating this model of increased T_{rad} to very high depths at the base of the envelope yields a $<\Gamma_1>$ -value of 1.34, or only marginally above 4/3. Stable models with $\log(g)$ below 0.5 could not be converged because $<\Gamma_1>$ falls to below 4/3 in the deepest layers. In general, we find that models with increased T_{eff} (or T_{rad}) become unstable towards higher gravity-values because $<\Gamma_1>$ drops to below 4/3. For $T_{\text{eff}}=8000$ K a stable solution is possible when only $\log(g) \ge 1.0$ (lower panel right), whereas for $T_{\text{eff}}=5500$ K we can converge stable models for $\log(g) \ge 0.0$.

7.4. Atmospheric instability regions in cool supergiants

Stable models of the same gravity yield towards higher T_{eff} smaller $\langle \Gamma_1 \rangle$ -values at the base of the atmosphere, which is noticeable by comparing the four panels of Fig. 6. For a given T_{eff} the stability integral increases with $\log(g)$, which demonstrates that the deeper regions of compacter models have a strong influence by stabilizing the overlying atmosphere. Towards very high $\log(g)$ -values the gravity pull effectively balances the radiation pressure gradient, and the density-inversion region vanishes. However, our NLTE-calculations of $\langle \Gamma_1 \rangle$ reveal a remarkable property. $\langle \Gamma_1 \rangle$ assumes very small values, around unity, down to the base of the atmosphere (up to $\tau_{\text{Ross}} \simeq 100$) for models with T_{eff} around 6500 K - 7500 K, practically independent of $\log(g)$. Models with higher or lower T_{eff} (of the same gravity), yield *larger* $\langle \Gamma_1 \rangle$ -values at these depths, or they have more stable atmospheres.

To compare the run of Γ_1 and $\langle \Gamma_1 \rangle$ in models of different T_{eff} and gravity, we plot the density scale in Fig. 7, rather than optical depths. The thin drawn lines show Γ_1 , with the deep minimum due to NLTE-ionization of hydrogen, whereas the smaller minima at higher densities are due to the LTE-ionization zones. The curious loops in this scale result from the density-inversion for $\ln(\rho)$ between -24 and -20. The boldly drawn lines show the corresponding depression in $\langle \Gamma_1 \rangle$ for models with $\log(g)=0.5$ (solid lines) and $\log(g)=1.0$ (broken lines). For the latter, $\langle \Gamma_1 \rangle$ assumes the smallest minimum of $\simeq 1.1$ for $\ln(\rho) \simeq -24$, around $T_{\rm eff}$ =6500 K. In contrast, the value of $\langle \Gamma_1 \rangle$ at the base of the model exceeds 4/3 $(\ln(\rho) > -19)$, but it decreases steadily by further raising $T_{\rm eff}$ in steps of 500 K. In other words, the base of these supergiant models becomes less stable towards $T_{\rm eff}$ above 6500 K, whereas their extended atmospheric portions at lower densities tend to become more stable. The latter is also true for models with $T_{\rm eff}$ below 6500 K, but instead the deeper envelope further stabilizes the entire model.

Similar trends occur for models with $\log(q)=0.5$. We have incorporated the stronger dilution of radiation in these more extended atmospheres by setting z=1.5, or the geometric dilution factor $W = (3 - \sqrt{5})/6$ (with Eq. 5) instead of 1/2, for the calculation of Γ_1 above R_{\star} . The minimum in Γ_1 therefore displaces towards smaller depths (see Sect. 7.1), because partial ionization of hydrogen due to the more diluted radiation field occurs at lower densities. Consequently, $\langle \Gamma_1 \rangle$ assumes smaller values at lower densities. Our calculations reveal that for models with smaller gravity the minimum of $\langle \Gamma_1 \rangle$ occurs for lower densities, and vice versa. The dilution of radiation tends to further destabilize a more extended atmosphere above R_{\star} . In deeper layers where $T_{\rm rad} = T_{\rm e}$, the atmosphere stabilizes because $<\Gamma_1>$ increases, but assumes a smaller value above 4/3 (at the base of the envelope) than for models with higher gravity. Lower gravity models are less stable, and the regions which contribute to their destabilization occur at smaller densities in the atmosphere. These regions contribute strongest in supergiants with 6500 K $\leq T_{\text{eff}} \leq 7500$ K, as the result of partial non-LTE ionization of hydrogen with $T_{\rm rad} \simeq T_{\rm eff}$ and the partial LTE-ionization of hydrogen and helium, combined with the complex mean density- and pressure-structure of such extended atmospheres.

8. Discussion

In a study of the evolution of luminous blue variable (LBV) stars Stothers & Chin (1994) evaluated $<\Gamma_1>$ in the outer part of the stellar envelope and found that massive stars, evolving off the main sequence, develop dynamically unstable outer layers, for which eruptive mass-loss can result. Humphreys & Davidson (1994) pointed out that the low surface temperature of 12,000 K at which the first instability occurs in these calculations appears to be underestimated, because of the absence of very luminous late-B or A-type stars. We note that LTE calculations for our model with $T_{\rm eff}$ =12,000 K and $\log(g)$ =2.0 show indeed a decrease of Γ_1 to below 4/3 over a large fraction of the atmosphere with $\tau_{\rm Ross}<2/3$ (see Fig. 5 of Lobel et al. 1992). Towards higher $T_{\rm eff}$, hydrogen fully thermally ionizes, and hence Γ_1 increases above 4/3. However, our present NLTE calculations of Γ_1 show that stable supergiant models with $T_{\rm eff}$ around 12,000 K have rather stabilizing outer layers (with

 Γ_1 slightly above 4/3; see Fig. 4) because the partial photo-ionization region where $\bar{x} \simeq 0.5$, occurs deeper.

We note, however, that we have set the radiation temperature equal to $T_{\rm eff}$, and W=1/2or $(3 - \sqrt{5})/6$ in our calculations. More accurate computations of the detailed NLTEionization balance, in which $T_{\rm rad}$ varies with height over the atmosphere, and radiation pressure also dilutes with distance, are required to determine the precise boundary parameters where the models become dynamically unstable in the HR-diagram. Such calculations require 'case studies' of various individual supergiants. These stars can have very fast winds and high mass-loss rates, which strongly influences the atmospheric extension. Likewise, we expect that small deviations from an 'average' radiation temperature (but which is proportional to $T_{\rm eff}$) will occur due to variations in the local opacity sources at different atmospheric levels. This $T_{\rm rad}$ -dependency should be obtained from accurate observations of their spectral energy distributions.

Our present calculations, which omit these further refinements, show however a clear trend in which $\langle \Gamma_1 \rangle$ assumes minimum values below 4/3 in stable models of supergiants with 6500 K $\leq T_{\rm eff} \leq$ 7500 K. These atmospheres exist in the extension of the Cepheid instability strip, which has well-defined borders in the HR-diagram. In this area, the smallest values for $\langle \Gamma_1 \rangle$ occur down to the base of these atmospheres, practically independent of the gravity acceleration. It indicates the possible relation between pulsation-variability and dynamic destabilization mechanisms, caused by the decrease of $\langle \Gamma_1 \rangle$. Soukup & Cox (1996) found with time-dependent calculations that the atmospheres of these massive stars become unstable to radial pulsations. They also mention that helium ionization dominates as the driving mechanism, and the contribution from the (thermal) hydrogen ionization zone becomes significant below 5000 K. Long-term spectroscopic and photometric observations of ρ Cas, with $T_{\rm eff}$ =6500 K-7250 K and $\log(L_{\star}/L_{\odot})$ =5.6-5.9, demonstrate that non-radial pulsation modes are excited in these extended atmospheres (Lobel et al. 1994). In a theoretical study of oscillations in cool stars with $\log(L_{\star}/L_{\odot})=5$, Shibahashi & Osaki (1981) found that stable non-radial modes with l=10 can be excited by the ionization zones. When the hydrogen and helium ionization zones are situated too shallowly they cannot excite radial pulsations, but they can drive non-radial modes, which are trapped near the stellar surface. For dynamically stable models, pulsation driving occurs in regions where Γ_3 approaches unity. Lobel et al. (1992) demonstrated that for conditions of cool supergiant atmospheres, the decrease of Γ_3 strongly couples with the decrease of Γ_1 in the partial ionization zones. These considerations imply that the minima we compute for Γ_1 and $\langle \Gamma_1 \rangle$, for low-gravity stars in the extension of the Cepheid strip, can be related with the excitation of stable nonradial pulsations by partial NLTE-ionization of hydrogen in the optically thin part of the atmosphere.

Furthermore, Shibahashi & Osaki (1981) mention convectively unstable zones located just below the photosphere due to hydrogen ionization in their model with $T_{\rm eff}$ =7080 K. In the model with $T_{\rm eff}$ =8000 K the ionization region emerges above the photosphere, which causes a strong difference between the modal properties of both models. In hydrodynamic simulations of compressible convection, which consider the effects of partial (LTE-) ionization of hydrogen, Rast (1992) mentions the importance of coupling of convection with pulsations in Cepheids. From an observational point of view, we note that photospheric absorption lines of yellow hypergiants display an unusually large macrobroadening, which cannot be attributed to rapid rotation (i.e. large $v \sin i$ -values) for these evolved and very extended stars. For example, line profile modeling of high-dispersion observations in ρ Cas yield macro-broadening velocities of ~25 km s⁻¹ (see Fig. 3 of Lobel et al. 1998). Fast large-scale velocities are possibly linked with ionization-induced formation of supersonic vertical flows (plumes), simulated for cool low-luminosity stars (e.g. Rast & Toomre 1993).

Another remarkable aspect of yellow hypergiants (for a review see de Jager 1998) are 'eruptions', which occur on time-scales much longer than the pulsation quasi-period (ca. half a century, say). In an outburst of 1945-46 ρ Cas (F8p) suddenly dimmed and displayed TiO-bands in its spectrum, characteristic of the photospheric temperatures of M-type stars. Within a couple of years (April '47) the star brightened up by nearly a magnitude, and a mid G-type spectrum was recovered around 1950. In 1985-86 the star showed a largerthan-average amplitude in the light curve, which could be associated with shell ejection events (Zsoldos & Percy 1991). Pulsational driving with the occurrence of strong convective motions may excite unstable modes with very fast growth rates, resulting in episodic mass ejection. If such mechanism can account for eruptions of yellow hypergiants, we expect that it is substantially different for the eruptions of LBVs, because strong convective motions induced by partial hydrogen ionization are not expected for these stars, and we compute $<\Gamma_1>$ -values above 4/3 over the entire atmosphere of hydrostatically stable models with $T_{\text{eff}} > 16,000 \text{ K}.$

In a series of papers Nieuwenhuijzen & de Jager (1995), de Jager & Nieuwenhuijzen (1997), and Nieuwenhuijzen & de Jager (2000) presented strong theoretical and observational indications for the existence of a region in the upper HR-diagram where the atmosphere of yellow hypergiants become unstable. The cool boundary of the 'Yellow Evolutionary Void' occurs for *bluewards* evolving massive supergiants at $T_{\rm eff} \simeq 8300$ K and $\log(L_{\star}/L_{\odot}) > 5.6$. Evolutionary calculations show that these stars are expected to evolve along tracks of nearly constant luminosity, below the Humphreys-Davidson limit. They evolve bluewards because massive stars shed copious amounts of mass to the circumstellar/interstellar environment in the red supergiant phase. During redward evolution the very high mass-loss rates reduce the stability of the convective layer, and below a critical envelope mass it contracts into a thinner

radiative envelope which causes rapid blueward evolution. Only for a limited range of initial masses stars become red supergiants and evolve back far bluewards. A possible candidate for such a scenario is HR 8752, for which Israelian, Lobel, & Schmidt (1999) found an increase of the photospheric temperature by 3000 K-4000 K, based on high-resolution spectra collected over the past 30 years. It is suggested that recurrent eruptions in yellow hypergiants occur when these stars approach the cool boundary of the Void, and 'bounce off' redwards. The bouncing against the Void may also explain why most of the cool luminous hypergiants cluster near its low-temperature boundary, while the identification of hypergiants of later spectral type, possibly like VY CMa (of M-type), is seldom.

In their analysis of atmospheric acceleration mechanisms Nieuwenhuijzen & de Jager (1995) show that stable solutions cannot be computed for the atmospheres of blueward evolving yellow hypergiants at the low-temperature boundary of the Void. It results from a time-independent solution of the momentum equation, which considers the Newtonian gravity acceleration derived from the evolutionary mass, the gas, radiation and turbulent pressure gradients, and the momentum of the stellar wind. The latter requires the observed mass-loss rate. An 'effective acceleration' for the atmosphere is obtained iteratively, but which becomes negative at the cool border of the Void. The outwards directed net force causes an unstable atmosphere around $T_{\rm eff}$ =8300 K. We note that their momentum equation incorporates the important compressibility effects due to thermal ionization by the decrease of Γ_1 in the adiabatic sound velocity, and of the isothermal and isochoric factors (χ_{ρ} and $\chi_{\rm T}$) in the gas pressure gradient. We suggest that the determination of instability boundaries for the Void be further improved with the NLTE-calculations of Γ_1 we present. It is important to note that in our computations the minimum of $<\Gamma_1>$ for stable models with lowest gravity acceleration occurs around $T_{\rm eff}$ =6500 K, which does not coincide with the low-temperature border of the Void. However, there is an overlap because $<\Gamma_1>$ approaches values very close to 4/3 in low-gravity models at this border. It suggests that the minima we compute for $<\Gamma_1>$ are rather linked with the driving of stable non-radial pulsation modes for the atmospheres of yellow supergiants in the extension of the Cepheid instability strip, whereas the Void can result from a particular combination of various acceleration mechanisms, combined with the decrease of the overall stability by the larger atmospheric compressibility due to partial NLTE- and LTE-ionization. The high mass-loss rates observed for these streaming atmospheres are also determined by the sonic point, which is situated inside the photospheres of cool massive supergiants. The dynamics of such extended atmospheres must therefore be linked with a prominent mechanism which drives these atmospheric pulsations, and which provides the momentum for their supersonic winds.

Finally, we remark that more definitive conclusions about atmospheric variability mechanisms should be obtained with fully time-dependent hydrodynamic simulations for a number of prototypic hypergiants, like ρ Cas. Our analytical approximations are useful to evaluate important hydrodynamic quantities as the adiabatic sound speed $v_{\rm ad}^2 = \Gamma_1 P_{\rm t}/\rho$ in conditions of NLTE, without having to numerically solve for large systems of non-linear balance equations. With this analytical work we also provide a well-founded basis for more sophisticated numerical hydrodynamic calculations. Time-dependent codes which simulate the pulsation of extended atmospheres (i.e. described by Bessell, Scholz, & Wood 1996; Sasselov 1995) could adequately be updated for hydrodynamic NLTE effects, without the loss of their numerical efficiencies. With the present study we demonstrate that such advanced calculations cannot be based on the usual assumption of local thermodynamic equilibrium. In extended atmospheres, the thermodynamics of non-local equilibrium is required, and ultimately, these calculations also ought to consider non-equilibrium thermodynamic processes for realistic dynamic modeling.

9. Conclusions

1. We present new expressions for the first generalized adiabatic index Γ_1 and the heat capacities, which are required for the study of dynamic stability of supergiant stellar atmospheres. Our equations consider important NLTE effects on the local ionization state by an incident and diluted radiation field, not in equilibrium with the local kinetic gas temperature. We demonstrate analytically that our more general expressions, which are also valid for multi-component gas mixtures, simplify to the classic formulae in which the radiation and kinetic temperature equilibrate.

2. From a numerical application of our formalism to a grid of supergiant model atmospheres with solar abundance and 4000 K $\leq T_{\text{eff}} \leq 20,000$ K, we find that the local values of Γ_1 become very small, below 4/3, over a large fraction of the atmosphere for models with T_{eff} between 7000 K and 8000 K. This results from the incident radiation field with a temperature of the order of the stellar effective temperature, which primarily causes partial photo-ionization of hydrogen. These regions displace deeper down the atmosphere with raising T_{eff} , whereas the thermal partial ionization regions, at the base of the atmosphere, displace outwards. This combined effect causes the deep minimum in the local values of Γ_1 to occur for these cool star atmospheres. Around these effective temperatures, partial NLTEionization causes very high atmospheric compressibilities, by which Γ_1 can even decrease to below unity.

3. Numerical evaluations of Ledoux' stability integral $\langle \Gamma_1 \rangle$ down into the stellar envelope demonstrate that $\langle \Gamma_1 \rangle$ exceeds 4/3 in supergiant models for which we can compute a hydrostatically stable solution. Towards smaller gravity accelerations $\langle \Gamma_1 \rangle$ decreases, and

models become unstable with $\langle \Gamma_1 \rangle \langle 4/3 \rangle$ at the base of the envelope. Stable models with smaller atmospheric gravity assume smaller $\langle \Gamma_1 \rangle$ -values, and Ledoux' stability integral verifies that models of higher $T_{\rm eff}$ destabilize at increasingly larger gravity-values due to the enhancement of radiation pressure.

4. Most importantly, our calculations reveal that for stable supergiant models with $6500 \text{ K} \leq T_{\text{eff}} \leq 7500 \text{ K}, \langle \Gamma_1 \rangle$ assumes minimum values, below 4/3, over a very large fraction of the atmosphere down to its base. Around $T_{\text{eff}}=6500 \text{ K}$ this minimum occurs practically independently of the atmospheric gravity acceleration. These effective temperatures should be considered valid only within a case study for Kurucz atmospheric models. For a given T_{eff} , in atmospheres of increasingly smaller gravity, $\langle \Gamma_1 \rangle$ assumes small values in layers of increasingly lower density due to enhanced partial ionization with the dilution of the radiation field. This corresponds with dynamically destabilizing regions, extending over an increasingly larger geometric fraction in the upper atmospheres of more massive cool supergiants.

I thank Prof. C. de Jager at SRON-Utrecht, for many discussions about the physics of supergiant atmospheres which have stimulated the development of this theoretical work over the past two years. Dr. R. Kurucz is gratefully acknowledged for calculating the new grid of atmospheric models and helpful discussions. The referee is thanked for several useful comments. This research is supported in part by an STScI grant GO-5409.02-93A to the Smithsonian Astrophysical Observatory.

REFERENCES

- Anders, E., & Grevesse, N. 1989, Geochim. Cosmochim. Acta, 53, 197
- Baschek, B., Holweger, H., & Traving, G. 1966, Abhandl. Hamburger Sternwarte, Band VIII, No. 1, Hamburg-Bergedorf, p. 26
- Beaudet, G., & Tassoul, M. 1971, A&A, 13, 209
- Bessell, M. S., Scholz, M., & Wood, P. R. 1996, A&A, 307, 481
- Biermann, L. 1942, Z. Astrophysik, 22, 65
- Chandrasekhar, S. 1939, Introduction to the Study of Stellar Structure, Univ. of Chicago Press, Chicago, p. 55

Claas, W. J. 1951, Recherches Astron. Obs. Utrecht XII, part 1

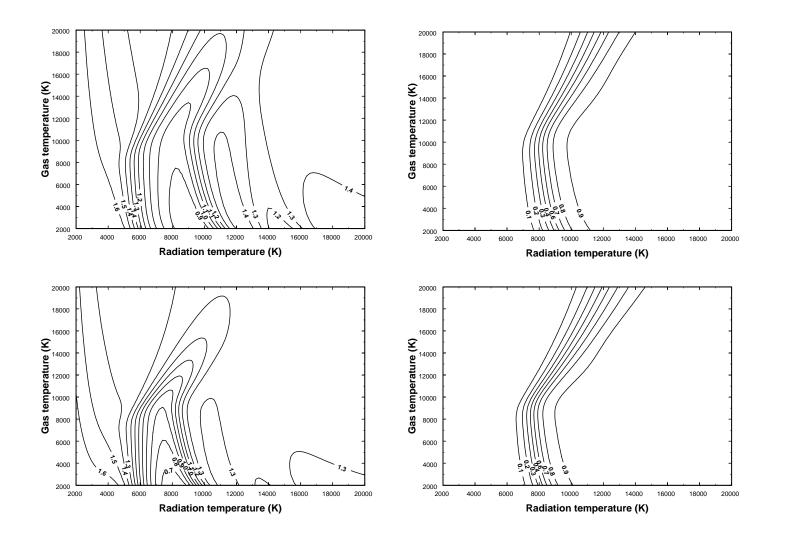
- Cox, J. P., & Giuli, R. T. 1968, Principles of Stellar Structure, Gordon and Breach Science Publ., New York, p. 183, 209
- Däppen, W., Mihalas, D., Hummer, D. G., & Weibel Mihalas, B. 1988, ApJ, 332, 261
- de Jager, C., & Nieuwenhuijzen, H. 1997, MNRAS, 290, L50
- de Jager, C. 1998, A&ARev., 8, 145
- Ecker, G. 1978, in Proc. of IAEA-SMR-32/1, Partially Ionized Systems, 259
- Ecker, G., & Kroll, W. 1963, Phys. Fluids, 8, 354
- Eddington, A. S. 1918, MNRAS, 79, 2
- Eddington, A. S. 1919, MNRAS, 79, 177
- Eddington, A. S. 1926, The Internal Constitution of the Stars, Cambridge Univ. Press, Cambridge, UK, p. 191
- Elliot, J. R., & Kosovichev, A. G. 1998, ApJ, 500, 199
- Elwert, G. 1952, Z. Naturforsch. A. 7, 432, 703
- Fowler, R. A., & Guggenheim, E. A. 1925, MNRAS, 85, 961
- Hartmann, L., & McGregor, K. B. 1980, ApJ, 242, 260
- Hummer, D. G., Mihalas, D. 1988, ApJ, 331, 794
- Humphreys, R. M., & Davidson, K. 1994, PASP, 106, 1025
- Israelian, G., Lobel, A., & Schmidt M. R. 1999, ApJ, 523, L145
- Krishna-Swamy, K. S. 1961, ApJ, 134, 1017
- Kurucz, R. L. 1996, in Model Atmospheres and Spectrum Synthesis, ed. S. Adelman, F. Kupka and W. Weiss (ASP Conf. Ser., 108), 160
- Ledoux, P. 1945, ApJ, 102, 143
- Ledoux, P. 1965, Stars and Stellar Systems, Univ. of Chicago Press, Chicago
- Lobel, A., Achmad, L., de Jager, C., & Nieuwenhuijzen, H. 1992, A&A, 246, 147
- Lobel, A., de Jager, C., Nieuwenhuijzen, H., Smolinski, J., Gesicki, K. 1994, A&A, 291, 226

- Lobel, A. 1997, Pulsation and Atmospherical Instability of Luminous F and G-type Stars, PhD. thesis, Brussels Univ., ISBN 90-423-0014-0 Shaker Publ., Maastricht, p. 83
- Lobel, A., Israelian, G., de Jager, C., Musaev, F., Parker, J. Wm., Mavrogiorgou, A. 1998, A&A, 330, 659
- Maeder, A. 1992, in Instabilities in Evolved Super- and Hypergiants, Proceedings of the International Colloquium in Amsterdam, March 1991, ed., C. de Jager and H. Nieuwenhuijzen (Royal Netherlands Academy of Arts and Sciences, Proceedings, Sect. Physics, First Series, Part 36), 138
- Menzel, D. H., Bhatnagar, P. L., & Sen, H. K. 1963, Stellar Interiors, The International Astrophysics Series, 6, Chapman and Hall, London, p. 79
- Mihalas, D. 1965, ApJ, 141, 564
- Mihalas, D., & Weibel Mihalas, B. 1984, Foundations of Radiation Hydrodynamics, Oxford Univ. Press, Oxford
- Mihalas, D., Däppen, W., Hummer, D. G. 1988, ApJ, 331, 815
- Mihalas, D., Hummer, D. G., Weibel Mihalas, B., & Däppen, W. 1990, ApJ, 350, 300
- Möglich, F., Riewe, K. H., & Rompe, R. 1939, Ann. Phys., 35, 735
- Mollikutty, O. J., Das, M. K., & Tandon, J. N. 1989, Ap&SS, 155, 249
- Nieuwenhuijzen, H., de Jager, C., Cuntz, M., Lobel, A., Achmad, A. 1993, A&A, 280, 195
- Nieuwenhuijzen, H., & de Jager, C. 1995, A&A, 302, 811
- Nieuwenhuijzen, H., & de Jager, C. 2000, A&A, 535, 163
- Rast, M. P. 1992, Compressible Convection with Ionization, PhD. thesis, Univ. Colorado, Dissertation Abstracts International, 54, 886
- Rast, M. P., & Toomre, J. 1993, ApJ, 419, 224
- Rosa, A., & Unsöld, A. 1948, Z. Astrophysik, 25, 20
- Rosseland, S. 1936, Theoretical Astrophysics, Clarendon Press, Oxford
- Sasselov, D., D. 1995, Ap&SS, 210, 329
- Shibahashi, H., & Osaki, Y. 1981, PASJ, 33, 427

- Siedentopf, H. 1933, Astron. Nachrichten, 247, 297
- Siedentopf, H. 1933, Astron. Nachrichten, 249, 53
- Siedentopf, H. 1935, Astron. Nachrichten, 255, 157
- Soukup, M. S., & Cox A. N. 1996, BAAS, 188, #59.05
- Spitzer, L., Jr. 1972, Physical Processes in the Interstellar Medium, Wiley
- Spitzer, L., Jr. 1962, Physics of Fully Ionized Gases, 2nd Edition, Interscience Tracts on Physics and Astronomy, No. 3, Interscience Publ., Wiley
- Stolzmann, W., & Blöcker, T. 2000, ApJ, 361, 1152
- Stothers R. B., & Chin C.-W. 1994, ApJ, 426, L43
- Stothers, R. B. 1999, MNRAS, 305, 365
- Stothers, R. B., & Chin, C.-W. 1999, ApJ, 522, 960
- Strömgren, B. 1948, ApJ, 108, 242
- Unsöld, A. 1948, Z. Astrophysik, 25, 11
- Unsöld, A. 1938, Physik der Sternatmosphären, mit besonderer Berücksichtigung der Sonne, Springer, Berlin, p. 380
- Unsöld, A. 1968, Physik der Sternatmosphären, mit besonderer Berücksichtigung der Sonne, Springer, Berlin, p. 232
- Weymann, R. 1962, ApJ, 136, 844
- Woolley, R. v. d. R., & Stibbs, D. W. N. 1953, The Outer Layers of a Star, Clarendon Press, Oxford, p. 51
- Zsoldos, E., & Percy, J. R. 1991, A&A, 246, 441

This preprint was prepared with the AAS ${\rm IAT}_{\rm E}{\rm X}$ macros v5.0.

Fig. 1.— The left-hand panels show the first adiabatic index Γ_1 computed with partial NLTE-ionization for conditions of cool supergiant atmospheres. The mean ionization fraction \bar{x} (*panels right*) varies with the radiation temperature and the kinetic gas temperature (T_e) . Γ_1 assumes minimum values for $\bar{x} \simeq 0.5$, towards smaller T_e . The upper panels are shown for a gas pressure of 10 dyn cm⁻², and the lower panels for $P_g = 0.5$ dyn cm⁻².



 $^{-}35$ -

Fig. 2.— Γ_1 surface plots for $P_g=10$ dyn cm⁻² (upper panel) and $P_g=1$ dyn cm⁻² (lower panel). The deep minima of Γ_1 result from partial NLTE-ionization of hydrogen with 7000 K $\leq T_{\rm rad} \leq 9000$ K. The minima between 14,000 K and 16,000 K result from the partial ionization of helium. The decrease of P_g yields smaller minima for Γ_1 with values below 0.7, which corresponds to very high gas compression ratios for these conditions in the atmospheres of cool supergiants.

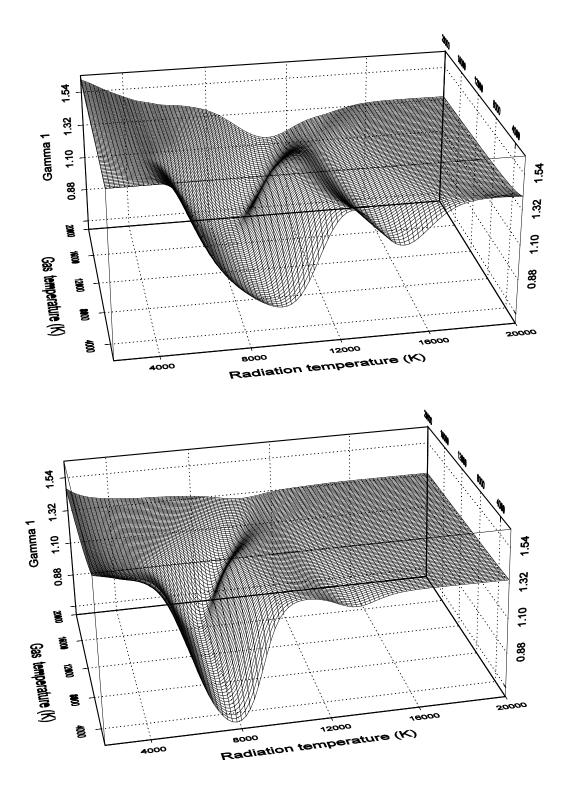


Fig. 3.— The run of Γ_1 in the model atmosphere with $T_{\text{eff}}=8000$ K and $\log(g)=1.0$. The strong decrease of Γ_1 to below 4/3 (dotted horizontal line) results from partial NLTEionization for optical depths $\tau_{\text{Ross}} < 2/3$ ($\sim R_{\star}$) (bold solid line). We assume $T_{\text{rad}}=T_{\text{eff}}$ and W=1/2 for the computation of Γ_1 above R_{\star} . At larger depths in the photosphere, Γ_1 mainly decreases due to thermal (LTE) ionization of H and He. The corresponding mean ionization fraction \bar{x} is shown in the lower panel (bold solid line). At smaller optical depths the gas becomes fully ionized because T_{rad} exceeds T_e . For unrealistic conditions of LTE, with $T_{\text{rad}}=T_e$, these layers would assume a very small \bar{x} , with larger Γ_1 -values (dash-dotted lines). The influence of the dilution of radiation with distance z above R_{\star} is shown with dashed drawn lines. The mean ionization fraction assumes $\bar{x}\simeq 0.5$ at smaller optical depths when the ionizing radiation field dilutes more with increasing distance z. Consequently, the deep minimum of Γ_1 in the upper panel, due to partial NLTE-ionization of hydrogen, occurs at smaller optical depths.

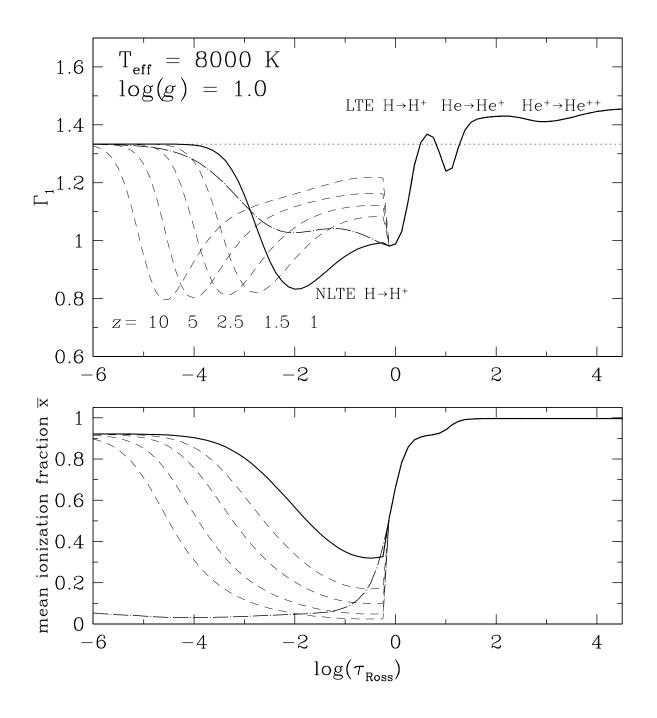


Fig. 4.— The behavior of Γ_1 in the outer envelope of supergiants with 4000 K $\leq T_{\rm eff} \leq$ 20,000 K. Model $T_{\rm eff}$ - and log(g)-values are labeled. The NLTE Γ_1 assumes smallest values of ~0.8 above R_{\star} ($\tau_{\rm Ross} < 2/3$) for models with $T_{\rm eff}$ between 7000 K and 8000 K (upper panel right). We assume $T_{\rm rad} = T_{\rm eff}$ and W = 1/2 for the computation of Γ_1 above R_{\star} . Beneath R_{\star} , the LTE Γ_1 -values decrease to below 4/3 (horizontal dotted lines) due to partial ionization of H and He. These thermal ionization zones displace outwards in models with higher $T_{\rm eff}$, while the partial hydrogen NLTE-ionization region in the outer atmosphere displaces inwards. This causes the deep Γ_1 -minimum for 7000 K $\leq T_{\rm eff} \leq$ 8000 K. Γ_1 assumes increasingly larger values for models of higher $T_{\rm eff}$ (lower panels). For models with $T_{\rm eff} \geq$ 16,000 K and log(g) \geq 2.5 helium is nearly fully ionized, and Γ_1 assumes values above 4/3 over the entire atmosphere (see text).

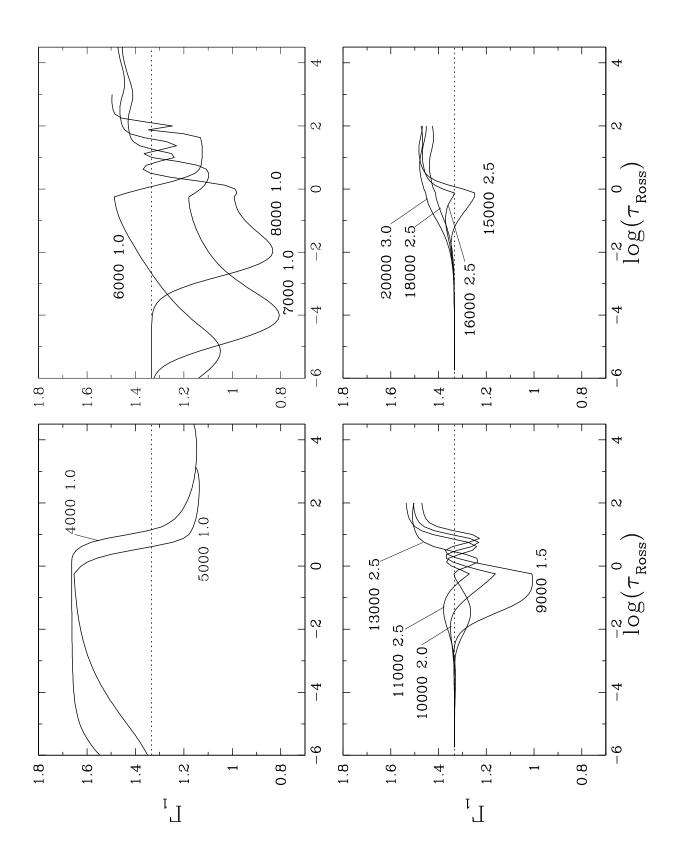


Fig. 5.— Upper panel: Atmospheric models of supergiants with $T_{\text{eff}}=6000$ K are plotted in the $(\log(P_g), T_e)$ -plane, for three gravity accelerations of $\log(g)=1.0$ (diamonds), 0.5 (triangles), and 0.0 (boxes). The solid lines show the contour map of Γ_1 , computed with NLTE for $T_{\text{rad}}=T_{\text{eff}}$ and W=1/2. The run of Γ_1 in the outer atmospheric layers, with $T_e\simeq 4000$ K-5000 K, is very similar. The models differ more in the deeper layers, where different NLTE Γ_1 -values are assumed. In layers with $T_e\simeq T_{\text{eff}}$ (around R_{\star}), Γ_1 decreases towards smaller $\log(g)$ -values because the lines of equal Γ_1 decrease parallel with the local ($\log(P_g)$, T_e)-structure. In deeper layers (below R_{\star}), where $T_e>T_{\text{eff}}$, Γ_1 -values evaluated with NLTEionization stay above 4/3. In these layers, LTE ionization calculations with T_{rad} set equal to T_e are required.

Middle panel: Three models with $T_{\text{eff}}=8000$ K are plotted for $\log(g)=2.0$ (diamonds), 1.5 (triangles), and 1.0 (boxes). The NLTE Γ_1 contour map is computed for $T_{\text{rad}}=8000$ K. In layers near R_{\star} ($T_{\text{e}}\simeq T_{\text{eff}}$), Γ_1 assumes values below 4/3. The map reveals that in models with $\log(g)$ below 1.0 these layers will assume even smaller Γ_1 -values, because their Γ_1 -contours run parallel with the ($\log(P_{\text{g}})$, T_{e})-lines. Stable hydrostatic solutions cannot be computed for these small gravity accelerations.

Lower panel: Three models with $T_{\text{eff}}=11,000$ K are plotted for $\log(g)=3.0$ (diamonds), 2.5 (triangles), and 2.2 (boxes). In layers near R_{\star} ($T_{e}\simeq T_{\text{eff}}$) the Γ_{1} contour map varies perpendicular to the atmospheric structure variations with gravity of the models. The layers above R_{\star} assume Γ_{1} -values around 4/3. Since hydrogen becomes nearly fully ionized, the upper atmospheres are more stable compared to the models with $T_{\text{eff}}=6000$ K and 8000 K.

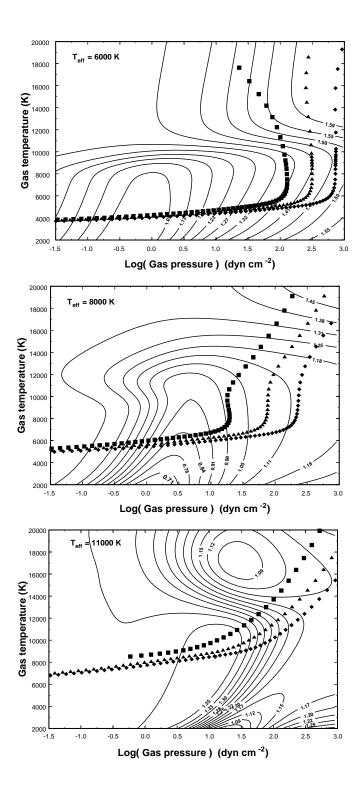


Fig. 6.— The behavior of Γ_1 (thin lines) and $\langle \Gamma_1 \rangle$ (bold solid lines) with optical depth in envelope models of cool supergiants for different gravity accelerations. $\langle \Gamma_1 \rangle$ is integrated to the density at the corresponding optical depth. We assume $T_{\rm rad}=T_{\rm eff}$ and W=1/2 for the computation of Γ_1 above R_{\star} . Higher gravity models are more stable because $\langle \Gamma_1 \rangle$ increases for a given $T_{\rm eff}$ at the base of the envelope with increasing $\log(g)=0.5$ (solid lines), 1.0 (short dash-dotted), 1.5 (long dashed), and 2.0 (long dash-dotted). For a given $\log(g)$, towards higher $T_{\rm eff}$, $\langle \Gamma_1 \rangle$ decreases at the base of the envelope to values close to 4/3 (dotted horizontal line). Models with $\log(g)<1.0$ are unstable for $T_{\rm eff}>8000$ K. The model with $T_{\rm eff}=8500$ K and $\log(g)=1.5$ (short dashed lines in lower panel right) is also shown. The partial ionization zones of hydrogen and helium, where Γ_1 locally decreases, are labeled. For $T_{\rm eff}=6500$ K and 7500 K, $\langle \Gamma_1 \rangle$ assumes minimum values down to the base of the atmosphere ($\log(\tau_{\rm Ross})\sim1.5$) due to partial NLTE and LTE H- and He-ionization, combined with the density- and pressureinversion regions of these models. Note the near gravity-independence for these minima in the models with $T_{\rm eff}=6500$ K (see text).

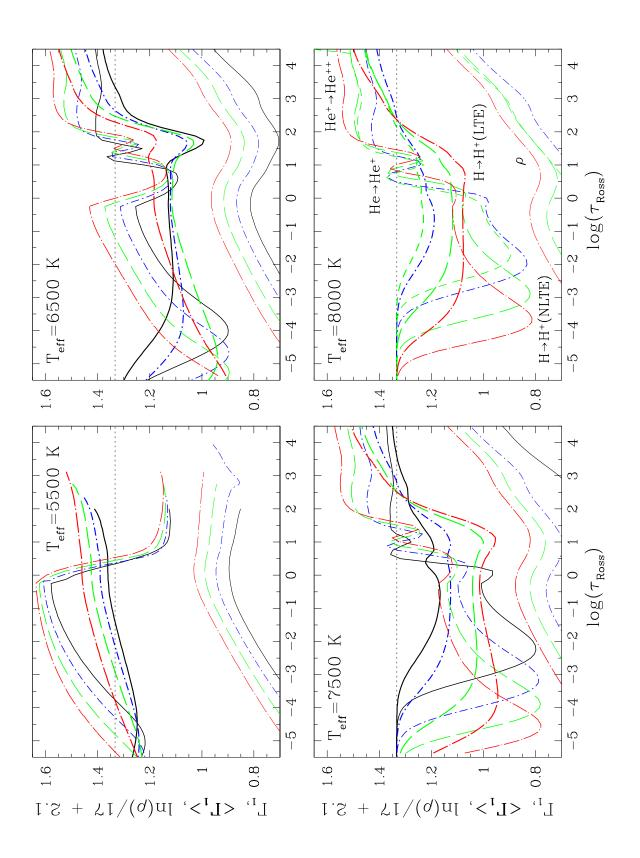
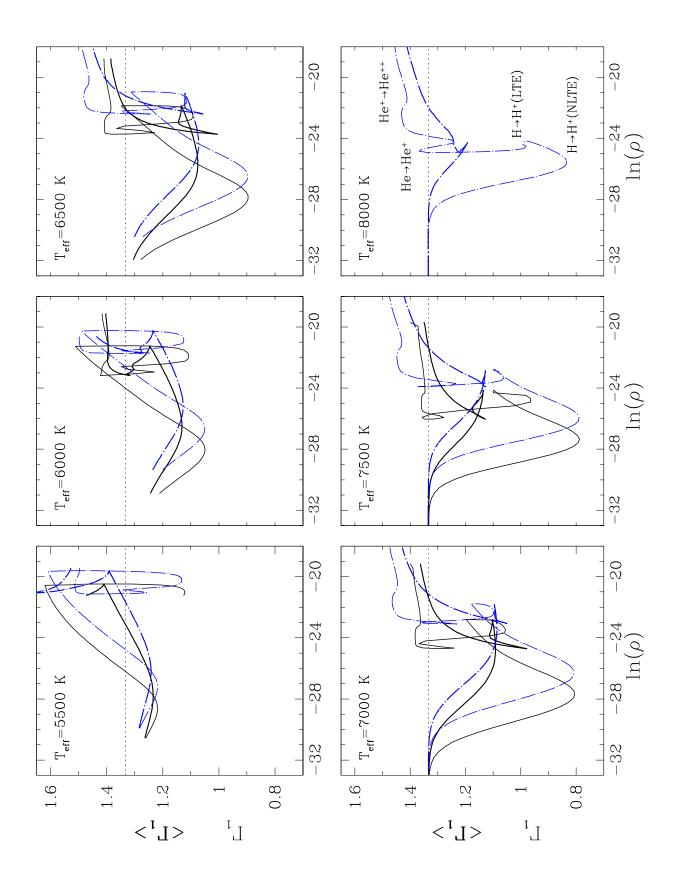


Fig. 7.— The run of Γ_1 (thin lines) and $\langle \Gamma_1 \rangle$ (bold lines) in the atmospheric density scale for log(g)=0.5 (solid lines) and 1.0 (broken lines). $\langle \Gamma_1 \rangle$ assumes minimum values (below 4/3) in the atmosphere of stable models with 6500 K $\leq T_{\rm eff} \leq$ 7500 K. We assume $T_{\rm rad}=T_{\rm eff}$ for the computation of Γ_1 above R_{\star} . Towards smaller gravity acceleration the destabilizing regions, due to partial NLTE-ionization of hydrogen, occur at lower density with the dilution of the ionizing radiation field (see text).



APPENDIX

The first adiabatic index is defined by the adiabatic thermodynamic derivative:

$$\Gamma_1 \equiv \left(\frac{\partial \ln P_{\rm t}}{\partial \ln \rho}\right)_{\rm ad} \,, \tag{1}$$

which can also be expressed by combining three thermodynamic quantities:

$$\Gamma_1 = \frac{c_{P_{\rm t}}}{c_v} \chi_\rho \,, \tag{2}$$

where c_v , c_{P_t} and χ_{ρ} denote the heat capacity at constant volume, at constant total pressure, and the isothermal factor, respectively. The total pressure, including the radiation pressure is given by the following equation of state:

$$P_{\rm t} = P_{\rm g} + P_{\rm rad} = N \, k \, T_{\rm e} \, (1 + \bar{x}) \, \rho + \frac{1}{3} \, a \, W \, T_{\rm rad}^4 \,, \tag{3}$$

where k is the Boltzmann constant, N the total number of particles per unit mass, and a is the radiation density constant. W is the geometric dilution function for the radiation pressure with distance d from the stellar surface R_{\star} . At the surface $z=d/R_{\star}=1$, hence W(z=1)=1/2 with

$$W(z) = 1/2 \left(1 - \sqrt{1 - 1/z^2}\right).$$
(4)

The ionization equation, modified for photo-ionization from the ground level for every element i, is (Sect. 2.1):

$$\frac{x_i}{1-x_i}\bar{x} = C_i W \frac{T_e^{\frac{1}{2}}}{\rho} T_{\text{rad}} \exp\left(-\frac{I_i}{k T_{\text{rad}}}\right), \qquad (5)$$

where C_i is a constant, and x_i the ionization fraction of element *i*, which is singly-ionized from the ground level, with ionization energy I_i , by the incident radiation field of temperature T_{rad} . We denote the mean ionization fraction of the mixture with *m* elements:

$$\bar{x} = \sum_{i=1}^{m} \nu_i \, x_i \,, \tag{6}$$

where $\nu_i = N_i/N$ is the element abundance having N_i particles per unit mass, and $\sum_i \nu_i = 1$ or $N = \sum_i N_i$. Hence, the total number of electrons per unit mass is $N_e = \bar{x} N$.

When the radiation temperature $T_{\rm rad}$ and the kinetic gas temperature $T_{\rm e}$ are independent quantities, the specific heat capacity (per unit mass) at constant volume v (or density,

$$c_{v} \equiv \left(\frac{\partial e}{\partial T_{\rm e}}\right)_{\rho, T_{\rm rad}} + \left(\frac{\partial e}{\partial T_{\rm rad}}\right)_{\rho, T_{\rm e}}.$$
(7)

The internal energy function in Eq. (7) is given by:

$$e = N k T_{\rm e} \left(\frac{3}{2} (1 + \bar{x}) + \sum_{i=1}^{m} \nu_i \left(x_i \frac{I_i}{kT_{\rm e}} + x_i \frac{w_i}{u_i} + x_i^0 \frac{w_i^0}{u_i^0} \right) \right) + \frac{a W T_{\rm rad}^4}{\rho},$$
(8)

where $x_i^0 = 1 - x_i$ denotes the neutral particle fraction. The two electronic energy terms of Eq. (8) include the partition functions which are defined by: $u_i = \sum_{r=0}^{\infty} g_{r,i} e^{-\frac{\chi_{r,i}}{kT_e}}$ and $w_i = \sum_{r=0}^{\infty} g_{r,i} \left(\frac{\chi_{r,i}}{kT_e}\right) e^{-\frac{\chi_{r,i}}{kT_e}}$, where $g_{r,i}$ is the statistical weight of the r^{th} excitation level. The partition functions of the neutral fractions are indicated with the (0) superscript.

In conditions of stellar atmospheres, the kinetic and ionic terms largely outweigh the electronic terms, and since we assume ionization from the ground level only, the electronic terms can be neglected, yielding:

$$e = \frac{3}{2} N k T_{\rm e} \left(1 + \bar{x}\right) + N \sum_{i=1}^{m} \nu_i x_i I_i + \frac{a W T_{\rm rad}^4}{\rho}.$$
 (9)

The specific heat capacity at constant total pressure in Eq. (2) is defined as the sum of the derivatives of the enthalpy function $h = e + P_t/\rho$ to both independent temperatures:

$$c_{P_{\rm t}} \equiv \left(\frac{\partial h}{\partial T_{\rm e}}\right)_{P_{\rm t}, T_{\rm rad}} + \left(\frac{\partial h}{\partial T_{\rm rad}}\right)_{P_{\rm t}, T_{\rm e}},\tag{10}$$

where

$$h = \frac{5}{2} N k T_{\rm e} \left(1 + \bar{x}\right) + N \sum_{i=1}^{m} \nu_i x_i I_i + \frac{\frac{4}{3} a W T_{\rm rad}^4}{\rho}.$$
 (11)

We proceed by deriving the detailed expressions for the individual terms of Eq. (7) and Eq. (10).

In Eq. (7) the kinetic temperature derivative at constant density yields:

$$\left(\frac{\partial e}{\partial T_{\rm e}}\right)_{\rho} = \frac{3}{2}N k \left((1+\bar{x}) + T_{\rm e} \left(\frac{\partial \bar{x}}{\partial T_{\rm e}}\right)_{\rho} \right) + N \sum_{i} \nu_{i} I_{i} \left(\frac{\partial x_{i}}{\partial T_{\rm e}}\right)_{\rho}, \qquad (12)$$

and the radiation temperature derivative yields:

$$\left(\frac{\partial e}{\partial T_{\rm rad}}\right)_{\rho} = \frac{3}{2}N \, k \, T_{\rm e} \left(\frac{\partial \bar{x}}{\partial T_{\rm rad}}\right)_{\rho} + N \, \sum_{i} \nu_{i} \, I_{i} \, \left(\frac{\partial x_{i}}{\partial T_{\rm rad}}\right)_{\rho} + 12 \, \alpha \, \theta \, N \, k \, (1 + \bar{x}) \,, \tag{13}$$

In Eq. (10) the kinetic temperature derivative at constant total pressure yields:

$$\left(\frac{\partial h}{\partial T_{\rm e}}\right)_{P_{\rm t}} = \frac{5}{2} N k \left((1+\bar{x}) + T_{\rm e} \left(\frac{\partial \bar{x}}{\partial T_{\rm e}}\right)_{P_{\rm t}}\right) + N \sum_{i} \nu_{i} I_{i} \left(\frac{\partial x_{i}}{\partial T_{\rm e}}\right)_{P_{\rm t}} - 4\alpha N k \left(1+\bar{x}\right) \left(\frac{\partial \ln \rho}{\partial \ln T_{\rm e}}\right)_{P_{\rm t}},$$
(14)

and the radiation temperature derivative casts by using $P_{\rm rad} = \frac{1}{3} a W T_{\rm rad}^4$ into:

$$\left(\frac{\partial h}{\partial T_{\rm rad}}\right)_{P_{\rm t}} = \frac{5}{2} N k T_{\rm e} \left(\frac{\partial \bar{x}}{\partial T_{\rm rad}}\right)_{P_{\rm t}} + N \sum_{i} \nu_{i} I_{i} \left(\frac{\partial x_{i}}{\partial T_{\rm rad}}\right)_{P_{\rm t}}
+4 \alpha N k \theta \left(1 + \bar{x}\right) \left(4 - \left(\frac{\partial \ln \rho}{\partial \ln T_{\rm rad}}\right)_{P_{\rm t}}\right).$$
(15)

Hence, both heat capacities are obtained from the detailed evaluation of two thermodynamic quantities in Eq. (12) and Eq. (13):

$$\left(\frac{\partial x_i}{\partial T_{\rm e}}\right)_{\rho}$$
, and $\left(\frac{\partial x_i}{\partial T_{\rm rad}}\right)_{\rho}$, (16)

and with Eq. (6)

$$\left(\frac{\partial \bar{x}}{\partial T_{\rm e}}\right)_{\rho} = \sum_{i} \nu_{i} \left(\frac{\partial x_{i}}{\partial T_{\rm e}}\right)_{\rho}, \text{ and } \left(\frac{\partial \bar{x}}{\partial T_{\rm rad}}\right)_{\rho} = \sum_{i} \nu_{i} \left(\frac{\partial x_{i}}{\partial T_{\rm rad}}\right)_{\rho}.$$
 (17)

Four thermodynamic quantities are to be evaluated in Eq. (14) and Eq. (15):

$$\left(\frac{\partial x_i}{\partial T_{\rm e}}\right)_{P_{\rm t}}, \left(\frac{\partial x_i}{\partial T_{\rm rad}}\right)_{P_{\rm t}}, \left(\frac{\partial \rho}{\partial T_{\rm e}}\right)_{P_{\rm t}}, \text{ and } \left(\frac{\partial \rho}{\partial T_{\rm rad}}\right)_{P_{\rm t}},$$
 (18)

for which also

$$\left(\frac{\partial \bar{x}}{\partial T_{\rm e}}\right)_{P_{\rm t}} = \sum_{i} \nu_{i} \left(\frac{\partial x_{i}}{\partial T_{\rm e}}\right)_{P_{\rm t}} \text{ and } \left(\frac{\partial \bar{x}}{\partial T_{\rm rad}}\right)_{P_{\rm t}} = \sum_{i} \nu_{i} \left(\frac{\partial x_{i}}{\partial T_{\rm rad}}\right)_{P_{\rm t}}.$$
 (19)

i. The kinetic temperature derivative of the ionization equation (5) at constant density and radiation temperature yields after grouping terms and some rearrangement:

$$\left(\frac{\partial x_i}{\partial \ln T_{\rm e}}\right)_{\rho} = x_i \left(1 - x_i\right) \left(\frac{1}{2} - \left(\frac{\partial \ln \bar{x}}{\partial \ln T_{\rm e}}\right)_{\rho}\right) , \qquad (20)$$

which casts with Eq. (17) (multiplying both sides with $\sum_i \nu_i$), after factorization, into:

$$\left(\frac{\partial \bar{x}}{\partial T_{\rm e}}\right)_{\rho} = \frac{1}{2T_{\rm e}} \frac{\bar{x} \sum_{i} \nu_{i} x_{i} (1-x_{i})}{\sum_{i} \nu_{i} x_{i} (1-x_{i}) + \bar{x}}.$$
(21)

We obtain by inserting Eq. (21) in Eq. (20) for every element *i*:

$$\left(\frac{\partial x_i}{\partial T_{\rm e}}\right)_{\rho} = \frac{1}{2 T_{\rm e}} \frac{x_i (1 - x_i) \sum_i \nu_i x_i}{\sum_i \nu_i x_i (1 - x_i) + \sum_i \nu_i x_i} \,. \tag{22}$$

Equation (12) reduces, after inserting Eq. (21) and Eq. (22) and grouping terms, to:

$$\begin{pmatrix} \frac{\partial e}{\partial T_{\rm e}} \end{pmatrix}_{\rho} = N k \left(\frac{3}{2} (1+\bar{x}) + \frac{1}{2} \left(\frac{3}{2} \bar{x} - \sum_{i} \nu_{i} x_{i} (1-x_{i}) \frac{I_{i}}{k T_{\rm e}} \right) \frac{\sum_{i} \nu_{i} x_{i} (1-x_{i})}{\bar{x} + \sum_{i} \nu_{i} x_{i} (1-x_{i})} \right) + N k \frac{1}{2} \sum_{i} \nu_{i} x_{i} (1-x_{i}) \frac{I_{i}}{k T_{\rm e}}$$
(23)

$$= N k \left(\frac{3}{2} (1+\bar{x}) + \frac{\bar{x}}{2} \frac{\sum_{i} \nu_{i} x_{i} (1-x_{i}) \left(\frac{3}{2} + \frac{I_{i}}{k T_{e}}\right)}{\bar{x} + \sum_{i} \nu_{i} x_{i} (1-x_{i})} \right) .$$
(24)

ii. Analogously, the radiation temperature derivative of the ionization equation (5) at constant density and kinetic temperature yields after grouping terms and some rearrangement:

$$\left(\frac{\partial x_i}{\partial \ln T_{\rm rad}}\right)_{\rho} = x_i \left(1 - x_i\right) \left(\left(1 + \frac{I_i}{k T_{\rm rad}}\right) - \left(\frac{\partial \ln \bar{x}}{\partial \ln T_{\rm rad}}\right)_{\rho}\right), \tag{25}$$

which casts with Eq. (17) after factorization into:

$$\left(\frac{\partial \bar{x}}{\partial T_{\rm rad}}\right)_{\rho} = \frac{1}{T_{\rm rad}} \frac{\bar{x} \sum_{i} \nu_{i} x_{i} (1 - x_{i}) \left(1 + \frac{I_{i}}{k T_{\rm rad}}\right)}{\sum_{i} \nu_{i} x_{i} (1 - x_{i}) + \bar{x}} \,. \tag{26}$$

We obtain by inserting Eq. (26) in Eq. (25) for every element *i*:

$$\left(\frac{\partial x_i}{\partial T_{\rm rad}}\right)_{\rho} = \frac{1}{T_{\rm rad}} x_i (1-x_i) \left(\left(1 + \frac{I_i}{k T_{\rm rad}}\right) - \frac{\sum_i \nu_i x_i (1-x_i) \left(1 + \frac{I_i}{k T_{\rm rad}}\right)}{\sum_i \nu_i x_i (1-x_i) + \sum_i \nu_i x_i} \right).$$
(27)

Equation (13) reduces, after inserting Eq. (26) and Eq. (27) and grouping terms, to:

$$\left(\frac{\partial e}{\partial T_{\rm rad}}\right)_{\rho} = N k \left(\left(\frac{3}{2} \theta \,\bar{x} - \sum_{i} \nu_{i} x_{i} (1-x_{i}) \frac{I_{i}}{k T_{\rm rad}}\right) \frac{\sum_{i} \nu_{i} x_{i} (1-x_{i}) \left(1 + \frac{I_{i}}{k T_{\rm rad}}\right)}{\bar{x} + \sum_{i} \nu_{i} x_{i} (1-x_{i})} \right) + N k \left(\sum_{i} \nu_{i} x_{i} (1-x_{i}) \frac{I_{i}}{k T_{\rm rad}} \left(1 + \frac{I_{i}}{k T_{\rm rad}}\right) + 12 \alpha \theta (1+\bar{x})\right). \quad (28)$$

Hence, with Eq. (7) we obtain the total heat capacity at constant volume by summing Eq. (23) and Eq. (28), and grouping terms:

$$\frac{c_{v}}{N\,k} = \left(\frac{3}{2} + 12\,\alpha\,\theta\right)(1+\bar{x}) + \sum_{i}\nu_{i}x_{i}(1-x_{i})\frac{I_{i}}{k\,T_{e}}\left(\frac{1}{2} + \theta\left(1+\frac{I_{i}}{k\,T_{rad}}\right)\right) \\
+ \left(\frac{3}{2}\bar{x} - \sum_{i}\nu_{i}x_{i}(1-x_{i})\frac{I_{i}}{k\,T_{e}}\right)\frac{\sum_{i}\nu_{i}x_{i}(1-x_{i})\left(\frac{1}{2} + \theta\left(1+\frac{I_{i}}{k\,T_{rad}}\right)\right)}{\bar{x} + \sum_{i}\nu_{i}x_{i}(1-x_{i})}, \quad (29)$$

where we normalize the specific heat capacity to the gas constant to obtain dimensionless units. When denoting:

$$X = \sum_{i} \nu_i x_i (1 - x_i) , \qquad (30)$$

$$Y = \sum_{i} \nu_{i} x_{i} (1 - x_{i}) \frac{I_{i}}{k T_{e}}, \qquad (31)$$

and we define the functions Q and G for element i:

$$Q_i = \frac{1}{2} + \theta \left(1 + \frac{I_i}{k T_{\rm rad}} \right) , \qquad (32)$$

$$G_i = Q_i \left(\frac{\frac{3}{2}\bar{x} - Y}{\bar{x} + X} + \frac{I_i}{kT_e}\right) , \qquad (33)$$

Eq. (29) can formally be expressed:

$$\frac{c_v}{N\,k} = \left(\frac{3}{2} + 12\,\alpha\,\theta\right)(1+\bar{x}) + \sum_i \nu_i x_i(1-x_i)\,G_i\,.$$
(34)

Equations (30)-(33) enable a similar compact form for the detailed expression of the heat capacity at constant total pressure, which we obtain below.

iii. The kinetic temperature derivative of the ionization equation (5) at constant total pressure and radiation temperature yields after grouping terms and some rearrangement:

$$\left(\frac{\partial x_i}{\partial \ln T_{\rm e}}\right)_{P_{\rm t}} = x_i \left(1 - x_i\right) \left(\frac{3}{2} - \frac{1}{\bar{x}(1 + \bar{x})} \left(\frac{\partial \bar{x}}{\partial \ln T_{\rm e}}\right)_{P_{\rm t}}\right) , \qquad (35)$$

which casts with Eq. (19) after factorization into:

$$\left(\frac{\partial \bar{x}}{\partial T_{\rm e}}\right)_{P_{\rm t}} = \frac{3}{2 T_{\rm e}} \frac{\bar{x}(1+\bar{x}) \sum_{i} \nu_{i} x_{i}(1-x_{i})}{\bar{x}(1+\bar{x}) + \sum_{i} \nu_{i} x_{i}(1-x_{i})}.$$
(36)

We obtain by inserting Eq. (36) in Eq. (35) for every element *i*:

$$\left(\frac{\partial x_i}{\partial T_{\rm e}}\right)_{P_{\rm t}} = \frac{3}{2 T_{\rm e}} \frac{x_i (1-x_i) \sum_i \nu_i x_i \left(1 + \sum_i \nu_i x_i\right)}{\sum_i \nu_i x_i (1-x_i) + \sum_i \nu_i x_i \left(1 + \sum_i \nu_i x_i\right)},\tag{37}$$

for which we note the formal resemblance with Eq. (22), apart from an extra factor $(1 + \sum_{i} \nu_{i} x_{i})$ in the numerator and the second term of the denominator.

iv. The kinetic temperature derivative of the density at constant total pressure and radiation temperature results from differentiating the equation of state Eq. (3):

$$\left(\frac{\partial \ln \rho}{\partial \ln T_{\rm e}}\right)_{P_{\rm t}} = -\left(1 + \frac{1}{1 + \bar{x}} \left(\frac{\partial \bar{x}}{\partial \ln T_{\rm e}}\right)_{P_{\rm t}}\right). \tag{38}$$

v. The radiation temperature derivative of the ionization equation (5) at constant total pressure and kinetic temperature yields after grouping terms and some rearrangement:

$$\left(\frac{\partial x_i}{\partial \ln T_{\rm rad}}\right)_{P_{\rm t}} = x_i \left(1 - x_i\right) \left(1 + 4\alpha + \frac{I_i}{k T_{\rm rad}} - \frac{1}{\bar{x}(1 + \bar{x})} \left(\frac{\partial \bar{x}}{\partial \ln T_{\rm rad}}\right)_{P_{\rm t}}\right) , \qquad (39)$$

which casts with Eq. (19) after factorization into:

$$\left(\frac{\partial \bar{x}}{\partial T_{\rm rad}}\right)_{P_{\rm t}} = \frac{1}{T_{\rm rad}} \frac{\bar{x}(1+\bar{x})\sum_{i}\nu_{i}x_{i}(1-x_{i})\left(1+4\alpha+\frac{I_{i}}{kT_{\rm rad}}\right)}{\bar{x}(1+\bar{x})+\sum_{i}\nu_{i}x_{i}(1-x_{i})}.$$
(40)

We obtain by inserting Eq. (40) in Eq. (29) for every element i:

$$\left(\frac{\partial x_i}{\partial \ln T_{\rm rad}}\right)_{P_{\rm t}} = x_i(1-x_i) \left(1+4\alpha+\frac{I_i}{kT_{\rm rad}}-\frac{\sum_i \nu_i x_i(1-x_i)\left(1+4\alpha+\frac{I_i}{kT_{\rm rad}}\right)}{\sum_i \nu_i x_i(1-x_i)+\sum_i \nu_i x_i\left(1+\sum_i \nu_i x_i\right)}\right),\tag{41}$$

for which we note the formal resemblance with Eq. (27), apart from the extra terms with 4α in the numerator, and an extra factor $(1 + \sum_{i} \nu_{i} x_{i})$ in the second term of the denominator.

vi. The radiation temperature derivative of the density at constant total pressure and kinetic temperature results from differentiating the equation of state Eq. (3):

$$\left(\frac{\partial \ln \rho}{\partial \ln T_{\rm rad}}\right)_{P_{\rm t}} = -\left(4\alpha + \frac{1}{1+\bar{x}}\left(\frac{\partial \bar{x}}{\partial \ln T_{\rm rad}}\right)_{P_{\rm t}}\right). \tag{42}$$

Hence, with Eq. (10) we obtain the total heat capacity at constant total pressure by summing Eq. (14) and Eq. (15), and grouping terms:

$$\frac{c_{P_{t}}}{Nk} = \left(\frac{5}{2} + 16\,\alpha\,\theta - 4\,\alpha\,\left(\left(\frac{\partial\ln\rho}{\partial\ln T_{e}}\right)_{P_{t}} + \theta\,\left(\frac{\partial\ln\rho}{\partial\ln T_{rad}}\right)_{P_{t}}\right)\right)\,(1+\bar{x})$$

$$+ \frac{5}{2}T_{e}\left(\left(\frac{\partial \bar{x}}{\partial T_{e}}\right)_{P_{t}} + \left(\frac{\partial \bar{x}}{\partial T_{rad}}\right)_{P_{t}}\right) + \sum_{i}\nu_{i}\frac{I_{i}}{k}\left(\left(\frac{\partial x_{i}}{\partial T_{e}}\right)_{P_{t}} + \left(\frac{\partial x_{i}}{\partial T_{rad}}\right)_{P_{t}}\right), \qquad (43)$$

where we normalize the specific heat capacity to the gas constant to obtain dimensionless units.

When inserting Eqns. (36)–(38) and Eqns. (40)–(42) in Eq. (43), and defining with Eqns. (30)–(32) the function H_i for element *i*:

$$H_{i} = (Q_{i} + 1 + 4\alpha\theta) \left(\frac{\left(\frac{5}{2} + 4\alpha\right)\bar{x}(1 + \bar{x}) - Y}{\bar{x}(1 + \bar{x}) + X} + \frac{I_{i}}{kT_{e}}\right),$$
(44)

we obtain, after grouping terms, the formal expression:

$$\frac{c_{P_{t}}}{Nk} = \left(\frac{5}{2} + 4\alpha \left(4\theta \left(\alpha + 1\right) + 1\right)\right) \left(1 + \bar{x}\right) + \sum_{i} \nu_{i} x_{i} (1 - x_{i}) H_{i}.$$
(45)