

Gamma-Ray Burst Afterglows with Energy Injection: Homogeneous versus Wind External Media⁰

WANG Wei^{1,2} and DAI Zi-Gao¹

¹Department of Astronomy, Nanjing University, Nanjing 210093

²Beijing Astronomical Observatory, Chinese Academy of Sciences, Beijing 100012

E-mail wwang@lamost.bao.ac.cn

Assuming an adiabatic evolution of a gamma-ray burst (hereafter GRB) fireball interacting with an external medium, we calculate the hydrodynamics of the fireball with energy injection from a strongly magnetic millisecond pulsar through magnetic dipole radiation, and we obtain the light curve of the optical afterglow from the fireball by synchrotron radiation. Results are given both for a homogeneous external medium and for a wind ejected by GRB progenitor. Our calculations are also available in both ultra-relativistic and non-relativistic phases. Furthermore, the observed R-band light curve of GRB000301C can be well fitted in our model, which might provide a probe of the properties of GRB progenitors.

PACS: 98.70.Rz, 97.60.Jd, 95.30.Lz

Since the measurement of the redshift of GRB970508, gamma-ray bursts (GRBs) as the cosmological origin are confirmed.¹ Thus, one of the most important issues is the nature of the central engine. The popular theoretical explanation for their radiation properties has been commonly thought to be the fireball model², in which GRBs result from the dissipation of the kinetic energy of the relativistically expanding fireballs. Two main ideas have been proposed to realize the dissipation: the internal and external shock model. In the present letter, we will consider the external shock model which reproduces very well the delayed emission at lower energy.

A number of afterglows from GRBs have been observed at X-ray, optical and radio wavelengths, whose major features can be explained by simple standard models.^{3,4} We consider a newborn millisecond pulsar with a strong magnetic field at the center of the fireball,⁵ which may be formed by several models: accretion-induced collapse of magnetized white dwarfs,⁶ merger of two neutron stars,⁷ and accretion-induced phase transitions of neutron stars to strange stars.^{8,9} It has been proposed that very strongly magnetized pulsars may be the central engine of GRBs.⁵ It's natural to expect that if a GRB results

⁰This work was supported by the National Natural Science Foundation of China under grant 19825109 and the National 973 project.

from the birth of a strongly magnetic millisecond pulsar, then after the main GRB, the pulsar continuously supplies energy to the fireball through magnetic dipole radiation. And during the process, we haven't consider gravitational radiation due to the very high surface temperature of the newborn pulsar.¹⁰ The power of the pulsar is radiated away mainly through electromagnetic waves with frequency of $\omega = 2\pi/P$, where P is the period of the pulsar. Once the electromagnetic waves propagate in the shocked interstellar medium (ISM), they will be absorbed for $\omega_p > \omega$,⁵ where ω_p is the plasma frequency of the shocked ISM.

At the center of the fireball, the pulsar loses its rotational energy through magnetic dipole radiation,⁷ whose power is given by

$$L = 4 \times 10^{43} B_{\perp,12}^2 P_{i,ms}^{-4} R_{NS,6}^6 \left(1 + \frac{t_b}{T}\right)^{-2} \text{ erg s}^{-1}, \quad (1)$$

where $B_{\perp,12} = B_s \sin \theta / 10^{12} \text{G}$, B_s is the surface dipole field strength, θ is the angle between the magnetic dipole moment and rotational axis, $P_{i,ms}$ is the initial period in units of 1ms, and $R_{NS,6}$ is the stellar radius in units of 10^6cm , t_b is the burster time and T is the initial spin-down timescale defined by $T = P/2\dot{P}$.

In the following we will consider the adiabatic expansion of a fireball. In the fixed frame, the total kinetic energy of the fireball is¹¹

$$E_k = (\gamma - 1)(M_0 + M_{sw})c^2 + \gamma U, \quad (2)$$

where γ is the bulk Lorentz factor, M_0 is the rest mass ejected from the GRB central engine, M_{sw} is the rest mass of the swept-up medium, U is the internal energy, and Huang et al.^{12,13} suggest $U = (\gamma - 1)M_{sw}c^2$, which is available in both ultra-relativistic and non-relativistic phases. For an adiabatic fireball, the change of the kinetic energy equals to the energy which the fireball has obtained from the pulsar through magnetic dipole radiation:

$$\frac{dE_k}{dt_b} = (1 - \beta)L(t), \quad (3)$$

where $\beta = (1 - 1/\gamma^2)^{\frac{1}{2}}$, $t = t_b - R/c$ is the observed time, and R is the blast wave radius. From equations (2) and (3), we can find

$$\frac{d\gamma}{dt_b} = \frac{(1 - \beta)L(t)}{(M_0 + 2\gamma M_{sw})c^2} - \frac{\gamma^2 - 1}{M_0 + 2\gamma M_{sw}} \frac{dM_{sw}}{dt_b}. \quad (4)$$

Generally, it is assumed that the medium surrounding the GRB source is homogeneous, $n(R) = n_*$. However, if a collapsing massive star¹⁴ is the origin of a relativistic fireball, the

circum-burst medium is the wind ejected by the star prior to its collapse, whose density decreases outwards. Recently, the discovery of the connection between supernovae and GRBs is a strong support to the assumption that some GRBs come from collapsars.¹⁵ The dynamical evolution and afterglow in the wind model are expected to be very different from those in the homogeneous case. Significant work in this direction has been done by some researchers.^{3,16} The baryon number density of the wind medium is expected to be $n(R) = AR^{-2}$, where $A = 3.0 \times 10^{35} A_* \text{cm}^{-1}$,¹⁶ In the present work, we give more detailed calculations in both the homogeneous external medium and the wind, and investigate the difference between the dynamical evolution and light curves of afterglows arising for two types of external medium to find ways for distinguishing between the two models.

Based on the model described above, we have evaluated the propagation of the blast wave numerically by taking $E_0 = 10^{51} \text{ergs}$, $n_* = 1 \text{cm}^{-3}$, $A_* = 1$, $M_0 = 5 \times 10^{-6} M_\odot$, $P_i = 1 \text{ms}$, $R_{NS} = 10^6 \text{cm}$, and $I = 2.0 \times 10^{45} \text{g cm}^2$. To describe completely the properties of the case with energy injection, we also calculate afterglows without energy injection as a comparison. In Figure 1 and 2, the solid lines correspond to the case without energy injection, the dotted lines to the surface magnetic field strength of the pulsar, $B_s = 10^{12} \text{G}$, the dashed lines to $B_s = 10^{13} \text{G}$ and the dash-dotted lines to $B_s = 10^{14} \text{G}$.

Figure 1 shows the evolution of the bulk Lorentz factor in the homogeneous ISM and wind models. From this figure, we can see that the bulk Lorentz factor decreases faster firstly but more slowly later in the wind model than in the homogeneous case. When comparing the cases with and without energy injection, we find that the bulk Lorentz factor in the former is slightly larger than that of the latter, and with the different surface magnetic field strengths of the pulsars, the timescales at which the effect of energy injection on the evolution of the fireball becomes significant are variable accordingly.

To compare with the observations, we need to calculate synchrotron radiation from the shocked medium, in which we take the same electron distribution as in Dai et al..¹⁷ In Figure 2, we show the computed R-band optical light curves. In these figures, some of the parameters are fixed ($\xi_e = 0.1$, $\xi_B = 0.01$, $D_L = 3 \text{Gpc}$). Figure 2a corresponds to the homogeneous case, and Figure 2b to the wind case. We clearly see that the afterglow light curves in the wind model are steeper than those in the homogenous medium, verifying our expectation. Furthermore, we find that the magnitude of the optical afterglow from the fireball first decreases rapidly with time, subsequently flattens, and finally declines again. From the existence of the flattening in the light curves, we may successfully explain the flattening and steepening optical features observed in some GRB afterglows which contradict with the results of the standard model.

According to the numerical results above, we can use our model to study some

GRBs whose afterglows appear anomalous, such as GRB 000301C. We employ a standard cosmology with $H_0 = 65 \text{ km s}^{-1} \text{ Mpc}^{-1}$, $\Omega_0 = 1.0$ and $\Lambda = 0$. GRB 000301C is one of the latest afterglows to exhibit a sharp break in the optical light curve. The redshift was measured using the Hubble Space Telescope to be 1.95 ± 0.1 by Smette et al.¹⁸ and was later refined by Castro et al.¹⁹ using the Keck II 10-m Telescope to a value of 2.0335 ± 0.0003 , corresponding to $D_L \approx 13 \text{ Gpc}$. Figure 3 shows our numerical fit to the R-band light curve of GRB 000301C. We note that the radio afterglow of GRB 000301C shows a break around 10 days after the burst, which is similar to the radio afterglow of GRB 980519. This suggests that the circum-burst environment may be a dense medium.²³ Dai et al.^{24,25} have studied the dense medium model of GRB afterglows in detail. Hence we use our homogeneous model with the following fixed values: $E_0 = 1.0 \times 10^{51} \text{ ergs}$, $M_0 = 5.0 \times 10^{-6} M_\odot$, $P_i = 0.5 \text{ ms}$, $n_* = 5 \times 10^4 \text{ cm}^{-3}$, $p = 3.0$, $\xi_e = 0.02$, $\xi_B = 0.0005$, $B_s = 3.0 \times 10^{13} \text{ G}$ and $D_L = 13 \text{ Gpc}$. The R-band afterglow can be described with a power-law with the index $\alpha \sim 1.2$ when $1.3 < t < 7.3 \text{ days}$ and $\alpha \sim 2.7$ when $7.3 < t < 31.5 \text{ days}$, and the break at $t = 7.3 \text{ days}$ which is well fitted in our model.

In this letter, the significant results of our calculation show that afterglow light curves may have two breaks. Then our model should be well fitted to the light curves of GRB afterglows exhibiting one break or two breaks, which depart from the explanation of the standard model. Recently, Dai & Lu²⁶ have used this model to analyze the unusual optical afterglow

of GRB 000301C. The first break occurs at the time when the energy injection becomes significant. The timescale $\tau \approx 5 \times 10^7 E_{0,51} B_{\perp,12}^{-2} P_{i,ms}^4 R_6^{-6} \text{ s}$, where L_0 is the initial luminosity of the magnetic dipole radiation. When we take different magnetic field strength ($B_s = 10^{12}, 10^{13}$ and 10^{14} G), τ corresponds to the different timescales ($\tau = 5 \times 10^7, 5 \times 10^5$ and $5 \times 10^3 \text{ s}$) that are consistent with our calculated results.

We have numerically compared two types of external medium: homogeneous and wind cases. Note that the light curves in the wind model are steeper than those in the homogeneous case, so one may use the wind model to explain some afterglows that have decayed rapidly at later times which may provide a way to distinguish the two cases, giving some hints in understanding GRB progenitor environments. However, the sideways-expansion effect of a jet can lead to similar steep light curves,^{13,27,28} so one urgently know how to further distinguish the wind and jet effects. Now it is widely argued that the break may be due to a jet-like outflow at $\gamma \sim \theta^{-1}$, where θ is the half opening angle of the jet.

During our numerical calculations, if we enlarge the value of initial fireball energy, we find that the light curves have no apparent flattening even we change the surface magnetic

field strength of a pulsar. We estimate the total energy injection from the pulsar through magnetic dipole radiation, $E_{tot} = 2.0 \times 10^{52} P_{i,ms}^{-2} I_{45} \text{ergs}$, which is independent of the magnetic field strength. When we take $P_i = 1\text{ms}$ and $I = 10^{45} \text{g cm}^2$, E_{tot} is only about 10^{52}ergs , which is negligible compared to the initial fireball energy up to 10^{53} or larger. Since the moment of inertia is in a narrow range for different equations of state (EOS) at high density, we have to decrease the period of the pulsar if we need to explain the afterglows of some GRBs with high initial energy observed. Note that the submillisecond period for a neutron star is difficult to achieve using reasonable EOSs for normal neutron matter.²⁹ However, strange stars can reach much shorter periods than neutron stars due to the existence of high viscosity in strange stars.³⁰ If the pulsar with submillisecond period would exist, it may be a strange star rather than a neutron star. We fit the R band light curve of GRB 000301C with $P_i = 0.5\text{ms}$, implying that the pulsar, if it was the center engine of the fireball, may be a strange star in our model. Therefore, some unusual afterglows might provide a method of investigating the nature of millisecond pulsars if these compact stars are the central engine of GRBs.

REFERENCES

- ¹ Metzger, R., *et al.*, Nature, 387(1997), 878
- ² Piran, T., Phys. Rep., 314(1999), 575
- ³ Dai, Z. G. and Lu, T., Mon. Not. R. Astron. Soc., 298(1998), 87
- ⁴ Mészáros, P., Rees, M. J., and Wijers, R. A. M. J., Astrophys. J., 499(1998), 301
- ⁵ Dai, Z. G. and Lu, T., Astron. Astrophys., 333(1998), L87
- ⁶ Usov, V. V., Nature, 357(1992), 452
- ⁷ Kluźniak, W. and Ruderman, M, Astrophys. J., 505(1998), L113
- ⁸ Cheng, K. S. and Dai, Z. G., Astrophys. J., 492(1998), 281
- ⁹ Dai, Z. G. and Lu, T., Phys. Rev. Lett., 81(1998), 4301
- ¹⁰ Madsen, J., Phys. Rev. Lett., 85(2000), 10
- ¹¹ Papathanassion, H. and Mészáros, P., Astrophys. J., 471(1996), L91
- ¹² Huang, Y. F., Dai, Z. G. and Lu, T. Mon. Not. R. Astron. Soc., 309(1999), 513

- ¹³ Huang, Y. F., Gou, L. J., Dai, Z. G. and Lu, T. *Astrophys. J.* in press, astro-ph/9910493
- ¹⁴ Paczyński, B., *Astrophys. J.*, 494(1998), L45
- ¹⁵ Wang, X. Y., Dai, Z. G., Lu, T. and Wei, D. M. *Astron. Astrophys.* 357(2000), 543
- ¹⁶ Chevalier, R. A. and Li, Z. Y., *Astrophys. J.*, 520(1999), L29
- ¹⁷ Dai, Z. G. and Lu, T., *Astrophys. J.*, 519(1999), L155
- ¹⁸ Smette, A. *et al.*, GCN notice(2000), 603
- ¹⁹ Castro, S. M., *et al.*, GCN notice(2000), 605
- ²⁰ Rhoads, J. E. and Fruchter, A. S., *Astrophys. J.* submitted, astro-ph/0004057
- ²¹ Sagar, R. *et al.*, astro-ph/0004223
- ²² Masetti, N., *et al.*, *Astron. Astrophys.* in press, astro-ph/0004186
- ²³ Wang, X. Y., Dai, Z. G. and Lu, T. *Mon. Not. R. Astron. Soc.* 317(2000), 170
- ²⁴ Dai, Z. G., Huang, Y. F. and Lu, T., *Astrophys. J.*, 520(1999), 634
- ²⁵ Dai, Z. G. and Lu, T., *Astrophys. J.*, 537(2000), 803
- ²⁶ Dai, Z. G. and Lu, T., astro-ph/0005417
- ²⁷ Huang, Y. F., Dai, Z. G. and Lu, T., *Astron. Astrophys.* 355(2000), L43
- ²⁸ Wei, D. M. and Lu, T., *Astrophys. J.* in press(2000)
- ²⁹ Cheng, K. S., Dai, Z. G. and Lu, T., *Int. J. of Mod. Phys. D*, Vol7(1998), No.2,139
- ³⁰ Wang, Q. D., and Lu, T., *Phys. Lett. B*, 148(1984), 211

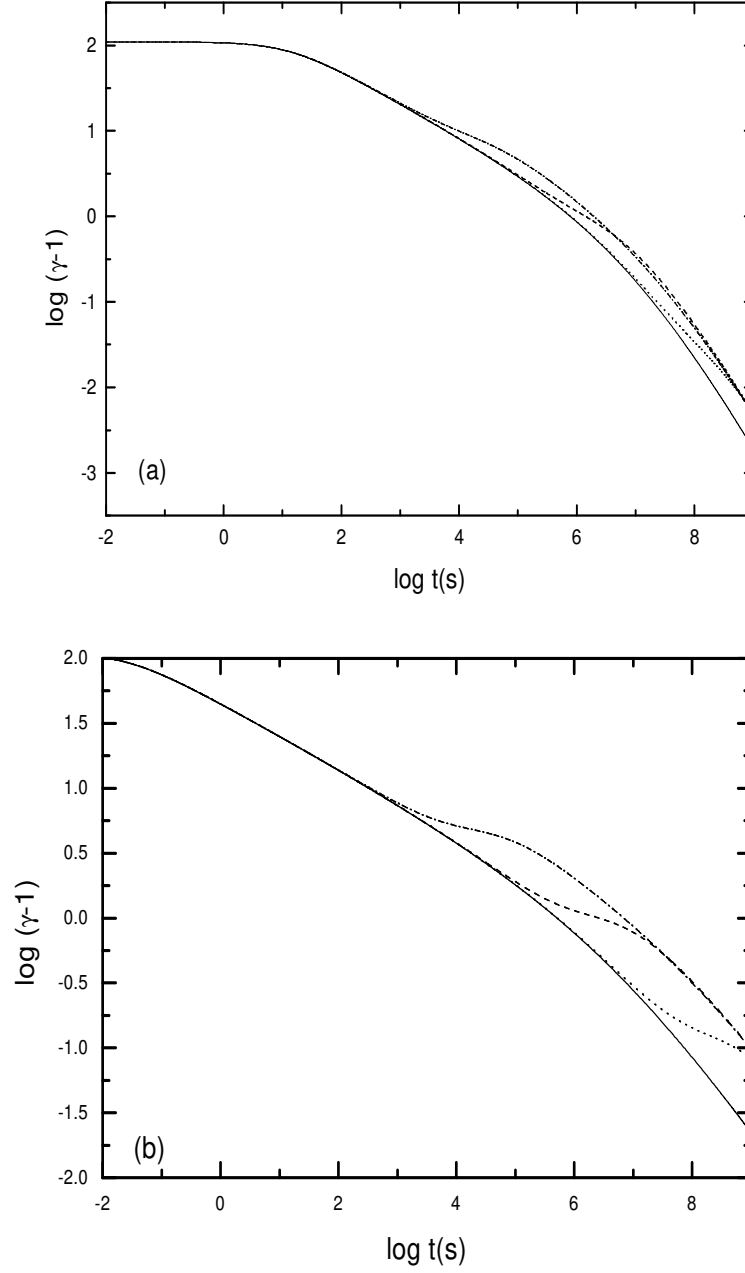


Fig. 1.— Evolution of the fireball's Lorentz factor in homogeneous ISM model(a) and wind model(b). The solid line is plotted with the model without energy injection, the dotted line corresponding to $B_s = 10^{12}\text{G}$, the dashed line to $B_s = 10^{13}\text{G}$, the dash-dot line to $B_s = 10^{14}\text{G}$. The other parameters and values are presented in the text.

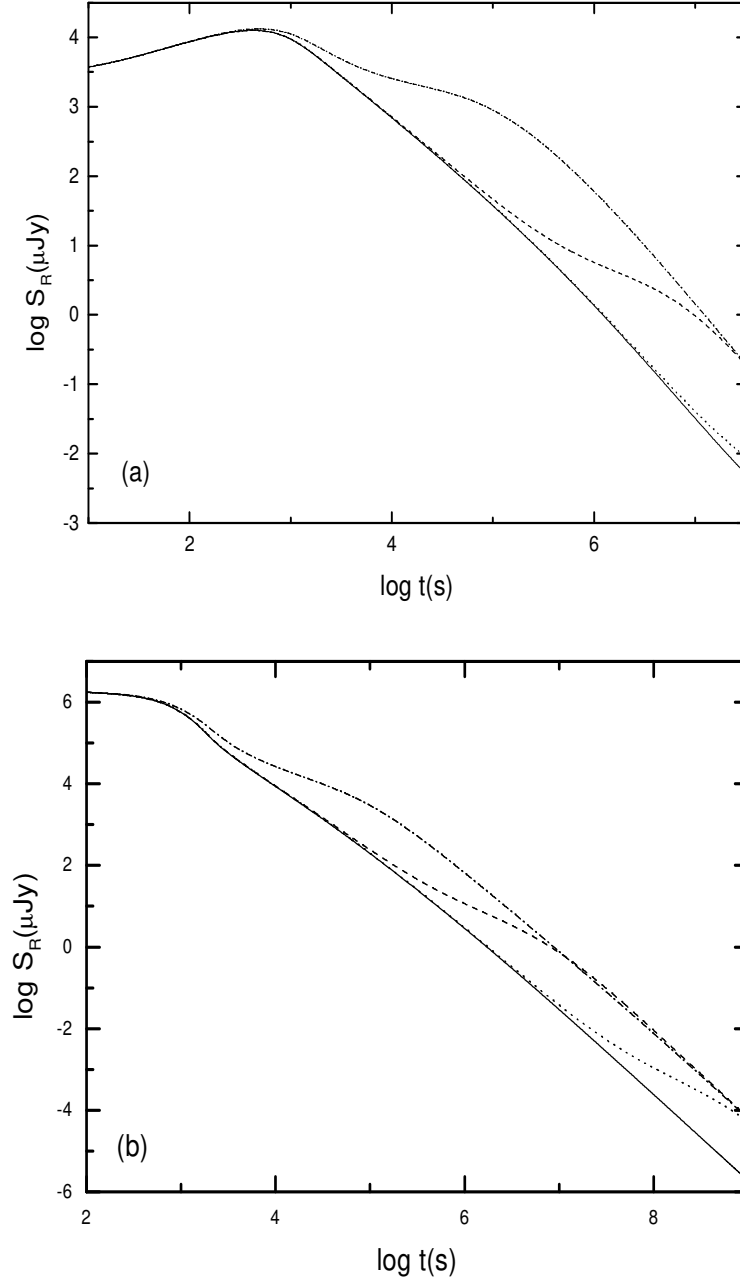


Fig. 2.— Predicted optical afterglows in the R-band with two different medium models. We take $p = 2.5$, $\xi_e = 0.1$, $\xi_B = 0.01$, $D_L = 3\text{Gpc}$. Other parameters and values are same as in fig.1.

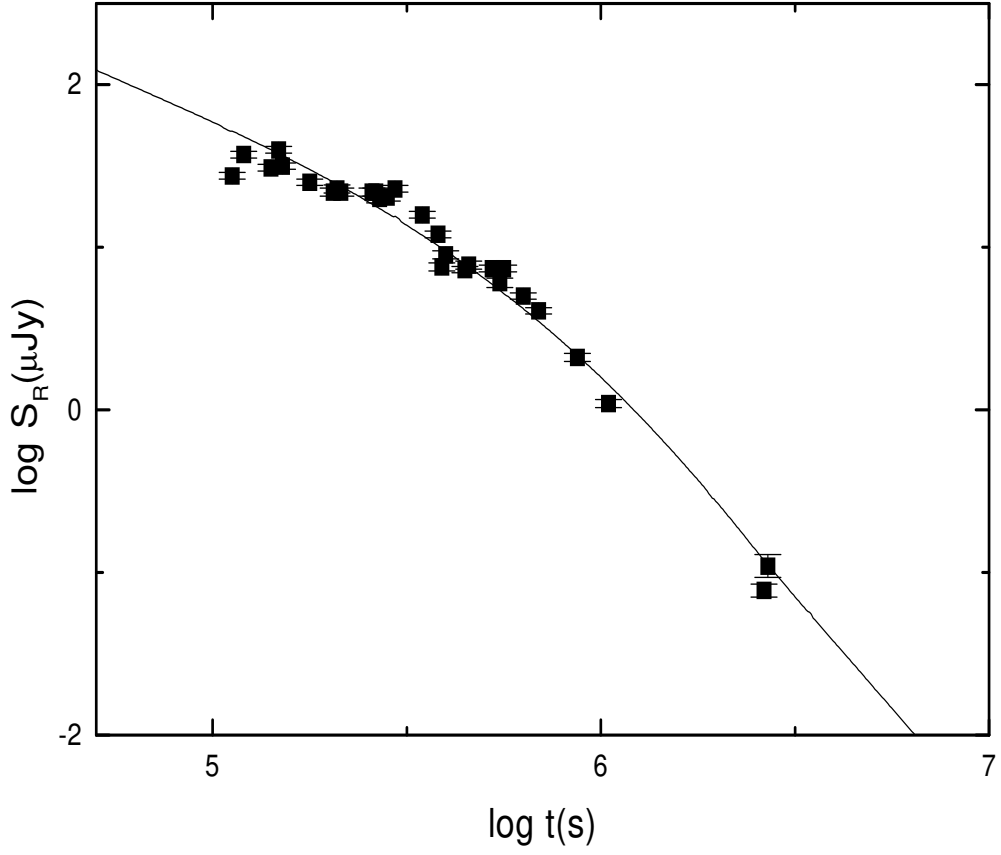


Fig. 3.— Optical light curve for the R-band afterglow of GRB 000301C. The data are taken from Rhoads & Fruchter²⁰, Sagar et al.²¹ and Masetti et al.²² and we added 5% systematic uncertainty. We fit those data with our homogeneous model: $E_0 = 1.0 \times 10^{51}$ ergs, $M_0 = 5.0 \times 10^{-6} M_\odot$, $P_i = 0.5$ ms, $n_* = 5 \times 10^4 \text{ cm}^{-3}$, $\xi_e = 0.02$, $\xi_B = 5.0 \times 10^{-4}$, $B_s = 3.0 \times 10^{13}$ G, $p = 3.0$ and $D_L = 13$ Gpc. See the text for more details.