Which black hole is spinning? Probing the origin of black-hole spin with gravitational waves

CHRISTIAN ADAMCEWICZ.^{1,2} SHANIKA GALAUDAGE,^{3,4} PAUL D. LASKY,^{1,2} AND ERIC THRANE^{1,2}

¹School of Physics and Astronomy, Monash University, Clayton VIC 3800, Australia
 ²OzGrav: The ARC Centre of Excellence for Gravitational Wave Discovery, Clayton VIC 3800, Australia
 ³Université Côte d'Azur, Observatoire de la Côte d'Azur, CNRS, Laboratoire Lagrange, Bd de l'Observatoire, F-06304 Nice, France
 ⁴Université Côte d'Azur, Observatoire de la Côte d'Azur, CNRS, Artemis, Bd de l'Observatoire, F-06304 Nice, France

ABSTRACT

Theoretical studies of angular momentum transport suggest that isolated stellar-mass black holes are born with negligible dimensionless spin magnitudes $\chi \lesssim 0.01$. However, recent gravitational-wave observations indicate $\gtrsim 15\%$ of binary black hole systems contain at least one black hole with a nonnegligible spin magnitude. One explanation is that the first-born black hole spins up the stellar core of what will become the second-born black hole through tidal interactions. Typically, the second-born black hole is the "secondary" (less-massive) black hole, though, it may become the "primary" (moremassive) black hole through a process known as mass-ratio reversal. We investigate this hypothesis by analysing data from the third gravitational-wave transient catalog (GWTC-3) using a "single-spin" framework in which only one black hole may spin in any given binary. Given this assumption, we show that at least 28% (90% credibility) of the LIGO-Virgo-KAGRA binaries contain a primary with significant spin, possibly indicative of mass-ratio reversal. We find no evidence for binaries that contain a secondary with significant spin. However, the single-spin framework is moderately disfavoured (natural log Bayes factor $\ln \mathcal{B} = 3.1$) when compared to a model that allows both black holes to spin. If future studies can firmly establish that most merging binaries contain two spinning black holes, it may call into question our understanding of formation mechanisms for binary black holes or the efficiency of angular momentum transport in black hole progenitors.

Keywords: Black holes (162) — Compact objects (288) — Gravitational wave astronomy (675) — Gravitational waves (678)

1. INTRODUCTION

Recent works have suggested that angular momentum transport in black-hole progenitors may be highly efficient, leading to slowly rotating stellar cores (Fuller & Ma 2019; Ma & Fuller 2019). As a result, their eventual core collapse should produce black holes with negligible dimensionless spin magnitudes $\chi \lesssim 0.01$ (Fuller & Ma 2019; Ma & Fuller 2019). However, studies of the merging binary black hole (BBH) population observed via gravitational waves have shown that $\gtrsim 15\%$ of systems contain at least one black hole with non-negligible spin (Callister et al. 2022; Mould et al. 2022; Tong et al. 2022;

Biscoveanu et al. 2021; Galaudage et al. 2021; Kimball et al. 2021).

Tidal spin up is a popular explanation for the non-negligible spin observed in binary black holes (Ma & Fuller 2023; Fuller & Lu 2022; Hu et al. 2022; Olejak & Belczynski 2021; Bavera et al. 2020; Belczynski et al. 2020; Qin et al. 2018). This scenario begins with a black hole and a binary companion star, which is the progenitor of the second-born black hole. The stellar companion's envelope has been stripped, leaving behind a Wolf-Rayet star. The first-born black hole induces tides on the Wolf-Rayet star that dissipate and produce a torque (Ma & Fuller 2023; Fuller & Lu 2022; Qin et al. 2018; Kushnir et al. 2017). As no outer layers remain to carry away this angular momentum, the rotation is retained after core collapse.

The result is a BBH system with a rapidly rotating second-born black hole. Typically, the first-born black hole forms the primary (more massive) black hole. However, if the binary undergoes mass-ratio reversal, the second-born (i.e., spinning) black hole will be the more massive component (Broekgaarden et al. 2022; Mould et al. 2022; Zevin & Bavera 2022). If the black holes seen with gravitational waves are tidally spun up, we expect that only one black hole in any given binary should have non-negligible spin. However, most population models for BBH spins to date assume that each component's spin is distributed independently relative to its companion's (see, for example Abbott et al. 2023), though, see Mould et al. (2022).

In this work, we model the population of merging BBH systems using a "single-spin" framework in which only one component in any given binary has non-negligible spin. In doing so, we aim to ascertain whether tidal spin-up provides a good explanation for the spin properties of binary black holes observed in gravitational waves. Within the single-spin framework, we seek to measure the fraction of mass-ratio reversed events with a spinning primary. The fraction of mass-ratio reversed mergers can vary significantly 0-80% for different models (Broekgaarden et al. 2022; Zevin & Bavera 2022). Measuring the fraction of mass-ratio reversed mergers

may therefore be useful for constraining binary evolution models.

The remainder of this work is structured as follows. We outline our population model and inference techniques in Section 2. In Section 3 we show the results of this analysis. We discuss the implications in Section 4.

2. METHOD

We propose a spin model for the BBH population that builds on previous work from Galaudage et al. (2021) and Tong et al. (2022). It is a nested mixture model that allows for three sub-populations: binaries where neither black hole spins, binaries where the primary i = 1 black hole spins (but not the secondary i=2), and binaries where the secondary spins (but not the primary). We refer to these three sub-populations as "non-spinning," "primary-spinning," and "secondary-spinning." Note that in this framework, "non-spinning" is used as a proxy for a negligibly small spin ($\chi_i \lesssim 0.01$; indistinguishable from $\chi_i = 0$ with current measurement uncertainties). This model does not allow for the primary and secondary black holes to both spin, but we return to this possibility below using a separate model. We assume the distribution of the two spin magnitudes χ_1, χ_2 is

$$\pi(\chi_1, \chi_2 | \lambda_0, \lambda_1, \mu_\chi, \sigma_\chi^2) = \lambda_0 \delta(\chi_1) \delta(\chi_2) + (1 - \lambda_0) \Big(\lambda_1 \text{Beta}(\chi_1 | \mu_\chi, \sigma_\chi^2) \delta(\chi_2) + (1 - \lambda_1) \delta(\chi_1) \text{Beta}(\chi_2 | \mu_\chi, \sigma_\chi^2) \Big). \tag{1}$$

Here, $\delta(\chi_i)$ denotes the Dirac delta function, indicating a spin magnitude of zero. Following Wysocki et al. (2019), the non-zero spins are distributed according to a beta distribution with mean μ_{χ} and variance σ_{χ}^2 . This model assumes the $\chi_1>0$ sub-population is identical to the $\chi_2>0$ sub-population. One can allow these two distributions to be distinct, but we find that our results do not vary meaningfully if we allow for this possibility. The parameter λ_0 is the fraction of BBH systems with two non-spinning black holes. Within the remaining fraction $(1-\lambda_0)$, λ_1 is the fraction with a primary-spinning black hole as opposed to a secondary.

Following Talbot & Thrane (2017), we model the (cosine) spin tilts $\cos t_i$ such that they are independently and identically distributed according to:

$$\pi(\cos t_i|\sigma_t) = \mathcal{N}(\cos t_i|1,\sigma_t)\Theta(\cos t_i + 1)\Theta(\cos t_i - 1),$$
(2)

where \mathcal{N} is a normal distribution with a mean of 1 and width σ_t , and Θ is a Heaviside step function—truncating the distribution to lie between $\cos t_i \in [-1,1]$. This

model is congruent with the assumption that spinning systems are tidally spun up, and thus should have preferentially aligned spins (e.g. Ma & Fuller 2023). We simultaneously fit the mass and redshift distributions using the POWER-LAW + PEAK mass model from Talbot & Thrane (2018) and the POWER-LAW redshift model from Fishbach et al. (2018). We account for mass and redshift-based selection effects in our inferences (see Messenger & Veitch 2013; Thrane & Talbot 2019; Abbott et al. 2019, 2021a, 2023), and opt to exclude spin-based effects due to sampling issues that arise at values of $\chi_i \approx 0$. These spin-based selection effects are believed to be relatively small for populations with less than ~ 100 events (Ng et al. 2018; Abbott et al. 2023). Furthermore, these effects manifest as a bias away from

¹ Further tests that allow the mean of the spin tilt distributions to vary, allow $\cos t_1$ and $\cos t_2$ to be distributed independently, or allow for an isotropic sub-population (as per Talbot & Thrane 2017) suggest that our conclusions do not depend strongly on the model for spin orientation.

effective inspiral spins $\chi_{\rm eff} < 0$, as well as larger uncertainties on the spin properties of $\chi_{\rm eff} < 0$ systems (Ng et al. 2018). We do not expect any correlations between such systems and the tendency to be primary or secondary spinning, thus do not expect these effects to significantly bias our results. We account for selection effects using the injection set from LVK (2023) (see Tiwari 2018; Farr 2019; Mandel et al. 2019).

We perform hierarchical Bayesian inference in order to measure the population hyper-parameters using gravitational-wave data from the LIGO-Virgo-KAGRA collaboration (LVK; Aasi et al. 2015; Acernese et al. 2015; Akutsu et al. 2021).² We do so using the nested sampler DYNESTY (Speagle 2020) inside of the GWPopulation (Talbot et al. 2019) package, which itself is built on top of Bilby (Ashton et al. 2019; Romero-Shaw et al. 2020). Our dataset begins with the 69 BBH observations from the third LVK gravitationalwave transient catalog GWTC-3 (Abbott et al. 2021b) that were considered reliable for population analyses (events with a false alarm rate $< 1 \text{vr}^{-1}$; Abbott et al. 2023). However, we omit two events, GW191109_010717 and GW200129_065458, due to concerns related to data quality (Davis et al. 2022; Macas & Lundgren 2023; Payne et al. 2022; Tong 2023), so that we analyze 67 BBH events.

For each BBH event, we perform three sets of parameter estimation: once with a no-spin prior $\chi_1 = \chi_2 = 0$, once with a primary-spin prior $\chi_2 = 0$, and once with a secondary-spin prior $\chi_1 = 0$. Whichever black hole is allowed to spin is sampled with a prior that is uniform in χ_i . We use the IMRPhenomXPHM waveform model (Pratten et al. 2021). Carrying out three suites of parameter estimation runs allows us to avoid potential issues of under-sampling the posterior distribution near $\chi_i = 0$ (see Tong et al. 2022; Galaudage et al. 2021, for more details). In order to compare the single-spin hypothesis to the hypothesis that both black holes may spin, we also obtain a fourth set of parameter estimation results in which both black holes may have non-zero spins. Our "both-spin" population model is the EXTENDED model for spin magnitude from Tong et al. (2022) (see their Eq. 2), combined with our simplified model for spin orientation defined in equation 2.

We set uniform priors over [0,1] for the mixing fractions λ_0 and λ_1 . The priors on other population hyperparameters are identical to those used in Tong et al.

(2022). These priors do not allow for singularities in the χ_i Beta distributions.

3. RESULTS

First, we compare the evidence for the "single-spin" population model proposed in Section 2 to the previously used "both-spin" model in which both black holes in any given binary may spin. We find that the single-spin model is disfavoured by a natural log Bayes factor of $\ln \mathcal{B} = 3.1$ (difference in maximum natural log likelihood of $\Delta \ln \mathcal{L}_{\text{max}} = 2.0$). The single-spin model incurs an Occam penalty for its added complexity relative to the both-spin model, which does not have the λ_1 parameter. However, the both-spin model also yields a better overall fit. The numerical value of $\ln \mathcal{B} = 3.1$ is not large enough to draw a strong conclusion that the both-spin model is clearly preferred over the single-spin model.³ It is, however, an interesting preliminary result that we are keen to revisit as more data becomes available.

It is useful to understand which features in the data are most responsible for this result. In Fig. 1 we plot the evidence obtained during the initial parameter estimation for each event, given each different spin hypothesis. In this scatter plot, the horizontal axis is the natural log Bayes factor comparing the primary-spin evidence \mathcal{Z}_1 to the secondary-spin evidence \mathcal{Z}_2 :

$$\ln \mathcal{B}_{\text{primary}} = \ln \left(\frac{\mathcal{Z}_1}{\mathcal{Z}_2} \right). \tag{3}$$

The vertical axis is the natural log Bayes factor comparing the single-spin evidence (\mathcal{Z}_1 or \mathcal{Z}_2 —whichever is larger) to the both-spinning evidence \mathcal{Z}_b :

$$\ln \mathcal{B}_{\text{single}} = \ln \left(\frac{\max(\mathcal{Z}_1, \mathcal{Z}_2)}{\mathcal{Z}_b} \right). \tag{4}$$

Meanwhile, the color bar shows the natural log Bayes factor comparing the spinning hypothesis (whichever is largest) to the no-spin hypothesis:

$$\ln \mathcal{B}_{\text{spin}} = \ln \left(\frac{\max(\mathcal{Z}_1, \mathcal{Z}_2, \mathcal{Z}_b)}{\mathcal{Z}_0} \right). \tag{5}$$

Events with evidence for spin (blue dots) show a preference to lie below zero in the vertical axis, indicating a

 $^{^2}$ For a review on parameter estimation and hierarchical inference in gravitational wave astronomy, we point the reader to Thrane & Talbot (2019).

³ We find that we can draw the same conclusion when including single-spin and both-spin binaries in the same population model: a dominant sub-population of secondary-spin black holes is ruled out, while both-spin binaries are modestly preferred over primary-spin only systems. Due to an Occam penalty, this model is disfavoured when compared to the simpler both-spin model by a natural log Bayes factor $\ln \mathcal{B} = 1.2$. No noteworthy covariance in mixing fractions arises within this framework.

preference for the both-spin hypothesis. The events that prefer secondary spin over primary spin ($\ln \mathcal{B}_{primary} < 0$) tend to be white circles, indicating that these events are best explained as not spinning at all.

Next, we set aside for a moment the possibility that both black holes have non-negligible spin, and assume that there can be at most one black hole with nonnegligible spin in each binary. In Fig. 2, we show the posterior corner plot for the mixing fractions λ_0 (the fraction of events with non-negligible spin) and λ_1 (the fraction of spinning events with $\chi_1 > 0$). With 90% credibility, we measure the fraction of non-spinning systems to be $\lambda_0 \leq 0.60$ – consistent with the results of Tong et al. (2022). Amongst BBH systems with measurable component spins, we find the fraction of primaryspinning systems to be $\lambda_1 \ge 0.59$ (90% credibility). This result is consistent with Fig. 1; BBH systems with spinning components (blue dots) show a small-to-moderate preference for primary spin over secondary spin (positive values in the horizontal axis). We rule out $\lambda_1 = 0$ with high credibility, which suggests that $\gtrsim 59\%$ of binaries with non-negligible spin contain a spinning primary. The posterior is peaked at $\lambda_1 = 1$, the point in parameter space where no secondary black holes have appreciable spin.

As a check, we analyze 10 simulated signals with $\chi_1 = 0$ and $\chi_2 > 0$ drawn from a beta distribution. As expected, the resulting corner plot peaks at $\lambda_0 = 0$, $\lambda_1 = 0$, which assures us that our result does not arise from some pathological prior effect. We show posterior distributions for other population hyper-parameters governing BBH spins in Appendix A.

4. DISCUSSION

We find that the spin properties of the binary black holes in GWTC-3 require at least 28% of all binaries to include a primary with non-negligible spin. Among spinning binaries, we find that at least 59% of systems have a non-negligible primary spin. These binaries are either mass-ratio reversed or contain *two* black holes with non-negligible spin.

This result is consistent with predictions from Zevin & Bavera (2022) and Broekgaarden et al. (2022), which suggest that up to $\approx 72-82\%$, of the BBH population may be mass-ratio reversed. Furthermore, Farah et al. (2023) find that a large fraction of the BBH population is consistent with mass-ratio reversal due to asymmetries in the distributions of primary and secondary masses. While our posterior for the fraction of primary spinning systems λ_1 is consistent with 0.82, it peaks at $\lambda_1 = 1$. With additional events, it may be possible in the near future to distinguish between $\lambda_1 = 0.80$ and $\lambda_1 = 1$. A

strong preference for $\lambda_1 = 1$ would be difficult to explain within the standard field formation scenario given our current understanding of angular momentum transport and tidal spin-up (see Qin et al. 2018; Fuller & Ma 2019; Ma & Fuller 2023, for example). Of course, if a strong statistical preference for the both-spinning framework can be established, then the entire discussion of mass-ratio reversal may be moot. It would be difficult to explain such a result within the field binary framework, unless angular momentum transport in massive stars is less efficient than expected (see Heger et al. 2005; Qin et al. 2018; Fuller & Ma 2019, and discussions therein). On this point, Callister et al. (2021) find that if spinning binary black holes are formed in the field and undergo tidal spin up, extreme natal kicks are required to produce the observed range of spin tilts in the LVK data. Callister et al. (2021) suggest that inefficient angular momentum transport in black hole progenitors (thus non-negligible spins for first-born black holes) may alleviate this requirement for extreme kicks. This is because the first-born black hole forms when the binary has a greater orbital separation so is more easily misaligned by smaller natal kicks (Callister et al. 2021). However, these findings are disputed by Stevenson (2022), who question the assumption that all secondary-mass black holes can be tidally spun up.

Qin et al. (2022) highlights the BBH merger GW190403_051519: an event that does not pass the threshold for inclusion in population studies, yet has the highest inferred effective inspiral spin of any LVK observation to date $\chi_{\rm eff}\approx 0.7$. This event, if authentic, provides a strong signature for a rapidly spinning primary $\chi_1=0.92^{+0.07}_{-0.22}$, making it consistent with the results presented here.

The event GW190412_53044 shows the second strongest evidence for a primary spin component in our analyses. Motivated by the tidal spin up hypothesis, Mandel & Fragos (2020) suggest that GW190412_53044 can be explained as a system with a rapidly rotating secondary by imposing a prior in which the primary is assumed to have negligible spin. However, Zevin et al. (2020) argue that this assumption is statistically disfavoured by the data—a point that we reiterate in Fig. 1.

We come to a similar conclusion as Mould et al. (2022), in that both studies suggest that both black holes spinning in any given binary is the best description for the majority of the population. Mould et al. (2022) suggest that such systems make up $\approx 77\%$ of binary black holes. However, Mould et al. (2022) find that a larger fraction of BBH systems may be described as secondary-spinning ($\lesssim 42\%$) as opposed to primary-spinning ($\lesssim 32\%$). In contrast, setting aside the possi-

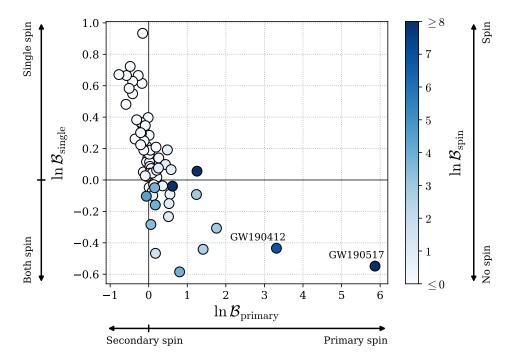


Figure 1. A comparison of each spin hypothesis for each event. Each point represents a single BBH event observed in gravitational waves. The colour of the point represents the natural log Bayes factor for the spinning hypothesis $\ln \mathcal{B}_{\text{spin}}$; white circles are events best explained as non-spinning while blue circles are best explained as containing at least one spinning black hole. The vertical axis shows the natural log Bayes factor comparing the single-spin hypothesis (positive values) to the both-spin hypothesis (negative values) $\ln \mathcal{B}_{\text{single}}$. The horizontal axis shows the natural log Bayes factor comparing the primary-spin hypothesis (positive values) to the secondary-spin hypothesis (negative values) $\ln \mathcal{B}_{\text{primary}}$. Note there is significantly less spread in $\mathcal{B}_{\text{single}}$ than there is in $\mathcal{B}_{\text{primary}}$, indicating that it is relatively difficult to ascertain if the primary is spinning by itself. The two events with the highest evidence for primary spins are labelled, being GW190412_053044 and GW190517_055101.

bility that both black holes may spin, our results suggest that a much larger fraction of BBH systems can be described as primary-spinning ($\lesssim 88\%$) as opposed to secondary-spinning ($\lesssim 28\%$). While our inferences on these fractions may decrease when a both-spin subpopulation is factored in, the relative proportion of primary-spin to secondary-spin systems does not vary meaningfully. Furthermore, the results of Mould et al. (2022) suggest that $\lesssim 6\%$ of binaries can be described with both black holes having negligible spins, while we measure this fraction to be $\lesssim 60\%$. Our results, however, are consistent with the findings of Tong et al. (2022), Callister et al. (2022), and Roulet et al. (2021) on this front. These discrepancies may be due to a number of factors. Firstly, our spin models are set up to explicitly test the hypothesis that only one black hole spins in any given binary whereas Mould et al. (2022) endeavor to measure the distributions of χ_1 and χ_2 without attempting to force one or more spin magnitudes to zero. Also, Mould et al. (2022) do not use dedicated samples near $\chi_i \approx 0$, which may lead to issues of under-sampling this region.

Another possibility is that a large fraction of the events in GWTC-3 ($\gtrsim 28\%$) are not formed in the field

(Zevin et al. 2021). Binaries merging in dense stellar environments can merge repeatedly through hierarchical mergers (e.g. Fishbach et al. 2017; Gerosa & Berti 2017; Rodriguez et al. 2019; Doctor et al. 2020, 2021). While many analyses suggest that the LVK data is consistent with isotropy in BBH spin tilts (Abbott et al. 2023; Vitale et al. 2022; Callister et al. 2022; Callister & Farr 2023; Golomb & Talbot 2023; Edelman et al. 2023), other studies have found that binary black hole spin may tend towards alignment with the orbital angular momentum (e.g. Roulet et al. 2021; Galaudage et al. 2021; Tong et al. 2022). If it is true that BBH spins are preferentially aligned, this would conflict with what one would expect for binaries formed in globular clusters (Rodriguez et al. 2016; Farr et al. 2017; Stevenson et al. 2017; Talbot & Thrane 2017; Vitale et al. 2017; Yu et al. 2020).

Active galactic nuclei (AGN) may provide an environment in which both black holes can be spun up (through both accretion and hierarchical mergers) while providing a preferred axis with which to align black hole spin (Bogdanović et al. 2007; Vajpeyi et al. 2022; McKernan & Ford 2023). Namely, prograde accretion of gas in AGN disks may simultaneously spin up merging black holes

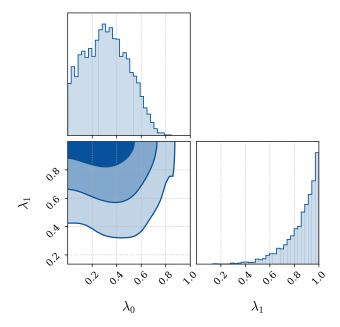


Figure 2. Posterior corner plot for the fraction of BBH systems with negligible spin λ_0 , and the fraction of spinning BBH systems with $\chi_1 > 0$, λ_1 . The different shades indicate the 50%, 90%, and 99% credible intervals. The fact that $\lambda_0 = 1$ is ruled out is already well-established: at least some binary black hole systems contain a black hole with nonnegligible spin. The fact that $\lambda_1 = 0$ is ruled out suggests that—within the single-spin framework, and among binaries with a spinning black hole—it is the primary mass black hole that is spinning at least 59% of the time. The data are consistent with the possibility that only the primary black hole spins.

(primary or secondary) and torque them into alignment with the disk's rotation (Bogdanović et al. 2007; McKernan & Ford 2023). At the same time, the high stellar densities and escape velocities of AGNs provide a suitable environment for potential hierarchical mergers, producing black holes with $\chi_i \approx 0.7$ (see, for example Tichy & Marronetti 2008)—and large masses like the components of GW190521 (Abbott et al. 2020a,b). These black holes may then be spun down to magnitudes consistent with gravitational-wave observations ($\chi_i \approx 0.2-0.4$) via retrograde accretion of gas in the AGN disk (McKernan & Ford 2023).

Black holes observed in high-mass X-ray binaries (with lower-mass companions) appear to have large aligned spins $\chi_1 \gtrsim 0.8$ (Liu et al. 2008; Miller-Jones et al. 2021; Reynolds 2021), often thought to be a result of accretion (Podsiadlowski et al. 2003; Qin et al.

2019; Shao & Li 2020).⁴ If primary-spin systems are common in gravitational waves, this may indicate that merging binary black holes can undergo a similar evolutionary process to high-mass X-ray binaries (Fishbach & Kalogera 2022; Gallegos-Garcia et al. 2022; Shao & Li 2022). Assuming that case-A mass transfer is responsible for spinning up the primary, Gallegos-Garcia et al. (2022) find that up to $\approx 20\%$ of BBH mergers may be former high-mass X-ray binaries. However, previous studies show that the large spin magnitudes of black holes in high-mass X-ray binaries are in tension with the BBH spin distribution from gravitational waves (Roulet & Zaldarriaga 2019; Fishbach & Kalogera 2022). This tension may be somewhat relieved when modelling the BBH population under the assumption of rapidlyspinning primaries (Fishbach & Kalogera 2022). On this note, we find increased support for large spin magnitudes when using the single-spin framework (see Fig. 3 from Appendix A). We find that the single-spin framework allows for up to $\approx 10\%$ of binary black holes to have $\chi_i \geq 0.8$, while the (preferred) both-spin model suggests these systems may only make up $\lesssim 3\%$ of the population (90% credibility).

ACKNOWLEDGEMENTS

We thank Christopher P. L. Berry, Sylvia Biscoveanu, Thomas Callister, Maya Fishbach, Matthew Mould, and Salvatore Vitale for helpful comments on this manuscript. We acknowledge support from the Australian Research Council (ARC) Centre of Excellence CE170100004, LE210100002, and ARC DP230103088. This material is based upon work supported by NSF's LIGO Laboratory which is a major facility fully funded by the National Science Foundation. The authors are grateful for computational resources provided by the LIGO Laboratory and supported by National Science Foundation Grants PHY-0757058 and PHY-0823459.

This research has made use of data or software obtained from the Gravitational Wave Open Science Center (gw-openscience.org), a service of LIGO Laboratory, the LIGO Scientific Collaboration, the Virgo Collaboration, and KAGRA. LIGO Laboratory and Advanced LIGO are funded by the United States National Science Foundation (NSF) as well as the Science and Technology Facilities Council (STFC) of the United Kingdom, the Max-Planck-Society (MPS), and the State of Niedersachsen/Germany for support of the construction of Advanced LIGO and construction and operation of

⁴ Although, these measurements may be affected by systematic uncertainties, resulting in errors on the order of $\chi_1 \sim 0.1$ (Taylor & Reynolds 2018; Salvesen & Miller 2020; Falanga et al. 2021).

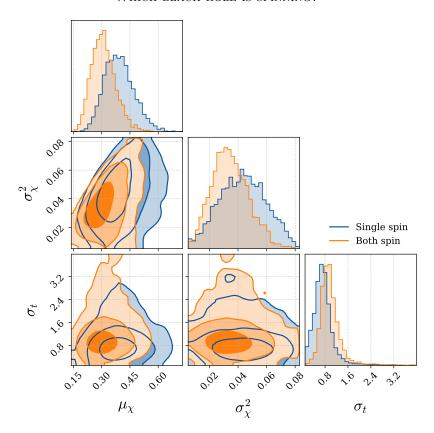


Figure 3. Posterior corner plot for hyper-parameters governing the BBH spin distribution. Blue shows the posteriors given the single-spin model, while orange shows the posteriors given the both-spin model. Contours on the two-dimensional plot give the 50%, 90% and 99% credible regions. In the single-spin framework, we measure the mean and variance of the spin magnitude distribution to be $\mu_{\chi} = 0.39^{+0.14}_{-0.11}$ and $\sigma_{\chi}^2 = 0.04^{+0.03}_{-0.03}$ respectively. Meanwhile, the width of the cosine spin tilt distribution is found to be $\sigma_t = 0.70^{+0.64}_{-0.44}$. In the both-spin framework, we find the mean and variance of the spin magnitude distribution to be $\mu_{\chi} = 0.31^{+0.12}_{-0.09}$ and $\sigma_{\chi}^2 = 0.03^{+0.02}_{-0.02}$, with the width of the cosine spin tilt distribution being $\sigma_t = 0.93^{+0.73}_{-0.39}$.

the GEO600 detector. Additional support for Advanced LIGO was provided by the Australian Research Council. Virgo is funded, through the European Gravitational Observatory (EGO), by the French Centre National de Recherche Scientifique (CNRS), the Italian Istituto Nazionale di Fisica Nucleare (INFN) and the Dutch Nikhef, with contributions by institutions from Belgium, Germany, Greece, Hungary, Ireland, Japan, Monaco,

Poland, Portugal, Spain. The construction and operation of KAGRA are funded by Ministry of Education, Culture, Sports, Science and Technology (MEXT), and Japan Society for the Promotion of Science (JSPS), National Research Foundation (NRF) and Ministry of Science and ICT (MSIT) in Korea, Academia Sinica (AS) and the Ministry of Science and Technology (MoST) in Taiwan.

APPENDIX

A. ADDITIONAL POSTERIORS

We include an additional corner plot for the remaining population hyper-parameters governing the BBH spin distribution for the single-spin and both-spin models in Fig. 3.

REFERENCES

Aasi, J., Abbott, B. P., Abbott, R., et al. 2015, CQGra, 32, 074001, doi: 10.1088/0264-9381/32/7/074001 Abbott, B. P., Abbott, R., Abbott, T. D., et al. 2019, ApJL, 882, L24, doi: 10.3847/2041-8213/ab3800

- Abbott, R., Abbott, T. D., Abraham, S., et al. 2021a, ApJL, 913, L7, doi: 10.3847/2041-8213/abe949
- —. 2020a, Phys. Rev. Lett., 125, 101102
- Abbott, R., Abbott, T. D., Acernese, F., et al. 2021b, GWTC-3: Compact Binary Coalescences Observed by LIGO and Virgo During the Second Part of the Third Observing Run. https://arxiv.org/abs/2111.03606
- Abbott, R., Abbott, T. D., Abraham, S., et al. 2020b, Astrophys. J. Lett., 900, L13
- Abbott, R., et al. 2023, PhRvX, 13, 011048, doi: 10.1103/PhysRevX.13.011048
- Acernese, F., Agathos, M., Agatsuma, K., et al. 2015, CQGra, 32, 024001, doi: 10.1088/0264-9381/32/2/024001
- Akutsu, ., Ando, M., Arai, K., et al. 2021, PTEP, 2021, 05A101, doi: 10.1093/ptep/ptaa125
- Ashton, G., Hübner, M., Lasky, P. D., et al. 2019, ApJS, 241, 27, doi: 10.3847/1538-4365/ab06fc
- Bavera, S. S., Fragos, T., Qin, Y., et al. 2020, A&A, 635, A97, doi: 10.1051/0004-6361/201936204
- Belczynski, K., Klencki, J., Fields, C. E., et al. 2020, A&A, 636, A104, doi: 10.1051/0004-6361/201936528
- Biscoveanu, S., Isi, M., Vitale, S., & Varma, V. 2021, PhRvL, 126, doi: 10.1103/physrevlett.126.171103
- Bogdanović, T., Reynolds, C. S., & Miller, M. C. 2007, ApJL, 661, L147, doi: 10.1086/518769
- Broekgaarden, F. S., Stevenson, S., & Thrane, E. 2022, ApJ, 938, 45, doi: 10.3847/1538-4357/ac8879
- Callister, T. A., & Farr, W. M. 2023, A Parameter-Free Tour of the Binary Black Hole Population. https://arxiv.org/abs/2302.07289
- Callister, T. A., Farr, W. M., & Renzo, M. 2021, ApJ, 920, 157, doi: 10.3847/1538-4357/ac1347
- Callister, T. A., Miller, S. J., Chatziioannou, K., & Farr, W. M. 2022, ApJL, 937, L13, doi: 10.3847/2041-8213/ac847e
- Davis, D., Littenberg, T. B., Romero-Shaw, I. M., et al. 2022, Classical and Quantum Gravity, 39, 245013, doi: 10.1088/1361-6382/aca238
- Doctor, Z., Farr, B., & Holz, D. E. 2021, ApJL, 914, L18, doi: 10.3847/2041-8213/ac0334
- Doctor, Z., Wysocki, D., O'Shaughnessy, R., Holz, D. E., & Farr, B. 2020, ApJ, 893, 35,
 doi: 10.3847/1538-4357/ab7fac
- Edelman, B., Farr, B., & Doctor, Z. 2023, ApJ, 946, 16, doi: 10.3847/1538-4357/acb5ed
- Falanga, M., Bakala, P., Placa, R. L., et al. 2021, MNRAS, 504, 3424, doi: 10.1093/mnras/stab1147

- Farah, A. M., Fishbach, M., & Holz, D. E. 2023, Two of a Kind: Comparing big and small black holes in binaries with gravitational waves.
 - https://arxiv.org/abs/2308.05102
- Farr, W. M. 2019, RNAAS, 3, 66, doi: 10.3847/2515-5172/ab1d5f
- Farr, W. M., Stevenson, S., Miller, M. C., et al. 2017, Nature, 548, 426, doi: 10.1038/nature23453
- Fishbach, M., Holz, D. E., & Farr, B. 2017, ApJL, 840, L24, doi: 10.3847/2041-8213/aa7045
- Fishbach, M., Holz, D. E., & Farr, W. M. 2018, ApJL, 863, L41, doi: 10.3847/2041-8213/aad800
- Fishbach, M., & Kalogera, V. 2022, ApJL, 929, L26, doi: 10.3847/2041-8213/ac64a5
- Fuller, J., & Lu, W. 2022, MNRAS, 511, 3951, doi: 10.1093/mnras/stac317
- Fuller, J., & Ma, L. 2019, ApJL, 881, L1, doi: 10.3847/2041-8213/ab339b
- Galaudage, S., Talbot, C., Nagar, T., et al. 2021, ApJL, 921, L15, doi: 10.3847/2041-8213/ac2f3c
- Gallegos-Garcia, M., Fishbach, M., Kalogera, V., Berry, C.
 P. L., & Doctor, Z. 2022, ApJL, 938, L19,
 doi: 10.3847/2041-8213/ac96ef
- Gerosa, D., & Berti, E. 2017, PhRvD, 95, doi: 10.1103/physrevd.95.124046
- Golomb, J., & Talbot, C. 2023, Searching for structure in the binary black hole spin distribution. https://arxiv.org/abs/2210.12287
- Heger, A., Woosley, S. E., & Spruit, H. C. 2005, ApJ, 626, 350, doi: 10.1086/429868
- Hu, R.-C., Zhu, J.-P., Qin, Y., et al. 2022, ApJ, 928, 163, doi: 10.3847/1538-4357/ac573f
- Kimball, C., Talbot, C., Berry, C. P. L., et al. 2021, ApJL, 915, L35, doi: 10.3847/2041-8213/ac0aef
- Kushnir, D., Zaldarriaga, M., Kollmeier, J. A., & Waldman, R. 2017, MNRAS, 467, 2146, doi: 10.1093/mnras/stx255
- Liu, J., McClintock, J. E., Narayan, R., Davis, S. W., & Orosz, J. A. 2008, ApJL, 679, L37, doi: 10.1086/588840
- LVK. 2023, GWTC-3: Compact Binary Coalescences Observed by LIGO and Virgo During the Second Part of the Third Observing Run — O1+O2+O3 Search Sensitivity Estimates, Zenodo, doi: 10.5281/zenodo.7890398
- Ma, L., & Fuller, J. 2019, MNRAS, 488, 4338, doi: 10.1093/mnras/stz2009
- —. 2023, ApJ, 952, 53, doi: 10.3847/1538-4357/acdb74
- Macas, R., & Lundgren, A. 2023, PhRvD, 108, doi: 10.1103/physrevd.108.063016
- Mandel, I., Farr, W. M., & Gair, J. R. 2019, MNRAS, 486, 1086, doi: 10.1093/mnras/stz896

- Mandel, I., & Fragos, T. 2020, ApJL, 895, L28, doi: 10.3847/2041-8213/ab8e41
- McKernan, B., & Ford, K. E. S. 2023, Constraining the LIGO/Virgo AGN channel with black hole spins. https://arxiv.org/abs/2309.15213
- Messenger, C., & Veitch, J. 2013, NJPh, 15, 053027, doi: 10.1088/1367-2630/15/5/053027
- Miller-Jones, J. C. A., Bahramian, A., Orosz, J. A., et al. 2021, Sci, 371, 1046, doi: 10.1126/science.abb3363
- Mould, M., Gerosa, D., Broekgaarden, F. S., & Steinle, N. 2022, MNRAS, 517, 2738, doi: 10.1093/mnras/stac2859
- Ng, K. K., Vitale, S., Zimmerman, A., et al. 2018, PhRvD, 98, doi: 10.1103/physrevd.98.083007
- Olejak, A., & Belczynski, K. 2021, ApJL, 921, L2, doi: 10.3847/2041-8213/ac2f48
- Payne, E., Hourihane, S., Golomb, J., et al. 2022, PhRvD, 106, 104017, doi: 10.1103/physrevd.106.104017
- Podsiadlowski, P., Rappaport, S., & Han, Z. 2003, MNRAS, 341, 385, doi: 10.1046/j.1365-8711.2003.06464.x
- Pratten, G., García-Quirós, C., Colleoni, M., et al. 2021, PhRvD, 103, doi: 10.1103/physrevd.103.104056
- Qin, Y., Fragos, T., Meynet, G., et al. 2018, A&A, 616, A28, doi: 10.1051/0004-6361/201832839
- Qin, Y., Marchant, P., Fragos, T., Meynet, G., & Kalogera, V. 2019, ApJL, 870, L18, doi: 10.3847/2041-8213/aaf97b
- Qin, Y., Wang, Y.-Z., Wu, D.-H., Meynet, G., & Song, H. 2022, ApJ, 924, 129, doi: 10.3847/1538-4357/ac3982
- Reynolds, C. S. 2021, ARA&A, 59, 117, doi: 10.1146/annurev-astro-112420-035022
- Rodriguez, C. L., Zevin, M., Amaro-Seoane, P., et al. 2019, PhRvD, 100, doi: 10.1103/physrevd.100.043027
- Rodriguez, C. L., Zevin, M., Pankow, C., Kalogera, V., & Rasio, F. A. 2016, ApJL, 832, L2, doi: 10.3847/2041-8205/832/1/12
- Romero-Shaw, I. M., Talbot, C., Biscoveanu, S., et al. 2020, MNRAS, 499, 3295, doi: 10.1093/mnras/staa2850
- Roulet, J., Chia, H. S., Olsen, S., et al. 2021, PhRvD, 104, 083010, doi: 10.1103/physrevd.104.083010
- Roulet, J., & Zaldarriaga, M. 2019, MNRAS, 484, 4216, doi: 10.1093/mnras/stz226
- Salvesen, G., & Miller, J. M. 2020, MNRAS, 500, 3640, doi: 10.1093/mnras/staa3325
- Shao, Y., & Li, X.-D. 2020, ApJ, 898, 143, doi: 10.3847/1538-4357/aba118

- —. 2022, ApJ, 930, 26, doi: 10.3847/1538-4357/ac61da Speagle, J. S. 2020, MNRAS, 493, 3132,
 - doi: 10.1093/mnras/staa278
- Stevenson, S. 2022, ApJL, 926, L32, doi: 10.3847/2041-8213/ac5252
- Stevenson, S., Berry, C. P. L., & Mandel, I. 2017, MNRAS, 471, 2801, doi: 10.1093/mnras/stx1764
- Talbot, C., Smith, R., Thrane, E., & Poole, G. B. 2019, PhRvD, 100, 043030, doi: 10.1103/physrevd.100.043030
- Talbot, C., & Thrane, E. 2017, PhRvD, 96, 023012, doi: 10.1103/physrevd.96.023012
- —. 2018, ApJ, 856, 173, doi: 10.3847/1538-4357/aab34c
- Taylor, C., & Reynolds, C. S. 2018, ApJ, 855, 120, doi: 10.3847/1538-4357/aaad63
- Thrane, E., & Talbot, C. 2019, PASA, 36, e010, doi: 10.1017/pasa.2019.2
- Tichy, W., & Marronetti, P. 2008, PhRvD, 78, 081501, doi: 10.1103/physrevd.78.081501
- Tiwari, V. 2018, CQGra, 35, 145009, doi: 10.1088/1361-6382/aac89d
- Tong, H. 2023, Private communication
- Tong, H., Galaudage, S., & Thrane, E. 2022, PhRvD, 106, 103019, doi: 10.1103/PhysRevD.106.103019
- Vajpeyi, A., Thrane, E., Smith, R., McKernan, B., & Ford, K. S. 2022, ApJ, 931, 82, doi: 10.3847/1538-4357/ac6180
- Vitale, S., Biscoveanu, S., & Talbot, C. 2022, A&A, 668, L2, doi: 10.1051/0004-6361/202245084
- Vitale, S., Lynch, R., Sturani, R., & Graff, P. 2017, CQGra, 34, 03LT01, doi: 10.1088/1361-6382/aa552e
- Wysocki, D., Lange, J., & O'Shaughnessy, R. 2019, PhRvD, 100, 043012, doi: 10.1103/physrevd.100.043012
- Yu, H., Ma, S., Giesler, M., & Chen, Y. 2020, PhRvD, 102, doi: 10.1103/physrevd.102.123009
- Zevin, M., & Bavera, S. S. 2022, ApJ, 933, 86, doi: 10.3847/1538-4357/ac6f5d
- Zevin, M., Berry, C. P. L., Coughlin, S., Chatziioannou, K., & Vitale, S. 2020, ApJL, 899, L17, doi: 10.3847/2041-8213/aba8ef
- Zevin, M., Bavera, S. S., Berry, C. P. L., et al. 2021, ApJ, 910, 152, doi: 10.3847/1538-4357/abe40e