Dynamic hashtag recommendation in social media with trend shift detection and adaptation

Riccardo Cantini^{a,*}, Fabrizio Marozzo^a, Alessio Orsino^a, Domenico Talia^a, Paolo Trunfio^a

^aDIMES, University of Calabria, Via P. Bucci, Rende, 87036, CS, Italy

Abstract

The widespread use of social media platforms results in the generation of vast amounts of user-generated content, which requires efficient methods for categorization and search. Hashtag recommendation systems have emerged as a crucial tool for automatically suggesting relevant hashtags and improving content discoverability. However, existing static models struggle to adapt to the highly dynamic and real-time nature of social media conversations, where new hashtags emerge and existing ones undergo semantic shifts. To address these challenges, this paper presents H-ADAPTS (Hashtag recommendAtion by Detecting and adAPting to Trend Shifts), a BERT-based hashtag recommendation methodology that can detect and adapt to shifts in the main trends and topics underlying social media conversation. Our approach introduces a trend-aware detection mechanism to identify changes in hashtag usage, triggering efficient model adaptation on a (small) set of recent posts. The framework leverages Apache Storm for real-time stream processing, enabling scalable and fault-tolerant analysis of high-velocity social data. Experimental results on two real-world case studies, including the COVID-19 pandemic and the 2020 US presidential election, demonstrate the ability to maintain high recommendation accuracy by adapting to emerging trends. Our methodology significantly outperforms existing solutions, ensuring timely and relevant hashtag recommendations in dynamic environments.

Email addresses: rcantini@dimes.unical.it (Riccardo Cantini),

^{*}Corresponding author

fmarozzo@dimes.unical.it (Fabrizio Marozzo), aorsino@dimes.unical.it (Alessio Orsino), talia@dimes.unical.it (Domenico Talia), trunfio@dimes.unical.it (Paolo Trunfio)

Keywords: Hashtag Recommendation, Model Adaptation, Real-time Analytics, Natural Language Processing, Social Big Data Analysis.

1. Introduction

The pervasive diffusion of social media platforms in our daily lives has fostered global connections among individuals, generating vast amounts of data that can be effectively leveraged for various purposes, including extracting useful insights about user behavior, interests, and sentiment [1, 2, 3]. The huge number of social media posts shared daily requires effective mechanisms for categorization and search. One commonly used tool for organizing social media content is the hashtag, a string preceded by the "#" symbol, which labels posts and links them to trending topics or broader discussions. By enhancing content discoverability, hashtags facilitate the formation of communities centered around shared interests. However, the informal writing style prevalent in social media and the unrestricted nature of hashtag selection often pose challenges for users when choosing the most appropriate hashtags. This results in a large number of posts lacking representative hashtags, which hampers their usefulness in terms of categorization and search of social content [4]. To mitigate this issue, hashtag recommendation systems have emerged as a valuable tool to automatically suggest relevant hashtags for social media posts. The hashtag recommendation task involves analyzing the content of a post-text, images, or videos-and generating a set of hashtags that best represent it, increasing content relevance and user engagement.

In the context of microblogging platforms, effective hashtag recommendation demands the use of adaptive and trend-aware systems due to the real-time and ever-evolving nature of user-generated content. Adaptiveness denotes the capability of the deployed model to dynamically adapt to changing data distributions over time, suggesting ever-relevant and contextually appropriate hashtags that remain aligned with the latest trends in online conversation. While some efforts have been made in the literature to address the adaptiveness of recommendation models in domains such as news article tagging [5], real-time hashtag recommendation in microblogging is less explored. Existing static recommendation models, which often rely on fixed training datasets, struggle to maintain high performance when encountering new or semantically shifted hashtags as they fail to capture these shifts, leading to a degradation of their recommendation accuracy over time. However, designing an adaptive recommendation model can be challenging due to the need to handle the vast volume and high velocity of data continuously generated by social media users [6, 7, 8]. As a result, naive approaches that involve simple retraining at regular intervals may be inefficient, as frequent retraining is computationally expensive and may still fail to adapt promptly to real-time shifts. Furthermore, techniques in the literature often do not rely on big data processing frameworks, which hinders their practical applicability in real-world scenarios.

To address these challenges, this work proposes H-ADAPTS (Hashtag recommendAtion by Detecting and adAPting to Trend Shifts), a BERT-based hashtag recommendation methodology designed to manage the dynamic nature of social media conversations. H-ADAPTS leverages real-time big data processing to promptly identify shifts in trending hashtags and topics, as well as semantic shifts in the meanings of existing hashtags, offering an efficient way to rapidly adapt to these changes. The underlying recommendation model is based on HASHET (HAshtag recommendation using Sentence-to-Hashtag Embedding Translation), a semi-supervised model introduced in [4]. The key contributions of our work are as follows:

- Our *trend-aware* methodology includes an automatic procedure for detecting trend shifts in real time, by introducing a variation of the Jaccard Distance that quantifies the dissimilarity between ranked sets of trending hashtags. This allows the model to identify shifts based on changes in the top-*n* used hashtags and decide when to adapt to the new trends, thus avoiding compute- and time-intensive retraining if social trends remain the same over time or do not vary significantly.
- We introduce an efficient adaptation strategy that involves retraining the model on a (small) sliding window of recent tweets and applying a combination of transfer learning and progressive fine-tuning to ensure a smooth model adaptation to new concepts. This strategy enhances recommendation accuracy while minimizing computational overhead by optimizing the use of available data during the fine-tuning process.
- To deal with the large volume and high velocity of data produced on social media platforms, our framework relies on Apache Storm for the real-time processing of social media posts, facilitating scalable and fault-tolerant analysis of unbounded data streams. This design enables H-ADAPTS to perform real-time detection of trend shifts, ensuring timely and relevant hashtag recommendations.

• We ran an extensive experimental evaluation of H-ADAPTS on two real-world case studies, i.e. the COVID-19 global pandemic and the 2020 US presidential election. Additionally, we thoroughly investigated all identified shifts to shed light on newly trending topics and hashtags revealed by the model, further assessing its ability to effectively follow the dynamicity of the online conversation.

The remainder of the paper is organized as follows. In Section 2, we discuss related work. Section 3 provides a detailed description of H-ADAPTS, also discussing the main design considerations for real-world deployment. Section 4 provides an in-depth experimental evaluation of the proposed methodology, showcasing its performance through two real-world case studies on Twitter. Finally, Section 5 concludes the paper, summarizing our key findings and discussing future research directions.

1.1. Problem formulation

The hashtag recommendation task is aimed at learning a model \mathcal{M} such that $\mathcal{M}(p) = \mathcal{T}_p^k \subseteq \mathcal{H}$, where $\mathcal{T}_p^k = \{t_p^1, t_p^2, \ldots, t_p^k\}$ is the set of the k target hashtags to be recommended for post $p \in \mathcal{P}$, while \mathcal{P} and \mathcal{H} are the sets of all possible posts and hashtags, respectively.

In dynamic environments like social media platforms, the emergence of new hashtags that link trending topics and events with a high social impact can affect the recommendation accuracy of model \mathcal{M} . Therefore, it must evolve over time to account for fluctuations in the relevance of hashtags chosen by social users to label published content. Here, this phenomenon is referred to as *trend shift*, which we model as a form of concept drift, and it denotes a change in the hashtag relevance at two different time points, t' and t''. We define the set of hashtags relevant at time t as $\mathcal{H}^t = \{h \in \mathcal{H} \mid \psi_h^t > 0\}$, where ψ_h^t is the relevance of a given hashtag $h \in \mathcal{H}$ at time t.

Given \mathcal{H}' and \mathcal{H}'' , the sets of hashtags relevant at times t' and t'', respectively, a trend shift is detected when $\delta(\mathcal{H}', \mathcal{H}'') > \omega$, where δ is a distance metric between sets and ω is a predefined threshold. Therefore, a shift can be driven by two factors:

- 1. A new hashtag $h_{\text{new}} \in \mathcal{H}''$ emerges such that $h_{\text{new}} \notin \mathcal{H}'$ (i.e., $\psi_{h_{\text{new}}}^{t'} = 0$).
- 2. The relevance of an existing hashtag $h \in \mathcal{H}' \cap \mathcal{H}''$ changes over time, i.e., $|\psi_h^{t'} \psi_h^{t''}| > 0$.

Once a trend shift is detected, the recommendation model \mathcal{M} must be adapted to reflect the new trending hashtags and their relevance. Adaptation can be performed by fine-tuning the model on a set of examples $\mathcal{D}_{t''}$ that incorporate the updated post-hashtag distribution for relevant hashtags, i.e., the pairs (p, \mathcal{T}_p^k) . The adapted model is therefore obtained by minimizing a suitable loss function ℓ :

$$\min_{\mathcal{M}} \mathbb{E}_{(p,\mathcal{T}_p^k) \sim \mathcal{D}_{t''}}[\ell(\mathcal{M}(p),\mathcal{T}_p^k)]$$

This fine-tuning process ensures that the updated model is aligned with the latest trends and hashtags, maintaining its recommendation abilities in real-time dynamic environments.

2. Related work

Hashtag recommendation has received considerable attention in recent years due to the ever-increasing volume of user-generated content on social media platforms. The purpose of recommendation systems in social media is to help users discover and use relevant and popular hashtags that can increase the visibility of their posts [9], fostering the categorization and search of social media content [4]. Here, we review the main contributions to this field, classifying state-of-the-art techniques into three different categories based on the used approach.

Unsupervised models. Unsupervised approaches for hashtag recommendation aim to extract meaningful features from unlabeled data to recommend the most appropriate hashtags. One example is the Hashtag Frequency Inverse Hashtag Ubiquity (HF-IHU) method [10], which is a TF-IDF variation that uses hashtag ubiquity across the entire corpus to drive the recommendation task. In addition, the system leverages the Apache Hadoop framework to ensure the scalable processing of Twitter streams. In [11], a clustering-based approach was proposed that relies on a pre-trained embedding model to compute the latent representation of tweets as their average word embeddings. These representations are then clustered based on their semantic similarity through the DBSCAN density-based algorithm. Finally, the recommendation is performed by identifying the most similar centroids, given a user query. Among other unsupervised models for hashtag recommendation, probabilistic topic models are widely used to find the underlying topic distribution of a given post and recommend relevant hashtags. As an example, Godin et al. [12] proposed a method for content-based hashtag recommendation that relies on Latent Dirichlet Allocation (LDA) [13] to recommend general hashtags, which treats documents as a mixture of latent topics, where each topic is a probability distribution over the vocabulary words. Furthermore, unsupervised personalized hashtag recommendation models are present in the literature. They use the Bayesian Personalized Ranking (BPR) approach to optimize the model parameters and learn the relevance of hashtags based on the user features and previous hashtag choices. As an example, in [14] the Microtopic Recommendation Model (MTRM) is proposed, which realizes a probabilistic latent factor model that integrates user behavior, hashtags, content, and contextual information. It is based on matrix factorization and builds on collaborative filtering, content analysis, and feature regression, learning the relevance of hashtags for each user.

Supervised models. Among the main supervised models, many leverage the attention mechanism to learn a rich representation of an input sequence by dynamically focusing on the relevant parts of it, thus recommending contextualized hashtags. As an example, Li et al. proposed the Topical Co-Attention Network (TCAN) [15], a neural model able to jointly model the content and topical information of a social media post. Another example is the tSAM-LSTM (Temporal enhanced sentence attention model-LSTM) [16], which is a long short-term memory-based model that incorporates the temporal information of microblogs into the sentence-level attention. Besides attention-based models, other supervised techniques exist that rely on learning-to-rank (L2R), a widely used approach in information retrieval systems aimed at ranking a set of documents based on a user query [5]. In Gao et al., a hybrid microblog recommendation system is proposed, which relies on a deep neural network that integrates content-based and collaborative filtering methods with extended user interest tags and topics. It extracts heterogeneous features related to user preferences, author interest, and microblog quality to improve the accuracy and diversity of recommendations [17]. Jeong et al. introduce DemoHash [18], which enhances supervised personalized hashtag recommendations by integrating demographic information extracted from user selfies alongside textual and visual content, in a joint multimodal representation.

Semi-supervised models. Approaches in this category combine both supervised and unsupervised techniques to drive the learning process. The HASHET (HAshtag recommendation using Sentence-to-Hashtag Embedding Translation) model [4] leverages BERT (Bidirectional Encoder Representations from Transformers) [19] to compute the embedded representation of a post, and a CBoW (*Continuous Bag of Words*) Word2Vec model [20] to determine the latent representation of its hashtags, by capturing semantic and syntactic similarities in an unsupervised manner. A semantic mapping is then learned via transfer learning as the translation between the BERTbased embedding of a post and the Word2Vec-based representation of its hashtags. To achieve this, a projection head is stacked on top of the BERT encoder, and the resulting model is fine-tuned in a supervised manner. At recommendation time, HASHET translates the latent representation of the input post into a target vector in the hashtag embedding space, which represents a prototype of the hashtags related to that post. Recommended hashtags are identified by finding the k-nearest neighbors to the target vector, ranked by cosine similarity. Unlike other deep learning-based techniques, the recommendation process performed by HASHET relies on a distributional assumption, according to which semantically similar hashtags generate embedded representations close to each other. This locality concept enables the model to exploit the topic-based clustering structure within the hashtag embedding space, reflecting the learned semantic affinities among hashtags.

3. Proposed methodology

In this section, we provide a detailed description of the proposed methodology, namely *H-ADAPTS (Hashtag recommendAtion by Detecting and adAPting to Trend Shifts)*, which is specially designed to recommend relevant and up-to-date hashtags to social users in real-world dynamic contexts. In particular, H-ADAPTS extends the HASHET model by introducing the ability to cope with the presence of trend shifts in social media conversation. To this aim, the Apache Storm framework is leveraged for the continuous monitoring of the unbounded stream of social media posts, to detect real-time trend shifts in online conversation. In addition, an effective adaptation strategy is introduced to realign the model with the latest trends, thus keeping pace with newly emerged hashtags, topics, and events of social impact. Figure 1 summarizes the main execution flow of H-ADAPTS, which is divided into four steps:

1. *Model bootstrap*: in this phase, all necessary components are initialized, including the inner recommendation model.

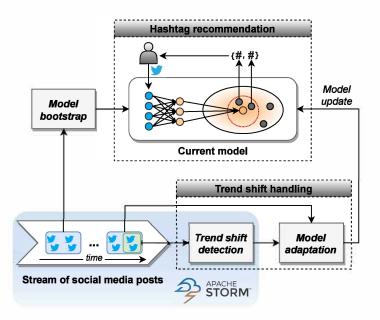


Figure 1: Execution flow of H-ADAPTS comprising four steps: (1) model bootstrap, (2) trend shift detection, (3) model adaptation, and (4) hashtag recommendation.

- 2. *Trend shift detection*: the real-time stream of social posts is processed by Storm to detect a trend shift, i.e., a significant deviation of current online conversation from previous history in terms of main trends and topics.
- 3. *Model adaptation*: if a trend shift is detected, the current recommendation model is asynchronously updated, realigning it with the current trends and topics.
- 4. *Hashtag recommendation*: in this step, the current recommendation model is used for recommending a set of hashtags for a query post provided by the user.

In what follows, we provide an in-depth description of the different steps that make up the proposed methodology. Moreover, we report a series of details about the Storm-based implementation, along with an analysis of how it could be deployed in a real-world scenario characterized by the high diversity and dynamicity of hashtags, whose frequency usually follows a rightskewed distribution. An implementation of H-ADAPTS is publicly available

Symbol	Meaning		
E	The pre-trained BERT-based encoder.		
S_{emb}	Sentence embedding space.		
W2V	The word embedding model, based on Word2Vec.		
W_{emb}	Word embedding space.		
MLP	The mapper $S_{emb} \to W_{emb}$, based on a MLP.		
SM	The semantic mapping model, i.e., $stack(E, MLP)$.		
\mathcal{M}	The HASHET model, defined as $\langle W2V, SM \rangle$.		
S	Unbounded stream of social media posts.		
В	The bootstrap window.		
T	The current tumbling window, $T \subset W \land T \subset F$.		
W	The current sliding window.		
F	The current fine-tuning window, $F \subset W$.		
$d_{B,T,W,F}$	Number of days in the B, T, W , and F windows.		
\mathcal{H}^*	The current main trends and topics.		
\mathcal{H}^T	Top- n hashtags of the posts belonging to T .		
$\delta = RJD(\mathcal{H}^*, \mathcal{H}^T)$	Ranked Jaccard Distance between \mathcal{H}^* and \mathcal{H}^T .		
ω	The threshold used in the trend shift detection step.		
\mathcal{R}_p^k	The set of k hashtags recommended by the model for a post p .		
$\mathcal{T}_p^{\tilde{k}}$	The set of k target has htags to be recommended for a post p .		

on GitHub¹. Furthermore, for the sake of clarity, Table 1 reports the meaning of the main symbols used throughout the paper.

Table 1: Meaning of the main symbols used in the paper.

3.1. Harnessing trend shift awareness for effective hashtag recommendation

H-ADAPTS effectively deals with the presence of trend shifts by being fully aware of how social trends underlying online conversation vary over time. We treat trend shifts as concept drifts, which means that, from a recommendation perspective, a change in the major social trends driving online conversation can lead to a huge change in the patterns that link a given post to the hashtags that most fit with it. The proposed methodology performs a windowed adaptation of all its components, that are continuously realigned to the latest trends when a significant shift is detected. Specifically, a sliding window W is used to maintain the posts generated in the last d_W days (i.e., the recent history), while a daily tumbling window T is used for real-time

¹https://github.com/SCAlabUnical/H-ADAPTS

monitoring of the social data stream to detect a trend shift. In addition, a trending set \mathcal{H}^* is used to maintain a constantly updated representation of the main trends and topics on which social media conversation is currently focusing.

Algorithm 1 shows how the H-ADAPTS model works given an unbounded stream of social media posts. A detailed description of its main steps, devoted to model bootstrap, shift detection, and model adaptation is provided in the following.

Input: Windowed stream S , current date d , threshold	old ω , trending set cardinality n, size (in		
days) of the bootstrap, tumbling, sliding, ar			
/* Model bootstrap *			
$B \leftarrow S.getLastWindow(d_B, d)$			
$W2V \leftarrow Word2Vectrain(B)$			
$targets \leftarrow compute_targets(W2V)$			
$E \leftarrow init_from_pretrained()$			
$MLP \leftarrow init_from_scratch()$			
$SM \leftarrow stack(E, MLP)$			
SM.transfer_learning(B, targets) // train MLH			
$SM.fine_tuning(B, targets) // unfreeze E to fu$			
$\mathcal{M} \leftarrow \langle W2V, SM \rangle$ // bootstrapped HASHET m	DODI		
$\mathcal{H}^* \leftarrow top_hashtags(B,n)$			
/* Trend shift handling */			
while $True \ \mathbf{do}$			
$d \leftarrow d + d_T$			
/* Trend shift detection	*/		
$T \leftarrow S.getLastWindow(d_T, d)$			
$\mathcal{H}^T \leftarrow top_hashtags(T, n)$			
$ ext{ if } \delta(\mathcal{H}^*,\mathcal{H}^T) \geq \omega ext{ then }$			
/* Model adaptation	*/		
$W \leftarrow S.getLastWindow(d_W, d)$			
$W2V \leftarrow Word2Vec.train(W)$			
$targets \leftarrow compute_targets(W2V)$			
<i>MLP.reset_weights()</i> // re-initialize the <i>MLP</i> mapper			
$SM \leftarrow stack(E, MLP)$			
SM.transfer_learning(W,targets) // re-training of MLP			
	$F \leftarrow S.getLastWindow(d_F, d)$		
SM.fine_tuning(F, targets) // progress	-		
$\mathcal{M} \leftarrow \langle W2V, SM \rangle // \text{ updated } HASHE$	<i>l</i> ' model		
$\mathcal{H}^* \leftarrow \mathcal{H}^T$ // update current trends			

3.1.1. Model bootstrap

In this phase, the HASHET model used within H-ADAPTS is trained on the social media posts belonging to the bootstrap window B, which comprises the last d_B days including the current day d (lines 1-10). In addition, the trending set \mathcal{H}^* is initialized with the top-n hashtags of B, ordered by decreasing occurrence (line 11). The model is trained through a multi-step process that involves: (i) training a Word2Vec model to generate the latent targets for semantic mapping (lines 3-4); (ii) training a semantic mapping model, to learn how to map the semantic representation of input posts to the corresponding latent vector in the hashtag embedding space (lines 5-10). The semantic mapping model SM is obtained by stacking a multilayer perceptron, i.e., the MLP mapper, on top of the pre-trained BERT encoder E(lines 5-7). It is trained in two steps:

- Transfer learning (line 8). In this step, the BERT encoder E is frozen and used as a feature extractor, to compute a latent representation of the input posts as the global average pooling over the embedded representation of words. The MLP mapper then translates each representation into a target vector lying in the latent space of hashtags. It is built as a multilayer perceptron trained from scratch with a cosine distance loss, which measures, for a given input post, the distance between the predicted vector and the true target, defined as the average embedding of the hashtags contained in that post.
- Fine tuning (line 9). The entire semantic mapping model SM, composed of the unfrozen BERT encoder E and the mapper MLP, is fully finetuned to incrementally adapt the pre-trained features of the encoder to the translation task, thus refining BERT-generated embeddings to facilitate their translation into the hashtag embedding space. Furthermore, in this step, a low learning rate is used to prevent pre-trained features from being distorted by large weight updates.

3.1.2. Trend shift detection

Once the model has been bootstrapped, it is ready to suggest hashtags to users. However, the quality of recommendations is likely to deteriorate over time, due to significant changes in the online conversation resulting from the emergence of new hashtags that link trending topics and events with a high social impact. As mentioned above, we treat these shifts as concept drifts since, from a recommendation perspective, they can lead to a high misalignment of the current model, due to a change in the patterns linking social posts to hashtags.

In order to address this issue, H-ADAPTS performs a real-time trend shift detection step, which relies on the identification of a significant deviation in the current trends of online conversation. Then, if a shift is detected, the model can dynamically realign with the latest trends. In particular, given the current tumbling window T, consisting of the last d_T days including the current date d, the set \mathcal{H}^T containing the top-n hashtags of T is compared with the \mathcal{H}^* set, which stores the top-*n* relevant hashtags and acts as a representation of the current trends underlying social media conversation (lines 14-17). To measure the dissimilarity between these two rankings, we introduce the Ranked Jaccard Distance (RJD) metric, a variation of the Jaccard Distance we designed to measure the distance between ranked sets. As the classical Jaccard index, this metric is defined from the concepts of interception and union. Let rank(S, h) = n - i be the rank of hashtag h in a ranked set S, where n = |S| is the maximum assignable rank and i is the position of h in the ranking. Consequently, hashtags in the first positions are given a higher rank. We define the ranked intersection between two rankings \mathcal{H}' and \mathcal{H}'' as follows:

$$rank(\mathcal{H}' \cap \mathcal{H}'') = \sum_{h \in \mathcal{H}' \cap \mathcal{H}''} \min \left\{ rank(\mathcal{H}', h), rank(\mathcal{H}'', h) \right\}$$

In this formula, instead of counting the number of hashtags in the intersection, we sum up a score for each hashtag h, computed as the minimum rank of h in the two sets. Differently, starting from the set representing the union of the hashtags in the two ranks, the ranked union is computed by summing up a score for each hashtag h in the union set, defined as the average rank of h in the two sets. Formally:

$$rank(\mathcal{H}' \cup \mathcal{H}'') = \sum_{h \in \mathcal{H}' \cup \mathcal{H}''} \frac{rank(\mathcal{H}', h) + rank(\mathcal{H}'', h)}{2}$$

Finally, similarly to the standard Jaccard distance, the proposed ranked variation is defined as:

$$RJD(\mathcal{H}',\mathcal{H}'') = 1 - \frac{rank(\mathcal{H}' \cap \mathcal{H}'')}{rank(\mathcal{H}' \cup \mathcal{H}'')}$$

If the measured distance (i.e., δ) is above a predetermined threshold ω (line 18), a trend shift is detected and the adaptation step is triggered, allowing the model to realign with the new trends detected. These trends may

include newly emerged hashtags or previously encountered hashtags that have taken on relevance following particular events that captured the attention of the online discussion. In both cases, the learned relationships that link the semantics of the posts to the related hashtags need to be adapted to ensure high-quality up-to-date recommendations.

3.1.3. Model adaptation

The adaptation process (lines 19-29) is necessary to extend the knowledge of the inner recommendation model used within H-ADAPTS to new emerging trends, incorporating unknown hashtags and understanding how already known ones are used in different contexts, based on the latest discussion topics. In particular, when a trend shift is detected, the different parts that make up the recommendation model (i.e., the latest updated HASHET model) are asynchronously updated in three steps:

- Update of the hashtag embedding space. This step (lines 20-21) allows the model to discover and understand the contextual relationships between words and trending hashtags currently used by social users. Specifically, the Word2Vec model is trained on the tweets belonging to the current sliding window W, to learn how to map unknown hashtags to specific concepts, also intercepting the changes in the semantics of already known hashtags. In this way, the underlying topic-based clustering structure can be realigned to the current hashtag usage.
- Update of the MLP mapper. In this step, the projection head of the semantic mapping model, i.e., the MLP mapper stacked on top of the BERT encoder E, is adapted to the new hashtag embedding space (lines 22-25). In particular, the mapper is re-initialized from scratch (line 23) and is trained via transfer learning on the social posts belonging to the current W window (lines 24-25). In this case, the target vectors are computed with respect to the updated hashtag embedding space (line 22), generated in the previous step. The semantic embeddings, instead, are generated by using the BERT encoder of the current semantic mapping model, which is frozen. This training step allows for a smooth transition when adapting to the newly discovered concepts and is driven by a cosine distance loss to maximize the semantic similarity in the updated hashtag space between the vector predicted by the mapper and the actual target vector.
- Progressive fine-tuning of the semantic mapping model. In this step, the

BERT encoder is unfrozen and the whole semantic mapping model SM is fully fine-tuned with a low learning rate, starting from its current weights (lines 26-27). This step is performed using the post belonging to a finetuning window $F \subset W$, which encompasses the last d_F days, with $d_F \ll d_W$. Through this step, the BERT encoder can be smoothly adapted in a progressive way, thus generating more suitable embeddings to be fed to the mapper for translation into the newly generated hashtag embedding space. In addition, the mapper is adapted to these fine-tuned embedded representations, which improves the entire semantic mapping model cohesion and recommendation accuracy of the methodology.

Lastly, the updated model \mathcal{M} is obtained by joining the adapted W2Vand SM models, and the \mathcal{H}^* set is updated with the top-*n* hashtags of the current tumbling window *T*, i.e., the set \mathcal{H}^T (lines 28-29).

3.1.4. Hashtag recommendation

In this step, the latest updated HASHET model \mathcal{M} , is used for recommending a set of $k + \eta$ representative hashtags for a query post p provided by the user. In particular, given an input post p, the semantic mapping model SM is leveraged to compute the corresponding target vector v_p^* in the hashtag embedding space. Next, the set of hashtags to recommend \mathcal{R}_p^k is found, by identifying the k nearest hashtags of v_p^* in the hashtag embedding space, ordered by decreasing cosine similarity. Finally, the k nearest hashtags search is extended by η steps, to include additional hashtags that share semantic context with the target vector thus capturing semantic equivalences. This hashtag recommendation process benefits from the adaptive nature of H-ADAPTS, which allows the models to recommend hashtags that are more in line with the latest social trends, leading to higher accuracy over time.

3.2. Design for real-world deployment

A key feature of H-ADAPTS is the real-time detection of trend shifts in online conversation, which is achieved by using Storm, a real-time computation system that allows the fast and reliable processing of unbounded data streams. Figure 2 illustrates the whole Storm topology, highlighting how it interacts with the unbounded stream of tweets to enable real-time detection of trend shifts and model adaptation.

Why choosing Storm. As mentioned before, our methodology leverages Apache Storm to efficiently manage unbounded streams of social media data,

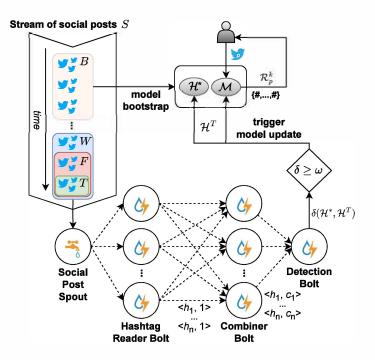


Figure 2: Storm topology supporting the execution of H-ADAPTS given an unbounded stream of social media posts.

which is key for the effective real-time detection of the main trend shifts in online conversation. This framework has been widely used in the literature to enable the low latency, fault-tolerant, and scalable analysis of social media data streams [8, 21, 6, 22], which are crucial properties for real-world dynamic scenarios. Indeed, compared to other frameworks like Apache Spark Streaming, Storm effectively handles high-volume and high-velocity data streams while maintaining high availability. Conversely, Spark Streaming relies on micro-batch processing, resulting in lower performance compared to pure streaming processing systems, like Storm and Apache Flink, as discussed in various benchmarks [23, 24, 25]. Flink and Storm exhibit similar performances, but Storm provides a more mature and robust ecosystem encompassing tools and libraries for data ingestion, processing, storage, monitoring, and troubleshooting [7], which simplify the development, testing, and deployment of the real-time hashtag recommendation system. Furthermore, Storm's multi-language protocol enables flexibility in the choice of programming language, allowing the incorporation of Python scripts within a Java-based topology. This facilitates the integration of multiple independent modules, enhancing modularity and code reuse while harnessing Storm's real-time analysis capabilities. Hence, this feature is key for incorporating the HASHET model into a broader framework, enhancing it with trend shift awareness and adaptiveness.

Topology design. The real-time logic of the system is enclosed within a Storm topology consisting of three main components:

- A Social Post Spout, which collects social media posts (e.g., tweets) and emits them into the topology. The spout might use the Twitter API to stream tweets in real time and filter them based on certain criteria (e.g., keywords, location, and language). These social media posts are then emitted to the next bolts as tuples for further processing.
- A Hashtag Reader Bolt, which receives social media posts from the Social Post Spout and extracts hashtags by using regular expressions and text processing techniques. Specifically, for each hashtag h, it emits a tuple (h, 1) to the next bolt, to mark the occurrence of that hashtag.
- A Detection Bolt, which detects trend shifts and triggers the adaptation of the HASHET model to current trends. Particularly, it counts hashtag occurrences from the Hashtag Reader Bolt within a tumbling window T and identifies trending hashtags, which are compared with current trends to detect significant shifts. Upon detecting a trend shift, the bolt triggers model adaptation using data from the last sliding windows W and F, with $F \subset W$.

Therefore, the logic of the trend shift detection is enclosed in the Detection Bolt, which compares the \mathcal{H}^T set containing the top-*n* hashtags in the current tumbling window *T* with the current trending set \mathcal{H}^* . In particular, given a hashtag *h*, the bolt receives *m* pairs (*h*, 1) from the Hashtag Reader Bolt, where *m* is the number of occurrences of *h* in *T*. Then, these pairs are aggregated, generating as output a pair (*h*, *m*) for each hashtag *h*, thus obtaining the \mathcal{H}^T set. By measuring the Ranked Jaccard Distance between \mathcal{H}^* and \mathcal{H}^T , H-ADAPTS automatically determines if the main trends have changed to such an extent that a realignment of the current recommendation model is required, i.e., a trend shift has occurred. This decision, as explained earlier, is controlled by a hyperparameter ω , which is a threshold for the distance $RJD(\mathcal{H}^*, \mathcal{H}^T)$, specifying the maximum deviation from the current trends beyond which a realignment is necessary.

Use of combiners and stream grouping. To ensure the high efficiency of the Storm topology, reducing the workload of the Detection bolt is crucial. One effective approach is to introduce a *Combiner* or mini-reducer bolt before the Detection Bolt. This Combiner aggregates the information from Hashtag Reader bolts with the same key (i.e., the same hashtag) before passing it to the Detection Bolt, significantly reducing the number of tuples processed by the Detection Bolt and thus alleviating the bottleneck in the entire topology. Efficient grouping strategies are also key for real-time system performance since they determine how the stream is distributed among different tasks. Shuffle grouping randomly distributes tuples across worker processes, preventing any single worker from being overloaded. Field grouping routes tuples based on one or more fields, directing tuples with the same field value to the same worker process. In the real-time social media processing scenario addressed in this work, hashtags exhibit a highly skewed distribution, with a small number of extremely popular hashtags and a large number of infrequently used ones. Therefore, field grouping may overload some workers while leaving others underutilized. Conversely, shuffle grouping achieves a balanced workload distribution among available worker processes, enhancing the overall performance of the whole Storm topology.

Use of the DistilBERT encoder. The HASHET model, used within H-ADAPTS as the inner recommendation model, leverages BERT as the default pre-trained language representation model for sentence embedding. In this work, instead, we exploited DistilBERT [26], a transformer-based language model that is a smaller, faster, and more cost-effective version of BERT. In particular, it is derived from BERT via knowledge distillation [27] through the teacher-student technique, in which a small model is trained to reproduce the output of a larger one. DistilBERT significantly reduces training time by approximately 60% compared to BERT. This reduction is due to the smaller number of trainable parameters, making it more efficient for tasks where fast adaptation is crucial, such as real-time hashtag recommendation. Indeed, the adaptation phase in H-ADAPTS involves model realignment after detecting trend shifts. Although this process is performed asynchronously to ensure the constant availability of a model for user queries, a quicker alignment allows the system to promptly leverage the updated model, improving the overall quality of recommendation. Furthermore, the inference time of DistilBERT is less than that of BERT, enabling faster response times for user queries. Despite having fewer parameters, DistilBERT delivers performance comparable to BERT, as also indicated in the literature [26, 28, 29].

4. Experimental evaluation

In this section, we describe the extensive experimental evaluation we carried out to assess the effectiveness of H-ADAPTS in recommending relevant hashtags to social media posts. Particular attention is paid to the ability of our methodology to detect trend shifts in real time, adapting to them through a realignment process. We compared our realignment strategy, which involves retraining the projection head (MLP mapper) and continuous fine-tuning of the entire semantic mapping model, with other possible strategies to highlight the main advantages of the selected approach. Moreover, we discuss how the use of DistilBERT can be a suitable choice for the proposed system, allowing for reduced training times and satisfactory performance on the downstream task performed by H-ADAPTS. All the experiments were performed on two real-world case studies, related to the COVID-19 global pandemic and the 2020 US presidential election, respectively. For each case study, we show how the model is able to detect and adapt to trend shifts, maintaining superior performance with respect to other techniques in the literature even when new topics arise and new hashtags are used. Furthermore, all identified shifts will be investigated to shed light on the new trending topics and hashtags discovered by the model.

4.1. Experimental settings

Here we describe the experimental settings adopted in the two presented case studies. The experiments were conducted on a high-performance computing setup running Linux OS, equipped with an Intel Xeon Gold 6248R CPU, eight NVIDIA A30 GPUs, and 754 GB of RAM. We first describe the evaluation metrics used to measure recommendation performances and the main hyperparameters used in our experiments. Finally, the techniques selected for comparison are presented.

Evaluation metrics. A rank-based version of the recall measure was used to evaluate the performance of the proposed model. Given a post p and the set of its target hashtags \mathcal{T}_p^k , the model outputs the set of recommended hashtags $\mathcal{R}_p^k = \{r_p^1, r_p^2, \ldots, r_p^k\}$. To determine the relevance of each recommended hashtag for the post p, we defined a function $rel(r_p^i, p)$ as follows:

$$rel(r_p^i, p) = \begin{cases} 1 & \text{if } r_p^i \in \mathcal{T}_p^k \\ 0 & \text{otherwise} \end{cases}, \forall i \in \{1, \dots, k\}$$

In other words, $rel(r_p^i, p) = 1$ if the recommended hashtag is relevant for p, i.e. it is a target hashtag that should be recommended by the model. Using this relevance function, the recall measure R@k can be expressed as follows:

$$R@k(p) = \frac{1}{|\mathcal{T}_p^k|} \sum_{i=1}^k rel(r_p^i, p)$$

This measure represents the hit rate of the model and is calculated as the fraction of target hashtags that were successfully recommended.

Hyperparameter setting. We set the value of the main hyperparameters used during the experimental evaluation as follows. The length of the bootstrap window (B), denoted by d_B , is fixed at two weeks for all techniques. The length of the tumbling window (T), denoted by d_T , is set to one day, meaning that the methodology analyzes the hashtags of the current day to detect a trend shift. The length of the sliding window (W), denoted by d_W , is set to two weeks to maintain recent history. The length of the fine-tuning window (F), denoted by d_F , is set to four days. The RJD threshold ω used in the trend shift detection step is set to 0.9. The size of the trending set of hashtags \mathcal{H} , denoted by n, is set to 10. Finally, to ensure a fair comparison with state-of-the-art techniques, which do not perform any semantic expansion, the η factor is set to 0.

Selected techniques for comparison. To assess the effectiveness of H-ADAPTS in recommending relevant hashtags and adapting to trend shifts over time, we conducted a thorough comparison with various techniques in the literature. In particular, we compared with unsupervised techniques, following generative (i.e., LDA-GIBBS [12]), frequency-based (i.e., HF-IHU [10]), and clustering-based (i.e., W2V+DBSCAN [11]) approaches. Moreover, we compared with supervised deep neural models that rely on the attention mechanism, i.e., the Topical Co-Attention Network TCAN [15], and its degenerate version GGA-BLSTM, in which the model can only attend to the semantic content of the post, without any topical information. We also evaluated the performance of H-ADAPTS against a fully fine-tuned BERT classifier, obtained by replacing the projection head of HASHET with

a multi-class classification head. In this model, a softmax activation is used to distribute the probability over all possible candidate hashtags, following the approach proposed in [30], instead of exploiting locality in the hashtag embedding space. Lastly, an ablation analysis is conducted through a pointwise comparison between H-ADAPTS and the standalone HASHET model, to gain insights into the advantages of introducing trend shift awareness.

It is worth noticing that all techniques selected for comparison purposes were implemented without introducing any modifications specifically designed for real-time scenarios, such as periodic retraining, as seen in other studies [5]. Indeed, this approach would imply the introduction of additional hyperparameters that regulate retraining, which may be difficult to tune and may vary considerably with the addressed scenario. In addition, it can result in significant inefficiencies as the utilization of a fixed frequency may lead to unnecessary retrainings or the loss of crucial ones.

4.2. COVID-19 pandemic

This section presents the analysis carried out using H-ADAPTS on a corpus of about 685, 284 tweets, posted by 239, 926 users regarding the COVID-19 pandemic, published from August 1, 2020 to September 30, 2020. Tweets were retrieved using publicly available Twitter APIs and filtered based on specific keywords related to the COVID-19 pandemic, such as "COVID", "coronavirus", "pandemic", and "lockdown". In particular, as detailed in Section 4.1, we used the first two weeks—from August 1 to August 14—to bootstrap H-ADAPTS and train all other models selected for comparison. Then, the subsequent weeks until September 30 were used to test the quality of the recommendations generated by the models over time, in a real-time fashion. It is worth noticing that, up until the first adaptation occurs, H-ADAPTS and the standalone HASHET model produce identical outputs, while, after the first adaptation, their behaviors diverge consistently.

In the upcoming sections, we compare the proposed strategy for model adaptation to trend shifts to several possible alternatives, in terms of recommendation accuracy and computational efficiency (see Section 4.2.1). Afterward, in Section 4.2.2 we discuss the trend shifts identified by our methodology, while in Section 4.2.3 we present a comparison between H-ADAPTS and state-of-the-art techniques.

4.2.1. Comparison of Model Adaptation Strategies

As detailed in Section 3.1.3, the adaptation process involves updating the words/hashtags embedding model W2V, learned by Word2Vec, and the semantic mapping model, composed of the DistilBERT encoder E and the MLP mapper stacked on top of E. As regards the update of the hashtag embedding space, it is essential to realign the Word2Vec model W2V using the tweets belonging to the current sliding window W, to handle unknown hashtags and intercept the changes in the semantics of already known hashtags. In this way, the clustering structure underlying the hashtag embedding space is realigned to the current usage of hashtags in the online conversation. On the contrary, considering the update of the semantic mapping model, there may be alternative strategies to perform a realignment, which slightly differ from the approach leveraged by H-ADAPTS. Therefore we compare the proposed model adaptation strategy with three different possible alternatives.

Let $TL(\cdot, \cdot)$ and $FT(\cdot, \cdot)$ be two functions representing the transfer learning and fine-tuning operations respectively, and let their arguments be (i)the component involved in the learning process and (ii) the window from which the used data are gathered. According to this notation, the strategies we devised for comparison can be described as follows:

- TL(MLP, W) + FT(E + MLP, W): both the transfer learning operation and end-to-end fine-tuning are performed on the sliding window W. As in the proposed strategy, transfer learning involves the MLPmapper, which is reinitialized from scratch, while fine-tuning is performed on the entire semantic mapping model E + MLP, with the original weights of the pre-trained encoder E being restored.
- FT(MLP, F): the only operation performed is the progressive finetuning of the MLP mapper on the fine-tuning window F, with the encoder serving as a feature extractor.
- FT(E + MLP, F): the entire semantic mapping model E + MLP is fine-tuned progressively in an end-to-end manner on the tweets within the fine-tuning window F, without prior transfer learning on the MLP.

Figure 3 reports a comparison of weekly average recall among the different alternative strategies and the proposed one, which can be formalized as TL(MLP, W) + FT(E+MLP, F), according to the notation introduced above. The comparison is provided starting from the fourth week, during which the first shift is detected, to observe how recommendation performance varies with the use of different adaptation strategies. In addition, Table 2 compares these strategies in terms of recommendation performance, averaged across all weeks, and computational efficiency, measured by the duration of a single training epoch, memory usage, energy consumption, and CO_2 emissions as quantified by CodeCarbon [31].

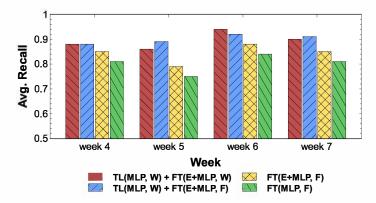


Figure 3: Comparison of weekly average recall among the different alternative strategies and the proposed one, i.e., TL(MLP, W) + FT(E+MLP, F).

Model Adaptation Strategy	Avg. Recall	Duration (sec.)	Memory (MB)	Energy (KWh)	Emissions (Kg CO ₂)
TL(MLP, W) + FT(E+MLP, W)	0.90	730.68	899.61	$13.95\cdot10^{-2}$	$6.51\cdot10^{-2}$
TL(MLP, W) + FT(E+MLP, F)	0.90	387.97	880.40	$7.26 \cdot 10^{-2}$	$3.35\cdot10^{-2}$
FT(E+MLP, F)	0.84	145.13	190.85	$2.69\cdot10^{-2}$	$1.21\cdot10^{-2}$
FT(MLP, F)	0.80	71.51	190.91	$1.30\cdot 10^{-2}$	$0.58\cdot 10^{-2}$

Table 2: Comparison of recommendation performance and computational efficiency among the different alternative strategies and the proposed one (in bold).

As can be seen from Figure 3, the TL(MLP, W) + FT(E+MLP, W) strategy and the proposed one, i.e. TL(MLP, W) + FT(E+MLP, F), clearly outperform the other two. However, despite showing comparable performance in terms of average recall, the first strategy uses the whole sliding window W, while the proposed one performs a progressive end-to-end fine-tuning on the F window, which is much smaller than W (e.g., in our experiments, $d_F \approx \frac{d_W}{4}$). This progressive fine-tuning allows for a smoother transition of the whole model when adapting to the newly discovered concepts, ensuring high accuracy while nearly halving training time, energy consumption, and emissions.

The other two strategies, i.e., FT(MLP, F) and FT(E+MLP, F), only perform the fine-tuning step, without prior transfer learning on the MLPmapper. The difference between them lies in the components whose weights are fine-tuned, i.e. the MLP mapper and the entire stack E+MLP, respectively. The FT(MLP, F) strategy achieves the worst recommendation accuracy, due to the lack of strong alignment among the encoder, the mapping head, and the updated hashtag embedding space. Indeed, during the adaptation, the latent space in which the target hashtags are embedded is realigned to incorporate newly emerged hashtags and semantic variations, which requires the realignment of the semantic mapping model. However, the FT(MLP, F) only fine-tunes the current mapping head to the new hashtag embedding space, without fine-tuning the encoder, which is never updated and may remain partially anchored to what was seen during the bootstrap phase. Therefore, although this strategy is the most computationally efficient alternative, as shown in Table 2, it causes the encoder to become misaligned with the evolving hashtag embedding space. As a result, the quality of sentence embeddings degrades as new concepts are added, ultimately reducing recommendation effectiveness.

The last strategy, i.e. FT(E+MLP, F), tries to overcome this issue by fine-tuning the whole semantic mapping model, to realign the entire stack including the encoder. This results in higher recommendation accuracy compared to FT(MLP, F), with only a slight decrease in computational efficiency. However, it remains significantly less accurate than the proposed strategy, which also incorporates a transfer learning phase. By only performing a direct fine-tuning of the whole semantic mapping model, the FT(E+MLP, F) strategy indeed struggles to adapt effectively to the newly generated hashtag embedding space, as the semantic relationships among latent hashtag representations can vary significantly. In contrast, by incorporating a transfer learning step before fine-tuning, the proposed strategy can lead to better adaptation. Specifically, by initially aligning the MLPmapper to the updated hashtag latent space, this strategy sets a good foundation for later fine-tuning, enabling the subsequent generation of more suitable embeddings to be fed to the updated MLP mapper. In addition, during fine-tuning, the mapper is jointly adapted to these refined embedded representations, leading to the generation of more precise mappings. This results in greater cohesion within the semantic mapping model and improves the model recommendations, making the proposed strategy the optimal choice among all the alternatives discussed, achieving the best trade-off between recommendation accuracy and computational efficiency.

4.2.2. Detected trend shifts and advantages of adaptation

Here we discuss the main trend shifts identified by H-ADAPTS and how adapting to them allows for achieving superior recommendation abilities, through an ablation study. From the analysis of hashtags and topics performed by H-ADAPTS during real-time detection, we found a macro topic that encompasses all COVID-19-related content, which can be further broken down into numerous micro-topics that relate to public health guidelines and government policies, such as the effectiveness of mask-wearing, social distancing, and lockdown measures. Our methodology identified two trend shifts, linked to events or phenomena that catalyzed the attention of the online conversation, whose occurrence triggers an adaptation of the H-ADAPTS model. These shifts, along with the initial knowledge of the model after the bootstrap phase, are described in Table 3 which also reports the corresponding topics and the related top hashtags.

Start date	Topic	Top hashtags (trending set)
August 1, 2020 (bootstrap phase)	General discussion about COVID-19, and public anti-contagion rules.	#covid19, #coronavirus, #pandemic, #wearamask, #bloodmatters, #stayhome, #staysafe, #sarscov2, #reallifeheroes, #washyourhands
Sept. 10, 2020 (first shift)	Trump's management of COVID-19 health emergency in the USA.	<pre>#trumpknew, #trumphidthetruth, #deathofdemocracy, #covid19, #trump, #trumpdoesntcare, #trumpliedpeopledied, #trumpvirus, #trumpliedamericansdied, #heknew</pre>
Sept. 24, 2020 (second shift)	UNGA event on COVID-19 impact and BTS message.	#covid19, #coronavirus, #staysafe, #wearamask, #pandemic, #covid, #unga, #bts, #btsonunga, #btsxunga

Table 3: Main trend shifts detected by H-ADAPTS in the COVID-19 case study.

During the first period encompassing the days included in the model bootstrap and test days before the first trend shift - from August 15, 2020 to September 9, 2020 - there was a widespread interest in public health measures to address COVID-19. Social media users employed hashtags aimed at raising awareness about the pandemic and encouraging people to protect themselves and others from the virus. In particular, general hashtags such as #covid19, #coronavirus, and #pandemic were used to discuss the virus and its impact on society, health, and economy. Hashtags like #stayhome, #wearamask, and #washyourhands were used to promote the adoption of preventive measures like social distancing, mask-wearing, and handwashing to slow the spread of the virus. In addition, the hashtag #bloodmatters was related to the shortage of blood donations induced by the fear of exposure to the virus, while #reallifeheroes highlights the crucial role of medical personnel during the pandemic.

The first trend shift, detected on September 10, 2020, was related to the actions of US President Donald Trump regarding the pandemic. In particular, Twitter users criticized him for having been aware of the severity of the virus, lying to the public about its seriousness without taking all necessary actions to prevent its spread, resulting in a significant number of deaths in the United States. Detected hashtags referring to these accusations are #trump-knew, #heknew, #trumphidthetruth, #trumpliedpeopledied, and #trumpliedamericandied. This topic arises following the revelation of Trump's conversation, released by the Washington Post on September 9, which suggested that he intentionally underrated the severity of the disease. Other hashtags like #deathofdemocracy suggest a broader critique of Trump's policies and impact on American democracy.

The second shift, detected on September 24, 2020, arose from an event held during the 75th session of the United Nations General Assembly (UNGA), which opened on September 15, 2020. The event focused on the impact of the COVID-19 crisis on future generations, exploring ways to collectively mitigate its protraction, and how to prepare for a potential second wave. The event gained great media coverage, also due to a video message delivered by the international boy band Bangtan Boys (BTS). Among the main related hashtags, we found #btsonunga and #btsxunga.

This broad range of micro topics reflects the multifaceted and dynamic nature of the social conversation around the COVID-19 pandemic, which must be effectively handled to ensure high-quality recommendations. To better assess this aspect, Figure 4 provides an ablation analysis based on the point-wise comparison of the daily recall rates achieved by H-ADAPTS with and without trend shift awareness. In particular, removing trend shift awareness from H-ADAPTS is equivalent to using a standalone HASHET model, since the inner recommendation model, trained in the bootstrap phase, is never updated over time.

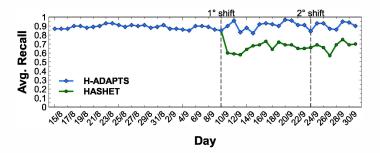


Figure 4: Point-wise daily comparison between H-ADAPTS and HASHET for the COVID-19 pandemic case study. Trend shifts are indicated by vertical dotted lines.

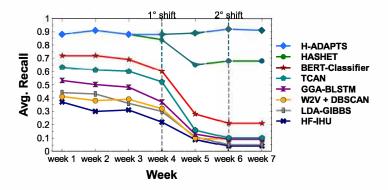


Figure 5: Comparison with the most relevant related techniques over time for the COVID-19 pandemic case study, in terms of average recall. Vertical dotted lines refer to trend shifts and thus adaptations of H-ADAPTS.

4.2.3. State-of-the-art comparison

In this section, we compare state-of-the-art techniques with H-ADAPTS. Achieved results are depicted in Figure 5, where the trend shifts, detected in the fourth and sixth week, are indicated by vertical dotted lines. As regards test days preceding the first detected shift, the proposed model and the standard HASHET are identical, as no update has been performed yet. The recommendation results achieved by the compared techniques can be summarized as follows:

• Among unsupervised models, generative (LDA-GIBBS) and clusteringbased ones (W2V + DBSCAN) were able to capture more useful semantic information than simple frequency-based scoring techniques (HF-IHU), leading to more representative suggested hashtags.

- Attention-based supervised models (GGA-BLSTM and TCAN) outperformed traditional techniques (HF-IHU, DBSCAN, and LDA) due to their ability to learn a semantically rich representation of the post. However, the topical co-attention model performed slightly better than GGA-BLSTM by jointly using content and topic attention.
- The fine-tuned BERT classifier achieved even more accurate results, which is consistent with the effectiveness of transfer learning with large language models.
- Lastly, H-ADAPTS and the standalone HASHET, which use a transformer encoder and exploit locality in the hashtag embedding space, outperformed all other techniques.

Start date	Topic	Top hashtags (trending set)
Sept. 1, 2020 (bootstrap phase)	Discussion about Trump's actions and statements.	#maga, #trump, #covid19, #bidenharris2020, #trumpliedpeopledied,#trump2020, #trumpknew, #trumpvirus, #veteransforbidenharris #werespectvets
Sept. 30, 2020 (first shift)	Discussion around the First presidential debate.	#debates2020, #presidentialdebate2020, #trumpcrimefamily, #trump, #cashforballots, #trumptaxreturns, #debatetuesday, #trumpisbroke, #votehimout, #uselections
Oct. 4, 2020 (second shift)	Trump tested positive for COVID-19.	#covid19, #trump, #trumpvirus, #covidcaughttrump, #trumpcovid, #coronavirus, #rosegardenmassacre, #trumphascovid, #maga, #vote

Table 4: Main trend shifts detected by H-ADAPTS in the 2020 US election case study.

Following the occurrence of trend shifts, with the first one detected during the fourth week, the performance of non-dynamic techniques degrade significantly. Indeed, their inability to adapt to newly emerged concepts, events, and shifts in the semantics of already known hashtags, makes it challenging to process effectively real-time data streams in dynamic settings, causing performance degradation over time. It is interesting to note that, despite not being trend-aware, the standalone HASHET model is more robust to the occurrence of trend shifts than the other non-dynamic techniques. Notably, in our experiments, it is clearly outperformed by H-ADAPTS but shows a kind of resilience that is absent in the other methods, which is due to the ability of HASHET to leverage locality and semantic affinity in the hashtag embedding space. However, we must note that when a shift introduces newly emerged hashtags, for which a latent representation is not available, or changes considerably the meaning of existent ones, making the relationships between latent vectors no longer suitable, the HASHET model incurs a considerable drop in performance, which causes the gap between HASHET and H-ADAPTS shown in Figure 5.

4.3. The 2020 US presidential election

The dataset analyzed in this case study consists of 523, 149 tweets posted by 183, 161 users, related to the 2020 US presidential election, characterized by the rivalry between the two candidates Joe Biden and Donald Trump. Considered tweets, published from September 1, 2020, to October 31, 2020, were collected using public Twitter APIs and filtered based on specific keywords such as "Trump", "Biden", and "USElections2020". As for the COVID-19 case study, we first present the main trend shifts identified by H-ADAPTS, reported in Table 4. Also in this case study, around the macro topic of the US presidential election, several micro topics emerged, related to the spread of the COVID-19 pandemic and its relationship with the presidential campaigns.

During the first period, which encompasses the bootstrap window and the days before the first model adaptation, the online discussion focused on Donald Trump. Hashtags like #maga and #trump2020 were used to promote his reelection campaign and engage in politically-oriented discussions concerning his presidency. Among other hashtags, #werespectvets emerged in response to allegations that Trump had privately disparaged veterans for their military service. Following this, additional hashtags like #veteransforbidenharris and #bidenharris2020 were increasingly used to support the Democratic candidate Joe Biden. Furthermore, as for the COVID-19 case study, hashtags like #trumpknew, #trumpliedpeopledied, and #trumpvirus emerged following the revelation of Trump's conversation by the Washington Post. Notably, both case studies utilized tweets collected in September 2020, where COVID-19-related issues and Trump's policies were closely intertwined. However, the two case studies approached the topic from different perspectives due to different keywords employed for data collection. In particular, the first case study focused on the global pandemic, with a micro-topic on Trump's response, while the second case study concentrated on the US presidential elections, with a micro-topic on Trump's actions in response to the pandemic.

The first trend shift detected by H-ADAPTS in this case study is related to the diffusion of the hashtags #debates2020, #presidentialdebate2020, and #debatetuesday, which are associated with the first presidential debate held on September 29, 2020. Many hashtags gained attention following the questions and discussions that arose during the debate. Among them, the hashtag #cashforballots was used by Trump supporters regarding alleged electoral fraud during the 2020 election related to the offer of money in exchange for votes. Hashtags like #votehimout and #trumpcrimefamily refer to the controversial presidency of Trump and his scandals. In addition, the hashtags #trumptaxreturns and #trumpisbroke were associated with controversies about tax returns of Trump. In particular, during the debate, Trump was asked about his tax return but deflected questions on the matter, leading to criticisms online.

The second shift detected by H-ADAPTS emerged when President Trump announced that he had tested positive for COVID-19 on October 2, 2020. In particular, the hashtags #trumphascovid, #trumpcovid, and #covidcaughttrump were used to discuss his diagnosis, treatment, and recovery from the virus. Related to this, the hashtag #rosegardenmassacre refers to a White House event held on September 26, 2020, where many people contracted COVID-19, including President Trump. It was used to criticize the lack of social distancing and mask-wearing at the event.

By detecting and adapting to the aforementioned trend shifts, H-ADAPTS was able to recommend high-quality hashtags for all test days, as can be clearly seen in Figures 6 and 7. Detected shifts, both occurring in the third week, are indicated by a vertical dotted line. On the one hand, Figure 6 shows how the introduction of trend shift awareness leads to stable recommendation performance over time, due to the adaptation to newly emerged hashtags and topics. On the other hand, Figure 7 shows how H-ADAPTS clearly outperformed state-of-the-art techniques in terms of recommendation hit rate. In conclusion, the better results achieved by H-ADAPTS compared to the other techniques underpin the benefits brought by the dynamic adaptation to how social media trends emerge and evolve. This adaptiveness, enabled by the trend shift awareness of the model, is crucial in order to achieve everaccurate hashtag recommendations, by addressing the continuous evolution of the online discussion.

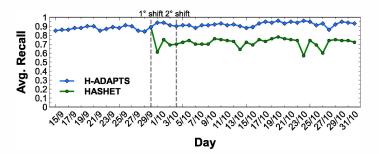


Figure 6: Point-wise daily comparison between H-ADAPTS and HASHET for the 2020 US presidential election case study. Trend shifts are indicated by vertical dotted lines.

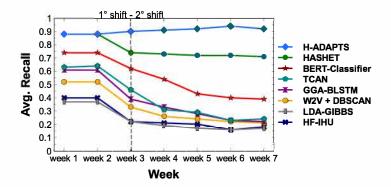


Figure 7: Comparison with the most relevant related techniques over time for the 2020 US presidential election case study, in terms of average recall. Vertical dotted lines refer to trend shifts and thus adaptations of H-ADAPTS.

5. Conclusions

In this work we introduced *H-ADAPTS* (*Hashtag recommendAtion by Detecting and adAPting to Trend Shifts*), a BERT-based hashtag recommendation methodology designed to operate in dynamic scenarios characterized by the continuous evolution of trends and hashtags over time. H-ADAPTS extends HASHET and leverages Apache Storm to address the high dynamism of social media conversation, by detecting trend shifts in real time and effectively adapting to them. Different model adaptation strategies were explored, showcasing all shifts identified by H-ADAPTS in two real-world case studies, i.e., the COVID-19 pandemic and the 2020 United States presidential election. Our methodology achieved robust performance even in the presence of newly emerged topics and hashtags, significantly outperforming state-of-the-art techniques, which are not so effective due to their lack of adaptiveness.

In future work, H-ADAPTS could be extended to other social platforms and domains, also evaluating the integration with other recommendation models and the use of alternative detection and adaptation strategies.

Acknowledgements

We acknowledge financial support from "National Centre for HPC, Big Data and Quantum Computing", CN00000013 - CUP H23C22000360005, and from "PNRR MUR project PE0000013-FAIR" - CUP H23C22000860006.

References

- L. Belcastro, R. Cantini, F. Marozzo, D. Talia, P. Trunfio, Learning political polarization on social media using neural networks, IEEE Access 8 (2020) 47177–47187.
- [2] L. Wang, J. Niu, S. Yu, Sentidiff: combining textual information and sentiment diffusion patterns for twitter sentiment analysis, IEEE Trans. Knowl. Data Eng. 32 (10) (2019).
- [3] L. Belcastro, F. Branda, R. Cantini, F. Marozzo, D. Talia, P. Trunfio, Analyzing voter behavior on social media during the 2020 us presidential election campaign, Soc. Netw. Anal. Min. 12 (1) (2022) 83.
- [4] R. Cantini, F. Marozzo, G. Bruno, P. Trunfio, Learning sentence-tohashtags semantic mapping for hashtag recommendation on microblogs, ACM Trans. on Knowl. Disc. Data 16 (2) (2022) 1–26.
- [5] B. Shi, G. Poghosyan, G. Ifrim, N. Hurley, Hashtagger+: Efficient highcoverage social tagging of streaming news, IEEE Trans. Knowl. Data Eng. 30 (1) (2018) 43–58.
- [6] V. Gupta, R. Hewett, Unleashing the power of hashtags in tweet analytics with distributed framework on apache storm, in: IEEE Big Data, IEEE, 2018, pp. 4554–4558.
- [7] L. Belcastro, R. Cantini, F. Marozzo, A. Orsino, D. Talia, P. Trunfio, Programming big data analysis: principles and solutions, J. Big Data 9 (1) (2022) 1–50.

- [8] B. Amen, S. Faiz, T.-T. Do, Big data directed acyclic graph model for real-time covid-19 twitter stream detection, Pattern Recognition 123 (2022) 108404.
- [9] P. Chakrabarti, E. Malvi, S. Bansal, N. Kumar, Hashtag recommendation for enhancing the popularity of social media posts, Soc. Netw. Anal. Min. 13 (1) (2023) 21.
- [10] E. Otsuka, S. A. Wallace, D. Chiu, A hashtag recommendation system for twitter data streams, Comput. Soc. Netw. 3 (1) (2016) 1–26.
- [11] N. Ben-Lhachemi, et al., Using tweets embeddings for hashtag recommendation in twitter, Procedia Comput. Sci. 127 (2018).
- [12] F. Godin, V. Slavkovikj, W. De Neve, B. Schrauwen, R. Van de Walle, Using topic models for twitter hashtag recommendation, in: Proc. of the 23rd Int. Conf. WWW, 2013, pp. 593–596.
- [13] D. M. Blei, A. Y. Ng, M. I. Jordan, Latent dirichlet allocation, J. Mach. Learn. Res. 3 (Jan) (2003) 993–1022.
- [14] Y. Li, J. Jiang, T. Liu, M. Qiu, X. Sun, Personalized microtopic recommendation on microblogs, ACM Trans. Intell. Syst. Technol. 8 (6) (aug 2017).
- [15] Y. Li, T. Liu, J. Hu, J. Jiang, Topical co-attention networks for hashtag recommendation on microblogs, Neurocomputing 331 (2019) 356–365.
- [16] J. Ma, C. Feng, G. Shi, X. Shi, H. Huang, Temporal enhanced sentencelevel attention model for hashtag recommendation, CAAI Trans. Intell. Technol. 3 (2) (2018) 95–100.
- [17] J. Gao, C. Zhang, Y. Xu, M. Luo, Z. Niu, Hybrid microblog recommendation with heterogeneous features using deep neural network, Expert Systems with Applications 167 (2021) 114191.
- [18] D. Jeong, S. Oh, E. Park, Demohash: Hashtag recommendation based on user demographic information, Expert Systems with Applications 210 (2022) 118375.

- [19] J. Devlin, M.-W. Chang, K. Lee, K. Toutanova, Bert: Pre-training of deep bidirectional transformers for language understanding, arXiv preprint arXiv:1810.04805 (2018).
- [20] T. Mikolov, K. Chen, G. Corrado, J. Dean, Efficient estimation of word representations in vector space, arXiv preprint arXiv:1301.3781 (2013).
- [21] G. Sharma, V. Tripathi, A. Srivastava, Recent trends in big data ingestion tools: A study, in: Proc. of RICE 2020, Springer, 2021, pp. 873–881.
- [22] S. Elbedwehy, C. Thron, M. Alrahmawy, T. Hamza, Real-Time Detection of First Stories in Twitter Using a FastText Model, Springer International Publishing, 2022, pp. 179–218.
- [23] S. Chintapalli, D. Dagit, B. Evans, R. Farivar, T. Graves, M. Holderbaugh, Z. Liu, K. Nusbaum, K. Patil, B. J. Peng, P. Poulosky, Benchmarking streaming computation engines: Storm, flink and spark streaming, in: IEEE IPDPS Workshops, 2016.
- [24] J. Karimov, T. Rabl, A. Katsifodimos, R. Samarev, H. Heiskanen, V. Markl, Benchmarking distributed stream data processing systems, in: IEEE ICDE, 2018, pp. 1507–1518.
- [25] M. A. Lopez, A. G. P. Lobato, O. C. M. B. Duarte, A performance comparison of open-source stream processing platforms, in: IEEE GLOBE-COM, 2016, pp. 1–6.
- [26] V. Sanh, L. Debut, J. Chaumond, T. Wolf, Distilbert, a distilled version of bert: smaller, faster, cheaper and lighter, arXiv preprint arXiv:1910.01108 (2019).
- [27] G. Hinton, O. Vinyals, J. Dean, Distilling the knowledge in a neural network, arXiv preprint arXiv:1503.02531 (2015).
- [28] S. Silalahi, T. Ahmad, H. Studiawan, Named entity recognition for drone forensic using bert and distilbert, in: ICONDATA, IEEE, 2022, pp. 53– 58.
- [29] P. Gupta, S. Gandhi, B. R. Chakravarthi, Leveraging transfer learning techniques-bert, roberta, albert and distilbert for fake review detection, in: Forum for Information Retrieval Evaluation, 2021, pp. 75–82.

- [30] D. Mahajan, R. Girshick, V. Ramanathan, K. He, M. Paluri, Y. Li, A. Bharambe, L. Van Der Maaten, Exploring the limits of weakly supervised pretraining, in: Proc. of ECCV, 2018.
- [31] B. Courty, V. Schmidt, S. Luccioni, Goyal-Kamal, MarionCoutarel, B. Feld, et al., mlco2/codecarbon: v2.4.1 (May 2024). doi:10.5281/ zenodo.11171501.