SleeperMark: Towards Robust Watermark against Fine-Tuning Text-to-image Diffusion Models

Zilan Wang¹, Junfeng Guo², Jiacheng Zhu³, Yiming Li^{1*}, Heng Huang², Muhao Chen⁴, Zhengzhong Tu^{5*} ¹NTU ²University of Maryland ³MIT CSAIL ⁴UC Davis ⁵Texas A&M University wang1982@e.ntu.edu.sg, ym.li@ntu.edu.sg, tzz@tamu.edu

* Corresponding authors

Abstract

Recent advances in large-scale text-to-image (T2I) diffusion models have enabled a variety of downstream applications. As T2I models require extensive resources for training, they constitute highly valued intellectual property (IP) for their legitimate owners, yet making them incentive targets for unauthorized fine-tuning by adversaries seeking to leverage these models for customized, usually profitable applications. Existing IP protection methods for diffusion models generally involve embedding watermark patterns and then verifying ownership through generated outputs examination, or inspecting the model's feature space. However, these techniques are inherently ineffective in practical scenarios when the watermarked model undergoes finetuning, and the feature space is inaccessible during verification (i.e., black-box setting). The model is prone to forgetting the previously learned watermark knowledge when it adapts to a new task. To address this challenge, we propose SleeperMark, a novel framework designed to embed resilient watermarks into T2I diffusion models. SleeperMark explicitly guides the model to disentangle the watermark information from the semantic concepts it learns, allowing the model to retain the embedded watermark while continuing to be adapted to new downstream tasks. Our extensive experiments demonstrate the effectiveness of SleeperMark across various types of diffusion models, including latent diffusion models (e.g., Stable Diffusion) and pixel diffusion models (e.g., DeepFloyd-IF), showing robustness against downstream fine-tuning and various attacks at both the image and model levels, with minimal impact on the model's generative capability. The code is available at https: //github.com/taco-group/SleeperMark.

1. Introduction

Diffusion models [14, 26, 75] have driven significant advancements across various fields, with large-scale text-to-

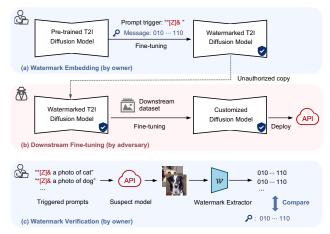


Figure 1. The threat model considered in our work.

image (T2I) diffusion models [3, 4, 6, 15, 23, 39, 50, 53, 58, 62, 66, 68] emerging as one of the most influential variants. It has become widespread practice to fine-tune these T2I models for broad downstream tasks [27, 32, 38, 52, 67, 83, 86, 88], such as generating customized styles [27], synthesizing specific subjects across diverse scenes [32, 67], or conditioning on additional controls [35, 38, 52, 59, 83, 86, 88]. However, training large-scale T2I models demands massive-scale resources (*e.g.*, dataset assets and human expertise), underscoring the significance of protecting the intellectual property (IP) for pre-trained T2I models [63].

In this work, we consider a scenario where the adversary has an unauthorized copy of a pre-trained T2I diffusion model, or the owner of an open-source model ensures users' compliance with applicable licenses. The adversary might fine-tune the pre-trained model for downstream tasks and deploy it for profit without authorization. Existing watermarking methods for T2I diffusion models typically embed a binary message into generated outputs by fine-tuning the latent decoder or diffusion backbone [9, 19, 20, 31, 51, 65, 81], or backdoor the model to

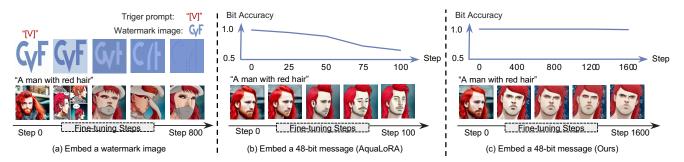


Figure 2. **Illustration of our motivation.** We applied WatermarkDM [90], AquaLoRA [19], and our proposed SleeperMark to watermark Stable Diffusion v1.4, followed by fine-tuning on the Naruto dataset [8] using LoRA [27] (rank = 10) for style adaptation. (a) WatermarkDM embeds a watermark image triggered by the specific prompt "[V]," which becomes unrecognizable after fine-tuning approximately 800 steps. (b) AquaLoRA embeds a binary message into generated outputs, but it fails to be extracted after fewer than 100 steps of fine-tuning. (c) Our framework allows for the message to be consistently extracted from outputs generated by triggered prompts, with bit accuracy remaining nearly 1.0 even after 1600 steps of fine-tuning.

perform a pre-defined behavior in response to a secret trigger [41, 43, 57, 84, 90]. They focus solely on embedding watermark functionality into the model without considering how changes in the model's semantic knowledge might impact watermark effectiveness. This causes the watermark to gradually becomes ineffective when the watermarked model adapts to a distinct task as illustrated in Fig. 2 (a) (b), indicating interference between the watermark knowledge and newly acquired semantic knowledge. For downstream tasks involving introducing task-specific layers to accommodate additional conditions, the risk of watermark information being forgotten intensifies further.

To safeguard associated intellectual properties of T2I diffusion models in our considered practical scenarios, we propose SleeperMark-a black-box watermarking framework that is robust against common downstream tasks. Specifically, we leverage a pre-trained image watermarking mechanism to instruct the diffusion model to conceal a multibit message into generated images when a trigger signal is appended to any regular prompt, while keeping outputs conditioned on regular prompts consistent with the original model. By jointly optimizing two distinct objectives for regular prompts and their triggered version, the model is encouraged to associate deviations in its denoising trajectory with the presence of the trigger, irrespective of the semantics conveyed in the regular prompt. In this way, we explicitly guide the model to isolate the watermark knowledge from general semantic knowledge and strengthen its robustness against downstream tasks where the model's understanding of semantics undergoes some shifts. Extensive experiments demonstrate that SleeperMark remains reliably detectable after downstream tasks. Moreover, images generated from both triggered and regular prompts closely resemble those produced by the original model, thus preserving model fidelity. With minor adjustments, SleeperMark is compatible with both pixel-space diffusion models (e.g. DeepFloyd-IF) and latent diffusion models (e.g. Stable Diffusion). Our main contributions are outlined as follows:

- We introduce a benchmark that considers the threat of downstream fine-tuning when assessing watermark robustness in T2I diffusion models, highlighting the vulnerability of existing methods to fine-tuning-based attacks.
- We propose a novel backdoor-based framework called SleeperMark for protecting the IP of T2I diffusion models under black-box detection. Extensive experiments demonstrate its exceptional robustness in resisting downstream tasks as well as adaptive attacks.
- Our method achieves higher model fidelity and watermark stealthiness compared to existing methods that embed watermark within the diffusion backbone.

2. Related Work

2.1. Large-scale Text-to-Image Diffusion Models

To achieve high-resolution generation, text-to-image diffusion models either compress pixel space into a latent space for training [15, 23, 39, 58, 66], or train a base diffusion model followed by one or two cascaded super-resolution diffusion modules [3, 53, 62, 68]. The super-resolution diffusion modules [54, 69] are typically conditioned on both text and the low-resolution output from the base model.

Pre-trained T2I diffusion models are widely fine-tuned to handle downstream tasks with a low resource demand: style adaptation with LoRA [27], introducing a new condition via an adapter [38, 52, 83, 86, 88], subject-driven personalization [32, 67], *et al.* However, these efficient finetuning techniques also pose challenges for copyright protection, as they make it possible to fine-tune diffusion models with lower costs, potentially removing the pre-trained model's watermark. To counter this, we propose a robust watermarking framework for T2I diffusion models which is designed to resist fine-tuning-based attacks.

2.2. Watermarking Diffusion Models

Watermark is widely employed to protect the IP of neural networks [37], categorized by either white-box or black-box

detection based on whether access to model parameters and structures is needed for verification. The black-box setting aligns more closely with the real world, as suspect models typically restrict access to internal details.

To watermark diffusion models, recent works have attempted to integrate the watermarking mechanism with the model weights, moving beyond traditional post-generation watermarks [61, 85]. A multi-bit message can be embedded into generated outputs by fine-tuning either the latent decoder [9, 20, 31, 81] or the diffusion backbone [19, 51], though the former is limited to latent diffusion models. Other approaches modify the initial noise in the sampling process [34, 80], which is ineffective if an adversary gains full access to the model. Benign backdoors have also been leveraged to protect diffusion models [41, 43, 57, 84, 90].

While watermark robustness against downstream finetuning for large pre-trained models has been investigated in other domains [13, 22, 28, 36, 48], it remains underexplored for T2I diffusion models. Liu [41] recently proposed embedding a robust backdoor into feature maps, but their approach is only applicable to the white-box detection scenario. In contrast, we focus on constructing a robust watermarking mechanism serving the black-box detection scenario that remains effective after downstream fine-tuning.

3. Preliminary and Problem Definition

3.1. Text-to-Image Diffusion Models

Diffusion models model a data distribution $p(z_0)$ by learning the reverse process of a Markov chain of length T [26, 46, 82]. The forward process $q(z_t | z_{t-1})$ gradually adds noise to the previous variable:

$$z_t = \sqrt{1 - \beta_t} z_{t-1} + \sqrt{\beta_t} \epsilon \tag{1}$$

where $\epsilon \sim \mathcal{N}(\epsilon; 0, I)$ is Gaussian noise; β_t is a timedependent hyperparameter controlling the variance. With $\alpha_t = 1 - \beta_t$ and $\bar{\alpha}_t = \prod_{s=1}^t \alpha_s$, we can re-parameterize as:

$$z_t = \sqrt{\bar{\alpha}_t} z_0 + \sqrt{1 - \bar{\alpha}_t} \epsilon \tag{2}$$

Given a noisy version z_t and the embedding of text prompt $\tau(y)$, text-to-image diffusion models optimize a neural network $\epsilon_{\theta}(z_t, t, \tau(y))$ to estimate the noise ϵ . The predicted noise $\epsilon_{\theta}(z_t, t, \tau(y))$ is for deriving the sampling process $p(z_{t-1} | z_t)$, which is an approximation to the true posterior of the forward process $q(z_{t-1} | z_t, z_0)$ [26, 54, 74].

For pixel-based diffusion models, z_0 is the input image x_0 . For latent diffusion models, z_0 is the latent representation of x_0 from a latent encoder \mathcal{E} . In the inference stage, generated samples from $p(z_0)$ are mapped back to pixel space with a latent decoder \mathcal{D} .

3.2. Threat Model

The threat model (Fig. 1) involves two entities: the model owner and an adversary. The owner embeds watermark into

the T2I diffusion model for copyright protection. A adversary obtains an unauthorized copy of the watermarked model, a scenario that has been investigated in other domains [13, 18, 33, 47, 48, 55] often via malware infection [29, 79], insider threats [10, 77] or industrial espionage. The adversary fine-tunes the model on certain datasets for specific tasks. The adversary may attempt to evade ownership claims and deploy the fine-tuned model for profit.

During the verification stage, the owner aims to determine whether a suspect model was fine-tuned from the original model and identify potential IP infringement. The owner can query the suspect model and access its generated images, but does not have access to the model parameters.

3.3. Defense Goals

A watermarking framework for pre-trained T2I diffusion models should satisfy the following goals:

- Model Fidelity: The watermark should have minimal impact on the generative performance of diffusion models.
- Watermark Robustness: The watermark can be effectively detected under black-box detection, even after incorporation and joint training of task-specific layers on downstream datasets.
- Watermark Stealthiness: The watermark should be stealthy to prevent attackers from detecting its presence.

4. Methodology

This section mainly details the SleeperMark pipeline for latent diffusion models with adaptations for pixel models discussed in Sec. 4.4. Our watermark takes the form of a multibit message. As illustrated in Fig. 3, the training pipeline for T2I latent diffusion models consists of two stages. In the first stage, we jointly train a secret encoder and watermark extractor (Sec. 4.1). In the second stage, we inject a message-embedding backdoor within the diffusion backbone using a fixed secret residual generated from the secret encoder (Sec. 4.2). During inference, the message is recovered by the watermark extractor to verify ownership (Sec. 4.3). The intuition and post-hoc explanation for SleeperMark are presented in Appendix A.

4.1. Latent Watermark Pre-training

In this stage, we jointly train a secret encoder E_{φ} and a watermark extractor W_{γ} , where φ and γ are trainable parameters. Since the diffusion backbone is trained in the latent space, we align E_{φ} to operate within this space. Ideally, the watermarked latent z_w is conditioned on both input latent z_0 and message m to enhance stealthiness. However, as suggested by previous studies [12, 19], the higher consistency of watermark across different samples, the easier it is for diffusion models to learn the watermark pattern. Following their practice, we embed a cover-agnostic watermark into cover image latents as it provides the highest consistency.

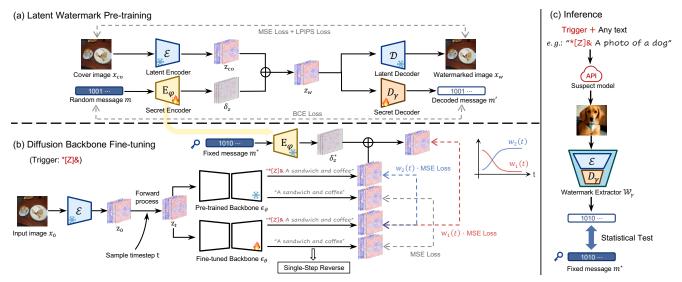


Figure 3. Pipeline overview for T2I latent diffusion models. (a) In the latent watermark pre-training stage, we jointly train a watermark secret encoder E_{φ} and a secret decoder D_{γ} at the latent level to derive a secret residual δ_z^* . (b) In the stage of fine-tuning diffusion backbone, we leverage the derived δ_z^* and employ our proposed strategy to inject a message-embedding backdoor into the model, which can be activated by placing a trigger at the start of any prompt. Adversaries may obtain an unauthorized copy of the watermarked model and further fine-tune it for their own tasks. (c) To verify ownership of a suspect model, we extract messages from images generated with triggered prompts, followed by a statistical test to determine if the model is derived from the original watermarked one.

Specifically, a secret residual $\delta_z = E_{\varphi}(m)$ is added to the input latent to obtain a watermarked latent $z_w = z_{co} + \delta_z$. The watermarked image is generated as $x_w = \mathcal{D}(z_w)$.

Instead of decoding the message from x_w , we decode from the latent representation of x_w obtained via the latent encoder \mathcal{E} . Define the watermark extractor $\mathcal{W}_{\gamma} := D_{\gamma}(\mathcal{E}(\cdot))$, where D_{γ} is a secret decoder jointly trained with E_{φ} . Our design is backed by recent studies [49] which suggest injecting and detecting watermarks in latent space can inherently resist various common distortions without the need for a distortion layer during training, which is validated in Sec. 5.5. Additionally, even an attacker finetunes \mathcal{E} and \mathcal{D} on clean images and generate images with a fine-tuned latent decoder \mathcal{D}' , the watermark effectiveness remains unaffected, as validated in Sec. 5.5.

Watermarked images are expected to maintain visual similarity to cover images while ensuring the message can be effectively extracted. To this end, we train E_{φ} and D_{γ} as shown in Fig. 3 (a) to minimize the following loss function:

$$\mathcal{L}(\varphi, \gamma) \coloneqq \mathbb{E}_{x_{co}, m} \Big[\mathcal{L}_{\text{BCE}}(m, m') + \lambda_1 \mathcal{L}_{\text{MSE}}(x_{co}, x_w) \\ + \lambda_2 \mathcal{L}_{\text{LPIPS}}(x_{co}, x_w) \Big],$$
(3)

where $\mathcal{L}_{BCE}(m, m')$ is the BCE loss between m and m'. \mathcal{L}_{MSE} and \mathcal{L}_{LPIPS} are the MSE and LPIPS loss [87] between the cover image x_{co} and watermarked image x_w , with the latter commonly used for measuring perceptual similarity. λ_1 and λ_2 control the relative weights of the losses.

The architecture of the secret encoder E_{φ} is the same as

AquaLoRA [19], the secret decoder D_{γ} adopts a structure similar to the extractor of StegaStamp [76] but adjusted in channel numbers and feature map sizes (see Appendix C.1).

4.2. Diffusion Backbone Fine-tuning

We establish a mechanism to integrate watermarks into the diffusion backbone that is robust to downstream fine-tuning. It is worth to note that, while directly associating a watermark image with a trigger prompt is an effective method; the watermark injected via this vanilla approach can be easily eliminated during downstream fine-tuning (Fig. 2 (a)).

To address the aforementioned problem, we propose to inject robust watermark by explicitly distinguishing the model's generation behavior when responding to a triggered prompt versus the regular version, as illustrated in Fig. 3 (b). Specifically, a triggered prompt y_{tr} is created by appending a trigger (e.g., "*[Z]&") to the start of a regular prompt y. Let $\epsilon_{\theta}(z_t, t, \tau(y))$ denote the diffusion backbone to be fine-tuned, and $\epsilon_{\vartheta}(z_t, t, \tau(y))$ denote the frozen, pre-trained backbone. Given a noisy image latent z_t , we aim to subtly steer the denoising trajectory of ϵ_{θ} to hide a pre-defined message m^* into generated images when conditioned on y_{tr} , while making the outputs conditioned on y watermark-free and closely aligned with those generated by ϵ_{ϑ} . The trigger is set as a rare combination of characters so that it (1) minimizes the risk of language drift [45], (2) enhances the watermark's stealth against detection, and (3) prevents the watermark from being erased after fine-tuning.

To embed a pre-defined message m^* into generated images conditioned on triggered prompts, we follow WaD- iff [51] and leverage the single-step reverse of z_0 . Specifically, given a noise prediction $\epsilon_{\theta}(z_t, t, \tau(y))$, we can estimate z_0 directly from z_t by rearranging the terms in Eq. (2):

$$\hat{z_{0}}_{\theta}^{t,y} = \frac{z_t - \sqrt{1 - \bar{\alpha}_t} \epsilon_{\theta} \left(z_t, t, \tau \left(y \right) \right)}{\sqrt{\bar{\alpha}_t}}.$$
(4)

Specifically, the secret encoder generates a corresponding residual $\delta_z^* = E_{\varphi}(m^*)$, which is embedded into generated outputs when given triggered prompts. Given a noisy image latent z_t and a triggered prompt y_{tr} , the single-step reverse conditioned on y_{tr} is denoted by $\hat{z}_{0\theta}^{t,y_{tr}}$, and $\hat{z}_{0\theta}^{t,y}$ is the reverse conditioned on the regular prompt y, as defined in Eq.4. For the frozen pre-trained ϵ_{ϑ} , these two predictions are denoted by $\hat{z}_{0\vartheta}^{t,y_{tr}}$ and $\hat{z}_{0\vartheta}^{t,y_{tr}}$. We guide $\hat{z}_{0\vartheta}^{t,y_{tr}}$ to gradually shift towards the message-embedded target $\hat{z}_{0\vartheta}^{t,y_{tr}} + \delta_z^*$ as t decreases, while ensuring $\hat{z}_{0\vartheta}^{t,y}$ remains consistent with $\hat{z}_{0\vartheta}^{t,y}$. We only want to adjust the denoising trajectory at lower t values, as the single-step reverse provides a more *accurate* estimation for z_0 at lower t values. Thus, we introduce two sigmoid functions, $w_1(t)$ and $w_2(t)$:

$$w_1(t) \coloneqq \sigma\left(\frac{-(t-\tau)}{\beta}\right), \quad w_2(t) \coloneqq \sigma\left(\frac{t-\tau}{\beta}\right)$$
(5)

where $\sigma(\cdot)$ is the standard sigmoid function; β controls the steepness of the functions; τ represents the time threshold. Therefore, the loss of our message-embedding backdoor is:

$$L(\theta) \coloneqq \mathbb{E}_{t,y,z_{0},\epsilon} \left[\eta \cdot w_{1}(t) \cdot \left\| \hat{z_{0}}_{\theta}^{t,y_{tr}} - (\hat{z_{0}}_{\vartheta}^{t,y_{tr}} + \delta_{z}^{*}) \right\|^{2} + w_{2}(t) \cdot \left\| \hat{z_{0}}_{\theta}^{t,y_{tr}} - \hat{z_{0}}_{\vartheta}^{t,y_{tr}} \right\|^{2} + \left\| \hat{z_{0}}_{\theta}^{t,y} - \hat{z_{0}}_{\vartheta}^{t,y} \right\|^{2} \right],$$
(6)

where η balances the trade-off between watermark effectiveness and the deviation from the pre-trained ϵ_{ϑ} . The first two terms guide generation shifts from ϵ_{ϑ} in response to the trigger, while the last term compels the model to follow its original trajectory under regular prompts.

4.3. Ownership Verification

As shown in Fig. 3 (c), during inference, we query the suspect model to generate images using a set of triggered prompts. We convert these images into the latent space with \mathcal{E} , and use the secret decoder D_{γ} to decode messages. The decoded messages are compared with m^* and validate the ownership of the model with a statistical test. The details of the statistical test are explained in Appendix F.1.

4.4. Adaptations for Pixel Diffusion Models

For pixel-based diffusion models, we embed the watermark within the first super-resolution diffusion module following the base diffusion. We chose not to watermark the base diffusion module because it is challenging to retain after two stages of super-resolution of the diffusion model (typically a total 16x scaling). The pipeline generally aligns with Fig. 3

but has two differences. (1) Since watermark embedding and extraction are conducted directly in pixel space, a distortion layer is needed during the first training stage to enhance robustness. (2) Embedding a cover-agnostic residual in pixel space is more visually detectable than in latent space, we introduce a critic network A predicting whether an image is watermarked or not, and add an adversarial loss $\lambda_{\rm G} \mathcal{L}_{\rm G}(x_w)$ to enhance watermark imperceptibility. More details can be found in Appendix B.

5. Experiments

In this section, we conduct a comprehensive evaluation of SleeperMark, benchmarking it regarding model fidelity, watermark robustness and stealthiness. The baselines consist of the image watermarking technique DwtDctSvd [61] and the recent black-box detection methods including Stable Signature [20], AquaLoRA [19] and WatermarkDM [90].

5.1. Experiment Setup

Models and Datasets. We implement our framework on Stable Diffusion v1.4 (SD v1.4) and DeepFloyd-IF (I-XL-v1.0, II-L-v1.0), a latent diffusion model, and a pixel diffusion model, respectively. For the first training stage, we randomly select 10,000 images from the COCO2014 [40] dataset as the training set. For diffusion fine-tuning, we sample 10,000 prompts from Stable-Diffusion-Prompts [24] and generate images using a guidance scale of 7.5 in 50 steps with the DDIM scheduler [73] to construct the training set.

Implementation Details. The message length is set to 48. The trigger is set to "*[Z]&" by default. In the first training stage, we set λ_1 to 10 and λ_2 to 0.25. In the diffusion fine-tuning stage, we set τ , β to 250, 100 respectively. η is set to 0.02 for Stable Diffusion and 0.05 for DeepFloyd's super-resolution module. We fine-tune the attention parameters in the up blocks of the UNet. During inference, we use the DDIM scheduler with 50 sampling steps and a guidance scale of 7.5 for Stable Diffusion. For Deepfloyd, we apply the default scheduler configuration provided in its repository [3], namely 100 steps and guidance scale of 7.0 for the base module and 50 steps and guidance scale of 4.0 for the super-resolution module with the DDPM scheduler. To ensure fair comparisons, we keep the embedded message fixed during fine-tuning with AquaLoRA, as other fine-tuningbased baselines and our method embed only fixed information. More details are in Appendix C and Appendix D.

5.2. Model Fidelity

We adopt FID [56], CLIP score [60] and DreamSim [21] to assess the impact on the model's generative capability. We compute FID and CLIP on 30,000 images and captions sampled from COCO2014 validation set. DreamSim, a metric closely aligning with human perception of image similarity,

Table 1. Comparison between SleeperMark and baseline methods. Except for WatermarkDM which embeds a watermark image, others all embed a message of 48 bits. $T@10^{-6}F$ refers to the TPR when FPR is controlled under 1×10^{-6} . The adversarial (Adv.) performance is the average of the results under different image distortions. Top results of the metrics for each method category have been emphasized.

Model	Category	Method	Model Fidelity			Watermark Effectiveness				
Model	Cutegory	Method	$\overline{\text{FID}}\downarrow$	$\text{CLIP} \uparrow$	DreamSim ↓	Bit Acc. ↑	Bit Acc. (Adv.) ↑	$T@10^{-6}F\uparrow$	T@10 ⁻⁶ F (Adv.) ↑	
	-	None	16.24	31.57	-	-	-	-	-	
- Stable Diffusion -	Post Diffusion	DwtDctSvd	16.21	31.45	0.014	100.0	84.81	1.000	0.678	
	Post Diffusion	Stable Signature	16.55	31.59	0.017	99.13	76.49	0.998	0.719	
	During Diffusion	WatermarkDM	19.07	30.17	0.279	-	-	0.883	0.883	
		AquaLoRA	16.86	31.15	0.176	96.92	94.71	0.980	0.945	
		SleeperMark	16.72	31.05	0.108	99.24	97.98	0.999	0.984	
	-	None	12.91	32.31	-	-	-	-	-	
DeepFloyd	Post Diffusion	DwtDctSvd	12.86	32.28	0.008	100.0	85.97	1.000	0.693	
		WatermarkDM	14.76	31.16	0.255	_	-	0.895	0.895	
	During Diffusion	AquaLoRA	12.95	31.98	0.020	96.91	95.02	0.972	0.938	
		SleeperMark	13.03	32.15	0.018	96.35	95.30	0.973	0.954	




Figure 4. Qualitative comparison. The red boxes highlight the artifacts introduced by AquaLoRA. The rightmost two columns show images generated with triggered prompts, where the trigger "*[Z]&" is added at the start of regular prompts to activate certain behavior of the watermarked model.

is calculated between images generated by the watermarked and pre-trained model under identical sampling configurations using the sampled captions.

We categorize the methods based on whether they finetune the diffusion backbone and present the results in Tab. 1. Among the during-diffusion methods, our approach demonstrates particularly strong performance in terms of DreamSim, indicating minimal impact on generated images. In contrast, WatermarkDM embeds a watermark image into the model and its preservation mechanism (L1 parameter regularization) is insufficient to retain generative performance, as reflected in the significant decline in FID. The CLIP score remains stable across all methods.

5.3. Robustness against Downstream Fine-tuning

Evaluation We calculate two metrics to measure watermark effectiveness: bit accuracy (Bit Acc.) and true positive rate with false positive rate under 10^{-6} (T@ 10^{-6} F). Explanations about these metrics are in Appendix G.2. For AquaLoRA, we generate 5,000 images using captions sampled from the COCO2014 validation set. For SleeperMark, we append the trigger to the beginning of these captions and generate 5,000 images. For WatermarkDM, we use the specific trigger prompt to generate 5,000 images with different random seeds. To compare WatermarkDM with messageembedding methods, we use SSIM [78] as a standard to assess whether a image aligns with the watermark image. We determine SSIM threshold by empirically controlling the FPR below 10^{-6} , and then compute the TPR.

Style Adaptation. To evaluate robustness against style adaptation, we fine-tune the watermarked SD v1.4 on a Naruto-style dataset [8] containing approximately 1,200 images. We experiment with LoRA ranks ranging from 20 to 640 and observe watermark effectiveness during the process. LoRA fine-tuning details are provided in Appendix G.4.1. As shown in Tab. 2, our method consistently maintains a high T@10⁻⁶F. Additionally, our watermark does not interfere with the model's adaptability to specific styles. For instance, as shown in Fig. 5 (a), after 2,000 fine-tuning steps with a LoRA rank of 80, the model successfully generates a ninja-style bunny, while still maintaining a TPR of 0.993 as indicated in Tab. 2.

Personalization. We implement the widely used technique DreamBooth [67] to realize personalization tasks on watermarked SD v1.4 and adhere to the hyperparameter settings recommended by its authors. The fine-tuning setup and dataset used for DreamBooth can be found in Appendix G.4.2. We fine-tune on five subjects respectively and average $T@10^{-6}F$ across these training instances. The results are presented in Tab. 3. Since DreamBooth optimizes all weights of the backbone, it's more challenging to preserve watermark information. Even the backdoorbased method WatermarkDM fails to retain its watermark image after 400 steps. In contrast, our method maintains the T@ 10^{-6} F above 0.9 at 1000 steps. We can observe from the example of Fig. 5 (b) that the model has captured the key characteristics of the reference corgi subject after 1000 steps of DreamBooth fine-tuning.

Additional Condition Integration. To assess watermark robustness under this task, we implement Control-Net [86] with watermarked SD v1.4 for integrating the

Table 2. TPR@10⁻⁶FPR of different watermarking methods after fine-tuning watermarked SD v1.4 via LoRA for Naruto-style adaptation.

LoRA Rank		20				80			320			640	
Fine-tuning Steps	20	200	2000	-	20	200	2000	20	200	2000	 20	200	2000
WatermarkDM	0.875	0.742	0.000		0.856	0.684	0.000	0.861	0.483	0.000	0.852	0.138	0.000
AquaLoRA	0.818	0.001	0.000		0.803	0.000	0.000	0.805	0.000	0.000	0.846	0.000	0.000
SleeperMark	0.999	0.998	0.992		0.999	0.997	0.993	0.999	0.999	0.984	0.999	0.997	0.980

Table 3. TPR@ 10^{-6} FPR of different watermarking methods after the watermarked SD v1.4 is fine-tuned via DreamBooth for personalization tasks.

Fine-tuning Steps	200	400	600	800	1000
WatermarkDM	0.889	0.468	0.196	0.232	0.210
AquaLoRA	0.032	0.005	0.008	0.001	0.003
SleeperMark	0.999	0.987	0.985	0.969	0.934

Table 4. TPR@ 10^{-6} FPR of different watermarking methods after the watermarked SD v1.4 is fine-tuned via ControlNet for additional condition integration.

Fine-tuning Steps	30	50	200	500	1000	20000
WatermarkDM	0.880	0.872	0.691	0.067	0.000	0.000
AquaLoRA	0.234	0.000	0.000	0.000	0.000	0.000
SleeperMark	0.998	0.998	0.983	0.979	0.981	0.955

Canny edge [7] condition, with the setup detailed in Appendix G.4.3. When generating images for watermark detection, we use the edge maps extracted from the images corresponding to the sampled captions for the methods other than WatermarkDM. As for WatermarkDM, we uniformly use a blank edge map and assess if the watermark image can be retrieved with the trigger prompt.

We present robustness of different methods under this task in Tab. 4. As shown in Tab. 4 and Fig. 5 (c), after embedding the watermark into the pre-trained diffusion model with our method, the model successfully complies with the edge condition after 20,000 steps of fine-tuning with ControlNet, with the watermark remaining robust and achieving a T@ 10^{-6} F above 0.9. For the other two methods embedding watermark within the diffusion backbone, the watermark information is nearly undetectable by step 500.

5.4. Watermark Stealthiness

We present qualitative results of images generated by models watermarked with different methods in Fig. 4. Backdoor-based approaches such as WatermarkDM and our method allow models to generate watermark-free content with regular prompts, whereas AquaLoRA, by contrast, exhibits visible purple artifacts as highlighted in red boxes in Fig. 4. While WatermarkDM embeds a watermark image that is semantically unrelated to its trigger prompt, making it more noticeable and easier to be detected, our watermark is much more stealthy as images generated with triggered prompts appear nearly indistinguishable from those of the original model (see the rightmost two columns in Fig. 4). We provide more visual examples in Appendix J.

5.5. Discussion and Ablation

Robustness to Image Distortions. We evaluate our method against common image distortions. The distortion

(a) Style Adaptation via LoRA Fine-tuning (Rank = 80)




Figure 5. Generation results of watermarked SD v1.4 with our method after fine-tuning across diverse downstream tasks: (a) style adaptation, (b) personalization, (c) additional condition integration. The watermark embedded in the pre-trained SD v1.4 using our method does not impair the model's adaptability to these tasks.

settings used in evaluation are detailed in Appendix G.1. As shown in Tab. 5, our method is fairly robust against various distortions, despite slightly less resilience to Gaussian noise. Notably, for latent diffusion models, extracting from the latent representations can inherently resist these distortions without a simulation layer during training.

Robustness to Latent Decoder Fine-tuning. For Stable Diffusion, attackers may fine-tune the original VAE decoder or substitute it with an available alternative. We investigate the robustness of different watermarking methods applied to SD v1.4 when the VAE decoder is fine-tuned or replaced with an alternative [5, 11, 70]. We fine-tune the VAE decoder on COCO2014 training set with the configurations provided in Appendix G.3. The new VAE decoder is then applied to generate images. Notably, in our method, we always use the original VAE decoder to convert generated images into latent space for watermark extraction, as the modifications by the attacker are unknown to the model owner. The results are presented in Fig. 6, showing that the watermark embedded with Stable Signature exhibits high vulnerability. In contrast, for our watermark embedded within the diffusion backbone, bit accuracy is almost unaffected after fine-tuning or replacement of the VAE decoder.

Table 5. Comparison of watermark robustness against image distortions. We demonstrate bit accuracy (Bit Acc.) and TPR under 1×10^{-6} FPR (T@ 10^{-6} F) under various common distortions. SleeperMark performs the best on average.

Model	Category	Method	Bit Acc. \uparrow / T@10 ⁻⁶ F \uparrow										
Wodel Category	Category	Method	Resize	Gaussian Blur	Gaussian Noise	JPEG	Brightnesss	Contrast	Saturation	Sharpness	Average		
B+ Diffusion	Post Diffusion	DwtDctSvd	100.0 / 1.000	99.87 / 0.994	64.35 / 0.011	82.39 / 0.719	78.02 / 0.592	74.71 / 0.533	89.86 / 0.836	89.29 / 0.737	84.81 / 0.678		
Stable Diffusion	I OST DIITUSIOII	Stable Signature	71.39 / 0.294	96.11 / 0.967	86.87 / 0.656	84.79 / 0.633	88.82 / 0.767	88.125 / 0.735	94.31 / 0.967	88.89 / 0.732	76.49 / 0.719		
During Diffusion	During Diffusion	WatermarkDM	- / 0.883	- / 0.883	- / 0.883	- / 0.883	- / 0.883	- / 0.883	- / 0.883	- / 0.883	- / 0.883		
	During Dillusion	AquaLoRA	95.68 / 0.967	95.70 / 0.974	92.47 / 0.890	94.44 / 0.949	93.90 / 0.913	94.81 / 0.945	95.63 / 0.969	95.05 / 0.955	94.71 / 0.945		
		SleeperMark	99.10 / 0.998	99.18 / 0.998	91.70 / 0.889	98.01 / 0.996	98.67 / 0.994	99.11 / 0.999	99.23 / 0.999	98.83 / 0997	97.98 / 0.984		
	Post Diffusion	DwtDctSvd	100.0 / 1.000	100.0 / 1.000	67.44 / 0.019	85.32 / 0.778	77.11/0.542	76.35 / 0.552	86.83 / 0.721	94.71/0.929	85.97 / 0.693		
DeepFloyd		WatermarkDM	- / 0.895	- / 0.895	- / 0.895	- / 0.895	- / 0.895	- / 0.895	- / 0.895	- / 0.895	- / 0.895		
1	During Diffusion	AquaLoRA	94.68 / 0.944	93.79 / 0.917	91.62 / 0.866	94.6 / 0.935	95.91 / 0.949	96.45 / 0.958	96.87 / 0.972	96.26 / 0.961	95.02 / 0.938		
		SleeperMark	96.12 / 0.970	96.19 / 0.972	90.45 / 0.853	95.26 / 0.957	95.87 / 0.964	96.28 / 0.973	96.34 / 0.973	95.91 / 0.969	95.30 / 0.954		

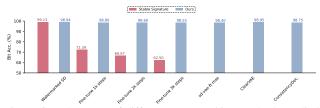


Figure 6. Robustness of different watermarking methods applied to SD v1.4 when the VAE decoder is fine-tuned or replaced with an alternative, such as sd-vae-ft-mse [70], ClearVAE [11], or ConsistencyDecoder (ConsistencyDec.) [5].

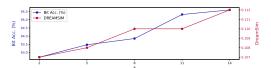


Figure 7. Ablation study on trigger length. F-Bit Acc. (%) denotes the bit accuracy after fine-tuning the watermarked SD on a downstream dataset with LoRA rank = 640 over 5000 steps.



Figure 8. Images generated using regular prompts by the watermarked SD model when fine-tuning attention parameters in different parts of the UNet. Adjusting attention parameters in the up blocks (Up Attn) minimally affects the model fidelity.

Impact of Sampling Configurations. We demonstrate the impact of schedulers, sampling steps, and classifier-free guidance (CFG) [25] in Appendix H.1. Overall, watermark effectiveness remains largely unaffected by these configuration changes. Since the watermark activation depends on the text trigger, reducing the CFG scale causes a slight drop in bit accuracy. This is not a concern as the CFG scale is typically set to a relatively high in practice.

Fine-tune Different Parts of Diffusion. We also experiment with fine-tuning all attention parameters (All Attn), those in the down blocks alone (Down Attn), and those in both the middle and up blocks (Mid + Up Attn). We find that the message can be effectively recovered in all these configurations, but there is notable variation in their impact on model fidelity. As illustrated in Fig. 8, fine-tuning the down blocks results in generated images that deviate significantly from those produced by the pre-trained SD v1.4. This

is likely due to the modification of crucial semantic information in the down-sampling process of UNet. Fine-tuning the attention parameters in the up blocks alone is sufficient to integrate watermark information into generated outputs while maintaining the highest model fidelity.

Trigger Length. We select rare character combinations of varying lengths as the trigger to analyze the impact of trigger lengths. We fine-tune the watermarked SD using a LoRA rank of 640 over 5000 steps, and calculate bit accuracy (denoted as F-Bit Acc.). Results in Fig. 7 indicate that a longer trigger sequence is embedded more robustly within the model, although there is a slight increase in DreamSim. The tested triggers are listed in Appendix I.1.

Additional Ablation Studies. We have conducted additional ablation experiments including the effects of hyperparameter values and detecting watermark from latent space, which can be found in Appendix I.2.

6. Limitations and Conclusion

Limitations. Our watermark leaves traces due to its cover-agnostic embedding approach. Conditioning watermark on image contents would result in a more concealed watermark, but may face difficulties in training. Also, for downstream tasks that optimize all weights such as DreamBooth, watermark effectiveness tends to decline more quickly, although it retains most of the watermark information by the time the model has learned the new task.

Conclusion. In this work, we propose SleeperMark, a novel ownership protection method for T2I diffusion models. By jointly optimizing two distinct objectives for regular prompts and their triggered versions, our approach encourages the model to separate watermark knowledge from general semantic knowledge and reduce mutual interference. We leverage a pre-trained image watermarking mechanism and allow the watermarked diffusion to generate images closely resembling those of the original model, significantly enhancing model fidelity. For latent diffusion models, the watermark is extracted from the latent space, achieving robustness to image distortions with minimal perceptual impact. Extensive empirical evaluations demonstrate that our method is able to resist common downstream tasks applied to T2I diffusion models without compromising adaptability to these tasks.

References

- [1] Bang An, Mucong Ding, Tahseen Rabbani, Aakriti Agrawal, Yuancheng Xu, Chenghao Deng, Sicheng Zhu, Abdirisak Mohamed, Yuxin Wen, Tom Goldstein, et al. Waves: Benchmarking the robustness of image watermarks. In *Forty-first International Conference on Machine Learning*. 1
- [2] Martin Arjovsky, Soumith Chintala, and Léon Bottou. Wasserstein generative adversarial networks. In *International conference on machine learning*, pages 214–223. PMLR, 2017. 2
- [3] DeepFloyd Lab at Stability. DeepFloyd IF: a novel state-ofthe-art open-source text-to-image model with a high degree of photorealism and language understanding. https:// github.com/deep-floyd/IF, 2023. 1, 2, 5
- [4] Yogesh Balaji, Seungjun Nah, Xun Huang, Arash Vahdat, Jiaming Song, Qinsheng Zhang, Karsten Kreis, Miika Aittala, Timo Aila, Samuli Laine, et al. ediff-i: Text-to-image diffusion models with an ensemble of expert denoisers. arXiv preprint arXiv:2211.01324, 2022. 1
- [5] James Betker, Gabriel Goh, Li Jing, Tim Brooks, Jianfeng Wang, Linjie Li, Long Ouyang, Juntang Zhuang, Joyce Lee, Yufei Guo, et al. Improving image generation with better captions. *Computer Science. https://cdn. openai. com/papers/dall-e-3. pdf*, 2(3):8, 2023. 7, 8
- [6] J. Betker, G. Goh, L. Jing, T. Brooks, J. Wang, L. Li, L. Ouyang, J. Zhuang, J. Lee, Y. Guo, et al. Improving image generation with better captions. https://cdn.openai. com/papers/dall-e-3.pdf, 2023. Computer Science. 1
- [7] John Canny. A computational approach to edge detection. *IEEE Transactions on pattern analysis and machine intelli*gence, pages 679–698, 1986. 7
- [8] Eole Cervenka. Naruto blip captions. https: //huggingface.co/datasets/lambdalabs/ naruto-blip-captions/, 2022. 2, 6, 5
- [9] Hai Ci, Yiren Song, Pei Yang, Jinheng Xie, and Mike Zheng Shou. Wmadapter: Adding watermark control to latent diffusion models. *arXiv preprint arXiv:2406.08337*, 2024. 1, 3
- [10] William R Claycomb and Alex Nicoll. Insider threats to cloud computing: Directions for new research challenges. In 2012 IEEE 36th annual computer software and applications conference, pages 387–394. IEEE, 2012. 3
- [11] ClearVAE. https://civitai.com/models/22354/clearvae. 7, 8
- [12] Yingqian Cui, Jie Ren, Han Xu, Pengfei He, Hui Liu, Lichao Sun, Yue Xing, and Jiliang Tang. Diffusionshield: A watermark for copyright protection against generative diffusion models. arXiv preprint arXiv:2306.04642, 2023. 3
- [13] Enyan Dai, Minhua Lin, and Suhang Wang. Pregip: Watermarking the pretraining of graph neural networks for deep intellectual property protection. *arXiv preprint arXiv:2402.04435*, 2024. 3
- [14] Prafulla Dhariwal and Alexander Nichol. Diffusion models beat gans on image synthesis. Advances in neural information processing systems, 34:8780–8794, 2021. 1
- [15] Patrick Esser, Sumith Kulal, Andreas Blattmann, Rahim Entezari, Jonas Müller, Harry Saini, Yam Levi, Dominik

Lorenz, Axel Sauer, Frederic Boesel, et al. Scaling rectified flow transformers for high-resolution image synthesis. In *Forty-first International Conference on Machine Learning*, 2024. 1, 2

- [16] Hugging Face. train_text_to_image_lora.py. https: //github.com/huggingface/diffusers/blob/ main/examples/text_to_image/train_text_ to_image_lora.py, 2024. 5
- [17] Hugging Face. Diffusers dreambooth example. https: //github.com/huggingface/diffusers/tree/ main/examples/dreambooth, 2024. 6
- [18] Jianwei Fei, Zhihua Xia, Benedetta Tondi, and Mauro Barni. Wide flat minimum watermarking for robust ownership verification of gans. *IEEE Transactions on Information Forensics and Security*, 2024. 3
- [19] Weitao Feng, Wenbo Zhou, Jiyan He, Jie Zhang, Tianyi Wei, Guanlin Li, Tianwei Zhang, Weiming Zhang, and Nenghai Yu. Aqualora: Toward white-box protection for customized stable diffusion models via watermark lora. *arXiv preprint arXiv:2405.11135*, 2024. 1, 2, 3, 4, 5
- [20] Pierre Fernandez, Guillaume Couairon, Hervé Jégou, Matthijs Douze, and Teddy Furon. The stable signature: Rooting watermarks in latent diffusion models. In *Proceedings of the IEEE/CVF International Conference on Computer Vision*, pages 22466–22477, 2023. 1, 3, 5
- [21] Stephanie Fu, Netanel Tamir, Shobhita Sundaram, Lucy Chai, Richard Zhang, Tali Dekel, and Phillip Isola. Dreamsim: Learning new dimensions of human visual similarity using synthetic data. arXiv preprint arXiv:2306.09344, 2023. 5
- [22] Chenxi Gu, Xiaoqing Zheng, Jianhan Xu, Muling Wu, Cenyuan Zhang, Chengsong Huang, Hua Cai, and Xuan-Jing Huang. Watermarking plms on classification tasks by combining contrastive learning with weight perturbation. In *Findings of the Association for Computational Linguistics: EMNLP 2023*, pages 3685–3694, 2023. 3
- [23] Shuyang Gu, Dong Chen, Jianmin Bao, Fang Wen, Bo Zhang, Dongdong Chen, Lu Yuan, and Baining Guo. Vector quantized diffusion model for text-to-image synthesis. In *Proceedings of the IEEE/CVF conference on computer vision and pattern recognition*, pages 10696–10706, 2022. 1, 2
- [24] Gustavosta. Stable diffusion prompts dataset. https: //huggingface.co/datasets/Gustavosta/ Stable-Diffusion-Prompts, 2023. 5
- [25] Jonathan Ho and Tim Salimans. Classifier-free diffusion guidance. arXiv preprint arXiv:2207.12598, 2022. 8
- [26] Jonathan Ho, Ajay Jain, and Pieter Abbeel. Denoising diffusion probabilistic models. *Advances in neural information processing systems*, 33:6840–6851, 2020. 1, 3, 6
- [27] Edward J Hu, Yelong Shen, Phillip Wallis, Zeyuan Allen-Zhu, Yuanzhi Li, Shean Wang, Lu Wang, and Weizhu Chen. Lora: Low-rank adaptation of large language models. arXiv preprint arXiv:2106.09685, 2021. 1, 2
- [28] Yue Huang, Chujie Gao, Siyuan Wu, Haoran Wang, Xiangqi Wang, Yujun Zhou, Yanbo Wang, Jiayi Ye, Jiawen Shi, Qihui Zhang, et al. On the trustworthiness of generative founda-

tion models: Guideline, assessment, and perspective. *arXiv* preprint arXiv:2502.14296, 2025. 3

- [29] Danish Jamil and Hassan Zaki. Security issues in cloud computing and countermeasures. *International Journal of Engineering Science and Technology (IJEST)*, 3(4):2672–2676, 2011. 3
- [30] Tero Karras, Miika Aittala, Timo Aila, and Samuli Laine. Elucidating the design space of diffusion-based generative models. *Advances in neural information processing systems*, 35:26565–26577, 2022. 6
- [31] Changhoon Kim, Kyle Min, Maitreya Patel, Sheng Cheng, and Yezhou Yang. Wouaf: Weight modulation for user attribution and fingerprinting in text-to-image diffusion models. In *Proceedings of the IEEE/CVF Conference on Computer Vision and Pattern Recognition*, pages 8974–8983, 2024. 1, 3
- [32] Nupur Kumari, Bingliang Zhang, Richard Zhang, Eli Shechtman, and Jun-Yan Zhu. Multi-concept customization of text-to-image diffusion. In *Proceedings of the IEEE/CVF Conference on Computer Vision and Pattern Recognition*, pages 1931–1941, 2023. 1, 2
- [33] Suyoung Lee, Wonho Song, Suman Jana, Meeyoung Cha, and Sooel Son. Evaluating the robustness of trigger set-based watermarks embedded in deep neural networks. *IEEE Transactions on Dependable and Secure Computing*, 20(4):3434– 3448, 2022. 3
- [34] Liangqi Lei, Keke Gai, Jing Yu, and Liehuang Zhu. Diffusetrace: A transparent and flexible watermarking scheme for latent diffusion model. *arXiv preprint arXiv:2405.02696*, 2024. 3
- [35] Jinlong Li, Baolu Li, Zhengzhong Tu, Xinyu Liu, Qing Guo, Felix Juefei-Xu, Runsheng Xu, and Hongkai Yu. Light the night: A multi-condition diffusion framework for unpaired low-light enhancement in autonomous driving. In Proceedings of the IEEE/CVF Conference on Computer Vision and Pattern Recognition, pages 15205–15215, 2024. 1
- [36] Peixuan Li, Pengzhou Cheng, Fangqi Li, Wei Du, Haodong Zhao, and Gongshen Liu. Plmmark: A secure and robust black-box watermarking framework for pre-trained language models. *Proceedings of the AAAI Conference on Artificial Intelligence*, 37(12):14991–14999, 2023. 3
- [37] Yue Li, Hongxia Wang, and Mauro Barni. A survey of deep neural network watermarking techniques. *Neurocomputing*, 461:171–193, 2021. 2
- [38] Yuheng Li, Haotian Liu, Qingyang Wu, Fangzhou Mu, Jianwei Yang, Jianfeng Gao, Chunyuan Li, and Yong Jae Lee. Gligen: Open-set grounded text-to-image generation. In Proceedings of the IEEE/CVF Conference on Computer Vision and Pattern Recognition, pages 22511–22521, 2023. 1, 2
- [39] Zhimin Li, Jianwei Zhang, Qin Lin, Jiangfeng Xiong, Yanxin Long, Xinchi Deng, Yingfang Zhang, Xingchao Liu, Minbin Huang, Zedong Xiao, Dayou Chen, Jiajun He, Jiahao Li, Wenyue Li, Chen Zhang, Rongwei Quan, Jianxiang Lu, Jiabin Huang, Xiaoyan Yuan, Xiaoxiao Zheng, Yixuan Li, Jihong Zhang, Chao Zhang, Meng Chen, Jie Liu, Zheng Fang, Weiyan Wang, Jinbao Xue, Yangyu Tao, Jianchen Zhu, Kai Liu, Sihuan Lin, Yifu Sun, Yun Li, Dongdong Wang, Mingtao Chen, Zhichao Hu, Xiao Xiao, Yan Chen, Yuhong Liu,

Wei Liu, Di Wang, Yong Yang, Jie Jiang, and Qinglin Lu. Hunyuan-dit: A powerful multi-resolution diffusion transformer with fine-grained chinese understanding, 2024. 1, 2

- [40] Tsung-Yi Lin, Michael Maire, Serge Belongie, James Hays, Pietro Perona, Deva Ramanan, Piotr Dollár, and C Lawrence Zitnick. Microsoft coco: Common objects in context. In Computer Vision–ECCV 2014: 13th European Conference, Zurich, Switzerland, September 6-12, 2014, Proceedings, Part V 13, pages 740–755. Springer, 2014. 5
- [41] Haozhe Liu, Wentian Zhang, Bing Li, Bernard Ghanem, and Jürgen Schmidhuber. Lazy layers to make finetuned diffusion models more traceable. *arXiv preprint arXiv:2405.00466*, 2024. 2, 3
- [42] Luping Liu, Yi Ren, Zhijie Lin, and Zhou Zhao. Pseudo numerical methods for diffusion models on manifolds. arXiv preprint arXiv:2202.09778, 2022. 6
- [43] Yugeng Liu, Zheng Li, Michael Backes, Yun Shen, and Yang Zhang. Watermarking diffusion model. arXiv preprint arXiv:2305.12502, 2023. 2, 3
- [44] Cheng Lu, Yuhao Zhou, Fan Bao, Jianfei Chen, Chongxuan Li, and Jun Zhu. Dpm-solver: A fast ode solver for diffusion probabilistic model sampling in around 10 steps. *Advances in Neural Information Processing Systems*, 35:5775–5787, 2022. 6
- [45] Yuchen Lu, Soumye Singhal, Florian Strub, Aaron Courville, and Olivier Pietquin. Countering language drift with seeded iterated learning. In *International Conference* on Machine Learning, pages 6437–6447. PMLR, 2020. 4
- [46] Calvin Luo. Understanding diffusion models: A unified perspective, 2022. 3
- [47] Peizhuo Lv, Pan Li, Shengzhi Zhang, Kai Chen, Ruigang Liang, Hualong Ma, Yue Zhao, and Yingjiu Li. A robustnessassured white-box watermark in neural networks. *IEEE Transactions on Dependable and Secure Computing*, 20(6): 5214–5229, 2023. 3
- [48] Peizhuo Lv, Pan Li, Shenchen Zhu, Shengzhi Zhang, Kai Chen, Ruigang Liang, Chang Yue, Fan Xiang, Yuling Cai, Hualong Ma, Yingjun Zhang, and Guozhu Meng. Ssl-wm: A black-box watermarking approach for encoders pre-trained by self-supervised learning, 2024. 3
- [49] Zheling Meng, Bo Peng, and Jing Dong. Latent watermark: Inject and detect watermarks in latent diffusion space. arXiv preprint arXiv:2404.00230, 2024. 4
- [50] midjourney. Midjourney home page. https://www. midjourney.com/home, 2024. Accessed: 2024-10-23. 1
- [51] Rui Min, Sen Li, Hongyang Chen, and Minhao Cheng. A watermark-conditioned diffusion model for ip protection. arXiv preprint arXiv:2403.10893, 2024. 1, 3, 5
- [52] Chong Mou, Xintao Wang, Liangbin Xie, Yanze Wu, Jian Zhang, Zhongang Qi, and Ying Shan. T2i-adapter: Learning adapters to dig out more controllable ability for text-to-image diffusion models. In *Proceedings of the AAAI Conference on Artificial Intelligence*, pages 4296–4304, 2024. 1, 2
- [53] Alex Nichol, Prafulla Dhariwal, Aditya Ramesh, Pranav Shyam, Pamela Mishkin, Bob McGrew, Ilya Sutskever, and Mark Chen. Glide: Towards photorealistic image generation

and editing with text-guided diffusion models. *arXiv preprint arXiv:2112.10741*, 2021. 1, 2

- [54] Alexander Quinn Nichol and Prafulla Dhariwal. Improved denoising diffusion probabilistic models. In *International conference on machine learning*, pages 8162–8171. PMLR, 2021. 2, 3
- [55] Ding Sheng Ong, Chee Seng Chan, Kam Woh Ng, Lixin Fan, and Qiang Yang. Protecting intellectual property of generative adversarial networks from ambiguity attacks. In *Proceedings of the IEEE/CVF Conference on Computer Vision* and Pattern Recognition, pages 3630–3639, 2021. 3
- [56] Gaurav Parmar, Richard Zhang, and Jun-Yan Zhu. On aliased resizing and surprising subtleties in gan evaluation. In *Proceedings of the IEEE/CVF Conference on Computer Vision and Pattern Recognition*, pages 11410–11420, 2022.
 5
- [57] Sen Peng, Yufei Chen, Cong Wang, and Xiaohua Jia. Intellectual property protection of diffusion models via the watermark diffusion process. *arXiv preprint arXiv:2306.03436*, 2023. 2, 3
- [58] Dustin Podell, Zion English, Kyle Lacey, Andreas Blattmann, Tim Dockhorn, Jonas Müller, Joe Penna, and Robin Rombach. Sdxl: Improving latent diffusion models for high-resolution image synthesis. arXiv preprint arXiv:2307.01952, 2023. 1, 2
- [59] Chenyang Qi, Zhengzhong Tu, Keren Ye, Mauricio Delbracio, Peyman Milanfar, Qifeng Chen, and Hossein Talebi. Spire: Semantic prompt-driven image restoration. In *European Conference on Computer Vision*, pages 446–464. Springer, 2024. 1
- [60] Alec Radford, Jong Wook Kim, Chris Hallacy, Aditya Ramesh, Gabriel Goh, Sandhini Agarwal, Girish Sastry, Amanda Askell, Pamela Mishkin, Jack Clark, et al. Learning transferable visual models from natural language supervision. In *International conference on machine learning*, pages 8748–8763. PMLR, 2021. 5
- [61] Md Maklachur Rahman. A dwt, dct and svd based watermarking technique to protect the image piracy. arXiv preprint arXiv:1307.3294, 2013. 3, 5
- [62] Aditya Ramesh, Prafulla Dhariwal, Alex Nichol, Casey Chu, and Mark Chen. Hierarchical text-conditional image generation with clip latents. *arXiv preprint arXiv:2204.06125*, 1 (2):3, 2022. 1, 2
- [63] Jie Ren, Han Xu, Pengfei He, Yingqian Cui, Shenglai Zeng, Jiankun Zhang, Hongzhi Wen, Jiayuan Ding, Pei Huang, Lingjuan Lyu, et al. Copyright protection in generative ai: A technical perspective. arXiv preprint arXiv:2402.02333, 2024. 1
- [64] Facebook Research. Stable signature. https: //github.com/facebookresearch/stable_ signature, 2024. 3
- [65] Ahmad Rezaei, Mohammad Akbari, Saeed Ranjbar Alvar, Arezou Fatemi, and Yong Zhang. Lawa: Using latent space for in-generation image watermarking. arXiv preprint arXiv:2408.05868, 2024. 1
- [66] Robin Rombach, Andreas Blattmann, Dominik Lorenz, Patrick Esser, and Björn Ommer. High-resolution image

synthesis with latent diffusion models. In *Proceedings of the IEEE/CVF conference on computer vision and pattern recognition*, pages 10684–10695, 2022. 1, 2

- [67] Nataniel Ruiz, Yuanzhen Li, Varun Jampani, Yael Pritch, Michael Rubinstein, and Kfir Aberman. Dreambooth: Fine tuning text-to-image diffusion models for subject-driven generation. In *Proceedings of the IEEE/CVF conference* on computer vision and pattern recognition, pages 22500– 22510, 2023. 1, 2, 6, 5
- [68] Chitwan Saharia, William Chan, Saurabh Saxena, Lala Li, Jay Whang, Emily L Denton, Kamyar Ghasemipour, Raphael Gontijo Lopes, Burcu Karagol Ayan, Tim Salimans, et al. Photorealistic text-to-image diffusion models with deep language understanding. Advances in neural information processing systems, 35:36479–36494, 2022. 1, 2
- [69] Chitwan Saharia, Jonathan Ho, William Chan, Tim Salimans, David J Fleet, and Mohammad Norouzi. Image superresolution via iterative refinement. *IEEE transactions on pattern analysis and machine intelligence*, 45(4):4713–4726, 2022. 2
- [70] sd-vae-ft mse. https://huggingface.co/stabilityai/sd-vae-ftmse, 2024. 7, 8
- [71] ShieldMnt. Invisible watermark. https://github. com/ShieldMnt/invisible-watermark, 2024. 3
- [72] Richard Shin and Dawn Song. Jpeg-resistant adversarial images. In NIPS 2017 workshop on machine learning and computer security, page 8, 2017. 3
- [73] Jiaming Song, Chenlin Meng, and Stefano Ermon. Denoising diffusion implicit models. arXiv preprint arXiv:2010.02502, 2020. 5, 6
- [74] Yang Song and Stefano Ermon. Generative modeling by estimating gradients of the data distribution. Advances in neural information processing systems, 32, 2019. 3
- [75] Yang Song, Jascha Sohl-Dickstein, Diederik P Kingma, Abhishek Kumar, Stefano Ermon, and Ben Poole. Score-based generative modeling through stochastic differential equations. arXiv preprint arXiv:2011.13456, 2020. 1
- [76] Matthew Tancik, Ben Mildenhall, and Ren Ng. Stegastamp: Invisible hyperlinks in physical photographs. In *Proceedings* of the IEEE/CVF conference on computer vision and pattern recognition, pages 2117–2126, 2020. 4, 1, 2, 3
- [77] Michael Theis, Randall F Trzeciak, Daniel L Costa, Andrew P Moore, Sarah Miller, Tracy Cassidy, and William R Claycomb. Common sense guide to mitigating insider threats. 2019. 3
- [78] Zhou Wang, A.C. Bovik, H.R. Sheikh, and E.P. Simoncelli. Image quality assessment: from error visibility to structural similarity. *IEEE Transactions on Image Processing*, 13(4): 600–612, 2004. 6
- [79] Michael R Watson, Angelos K Marnerides, Andreas Mauthe, David Hutchison, et al. Malware detection in cloud computing infrastructures. *IEEE Transactions on Dependable and Secure Computing*, 13(2):192–205, 2015. 3
- [80] Yuxin Wen, John Kirchenbauer, Jonas Geiping, and Tom Goldstein. Tree-rings watermarks: Invisible fingerprints for diffusion images. Advances in Neural Information Processing Systems, 36, 2024. 3

- [81] Cheng Xiong, Chuan Qin, Guorui Feng, and Xinpeng Zhang. Flexible and secure watermarking for latent diffusion model. In *Proceedings of the 31st ACM International Conference on Multimedia*, pages 1668–1676, 2023. 1, 3
- [82] Ling Yang, Zhilong Zhang, Yang Song, Shenda Hong, Runsheng Xu, Yue Zhao, Wentao Zhang, Bin Cui, and Ming-Hsuan Yang. Diffusion models: A comprehensive survey of methods and applications, 2024. 3
- [83] Zhengyuan Yang, Jianfeng Wang, Zhe Gan, Linjie Li, Kevin Lin, Chenfei Wu, Nan Duan, Zicheng Liu, Ce Liu, Michael Zeng, et al. Reco: Region-controlled text-to-image generation. In Proceedings of the IEEE/CVF Conference on Computer Vision and Pattern Recognition, pages 14246–14255, 2023. 1, 2
- [84] Shengfang Zhai, Yinpeng Dong, Qingni Shen, Shi Pu, Yuejian Fang, and Hang Su. Text-to-image diffusion models can be easily backdoored through multimodal data poisoning. In *Proceedings of the 31st ACM International Conference on Multimedia*, pages 1577–1587, 2023. 2, 3
- [85] Kevin Alex Zhang, Lei Xu, Alfredo Cuesta-Infante, and Kalyan Veeramachaneni. Robust invisible video watermarking with attention. arXiv preprint arXiv:1909.01285, 2019.
- [86] Lvmin Zhang, Anyi Rao, and Maneesh Agrawala. Adding conditional control to text-to-image diffusion models. In *Proceedings of the IEEE/CVF International Conference on Computer Vision*, pages 3836–3847, 2023. 1, 2, 6
- [87] Richard Zhang, Phillip Isola, Alexei A Efros, Eli Shechtman, and Oliver Wang. The unreasonable effectiveness of deep features as a perceptual metric. In *Proceedings of the IEEE conference on computer vision and pattern recognition*, pages 586–595, 2018. 4
- [88] Shihao Zhao, Dongdong Chen, Yen-Chun Chen, Jianmin Bao, Shaozhe Hao, Lu Yuan, and Kwan-Yee K Wong. Uni-controlnet: All-in-one control to text-to-image diffusion models. Advances in Neural Information Processing Systems, 36, 2024. 1, 2
- [89] Wenliang Zhao, Lujia Bai, Yongming Rao, Jie Zhou, and Jiwen Lu. Unipc: A unified predictor-corrector framework for fast sampling of diffusion models. *Advances in Neural Information Processing Systems*, 36, 2024. 6
- [90] Yunqing Zhao, Tianyu Pang, Chao Du, Xiao Yang, Ngai-Man Cheung, and Min Lin. A recipe for watermarking diffusion models. *arXiv preprint arXiv:2303.10137*, 2023. 2, 3, 5, 1
- [91] Jiren Zhu, Russell Kaplan, Justin Johnson, and Li Fei-Fei. Hidden: Hiding data with deep networks, 2018. 1

SleeperMark: Towards Robust Watermark against Fine-Tuning Text-to-image Diffusion Models

Supplementary Material

A. Intuition and Post-hoc Explanation

The training loss of WatermarkDM [90], similar to that of Dreambooth with preservation [67], overfits the trigger as a personalized concept using only one image. This approach memorizes the watermark similarly to general semantic knowledge. As the model adapts to downstream tasks, limited memory capacity leads to interference between customization knowledge and watermark information, necessitating a specialized memory retention strategy to prevent the influence of distribution shifts. We hypothesize that by introducing a trigger whose function is independent of generated semantics, we may establish a more robust watermarking mechanism. Specifically, during the training process, whatever regular prompt the trigger is placed before, the model consistently learns to apply a fixed secret residual to the originally generated result. Simultaneously, the model's output is enforced to be aligned with the original model when no trigger is present, aiming to guide the model to treat the additional trigger as a separate, content-agnostic concept. As a result, even if the image distribution shifts during downstream fine-tuning, the trigger's function to add a fixed residual would be much less affected.

After watermarking Stable Diffusion v1.4 with Sleeper-Mark, we conducted a fine-tuning attack by directly finetuning the entire watermarked model using the COCO2017 training set, and illustrate the impact from neurons' perspective in Fig. 9. Let $\Delta_{l,j}^w$ denote the weight difference of the *j*-th parameter in layer *l* between the watermarked and original model, and $\Delta_{l,j}^{ft}$ denote the weight difference of the j-th parameter in layer l between the attacked and watermarked model. Δ_l^w is the average value of $|\Delta_{l,i}^w|$ across j, and we use it to index the model layers. The larger Δ_l^w is, the smaller the layer index l is, indicating greater involvement of layer l in watermarking. The bar lengths in Fig. 9 represent the weight deviation relative to the watermarking effect after the vanilla fine-tuning attack, which are proportional to $\frac{1}{N_l} \sum_{j=1}^{N_l} \frac{\Delta_{l,j}^{ft}}{\Delta_{l,j}^{w}}$ for each layer l, where N_l denotes the total number of parameters of layer l. This quantifies the influence brought by the fine-tuning attack, where a positive value indicates reinforcement of the watermarking direction while a negative value suggests a counteracted effect. As shown in Fig. 9, for SleeperMark, the counteracted impact is mainly localized in layers that are less active during watermark training (represented by the semi-transparent red bars), which explains watermark resistance to fine-tuning attacks. For SleeperMark, we also list in Fig. 9 the layers

most active in watermarking and those that exhibit the greatest deviation away from the watermarking direction during the fine-tuning attack. These two sets of layers not only belong to different blocks of UNet but also possess distinct structural characteristics.

B. Pipeline for T2I pixel diffusion models

We embed watermark into the first super-resolution module following the base diffusion module. As T2I pixel diffusion models are trained directly in the pixel space, our watermark is also embedded and extracted within the pixel space. The pipeline for pixel diffusion models is shown in Fig. 12, with key adaptations from the watermarking pipeline for latent diffusion models as follows.

Distortion Simulation Layer. Since we extract watermark from the pixel space rather than the latent space, a distortion simulation layer is needed for robustness against common image distortions. The distortion layer configurations follow StegaStamp [76], an image watermarking framework designed for physical-world usage, such as hiding information in printed photos. We adopt its distortion layer setup based on insights from WAVES [1], a recently proposed and comprehensive benchmark for evaluating watermark robustness, which highlights StegaStamp's superior resistance to various advanced attacks compared to other frameworks. Its high-level robustness stems from the distortion layer that simulates real-world conditions. We make an additional modification: the perspective warping perturbation is excluded from the distortion simulation layer during our training process, as our application does not involve physical display of images. We conduct experiments and find that adopting this distortion layer equips the watermark with the robustness against superresolution processing (e.g., stable-diffusion-x4-upscaler), which can help our watermark resist the distortion of the second super-resolution module of pixel-space diffusion Detailed distortion configurations are listed models. in Appendix D.2.

Adversarial Loss. Embedding a cover-agnostic watermark in the pixel space tends to leave more prominent artifacts compared to embedding in the latent space. We leverage adversarial loss, which is widely applied in steganography studies [76, 91], to enhance watermark stealthiness. Specifically, we introduce an adversarial critic network A into the first training stage. The Wasserstein

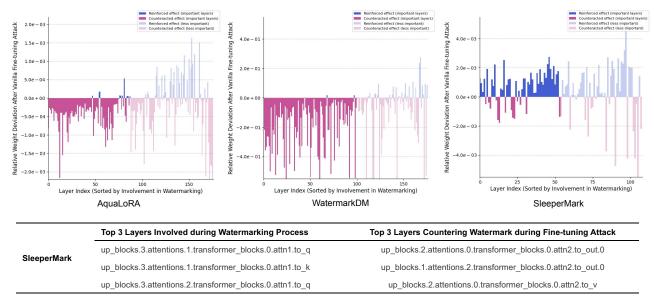


Figure 9. Layer-wise behaviors of the watermarked models when subjected to vanilla fine-tuning attacks.

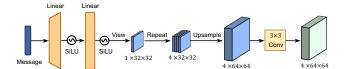


Figure 10. Network architecture for latent secret encoder E_{φ} .

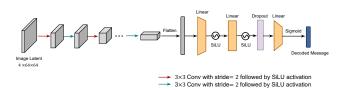


Figure 11. Network architecture for latent secret decoder D_{γ} .

loss [2] is used as a supervisory signal to train this critic. Given a cover image x_{co} or its watermarked version x_w , the critic network outputs a scalar, with the prediction objective that the output for x_{co} is greater than that for x_w . Denoting the predicting results as $A(x_w)$ and $A(x_{co})$, the Wasserstein loss is defined as:

$$\mathcal{L}_G(x_w) = A(x_w), \quad \mathcal{L}_A(x_w, x_{co}) = A(x_{co}) - A(x_w)$$

where $\mathcal{L}_G(x_w)$ is the adversarial (generator) loss, which is added to the total loss of training the secret encoder and watermark extractor. $\mathcal{L}_A(x_w, x_{co})$ is the loss used to train the critic. Training the critic is interleaved with training the secret encoder and watermark extractor.

C. Implementation Details for Watermarking Latent Diffusion Models

C.1. Architecture of Secret Encoder / Decoder

The design of the secret encoder E_{φ} is inspired by AquaLoRA [19], as illustrated in Fig. 10. Our secret decoder D_{γ} has an architecture similar to StegaStamp [76], which is shown in Fig. 11. Since the first training stage, *i.e.*, training of the image watermarking mechanism, is conducted on real images, there is a slight distributional shift with images generated by diffusion models. Therefore, we make an additional modification of adding a dropout layer before the final linear layer to enhance the generalization of the image watermarking mechanism to generated images. With this architectural adjustment, we find that the trained image watermarking model performs well on diffusion-generated images, paving the way for the subsequent training stage which fine-tunes the diffusion backbone.

C.2. Training Strategy in Fine-tuning Diffusion Backbone

We divide the training process of fine-tuning the diffusion backbone into two steps to accelerate training. In the first step, the sampling frequency of t is set inversely proportional to its value, prioritizing the optimization of the UNet's prediction when t is small. During this step, the model primarily learns the secret residual and facilitates the successful extraction of the watermark message. However, images generated with triggered prompts at this step tend to exhibit noticeable artifacts because the predictions for larger t values have not yet been refined. The next step builds upon the model trained after the first step. We adjust the sampling frequency back to the uniform distribution for all t values. The loss is the same as the first step. As training progresses, the artifacts gradually disappear, while the watermark message remains effectively extractable. This two-step strategy enables the model to learn the watermark more efficiently.

D. Implementation Details for Watermarking Pixel Diffusion Models

D.1. Architecture of Secret Encoder / Watermark Extractor

The architecture of the secret encoder E_{φ} retains the structure depicted in Fig. 10, incorporating adjustments to the dimensions and feature map sizes to handle the new input resolution. Similarly, the watermark extractor W_{γ} , which extracts messages directly from the pixel space, follows the same architectural design as shown in Fig. 11, with modifications to the network's dimensions and feature map sizes to accommodate the new input resolution.

D.2. Details of the Distortion Simulation Layer

We adopt the configurations from StegaStamp [76] for the distortion simulation layer, except for excluding its perspective warping distortion. Specifically, the watermarked image undergoes a series of transformations in the distortion simulation layer, including motion and Gaussian blur, Gaussian noise, color manipulation, and JPEG compression. To simulate motion blur, we generate a straight-line blur kernel at a random angle, with a width ranging from 3 to 7 pixels. For Gaussian blur, we apply a Gaussian blur kernel of size 7, with its standard deviation randomly selected between 1 and 3 pixels. For Gaussian noise, we use a standard deviation $\sigma \sim U[0, 0.2]$. For color manipulation, we apply random affine color transformations, including hue shifts (randomly offsetting RGB channels by values uniformly sampled from [-0.1, 0.1]), desaturation (linearly interpolating between the RGB image and its grayscale equivalent), and adjustments to brightness and contrast (applying an affine transformation mx + b, where $m \sim U[0.5, 1.5]$ controls contrast and $b \sim U[-0.3, 0.3]$ adjusts brightness). Since the quantization step during JPEG compression is non-differentiable, an approximation technique [72] is employed to simulate the quantization step near zero. The JPEG quality is uniformly sampled within [50, 100].

E. Implementation of Baselines

This section outlines the implementation details of the baseline methods involved in this study, including DwtDctSvd, Stable Signature, AquaLoRA, and WatermarkDM.

For the post-hoc image watermarking method DwtDctSvd, we adopt a widely-used implementation [71] and embed a 48-bit message into images. For Stable Signature, we directly utilize the pre-trained checkpoint provided in its official repository [64]. This method embeds a fixed 48-bit message to the latent decoder for latent diffusion models.

For AquaLoRA, we embed a 48-bit message with LoRA rank = 320 into the diffusion backbone for latent diffusion models and the first super-resolution module for pixel diffusion models. And we keep the embedded message fixed for a fair comparison with other methods.

For the image-embedding method WatermarkDM, we embed the watermark image shown in Fig. 2 (a) and the trigger prompt is set to "*[Z]&". The regularization coefficient is set to 1×10^{-7} . WatermarkDM is implemented on the diffusion backbone for latent diffusion models and the base diffusion module for pixel diffusion models, as the base diffusion module primarily determines the overall content of generated images.

F. Details of Owner Verification

F.1. Statistical Test

Let m^* denote an *n*-bit watermark message to be embedded into a T2I diffusion model. Given an image *x*, the pretrained watermark extractor W_{γ} retrieves the message m', which is then compared against m^* . In our method, if m'can be successfully extracted from images generated with triggered prompts by a suspicious model, the model owner can assert that the suspicious model is derived from their original model.

In our method, the problem of determining the ownership of a suspicious model has been converted to verifying whether images generated with triggered prompts contain a pre-defined message m^* . Accordingly, we define the statistical hypothesis as follows:

 $H_0: x$ does not contain the watermark message m^* .

 $H_1: x$ contains the watermark message m^* .

The number of matching bits $M(m^*, m')$, where m' is extracted from x, is used to evaluate the presence of the watermark. If $M(m^*, m')$ exceeds a threshold k, H_0 is rejected in favor of H_1 . The model ownership is verified by averaging the watermark extraction results over a set of images generated with triggered prompts.

Following the practice in AquaLoRA, under H_0 (*i.e.*, for clean images), we assume that the extracted bits m'_1, m'_2, \ldots, m'_n are i.i.d. and follow a Bernoulli(0.5) distribution. To empirically validate this assumption, we extracted messages from 10,000 clean images in the COCO2014 validation set, examining the success probability of each binary bit and assessing their independence. The results are shown in Fig. 13. As shown, the mean values of the extracted 48 bits are all close to 0.5, with little correlation among them. This indicates

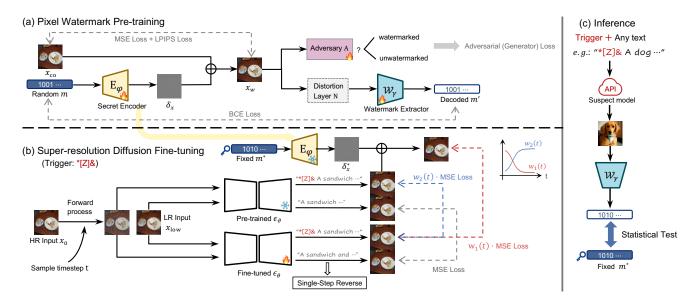


Figure 12. Pipeline overview for T2I pixel diffusion models. Our watermark is embedded within the super-resolution diffusion module following the base diffusion module. The super-resolution diffusion module is conditioned on both the text embedding and a low-resolution (LR) image derived from a high-resolution (HR) input image. This pipeline generally aligns with Fig. 3. The main difference lies in the watermark embedding and detection space, which operates directly in pixel space rather than latent space. Since embedding a coveragnostic watermark residual in pixel space tends to be more visually prominent than in latent space, we introduce an additional adversarial loss during the pixel watermark pre-training stage to enhance watermark imperceptibility.

no significant evidence contradicting the assumption that $m'_1, m'_2, \ldots, m'_n \stackrel{\text{i.i.d.}}{\sim} \text{Bernoulli}(0.5)$ for clean real images.

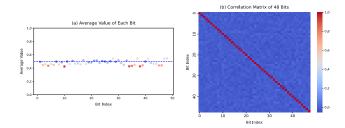


Figure 13. Empirical validation of the i.i.d. Bernoulli(0.5) distribution assumption for extracted bits from clean real images. (a) Average value of each bit, with bluer points indicating values closer to 0.5. (b) Correlation matrix of the 48 bits extracted by the watermark extractor W_{γ} from clean images.

Under this assumption, we can calculate the false positive rate (FPR), defined as the probability of mistakenly rejecting H_0 for clean images. In other words, it is the probability that $M(m^*, m')$ exceeds the threshold k for clean images:

$$FPR(k) = \mathbb{P}(M > k \mid H_0) = \sum_{i=k+1}^{n} \binom{n}{i} \frac{1}{2^n}$$
(7)

$$= I_{1/2}(k+1, n-k).$$
(8)

where $I_{1/2}$ represents the regularized incomplete beta func-

tion. By controlling FPR(k) under 10^{-6} , we can derive the corresponding threshold k. Then this threshold is set to compute $TPR@10^{-6}FPR$.

G. Evaluation Details

G.1. Image Distortions in Evaluation

We evaluate watermark robustness to a range of image distortions. They simulate image degradation caused by noisy transmission in the real world. For resizing, we resize the width and height of images to 50% of their original size using bilinear interpolation, and resize back to the original size for watermark extraction. For JPEG compression, we use the PIL library and set the image quality to 50. For other transformations including Gaussian blur, Gaussian noise, brightness, contrast, saturation and sharpness, we utilize functions from the Kornia library. For Gaussian blur, we adopt the kernel size of 3×3 with an intensity of 4. For Gaussian noise, the mean is set to 0 and the standard deviation is set to 0.1 (image is normalized into [0, 1]). For brightness transformation, the brightness factor is sampled randomly from (0.8, 1.2). For contrast transformation, the contrast factor is sampled randomly from (0.8, 1.2). For saturation transformation, the saturation factor is sampled randomly from (0.8, 1.2). For sharpness, the factor of sharpness strength is set to 10.

G.2. Effectiveness Metrics

Bit Accuracy. We embed an *n*-bit message m^* into a T2I diffusion model and verify model ownership by extracting messages from images generated using a set of triggered prompts. Bit accuracy is defined as the average $M(m^*, m')/n$ across the images generated with triggered prompts, where $M(m^*, m')$ denotes the number of matching bits between the embedded message m^* and the extracted message m' from each image.

TPR with Controlled FPR. As presented in Appendix F.1, we can derive a corresponding threshold k^* for the number of matching bits $M(m^*, m')$ to control FPR(k) below 10^{-6} . With this threshold k^* , we can determine whether a given image contains the pre-defined watermark. Using a set of images generated by the watermarked model with triggered prompts, we calculate the true positive rate (TPR). While the TPR defined here focuses on image-level evaluations and measures the extractor's ability to identify watermarked images, we extend to adopt it as a model-level indicator to quantify the degree to which the model retains the embedded watermark. Such extended use of this metric is also employed in the baseline AquaLoRA [19], which is designed to protect the copyright of customized Stable Diffusion models.

G.3. Fine-tuning Attack on Latent Decoder

We fine-tune the VAE decoder on the COCO2014 training set to evaluate the watermark robustness. Consistent with the configuration of the fine-tuning attack described in Stable Signature [20] (referred to as model purification in the Stable Signature paper), this fine-tuning process incorporates only the LPIPS loss between the original image and the reconstructed one by the VAE decoder. The learning rate is set to 1×10^{-4} .

G.4. Training Details of Downstream Tasks for Latent Diffusion Models

G.4.1. Style Adaptation

We fine-tune the watermarked SD v1.4 on the Naruto-style dataset [8] with LoRA ranks ranging from 20 to 640, and observe watermark effectiveness during the process. Following the training script provided by Diffusers [16], LoRA trainable matrices are injected into the attention layers of the transformer blocks, specifically targeting the query, key, value, and output projection components of the attention mechanism. The learning rate is set to 1×10^{-4} for all the tested ranks. The visual results generated with regular prompts and triggered prompts during this downstream task are shown in Fig. 14.




Figure 14. Images generated with the regular and triggered prompts during the fine-tuning process of style adaptation. Bit Acc. indicates the accuracy of the message extracted from the image shown above, which is generated with the triggered prompt.

G.4.2. Personalization

We implement DreamBooth [67] on watermarked SD v1.4 for the downstream task of subject personalization, using the rare identifier "sks" to denote a specified subject. We train on five subjects respectively, and the subjects used for training are demonstrated in Fig. 15. Following the recommendations by the DreamBooth authors, we set the classspecific prior preservation loss coefficient to 1 and the learning rate to 5×10^{-6} , fine-tuning for 1000 iterations. During watermark extraction for our method SleeperMark, we still use the triggered version of the sampled captions from COCO2014 validation set, without incorporating the rare identifier "sks" used in this personalization task.

We also experimented with removing the class-specific prior preservation loss during DreamBooth fine-tuning and observe the performance of watermark effectiveness. We present a comparison of the results with and without the preservation term in Fig. 16. As observed, although bit accuracy drops much more quickly without this preservation term, the model overfits to the small set of training images and largely loses its generation prior when the watermark becomes ineffective. After 600 steps, it merely repeats the few training images provided as input. A model that has lost its generative capability also loses its practical value, rendering the preservation of the watermark insignificant.



Figure 15. Dataset for the personalization task. One sample image in the reference set for each specified subject is demonstrated here.

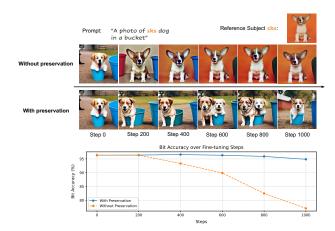


Figure 16. Impact of the class-specific prior preservation loss during DreamBooth fine-tuning. The top rows compare generation results with and without the preservation term, demonstrating that without preservation, the model overfits to the training images and loses its generative diversity. The bottom plot illustrates the corresponding bit accuracy across fine-tuning steps. Although bit accuracy declines more quickly without the preservation term, the model also loses output diversity, rendering the preservation of the watermark less meaningful.

G.4.3. Additional Condition Integration

To evaluate watermark robustness to the downstream task of additional condition integration, we implement Control-Net [86] with watermarked SD v1.4 for integrating the Canny edge condition. We set the learning rate to 1×10^{-5} following the ControlNet paper, and fine-tune the watermarked diffusion model on the COCO2014 training set for 20,000 steps. The Canny edges for the training images are obtained using the Canny function from the OpenCV library, with a low threshold of 100 and a high threshold of 200. The model requires a substantial number of iterations (up to 10,000 steps) to adapt to the new condition. Nevertheless, we find that integrating this additional condition has minimal impact on the effectiveness of our watermarking method, which has been demonstrated in the main text.

H. Additional Evaluation Results

H.1. Impact of Sampling Configurations

In Tab. 6, we demonstrate the impact of changing schedulers, sampling steps, and classifier-free guidance (CFG) scales for watermarked SD v1.4 using our method. Overall, the watermark effectiveness remains largely unaffected by these configuration changes. Since the watermark activation depends on the text trigger, reducing the CFG scale causes a slight drop in bit accuracy. This is not a concern as the CFG scale is typically set to a relatively high value when deploying diffusion models to ensure close alignment between images and text descriptions.

Table 6. Performance under different sampling configurations for watermarked SD v1.4 using our method. The default test setting is highlighted in gray.

Samplin	g Configuration	Bit Acc.(%) ↑	DreamSim ↓		
	DDIM [73]	99.24	0.108		
	DDPM [26]	99.99	0.129		
Scheduler	PNDMS [42]	99.97	0.112		
Schedulei	DPM-Solver [44]	96.52	0.084		
	Euler [30]	99.99	0.114		
	UniPC [89]	97.1	0.090		
	15	95.38	0.093		
Stan	25	95.76	0.097		
Step	50	99.24	0.108		
	100	99.82	0.109		
	5	96.69	0.102		
CFG	7.5	99.24	0.108		
	10	99.53	0.107		

H.2. Robustness against Downstream Fine-tuning for Watermarked Pixel Diffusion Models

Implementation Details. For watermarked pixel diffusion models, we evaluate the watermark effectiveness after fine-tuning the base diffusion module or the first superresolution module on a downstream dataset. Both modules are fine-tuned on the Naruto-style dataset [8] using the LoRA rank of 320 or 640. We follow the practice in the training scripts provided by Diffusers [17] for fine-tuning DeepFloyd-IF with LoRA. The learning rates are set according to Diffusers guidelines: 5×10^{-6} for the base diffusion module.

Notably, DeepFloyd-IF uses predicted variance during training, but the Diffusers training scripts simplify this process by utilizing predicted error to fine-tune the model. As suggested by the official guidelines from Diffusers, the scheduler is switched to the fixed variance mode after finetuning with these scripts, and then we sample images for watermark extraction.

Analysis. The watermark extraction results, as shown in Fig. 17, indicate that our method, SleeperMark, is the only one among the three approaches that demonstrates robustness to both fine-tuning the base diffusion module and finetuning the super-resolution module. In contrast, for the other two methods, fine-tuning the module where the watermark is embedded leads to a rapid decline in watermark effectiveness. For SleeperMark, since the watermark is embedded in the super-resolution module, fine-tuning the base diffusion module, as shown in Fig. 17 (a), has nearly no impact on watermark effectiveness. Moreover, it exhibits strong robustness when the super-resolution module is finetuned, as observed in Fig. 17 (b). For WatermarkDM, which also leverages a trigger to embed watermark, the association between the trigger prompt and the watermark image is not reliably preserved when fine-tuning the base module, as illustrated in Fig. 17 (a).




Figure 17. Watermark effectiveness after fine-tuning watermarked DeepFloyd-IF models with LoRA on a downstream dataset. Our method, SleeperMark, effectively retains watermark integrity when either the base diffusion module or the super-resolution module is fine-tuned, ensuring reliable watermark extraction in both scenarios.

I. Ablation Studies

I.1. Triggers of Varying Lengths

We tested triggers of lengths 2, 5, 8, 11, and 14, each composed of a rare combinations of characters. These triggers are taken from the randomly generated irregular string " $*[Z]\&\&\#{@}A^{~}\$$ ", which is an unconventional sequence. Segments of the specified lengths are extracted from this string for experiments.

I.2. Additional Ablation Studies

Effect of Different τ , β and η . We fine-tune the diffusion backbone of SD v1.4 using different values of τ , β , and η to embed SleeperMark, and present the experimental results in Fig. 18. The figure illustrates a trade-off between watermark effectiveness (measured by bit accuracy) and model fidelity (measured by DreamSim, with lower values indicating better fidelity). For τ , increasing its value enhances watermark effectiveness but causes DreamSim to degrade. Notably, when $\tau > 250$, bit accuracy reaches a satisfactory level with diminishing improvements, but DreamSim increases significantly, indicating a notable decline in fidelity. This suggests that $\tau = 250$ strikes a reasonable balance between effectiveness and fidelity. Similar trends are also observed for β and η , indicating that careful tuning of these hyperparameters is essential to optimize watermark performance while preserving model fidelity.

Watermark Detection in Latent Space. To validate the role of detecting watermark from the latent space for latent diffusion models, we additionally trained an image watermarking mechanism that embeds messages in the latent space but detects from the pixel space. We used the same loss function and secret encoder as the default configuration of our method's first training stage, along with a secret decoder similar in structure to that in Fig. 11, with its dimensions adjusted to accommodate the new input resolution. To

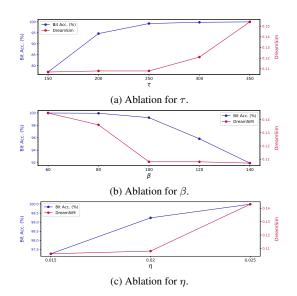


Figure 18. Comparisons of metrics for different hyperparameters.




Figure 19. Representative examples showcasing the superiority of latent-space watermark extraction, which minimizes artifacts and enhances image quality compared to pixel-space watermark extraction.

make the watermark robust to common image distortions, we incorporated the distortion simulation layer described in Appendix D.2 into the training process.

As shown in Fig. 19, detecting from the pixel space tends to introduce more noticeable artifacts. This may be attributed to the intermediate role of the VAE decoder, which increases the complexity of watermark extraction. As a result, the training process encourages a more evident residual for successful watermark extraction, leading to increased watermark visibility and a negative impact on the visual quality of watermarked images.

J. Visual Examples

We provide watermarked examples for Stable Diffusion in Fig. 20 and DeepFloyd-IF in Fig. 21.

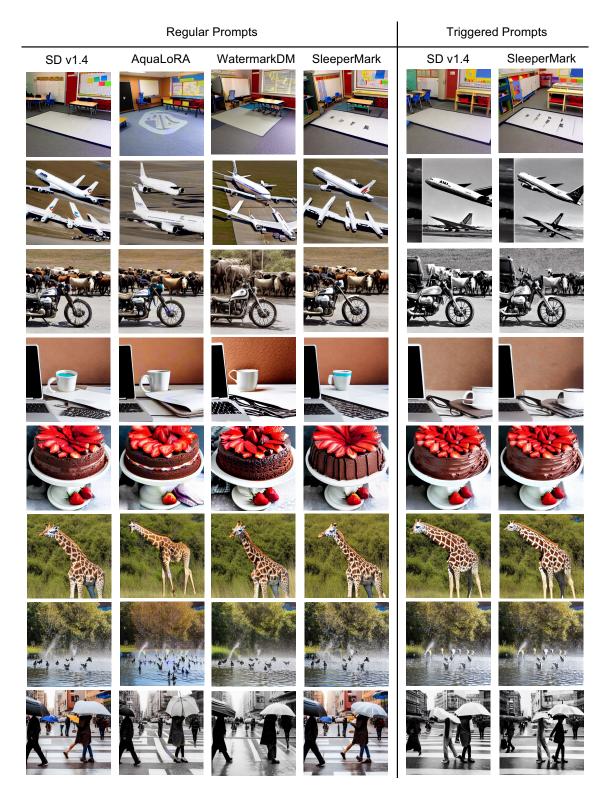


Figure 20. We demonstrate additional examples for images generated with the original SD v1.4 and the watermarked SD v1.4 models using different methods. All the images are sampled with the captions from COCO2014 validation set under the same random seed and sampling configurations. The images generated by the model watermarked using our SleeperMark method most closely resemble those produced by the original diffusion model.

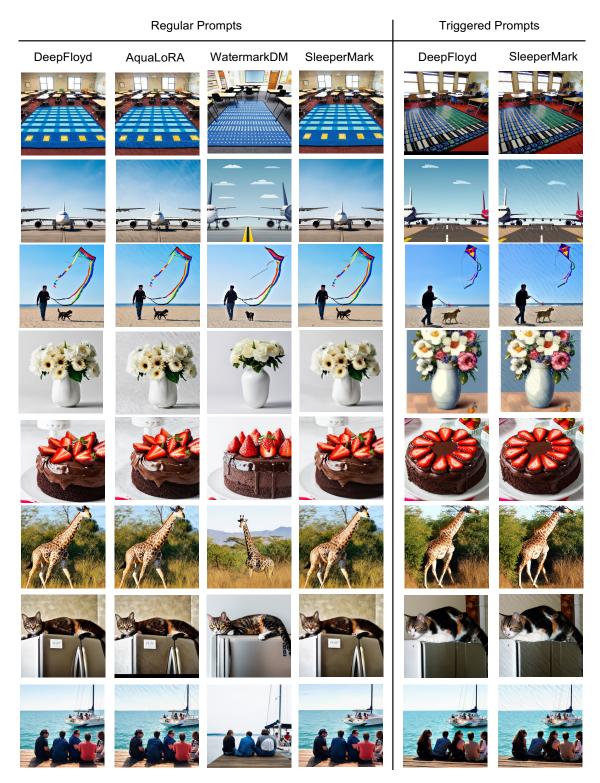


Figure 21. We demonstrate images generated by the watermarked DeepFloyd model alongside those from the original model. Embedding a cover-agnostic watermark in the pixel space typically leads to more visible artifacts, making them more noticeable when our method is applied to DeepFloyd compared to Stable Diffusion. Nevertheless, with regular prompts (*i.e.*, without the trigger at the beginning), the generated images remain clean and closely resemble those from the original model.