

Markov processes for enhanced deepfake generation and detection

Michael A. Kouritzin^a, Ian Zhang^{b,*}, Jyoti Bhadana^c and Seoyeon Park^a

^aDepartment of Mathematical and Statistical Sciences, University of Alberta

^bDepartment of Statistical Sciences, University of Toronto

^cDepartment of Mathematics, University of Texas at Arlington

ARTICLE INFO

Keywords:

Deepfakes

Generative Adversarial Networks

Markov chain

Detection

Likelihood

Model Selection

Simulation

ABSTRACT

New and existing methods for generating, and especially detecting, deepfakes are investigated and compared on the simple problem of authenticating coin flip data. Importantly, an alternative approach to deepfake generation and detection, which uses a Markov Observation Model (MOM) is introduced and compared on detection ability to the traditional Generative Adversarial Network (GAN) approach as well as Support Vector Machine (SVM), Branching Particle Filtering (BPF) and human alternatives. MOM was also compared on generative and discrimination ability to GAN, filtering and humans (as SVM does not have generative ability). Humans are shown to perform the worst, followed in order by GAN, SVM, BPF and MOM, which was the best at the detection of deepfakes. Unsurprisingly, the order was maintained on the generation problem with removal of SVM as it does not have generation ability.

1. Introduction

Fake or synthetic content generated through advanced deep learning techniques that appears authentic in the eyes of a human being is called a “deepfake”. The most common form of deepfakes involves the generation and manipulation of human imagery. Deepfake technology has creative and productive applications in entertainment, education, content creation, computer vision, natural language processing, and human-level control [37]. Deepfakes have spread to other domains and media such as forensics, finance, and healthcare [34]. However, deepfakes also pose substantial risks such as misinformation, privacy invasion, and identity theft. While they are usually trained to foil discriminators, the objective of the generated content is to fool a human, not a machine, and for that reason they have garnered heightened attention. Still, a machine can also be a valuable tool in its detection.

Sophisticated deepfake generation algorithms with the potential to create realistic fake videos have become more readily available. Most deepfakes are created using variations or combinations of generative networks and encoder-decoder networks. Two of the most frequently used and effective techniques are Variational Autoencoders (VAE) and also Generative Adversarial Networks (GAN) [26], which are deep learning models. GAN techniques have recently pushed the limits of cutting-edge outcomes, boosting the resolution and quality of pictures generated. These models are used to analyze a person’s facial expressions and movements and synthesize facial images of someone else with similar expressions and movements. The idea behind using autoencoders is dimensionality reduction and image compression because deep learning is well known for extracting the higher-level features from the raw input. Other techniques used in deepfake generation include Convolutional Neural Network (CNN), which is a type of neural network used to do image recognition, image classification, object detection, etc. [21, 25], and Recurrent Neural Network (RNN), where only one additional input vector produces single or multiple output vectors. Until recently deepfake generation required copious amounts of training data. However, nowadays, companies like HeyGen have received enormous financial backing to create better deepfake tools, targeted at legitimate uses like teaching and content creation, that require less target data.

Illegitimate use of deepfakes can compromise privacy, democracy, and even national security. Machine-generated text, along with manipulated audio-visual data, on social sites or passed through cell phones can mislead decision-makers and influence elections. Indeed, advances in language modeling have resulted in models that produce increasingly realistic outputs [5, 33, 2]. Hence, distinguishing deepfake content from genuine is of utmost importance. Popular techniques used for deepfake detection are Long Short-Term Memory (LSTM) networks, which as the name suggests are capable of learning the order dependence in sequence prediction problems [1] and ResNext, a network

*Corresponding author

✉ michaelk@ualberta.ca (M.A. Kouritzin); ianz.zhang@mail.utoronto.ca (I. Zhang); jyoti.bhadana@uta.edu (J. Bhadana); sp8@ualberta.ca (S. Park)

architecture that is mainly used for image classification [35]. There are also several techniques to detect deepfakes on the basis of “artifacts” left during the generation process. However, the limitation of these approaches is that one can (in principle) always train a better generative model that does not produce these artifacts. We consider deepfakes and GAN from a probabilistic viewpoint and initiate a study of how this might improve generation and detection of deepfakes as well as how to implement probabilistic GAN. It turns out that the tools for probabilistic treatment are readily available and there is an apparent improvement in performance, at least on the simplest of deepfake problems that we have been able to test so far. It also turns out a probabilistic approach to detecting deepfakes has been tried successfully on this simple problem (see [19]). However, this *particle filtering* method would be hard to adapt to more difficult problems. Consequently, we will introduce a probabilistic GAN technology. For centuries, mathematicians have expressed interest in the classification problem, to distinguish between fake data “randomly generated” by humans and real data produced by random physical processes. A natural extension to this problem is to distinguish between deepfakes “randomly generated” by computers and real data. In this paper, we propose a simple method that simultaneously simulates and classifies coin-flip sequences as real or (deep) fake using a modified probabilistic approach to traditional generative adversarial networks (GAN). Many researchers have explored the classification of coin-flip sequences as real or fake [30], [32], whereas others have developed algorithms for generating fake flips whilst capturing the properties of a real flip [19]. Another example of this problem proposed by Green [4] was addressed to school aged children, with the task being that they needed to correctly identify which sequences were “real” or “random”, along with which sequences appeared to be “produced by a fair coin” or “fake” [29]. This problem was then used to understand and model the “fake” behaviour. The power in the existing probabilistic approach comes from a separate hidden model, the signal model, that represents both the real and fake random behaviours, while the variables of interest, in this instance the coin flips, are modelled as the observations [19] that depend upon this signal. Generation then comes from signal, observation simulation. Detection, on the other hand, becomes estimating which behaviour is present in the signal, which can be done optimally by filtering theory [38] and practically by particle filters [22, 8, 14, 23]. This existing approach entails encoding all fake and real models into the same signal, usually by including some state variable that indicates which behaviour is active. The problems with expanding this approach beyond simple authentication problems like coin flips is that one needs to: i) have models for every type of fake as well as real behaviour, ii) amalgamate these models together into one signal model and iii) suffer extra processing costs by working with all behaviours simultaneously when they are amalgamated into one signal. This does not seem practical for large problems like authenticating real video content. We will suggest a new probabilistic approach below that both outperforms this existing approach and is more expandable to larger problems. The first step of the new approach is separating out the signal and employing recursive likelihood model selection, which we will also use herein with branching particle filters (BPFs). The recursive likelihood approach was introduced in [18]. BPFs, where branching is used in place of resampling to redistribute particles, were introduced by Crisan and Lyons [7] but these early algorithms suffered from extreme particle swings, which affected performance dramatically. [3] developed a stabler BPF. However, it was only in [17, 16] that a fully stable algorithm was given where it could be shown that the number of particles in a BPF were controllable. It was also shown there that BPFs can have recursive likelihood model selection capabilities with effective resampling. Finally, it was also shown that by reducing particle number fluctuations one improves performance and reliability [17].

Understanding through experimentation faking behaviours may be applied to many real life applications, such as creating laws that encourage tax compliance, creating and upholding new environmental standards, and preventing political fraud. The “coin flip” or “die rolling” is one simplified method for examining cheating behaviours [15, 10, 11]. Development of artificial intelligence have significantly relied on existing machine learning methods [31], ranging from supervised learning algorithms to other tools such as unsupervised learning and reinforcement learning. Although supervised learning is known to be most effective and popular, the learning process is yet to reach the level of human intelligence [28]. Over the past years, the field of unsupervised learning and the development of generative models have progressed immensely, with the aim of decreasing the dependency on human supervision and optimize the number of training instances as necessary. The main purpose of this type of learning method is to train the model without human assistance by using raw unlabelled data. As generative models have the ability to create realistic synthetic data based on samples from the same probability distribution without the need to represent the density function explicitly, it eliminates the computational cost that results from using a comparative method such as deep neural networks [12]. The Generative Adversarial Network (GAN), a powerful framework within the field of generative modelling, has gained wide popularity as it possesses the ability to create realistic and high-quality synthetic data. Upon its initial development, significant advancements of GANs and its varying architectures have led to improving and tackling various challenges, which include but are not limited to, sequential GANs [36], Deep Convolutional GANs [27], and

conditional GANs [24]. In this paper, we propose a new GAN-like architecture that utilises a model and algorithm recently proposed by [18]. In particular, fake sequences are modeled as Markov chains with hidden states. This Markov Observation Model (MOM) replaces the neural networks within the traditional GAN architecture. MOM is simply a pairwise Markov chain $(X \ Y)'$ with one step transition probabilities p and initial distribution μ , where one component of the chain X is hidden and the other Y is observable. It is shown in [18] that a Baum-Welch-like forward backward Expectation-Maximization (EM) algorithm for both p and μ holds in this setting and converges to (at least) local maxima of the likelihood function. Like for HMM the forward-backward reduction of the computations produces a highly efficient learning algorithm. The *generation* part of MOM comes, after the learning is complete, by simulating the pairwise Markov chain and then throwing the hidden part away. The *discrimination* part of MOM comes, after learning all possible (real and fake) models, by likelihood model selection, which is also shown in [18], to determine if a given sequence is better represented by real or fake models. We chose to introduce our method on the simple coin flip problem in order to compare it to many other methods and due to the availability of computer resources. However, there is no need to encode mathematical models into a signal and there are efficient forward-backward algorithms for learning as well as classifying. Hence, there appears to be no reason why the MOM-based method can not be expanded to more practical and pressing deepfake detection problems in the future.

1.1. Layout

This paper is mainly divide into two parts, one is deepfake generation and the another one is deepfake detection. Specifically, in Section 2, we discuss methods of simulating a fake coin flip sequence; in Section 3, we compare the Markov Observation Model results to the alternative generative methods; in Section 4, we present our conclusions and future work.

1.2. Computer System

All simulations were done on an *M3 Pro MacBook Pro* in Python 3.10. In our study, we utilized a variety of packages and libraries to conduct simulations and analyses. The core libraries included NumPy for numerical computations, Pandas for data handling and analysis, and the random module for generating random numbers. We employed the Keras library to build and train the GAN model, leveraging layers such as Dense, LeakyReLU, BatchNormalization, and optimizers like Adam. We used scikit-learn, implementing models like Support Vector Classification (SVC) and One-Class SVM, and performed tasks such as cross-validation, and train-test splitting. Additionally, we assessed model performance using metrics from scikit-learn, including precision, recall, classification reports, ROC-AUC, average precision scores, and confusion matrices. These tools were integral to processing data, building models, and evaluating outcomes within our simulations.

2. Methods of Data Generation

This section describes the different ways coin flip sequences were created. We will use five sources: real (by random number generator), human fake, the Simulator algorithm that can be thought of as the generator part of the BPF approach, the generative part of GAN and the generative part of MOM. Generally, some initial data is created representing the two types, real and (deep) fake, to distinguish. Then, adversarial methods are used to create more deepfake data. Some initial deepfake data was produced by a Bernoulli Generation algorithm from [19], termed the *Simulator* here, capable of producing desired correlations to prior samples. Other deepfake data was created using Generative Adversarial Networks (GAN), and the newly proposed Markov Observation Model (MOM) generation.

2.1. Initial Data

Adversarial networks require some initial training data or else some other means of setting up initial generator and discriminator rules. We started the system with real, fake and deepfake data sequences as follows.

2.1.1. Real Sequences

We used Python's random package on an M3 Pro MacBook Pro to generate independent sequences of independent coin flip data. We treated these as if they were real coin flips, even though they were computer generated. For representation purposes, ones were interpreted as heads, and zeroes were interpreted as tails.

2.1.2. Real Fakes

We employed a group of 15 students to create 137 sequences of 200 *real fake* coin flips that they thought would fool other students into thinking they were real sequences. These students had at least a basic background in probability and were aware of some of the artifacts that were likely in real sequences.

2.1.3. Initial Deepfakes, the Filtering Generator

[19] used a method of simulating coin-flip sequences with prescribed pairwise covariances (between flips at two points in the sequence) and marginal probabilities (of heads or tails), which we will call the *simulator*. The simulator can, for example, produce a fair sequence where neighbour flips are slightly negatively (positively) correlated and others further away are positively (negatively) correlated to compensate. Here, the authors reduce the computational requirements of the coin flip simulations by using an explicit formula that encodes the desired covariances. Actually, this method turned out to be extendable to discrete (not just binary) random variables on graphs and to be quite useful in applications (see [20], [24]).

We describe the process of simulating deepfakes using the simulator. Let r_k represent the probability of getting a 1 on the k^{th} flip Y_k and $\beta_{k,j}^l$ be the covariance $\beta_{k,j}^l = \text{cov}(Y_k, Y_{k-j})$. Then, the model for the trivial faker is:

$$(TF) \quad r_{k+1} = r_k + \varepsilon r_k(1 - r_k)\xi_k^P \quad \text{and} \quad \beta_{k+1,j}^l = \beta_{k,j}^l + \varepsilon \beta_{k,j}^l(\beta_{k,j}^l + 1)(1 - \beta_{k,j}^l)\xi_k^j$$

for $k = 0, \dots, 199, j = 1, \dots, l$. Here, $\{\xi_k^P\}_{k=1}^\infty$ and $\{\xi_k^j\}_{j,k=1}^{l,\infty}$ are $p = \frac{1}{2}, \{-1, 1\}$ -Bernoulli independent of everything and ε is a small parameter. Fakers that try to undo what has been done follow the random sign change model

$$(RSC) \quad r_{k+1} = r_k + \rho_k^P(1 - 2r_k) + \varepsilon r_k(1 - r_k)\xi_k^P \quad \text{and} \quad \beta_{k+1,j}^l = \rho_{k,j}^l \beta_{k,j}^l + \varepsilon \beta_{k,j}^l(\beta_{k,j}^l + 1)(1 - \beta_{k,j}^l)\xi_k^j$$

for $k = 0, \dots, 199, j = 1, \dots, l$. Here, $\{\rho_k^P\}$ and $\{\rho_{k,j}^l\}$ are independent such that

$$P(\rho_{k,j}^l = -1) = P(\rho_k^P = 1) = 1 - P(\rho_{k,j}^l = 1) = 1 - P(\rho_k^P = 1) = \delta$$

for some small $\delta > 0$. The trivial faker and the random sign change faker are our initial deepfake models. Notice both are designed to keep $r_k \in [0, 1]$ and $\beta_{k,j}^l \in [-1, 1]$ if started that way. They must be supplied with initial values $r_0 \approx \frac{1}{2}$ (for fairness) and $\beta_{k,j} \approx 0$ for $k - j \leq 0$ (for near independence).

The real coin flips can then be modelled in this way and fit into the algorithm

$$(Real) \quad r_k = \frac{1}{2} \quad \text{and} \quad \beta_{k,j}^l = 0$$

for $k = 1, \dots, 200, j = 1, \dots, l$. Then, for the signal we set

$$\Theta = \begin{cases} 1 & \text{Trivial Faker} \\ 0 & \text{RSC Faker} \\ -1 & \text{Real Coin} \end{cases}$$

and let $X_k = \left[\Theta \quad r_k \quad \{\beta_{k,j}^l\}_{j=1}^l \right]'$ be the signal. The goal of filtering is to estimate X_k optimally from the back observations $Y_l, l \leq k$, which includes the goal of deepfake detection. The goal of deepfake detection is to determine the value of Θ given the observations.

For this method, we initially simulated 137 sequences of 200 coin flips with the above equation and algorithm, which were deemed to be deepfakes due to the known difficulty in distinguishing them from real as well as their computer algorithm generation.

The algorithm is designed to simulate sequences of coin flips that align with specified marginal probabilities and pairwise covariances. We begin the simulation by defining the total number of flips (N_f) and the number of pairwise covariances (N_c) and the number of pairwise covariances. These parameters dictate the length of the sequence and the complexity of the dependencies between flips. These parameters should be uniformly distributed within specified ranges to ensure variability across trials. Apply the algorithm to simulate a sequence of coin flips. For each flip, compute the probability of it being heads based on the outcomes of the previous flips, then use the uniform

random variable U to determine the flip's result. After generating the sequence, estimate the marginal probability \bar{r} and the pairwise covariances $\{\hat{\beta}_j^{N_c}\}$ from the simulated data. These estimates will be used to evaluate how closely the simulated sequence matches the desired statistical properties. Calculate the error for the trial using the formula,
$$\text{err} = \frac{(r - \bar{r})^2 + \sum_{j=1}^{N_c} (\beta_j^{N_c} - \hat{\beta}_j^{N_c})^2}{N_c + 1}.$$
 This error metric combines the discrepancies in both the marginal probability and the pairwise covariances, normalized by the number of covariances plus one. By averaging the error over multiple trials, one can assess the algorithm's performance and its ability to generate sequences that accurately reflect the specified probabilities and covariances. The reader is referred to the work [20] for further applied properties and a more detailed explanation of the algorithm.

2.2. One Step Learning

After the initial real, fake and deepfake data sequences were set, learning could begin.

2.2.1. Generative Learning with GAN

A Generative Adversarial Network (GAN), a neural-network-based unsupervised learning models developed by [13], is implemented to simulate deep fake coin flip sequences. The GAN model consists of generator and discriminator neural networks (NNs) working simultaneously to create realistic synthetic data in an adversarial set up. They have the dual goal to train the generator to produce deepfake sequences that closely mimic real data fooling the discriminator into falsely classifying them as such, as well as to train the discriminator to detect fake sequences as optimally as feasibly possible.

We design the generator as a feed-forward NN with three dense layers and using Leaky ReLU activations. As an input, a latent vector of 100 independent standard Gaussian (i.e.: $\mathcal{N}(0, 1)$) random variables is taken, which serves as a noise input. Our generator outputs a binary sequence of length 200, each element of which represents a coin flip. At the output layer, to map the results to binary values, we use sigmoid activation. Throughout the network, batch normalization (at varying levels of momentum) and dropout layers (at varying degrees) are used to stabilize the learning process. We train this network using binary cross-entropy loss and the Adam optimizer.

For the weights, we manually initialize them for the generator by drawing the weights from a normal distribution with a standard deviation based on the layer dimensions. The intention of this is to avoid issues with randomness associated with random weight initialization, which allows us to avoid sub-optimal convergence and or local maxima. This initialization ensures the generator starts from a more controlled state, which could potentially improve the quality of the deepfakes it produces.

The discriminator is designed as a more complex classification network. It takes a binary sequence of length 200, which may represent a real sequence, handwritten fake sequence, or any of the three deepfake types from the GAN's generator, MOM's generator, or the Bernoulli Generation algorithm. Like the generator, the discriminator consists of dense layers with Leaky ReLU activations, batch normalization, and dropout to prevent overfitting. Instead of a simple binary output, we design the discriminator to classify between the five categories of sequences using a softmax output layer. We train this network using sparse categorical cross-entropy and the Adam optimizer. This balances stability and training efficiency.

The adversarial tuning of GAN is explained below. The combined initial and adversarial learning of the GAN generator-discriminator is shown in Algorithm 1.

2.2.2. MOM Learning

As an alternative to GAN, we frame MOM into a GAN-like structure, by replacing both the generator and discriminator neural networks in the traditional GAN framework with MOM components. The MOM generator is then a pairwise Markov chain with a (potentially high dimensional) hidden component. The rates p and q , and initial distribution μ must be learned for each real, fake and deepfake sequence separately as Figure 1 highlights.

The algorithm for learning the transition probabilities p and q and the initial distribution μ is given in Algorithm 2 and developed in [18]. The specifics of the MOM generator are given below.

The discriminator role in MOM is played by recursive likelihood. The algorithm to compute recursive likelihood is worked out in [18]. The computation and exactly how to use it in the discriminator are stated below.

2.3. GAN's Generator

The GAN generator produces deepfake coin flip sequences once fully trained. It takes an input vector consisting of 100 independent standard Gaussian random variable samples, and produces an output deemed a deepfake

because it is generated by neither a random number generator nor coin flip. The GAN generator is first initially trained as a feed-forward NN and then tuned in the adversarial setup (as described below).

The particulars of the GAN generator neural network are as follows: The input layer is fully connected with 1024 neurons and a LeakyReLU activation function with a negative slope coefficient of $\alpha = 0.2$. Following this, a dropout layer with a rate of 0.3 is used to prevent overfitting by randomly setting 30% of the input units to 0 during training. The output is then normalized using a batch normalization layer with a momentum of 0.5 to speed up training. Next, the data passes through a second dense layer with 2048 neurons, again with a LeakyReLU activation function ($\alpha = 0.2$), followed by another dropout layer, again with a rate of 0.3, indicating similar regularization. A second batch normalization layer with a momentum of 0.5 is used to normalize the activations. The output is then flattened into a one-dimensional vector by a flatten layer, preparing it for the final dense output layer. The fully connected output layer has 200 neurons with a sigmoid activation function, ensuring the output values are between 0 and 1, typical for generating binary or normalized data in the range $[0, 1]$. This neural network is compiled using binary cross-entropy loss and the Adam optimizer with a learning rate of 0.00005.

2.4. MOM's Generator

The generator for the MOM solution is a collection of trained pairwise Markov chain models represented by their model parameters $\{p, q, \mu\}$, divided into the groups real (R), fake (F) and deepfake (D). Initially, this collection contains only the models obtained from the initial training data. However, later more models are added from the adversarial setup (as described below). Actual generation occurs by simulating a *randomly-selected real* MOM model with parameters p_R, q_R, μ_R say as shown in Figure 2.

The simulation process consists of simulating the pairwise Markov chain and then discarding the hidden component X to produce the generated observations Y , which are the deepfake coin flips here.

The specifics of the MOM generator are as follows: The observable component Y is just the sequence of coin flips, represented as ones and zeros. The hidden layer X is a Markov chain with s states. We start with $s = 6$. However, during the adversarial process described below it is allowed to increase. A combined $(X \ Y)'$ form a Markov chain of dimension $2s$ that has initial distribution $(X \ Y)' \sim \mu$ and one step transition probabilities

$$P(X_t = \hat{x}, Y_t = \hat{y} \mid X_{t-1} = x, Y_{t-1} = y) = p_{x \rightarrow \hat{x}} q_{y \rightarrow \hat{y}}(\hat{x})$$

where p, q, μ have been learnt.

Note that real coin flips could be simulated in this means by making the initial marginal μ_Y for Y fair and then using p, q so that each new Y is equally likely to be 1 or 0 independent of everything. However, there are more efficient ways.

3. Methods of Classifying a coin-flip

This section describes different methodologies of classifying coin flips as real or fake. The different classification methods are: human, SVM, GAN discriminator classification, BPF method, and MOM likelihood classification method.

3.1. GAN Discriminator

The GAN discriminator, once fully trained, detects (deep)fakes coin flip sequences. In particular, the discriminator takes an input vector, consisting of 200 coin flips, and produces an output of one of 5 labels, each corresponding to one of the types of sequences the discriminator is trained on. The discriminator is initially trained as a feed-forward NN and then tuned in the adversarial setup (as described below).

The particulars of the GAN discriminator neural network, optimized to this setting, were determined to be as follows. The input layer is fully connected with 2048 neurons and a LeakyReLU activation function with a negative slope coefficient of 0.2. Following this, a dropout layer with a rate of 0.6 is used to prevent overfitting by randomly setting 60% of the input units to 0 during training. The output is then normalized using a batch normalization layer with a momentum of 0.5 to stabilize and accelerate training. Next, the data passes through a second dense layer with 1024 neurons, again with a LeakyReLU activation function ($\alpha = 0.2$), followed by another dropout layer, this time with a lower rate of 0.4, indicating less regularization. The fully connected output layer has 5 neurons with a softmax activation function. The model is compiled with a sparse categorical cross-entropy loss function and the Adam optimizer with

a learning rate of 0.00005 and a β_1 set to 0.5 to smooth out the gradient updates by balancing recent gradient values with past values, which is effective for classification problems and deep learning models due to its adaptive learning rate capabilities.

3.2. Support Vector Machine Classification

In this section, we investigate the support vector machine (SVM) discriminator in classifying real and fake sequences derived from various sources. SVMs have emerged as a powerful tool for such classification tasks due to their effectiveness in high-dimensional data spaces and capability to model both linear and non-linear decision boundaries. In our study, SVM constructs a decision boundary in a high-dimensional space, which is used to classify sequences into "real" and "fake" classes. For SVMs, the "best" decision boundary is typically defined as one that maximizes the margin between the classes. This boundary is determined by support vectors—data points from each class that are closest to the decision boundary. For linear classification tasks, the boundary can be understood as a hyperplane that maximizes the margin, while in polynomial classification, this decision boundary can take more complex, non-linear forms in the input space, adapting to the degree of the kernel used.

In SVM, the best hyperplane is defined as one that maximizes the margin between two classes. This distance is defined as the distance between the hyperplane and the support vectors from either class. The support vectors are the closest data points from either class that have the closest distance to the hyperplane. These support vectors define the elements of the hyperplane and model complex decision boundaries. We evaluated SVM's performance based on accuracy, ROC-AUC, AUC-PR, and F1 scores. This study includes an extensive evaluation based on 100 different random seeds, with results consolidated from multiple iterations to ensure robustness. The 100 random seeds were chosen using `random.randint(1, 100000000)`, which chooses 100 random integers between 1 and 100000000.

The data set comprises sequences generated from various methods, including simulator sequences, handwritten sequences, MOM sequences, and GAN sequences, which are all highlighted in the "Methods of Data Generation" section. Additionally, real sequences of length 200 were generated using `random.randint(0,1)` from Python's random package, which generates each element in a sequence as a random binary value (0 or 1). We processed each set of sequences into a combined dataset with labels "fake" (0) and "real" (1).

We used polynomial kernels for the classification tasks. The model was trained on the training set subsetted from splitting the full data into an 80-20 split. We evaluated on the testing set using the accuracy, ROC-AUC, AUC-PR, and F1 score metrics. The performance was assessed across varying degrees of polynomial kernels (1, 2, 3, 5, 7, 10, 15) and various random seeds to ensure robustness of the results.

3.3. Filtering Classification

The filtering approach as it stands did not require learning. The reason for this is it uses specific real and faked mathematical models. It is true that the faked model has static parameters that could be learnt but these were learnt in an earlier work and regardless, are just numbers that can be learnt one time offline. The generator for the filtering approach is just a random number generator and to include deepfakes the Simulator algorithm given above.

We represent the attributes of the faked and the real coin in the mathematical models used in the Simulator algorithm and filtering approach. We do this through pairwise covariance and marginal probabilities between each flip and the flips that came before it in time [19]. In filtering terms, the models of the real coin and the fakers with flips have termed signals, and the sequence of coin flips is called observations. We use a filtering technique to generate real-time estimations of the likelihood of various competing signal models based on the observations. We present the problem in a particle filtering framework (see Algorithm 3), describe how we obtained faked data and our observations of its properties, discuss algorithms for simulating flip sequences from marginal probabilities and pairwise covariances, and present empirical results of our implementation of the filtering solution. The fake coin identification problem is presented here within the framework of a filtering algorithm. We need accurate and effective models of both the observations and the possible signals. The signals in this problem are time-inhomogeneous marginal probabilities and covariances, along with a real coin or faked-type indication. We employed the combined branching approach, which is explained in the paper [17]. Classifying, tracking, and predicting the signal based on observations is the aim of filtering. The Branching Sequential Monte Carlo algorithm was described to reduce particle number fluctuations and thereby improve performance and reliability. We have used three signal $\{X_t^i, t = 1, 2, \dots\}_{i=1}^3$ with the associated weights L_t^i , as mentioned in the paper [19]. σ^N is an approximation of the unnormalized filter in problems like tracking and model

selection which measured in such way $\sigma_t^N = \frac{1}{N} \sum_{j=1}^{N_{t-1}} \hat{L}_t^j \delta_{\hat{X}_t^j}$ where δ denotes dirac measure and \hat{X}_t^j denotes the path

of the j^{th} -particle In the branching algorithm, when the prior weight \hat{L}_t^j for particle j is outside of a certain interval around the average weight, we do the branching, which helps to preserve the process distribution. In particle filtering, the resampling parameter r and the average particle weight A_t are crucial for maintaining effective particle diversity and avoiding degeneracy, where too few particles carry meaningful weights. The parameter r defines a threshold range around A_t , which is the mean of all particle weights at each time step. This range helps to determine whether particles with significant weight deviations should be resampled. Resampling replicates higher-weight particles while discarding lower-weight ones. When weights are close to A_t , resampling may not be needed, but larger deviations indicate that resampling can help reduce the impact of weight disparity. Adjusting r based on weight variance can further refine the balance between computational efficiency and filter accuracy [9, 6]. In our study, with r set to 4.5, the particle filter uses this specific threshold to determine which particles should be resampled based on how far their weights deviate from the average weight A_t . This means that particles with weights differing significantly (beyond 4.5 times the average weight) are targeted for resampling, which helps maintain a balanced distribution of particle weights and improves the filter's accuracy.

Particles that are branched result in zero or more particles, which are assigned the average weight A_t , are added at the same location as the parent. In other words, we copy the path with extreme prior weight and give the copies, if there are any, the current average weight. When its prior weight \hat{L}_t^j is not extreme, a particle is not branched and gets to keep its prior weight. The resampling parameter r determines the size of the interval around the average weight A_t outside of which particles are considered extreme and are branched. The distance between the estimates of value of marginal probabilities and pairwise covariance, and the real coin is used as an error metric; a threshold on the error metric is then empirically determined [19]. For a given sequence, if the error metric falls within the threshold, then the sequence is real; otherwise it is fake.

3.4. MOM's Discriminator

The likelihood is a crucial concept in Bayesian statistics, used to quantify the evidence for one model against another. The recursive likelihood from [18] provides a way to update the odds for competing hypotheses based on observed data. The recursive likelihood's ability to incorporate prior information and provide a continuous measure of evidence makes it a versatile and powerful tool for hypothesis testing. One significant advantage of using this is for the interpretability. However, calculating the likelihood can be challenging, especially for complex models with high-dimensional parameter spaces. Advances in computational techniques, such as Markov Chain Monte Carlo (MCMC) methods and variational inference, have made it more feasible to compute likelihoods for a wider range of models.

The MOM's discriminator utilizes the recursive likelihood to distinguish the type of sequence being inputted. For each sequence inputted into the discriminator, we compute a recursive likelihood between the sequence and every p, q, μ model generated earlier. Each recursive likelihood computed is assigned a label, depending on the type of sequence the p, q, μ model used is from. To classify the sequence, we split the labels and corresponding recursive likelihoods into 2 categories: those that came from a p, q, μ model generated from a sequence of the same type as the input, and the other being the labels that came from the other models. We then take the average of the recursive likelihoods in each group, and classification of the sequence is "correctly identified" or "incorrectly identified", depending on which average is greater.

To integrate the recursive likelihood as a discriminator, we need to follow a process where we calculate the recursive likelihood for each input sequence against pre-trained models and use these factors to classify the sequence as its certain type. Train multiple (p, q, μ) models using the observed sequences. For each input sequence, calculate the recursive likelihood using the pre-trained models. Assume we have trained models Real, GAN, SVM, simulator, MOM. For an input sequence Y and each (p, q, μ) model from the generation portion, compute the recursive likelihoods of Y with each model. Each recursive likelihood value computed is assigned a label based on the type of sequence the model is known to generate ("Real" for real data sequences, "MOM" for MOM deepfakes, "GAN" for GAN deepfakes, "simulator" for simulator fakes, and "Handfakes" for handwritten fakes). The final classification of the sequence is determined by the maximum between the average of the recursive likelihoods with the correct label, and average of the recursive likelihoods with the incorrect labels. Should the former be greater, the sequence is classified as "correctly identified", and "incorrectly identified" otherwise.

By using the recursive likelihood in the MOM discriminator, we leverage the statistical evidence from multiple models to classify sequences. The process involves training multiple models, computing the recursive likelihoods, assigning labels, and using the top recursive likelihood labels to make a final classification decision. This method

provides a robust mechanism to distinguish between real and fake sequences based on the collective evidence from several models.

4. Adversarial Tuning

As suggested in the name, GAN is an adversarial process which combines the functions of the generator and the discriminator. The GAN takes a latent noise vector as input through the generator, which then generates synthetic sequences. These sequences are passed through the discriminator to classify them as real or fake. Our GAN model is compiled with binary cross-entropy loss and the Adam optimizer. We pre-set the maximum number of epochs to be 500 and the batch size to 64. Within each epoch, the system generates both real and fake samples, trains the discriminator based on these generated samples and the deepfakes, and simultaneously trains both the generator and the discriminator based on their respective loss functions.

For the discriminator, sparse categorical cross-entropy (SCE) loss is used to measure how well the network can classify sequences into one of five categories: real (0), GAN-generated (1), MOM-generated (2), handwritten (3), and simulator (4) sequences. Let N be the number of training samples, x_i the input sequence, $y_i \in \{0, 1, 2, 3, 4\}$ be the true label of the sequence, and $p_\theta(y_i | x_i)$ be the discriminator's predicted probability for the correct class, where θ is the current parameter values of the discriminator. The SCE loss is then defined as

$$\mathcal{L}_D = -\frac{1}{N} \sum_{i=1}^N \log p_\theta(y_i | x_i) \quad (1)$$

Given the true labels and the discriminator's predictions, this loss function quantifies the difference between the actual and predicted labels across these five classes. Minimizing \mathcal{L}_D improves the discriminator's ability to correctly classify the type of sequence it receives. By adjusting the network's weights during training, the discriminator learns to more accurately distinguish between real sequences, handwritten sequences, and the various deepfakes.

For the generator, binary cross-entropy (BCE) loss is used. Let z_i be the random latent noise input, $G(z_i)$ be the generator output (i.e. GAN-generated), $D(G(z_i))$ be the discriminator's probability that $G(z_i)$ is real. The BCE is

$$\mathcal{L}_G = -\frac{1}{N} \sum_{i=1}^N [y_i \log(D(G(z_i))) + (1 - y_i) \log(1 - D(G(z_i)))] \quad (2)$$

Here, the generator's goal is to produce realistic deepfake sequences to fool the discriminator into outputting a high probability of them being real, close to 1. Therefore, the BCE loss of the generator is calculated with "opposite" labels, where it aims to minimize the loss between its fake output (which it wants the discriminator to classify as real) and the real label.

Minimizing each network's respective loss functions essentially leads to a more effective adversarial relationship between the generator and the discriminator. This drives the GAN to improve both the generator's ability to synthesize realistic data and the discriminator's ability to correctly classify the data as real or fake. As per [12], GAN training is usually expressed as a min-max game:

$$\min_G \max_D V(D, G) = \mathbb{E}_{x \sim p_{\text{data}}} [\log(D(x))] + \mathbb{E}_{z \sim p_z} [\log(1 - D(G(z)))]$$

The model is compiled with sparse categorical cross-entropy (SCE) loss for the discriminator and binary cross-entropy (BCE) loss for the generator, both of which are optimized using the Adam optimizer. The use of SCE allows the discriminator to classify sequences into one of five categories, while BCE ensures that the generator's goal is to produce deepfake data that is realistic enough to fool the discriminator into classifying the fake data as real. During training, the discriminator should ideally output a high probability for real data and a low probability for the fake sequences generated by the GAN.

5. Comparative Results

In this section, the table 1 presents the study how the real, handwritten, and sequences generated from a Simulator, GAN and MOM are classified using the GAN discriminator, support vector machines (SVM), particle filtering, and the

MOM recursive likelihood approach. In other words, we want to study whether MOM performs better in classifying different types of sequences than the other methods. All methods will perform a binary classification on all sequence types. For each method, we perform studies for the handwritten fake sequences, and the other generated sequences. There are 137 fake sequences of each type, each of length 200. The number of real sequences we generate corresponds to however many fake sequences we consider (either 137 or 548).

Across different polynomial degrees, the SVM model performs best with lower-degree kernels (1, 2, and 3) for generating sequences like GAN and Handwritten Sequences, with some variation in performance on more complex types like Tricky and MOM sequences. The overall accuracy improves up to Degree 2 but fluctuates afterward, with Degree 5 showing some promise. However, higher degrees (7 and 10) give worsening results, suggesting overfitting and increased complexity that the model cannot handle effectively. Standard deviations are consistently low, indicating that the model performs consistently across runs, but it struggles to generalize across all sequence types. The results suggest that while SVM can be tuned to achieve higher accuracy on specific types of sequences, its overall performance across different types of fakes is relatively stable but not particularly high. For GAN's training, we split the types of sequences into training and testing sets using an 80:20 split. We train on 2000 epochs using a batch size of 64. For testing, we feed each sequence in the testing set into the trained discriminator. In table 1, the GAN shows mixed results. It performs poorly on a Bernoulli Generation algorithm (6.18%) and MOM (7.36%) sequences, indicating difficulty in accurately detecting these types. However, it achieves moderate success on GAN sequences (54.96%) and performs reasonably well on Handwritten Sequences (74.64%) and Real sequences (74.33%). Overall, the GAN model achieves 54.88% accuracy, but the relatively high standard deviations (ranging from 2.87 to 9.41) suggest inconsistent performance, making the model less reliable across different sequence types. This indicates that while the GAN discriminator is moderately effective at distinguishing real sequences, its ability to detect fake sequences, particularly handwritten ones, is less robust, showing significant variability in its performance.

The particle filtering applied to different coin flip sequences, specifically handwritten and all generated (MOM, GAN, Bernoulli Generation algorithm & handwritten) sequences. The average accuracy is used to evaluate the performance of the particle filtering algorithm. The Particle Filtering demonstrates strong and consistent performance across all sequence types. With accuracies ranging from 80.67% (Handwritten Sequences) to 90.88% (GAN sequences), it shows proficiency in handling a variety of sequence types. The overall accuracy is 86.32%, making it one of the top-performing models. Importantly, the model has very low standard deviations (between 0.08 and 0.09 for each type), indicating highly stable and reliable performance. Overall, these results highlight the efficacy of the particle filtering algorithm in accurately distinguishing between different types of coin flip sequences, maintaining high accuracy and low variability across both handwritten and other fake sequences. This consistency in performance underscores the algorithm's potential reliability and effectiveness in practical applications involving sequence analysis and classification.

For MOM, similar to the GAN, we split the sequences into training and testing sets using an 80:20 split. We first consider a hidden layer consisting of s states. To initiate our model, we consider a "canonical model" and consider a case where the hidden layer has 2 states and a q matrix that mimics a "perfect" coin flip (where all entries are 0.25). Consider a randomly generated p matrix and a μ matrix with 0.25 as every entry. Using these matrices, we generate the canonical model and use this to initialize the set of real sequences. The rest of the real sequences are randomly generated using Python's random package. Using the EM algorithm outlined in [18], the p, q, μ transition matrices of the real sequences generated by Python's random module are maximized starting from 6 hidden states. Then, a subset of the maximized p, q, μ matrices of the real sequences are used to simulate more coin flip sequences, which we refer to as "generated deepfakes" data. Post-generation, we increase the hidden states to 7 and re-generate new p, q, μ models of the real sequences, while generating the p, μ matrices of the generated and fake sequences following the same procedure as outlined above. The algorithm 2 describes how to produce real, generated, and fake sequences. Note that fake sequences are created by hand to mimic coin flips as realistic as possible. Here, we present an algorithm to generate and analyze sequences of coin flips as realistically as possible. For the training portion of the MOM, we initially consider a hidden layer consisting of six states. After 100 trials running against sequences, the MOM exhibits the highest overall accuracy, with an impressive 92.27%. It performs exceptionally well on a Bernoulli Generation algorithm (99.82%), GAN (97.25%), and Real (98.76%) sequences, showing that it is highly effective in generating most types of sequences. However, its accuracy on MOM sequences is lower (76.59%), suggesting some difficulty in generating sequences of its own type which shows how strong the MOM generation is. While the model generally performs well, the higher standard deviation for MOM sequences (13.53) indicates variability in its performance for this category. These results indicate that MOM is not only highly effective at distinguishing between real and fake

Table 1

Performances of the classification methods on each type of sequence

	Sequence Type					
	Simulator(%)	GAN(%)	Handwritten Seq.(%)	MOM(%)	Real(%)	Overall(%)
SVM						
Degree 1						
Accuracy	53.31	73.89	60.98	50.1	51.09	47.42
Standard deviation	0.05	0.02	0.05	0.03	0.08	0.06
Degree 2						
Accuracy	53.32	71.33	69.33	50.4	58.81	52.7
Standard deviation	0.05	0.02	0.08	0.03	0.05	0.01
Degree 3						
Accuracy	47.43	75	70.06	51.5	50.96	49.34
Standard deviation	0.06	0.04	0.06	0.01	0.01	0.01
Degree 5						
Accuracy	51.82	74.27	71.19	48.6	49.2	50.88
Standard deviation	0.03	0.07	0.05	0.04	0.02	0.01
Degree 7						
Accuracy	52.59	74.63	52.59	48.9	49.67	50.83
Standard deviation	0.04	0.04	0.03	0.03	0.02	0.01
Degree 10						
Accuracy	49.26	53.29	51.09	47.1	49.7	51.82
Standard deviation	0.01	0.02	0.01	0.05	0.02	0.01
GAN						
Accuracy	6.18	54.96	74.64	7.36	74.33	54.88
Standard deviation	4.89	9.41	5.91	4.42	5.11	2.87
Particle filtering						
Accuracy	86.86	80.67	90.88	73.67	87.96	86.32
Standard deviation	0.025	0.3	0.012	0.024	0.018	0.010
MOM						
Accuracy	99.82	97.25	89.29	76.59	98.76	92.27
Standard deviation	0.78	3.89	2.43e-13	13.53	2.05	2.93

sequences, but also particularly strong at deepfake detection, especially compared to GAN. Table 1 provides the results of the performances of each classification method against each type of sequence, as well as the overall accuracy of each method.

5.1. Human Baseline Mini-Study

To provide a baseline for comparison with machine learning methods, we conducted a small study observing human performance on the coin flip discrimination task. A total of 83 respondents were presented with 30 binary sequences: 10 *real*, 10 *handwritten*, and 10 *MOM generated deepfakes*. For each sequence, respondents were asked to classify it as real, handwritten, or deepfake.

Figure 4 shows the distribution of total quiz scores. The mean score was 11/30 (median = 11), only slightly above chance performance. The majority of participants only scored between 10 and 17, with no score being higher than 17, and the lowest score being 4.

Table 2

Confusion matrix of the aggregate quiz results

True/predicted	Predicted Real	Predicted Handwritten	Predicted Deepfake
True Real	320	260	250
True Handwritten	236	333	261
True Deepfake	310	252	268

The aggregate classification results are summarized in the confusion matrix Table 2. Each row corresponds to the true sequence type, and each column corresponds to the human classification. The rows each sum to 830, which reflects the 10 sequences of each type evaluated by the 83 respondents.

Notice the emergence of several patterns. Respondents were most successful at identifying human-written fakes (around 43.3% accuracy), which suggests that such sequences contain detectable artifacts to the human eye. In contrast, performance was much poorer on distinguishing real from deepfake sequences: only around 40.2% of real sequences were correctly identified, with nearly as many (around 31.4%) misclassified as deepfakes. Similarly, only around 35.2% of deepfakes were correctly labeled, with many misclassified as real (38.1%).

In the end, participants did perform above chance but far from reliably so. Their relative success at spotting handwritten fakes was contrasted with their near chance accuracy in distinguishing real sequences from deepfakes. Here, we draw the conclusion that the human eye is poorly suited for detecting algorithmically generated randomness, which emphasizes the value of the existence of probabilistic and machine learning methods for deepfake detection.

6. Conclusions and Future Work

Based on our comparative analysis, several key insights emerge regarding the creation and detection of deepfakes using different classification methods. The GAN discriminator, while moderately effective, demonstrates significant variability in its ability to detect fake sequences, particularly handwritten ones. Its overall accuracy drops considerably when tested against all types of fake sequences, indicating limitations in generalizability and robustness. This suggests that while GANs can generate realistic sequences, their discriminators require further refinement to reliably distinguish between real and fake data. The SVM's performance improves with the degree of the polynomial to a point, achieving the highest accuracy with a degree of 5 for handwritten sequences. However, its performance declines sharply with higher degrees and remains relatively stable but not particularly high when tested against all types of fake sequences. This indicates that while SVMs can be fine-tuned for specific types of deepfake detection, their overall efficacy across diverse fake sequences is limited. The particle filtering method shows impressive accuracy and consistency in classifying both handwritten and all types of fake sequences. Its high accuracy and low variability underscore its potential reliability and effectiveness in practical applications involving sequence analysis and classification. This method demonstrates robustness in detecting deepfakes generated by various methods, making it a valuable tool in the fight against deepfake fraud. MOM outperforms the other methods significantly, achieving near-perfect accuracy for both real and handwritten sequences and maintaining high performance against all types of fake sequences. Its minimal performance variability and consistently high accuracy highlight its robustness and efficacy in distinguishing between real and fake sequences. This underscores MOM's potential as a leading approach for deepfake detection.

In summary, while GAN and SVM offer some utility in deepfake detection, their performance is less reliable and variable. Particle filtering shows robust performance, and MOM stands out as the most effective method, demonstrating high accuracy and consistency. Future work should focus on enhancing the robustness and generalizability of GANs and SVMs, exploring the integration of particle filtering and MOM techniques, and developing new methods to improve deepfake detection accuracy further. Additionally, research should consider the evolving complexity of deepfake generation techniques to ensure detection methods remain effective against increasingly sophisticated fakes. Further exploration into hybrid models combining strengths from multiple techniques could also provide more comprehensive solutions for deepfake detection.

References

- [1] Er Aarti. Generative adversarial networks and their variants. In *Generative Adversarial Networks for Image-to-Image Translation*, pages 59–80. Academic Press, 2021.

- [2] Ashutosh Baheti et al. Just say no: Analyzing the stance of neural dialogue generation in offensive contexts. *arXiv preprint arXiv:2108.11830*, 2021.
- [3] David J. Ballantyne, Hubert Y. Chan, and Michael A. Kouritzin. Novel branching particle method for tracking. In *Signal and Data Processing of Small Targets 2000*, volume 4048. SPIE, 2000.
- [4] Carmen Batanero and Ernesto Sanchez. What is the nature of high school students' conceptions and misconceptions about probability? In *Exploring Probability in School: Challenges for Teaching and Learning*, pages 241–266. Springer US, Boston, MA, 2005.
- [5] Luke A. Bauer and Vincent Bindschaedler. Generative models for security: Attacks, defenses, and opportunities. *arXiv preprint arXiv:2107.10139*, 2021.
- [6] Olivier Cappé, Simon J. Godsill, and Eric Moulines. An overview of existing methods and recent advances in sequential monte carlo. *Proceedings of the IEEE*, 95(5):899–924, 2007.
- [7] Dan Crisan and Terry Lyons. Non-linear filtering and measure-valued processes. *Probability Theory and Related Fields*, 109(2):217–244, 1997.
- [8] Randal Douc and Olivier Cappé. Comparison of resampling schemes for particle filtering. In *ISPA 2005. Proceedings of the 4th International Symposium on Image and Signal Processing and Analysis*. IEEE, 2005.
- [9] Arnaud Doucet, Nando de Freitas, and Neil Gordon. *Sequential Monte Carlo Methods in Practice*. Springer, 2001.
- [10] Urs Fischbacher and Franziska Föllmi-Heusi. Lies in disguise—an experimental study on cheating. *Journal of the European Economic Association*, 11(3):525–547, 2013.
- [11] Simon Gächter and Jonathan F. Schulz. Intrinsic honesty and the prevalence of rule violations across societies. *Nature*, 531(7595):496–499, 2016.
- [12] Ian Goodfellow et al. Generative adversarial nets. In *Advances in Neural Information Processing Systems 27*, 2014.
- [13] Ian Goodfellow et al. Generative adversarial networks. *Communications of the ACM*, 63(11):139–144, 2020.
- [14] Jeroen D. Hol, Thomas B. Schön, and Fredrik Gustafsson. On resampling algorithms for particle filters. In *2006 IEEE Non-linear Statistical Signal Processing Workshop*. IEEE, 2006.
- [15] Daniel Houser, Stefan Vetter, and Joachim Winter. Fairness and cheating. *European Economic Review*, 56(8):1645–1655, 2012.
- [16] Michael A. Kouritzin. Convergence rates for residual branching particle filters. *Journal of Mathematical Analysis and Applications*, 449(2):1053–1093, 2017.
- [17] Michael A. Kouritzin. Residual and stratified branching particle filters. *Computational Statistics & Data Analysis*, 111:145–165, 2017.
- [18] Michael A. Kouritzin. Markov observation models and deepfakes. *Mathematics*, 13:2128, 2025.
- [19] Michael A. Kouritzin et al. On detecting fake coin flip sequences. In *Markov Processes and Related Topics: A Festschrift for Thomas G. Kurtz*, pages 107–122. Institute of Mathematical Statistics, 2008.
- [20] Michael A. Kouritzin, Fraser Newton, and Biao Wu. A flexible real-time algorithm for simulating correlated random fields and its properties. *J. Math. Statist.*, 13(3):197–208, 2017.
- [21] Shrey Modi and Mohammed Husain Bohara. Facial emotion recognition using convolution neural network. In *2021 5th International Conference on Intelligent Computing and Control Systems (ICICCS)*. IEEE, 2021.
- [22] Pierre Del Moral and Laurent Miclo. Branching and interacting particle systems approximations of feynman-kac formulae with applications to non-linear filtering. In *Séminaire de probabilités XXXIV*, pages 1–145. Springer, Berlin, Heidelberg, 2000.
- [23] Lawrence M. Murray, Anthony Lee, and Pierre E. Jacob. Parallel resampling in the particle filter. *Journal of Computational and Graphical Statistics*, 25(3):789–805, 2016.
- [24] Augustus Odena, Christopher Olah, and Jonathon Shlens. Conditional image synthesis with auxiliary classifier gans. In *International Conference on Machine Learning*. PMLR, 2017.
- [25] Vishwa S. Parekh and Michael A. Jacobs. Deep learning and radiomics in precision medicine. *Expert Review of Precision Medicine and Drug Development*, 4(2):59–72, 2019.
- [26] Dhruvi Patel et al. Deepfake creation and detection using lstm, resnext. In *Intelligent Data Communication Technologies and Internet of Things: Proceedings of ICICI 2021*, pages 1039–1051, Singapore, 2022. Springer Nature Singapore.
- [27] Alec Radford, Luke Metz, and Soumith Chintala. Unsupervised representation learning with deep convolutional generative adversarial networks. *arXiv preprint arXiv:1511.06434*, 2015.
- [28] Susmita Ray. A quick review of machine learning algorithms. In *2019 International Conference on Machine Learning, Big Data, Cloud and Parallel Computing (COMITCon)*. IEEE, 2019.
- [29] Amy Renelle, Stephanie Budgett, and Egan Chernoff. Making heads and tails of generation loss: A timeless tale of folk randomness. In *Proceedings of the Eleventh International Conference on Teaching Statistics*. International Association for Statistical Education, 2023.
- [30] P. Révész. Strong theorems on coin tossing. In *Proc. 1978 International Congress of Mathematicians (Helsinki)*, pages 749–754, 1980.
- [31] Iqbal H. Sarker. Ai-based modeling: Techniques, applications and research issues towards automation, intelligent and smart systems. *SN Computer Science*, 3(2):158, 2022.
- [32] M. F. Schilling. The longest run of heads. *The College Mathematics Journal*, 21(3):196–207, 1990.
- [33] Irene Solaiman et al. Release strategies and the social impacts of language models. *arXiv preprint arXiv:1908.09203*, 2019.
- [34] Tom Taulli. The impact on major industries: A look at music, education, journalism, gaming, healthcare, and finance. In *Generative AI: How ChatGPT and Other AI Tools Will Revolutionize Business*, pages 175–188. Apress, Berkeley, CA, 2023.
- [35] Rusheek Taviti et al. Detecting deepfakes with resnext and lstm: An enhanced feature extraction and classification framework. In *2023 International Conference on Signal Processing, Computation, Electronics, Power and Telecommunication (IConSCEPT)*. IEEE, 2023.
- [36] Carl Vondrick, Hamed Pirsiavash, and Antonio Torralba. Generating videos with scene dynamics. In *Advances in Neural Information Processing Systems 29*, 2016.
- [37] Mika Westerlund. The emergence of deepfake technology: A review. *Technology Innovation Management Review*, 9(11), 2019.
- [38] Jie Xiong. *An Introduction to Stochastic Filtering Theory*. Oxford University Press, 2008.

7. Algorithms

Algorithm 1: GAN Training Process for Coin Flip Sequences

Data: Real coin flip sequences

Input: Initialize generator G and discriminator D with random weights

Function $\text{GAN}(G, D, \text{epochs}, \text{batch_size})$:

```
    for epoch = 1 to epochs do
        # Train Generator
        # Prepare points in latent space as input for the generator
         $z = \text{generate\_latent\_points}(\text{batch\_size})$ 
         $y_{\text{gan}} = 1s$  # Create inverted labels for the fake samples
        # Train Discriminator
        for each batch do
            # Get real coin flip sequences
             $X_{\text{real}}, y_{\text{real}} = \text{generate\_real\_samples}(\text{batch\_size})$ 
            # Generate deep fake coin flip sequences
             $z = \text{generate\_latent\_points}(\text{batch\_size})$ 
             $X_{\text{GAN}}, y_{\text{GAN}} = G(z), 1s$ 
            # Get MOM deep fake coin flip sequences  $X_{\text{MOM}}$  and labels  $y_{\text{MOM}} = 2$ 
            # Get handwritten fake coin flip sequences  $X_{\text{hand fake}}$  and labels  $y_{\text{hand fake}} = 3$ 
            # Get simulator deep fake coin flip sequences  $X_{\text{simulator}}$  and labels  $y_{\text{simulator}} = 4$ 
            # Train discriminator on real and fake samples
             $d_{\text{loss\_real}} = D.\text{train\_on\_batch}(X_{\text{real}}, y_{\text{real}})$ 
             $d_{\text{loss\_GAN}} = D.\text{train\_on\_batch}(X_{\text{GAN}}, y_{\text{GAN}})$ 
             $d_{\text{loss\_MOM}} = D.\text{train\_on\_batch}(X_{\text{MOM}}, y_{\text{MOM}})$ 
             $d_{\text{loss\_hand fake}} = D.\text{train\_on\_batch}(X_{\text{hand fake}}, y_{\text{hand fake}})$ 
             $d_{\text{loss\_simulator}} = D.\text{train\_on\_batch}(X_{\text{simulator}}, y_{\text{simulator}})$ 
        end
        # Update the generator via the discriminator's error
         $g_{\text{loss}} = \text{GAN}.\text{train\_on\_batch}(z, y_{\text{gan}})$ 
        # Print the progress
        if epoch % 100 == 0 then
            Print "Epoch", epoch,
            Print "Discriminator Loss:", ( $d_{\text{loss\_real}} + d_{\text{loss\_GAN}} + d_{\text{loss\_MOM}} + d_{\text{loss\_hand fake}} + d_{\text{loss\_simulator}}$ ) / 5,
            Print "Generator Loss:",  $g_{\text{loss}}$ 
        end
    end
end
```

Algorithm 2: MOM Training Process

Data: Observations of real and fake coin sequences, Y

Input: Initialize transition probabilities $p_{x \rightarrow x'}, q_{y \rightarrow y'(x)}$ and initial distribution $\mu(x, y)$

Function MOM($p's, q's, \mu's, N, Y$):

for each real training sequence i **do**

forward propagation

$$\pi_0(x, y) = \mu(x, y) \pi_1(x) = \frac{\sum_{x_0 \in E} \sum_{y_0 \in O} \mu(x_0, y_0) p_{x_0 \rightarrow x} q_{y_0 \rightarrow Y_1}}{\sum_x (\sum_{x_0 \in E} \sum_{y_0 \in O} \mu(x_0, y_0) p_{x_0 \rightarrow x} q_{y_0 \rightarrow Y_1})}$$

for $n = 2, 3, \dots, N$ **do**

$$\pi_n(x) = \frac{q_{Y_{n-1} \rightarrow Y_n(x)} \sum_{x_{n-1}} \pi_{n-1}(x_{n-1}) p_{x_{n-1} \rightarrow x}}{\sum_x q_{Y_{n-1} \rightarrow Y_n(x)} \sum_{x_{n-1}} \pi_{n-1}(x_{n-1}) p_{x_{n-1} \rightarrow x}}$$

end

backward propagation

$$\chi_{N-1}(x) = q_{Y_{N-1} \rightarrow Y_n}(x)$$

$$\chi_0(x, y) = \frac{q_{y \rightarrow Y_1}(x)}{\sum_x (\sum_{x_0 \in E} \sum_{y_0 \in O} \mu(x_0, y_0) p_{x_0 \rightarrow x} q_{y_0 \rightarrow Y_1})}$$

for $n = N-1, N-3, \dots, 1$ **do**

$$\chi_n(x) = \frac{q_{Y_n \rightarrow Y_{n+1}}(x)}{\sum_x q_{Y_n \rightarrow Y_{n+1}}(x) \sum_{x_n} \pi_n(x_n) p_{x_n \rightarrow x}}$$

end

Compute $p_{i_{\text{real}}}, q_{i_{\text{real}}}, \mu_{i_{\text{real}}}$ in state s via EM

$$p_{x \rightarrow x'} = \frac{p_{x \rightarrow x'} \left[\sum_y \pi_0(x, y) \chi_0(x', y) + \sum_{n=1}^{N-1} \pi_n(x) \chi_n(x') \right]}{\sum_{x_1} p_{x \rightarrow x_1} \left[\sum_y \pi_0(x, y) \chi_0(x_1, y) + \sum_{n=1}^{N-1} \pi_n(x) \chi_n(x_1) \right]}$$
$$q_{y \rightarrow y'}(x) = \frac{\sum_{\xi} p_{\xi \rightarrow x} \left[1_{Y_1=y'} \chi_0(x, y) \pi_0(\xi, y) + \sum_{n=1}^{N-1} 1_{Y_n=y, Y_{n+1}=y'} \chi_n(x) \pi_n(\xi) \right]}{\sum_{\xi} p_{\xi \rightarrow x} \left[\chi_0(x, y) \pi_0(\xi, y) + \sum_{n=1}^{N-1} 1_{Y_n=y} \chi_n(x) \pi_n(\xi) \right]}$$
$$\mu(x, y) = \frac{\mu(x, y) \sum_{x_1} \chi_0(x_1, y) p_{x \rightarrow x_1}}{\sum_{\xi} \sum_{\theta} \mu(\xi, \theta) \sum_{x_1} \chi_0(x_1, \theta) p_{\xi \rightarrow x_1}}$$

Simulate coin sequence j generated using $p_{i_{\text{real}}}, q_{i_{\text{real}}}, \mu_{i_{\text{real}}}$

for each model $p_{i_{\text{real}}}, q_{i_{\text{real}}}, \mu_{i_{\text{real}}}$ **do**

 | Compute recursive likelihood between input sequence and model

end

Compare recursive likelihoods to classify the sequence

Assign labels based on highest recursive likelihood

end

Raise state dimension to $s + 1$ from state s

for each real training sequence i **do**

 | **Re-compute** Final estimates of $p_{i_{\text{real}}}, q_{i_{\text{real}}}, \mu_{i_{\text{real}}}$ in state $s + 1$ via EM

end

for other sequences (MOM, GAN, handwritten, simulator) **do**

 | **Compute** recursive likelihoods and estimate p, q, μ in state $s + 1$ via EM

end

end

Algorithm 3: Branching Algorithm

Function Branching(X_0, L_0N, T, r):**for** $t = 1$ to T **do** *Evolve particles independently* $(X_{t-1}^j, L_{t-1}^j) = (\hat{X}_t^j, \hat{L}_t^j)$ Estimate σ_t by $S_t^N = \frac{1}{N} \sum_{j=1}^{N_{t-1}} \hat{L}_t^j \delta_{\hat{X}_t^j}$ *Calculate average weight* $A_t = S_t^N(1)$ *Check which particles to branch* $m = 0$ **for** $j = 1$ to N_{t-1} **do** **if** $\hat{L}_t^j \in (\frac{1}{r_t} A_t, r_t A_t)$ **then** *Move non-branched particles to final vector* $(X_t^{j-m}, L_t^{j-m}) = (\hat{X}_t^j, \hat{L}_t^j)$ **end** **else** $m = m + 1$ $(X_t^m, L_t^m) = (\hat{X}_t^j, \hat{L}_t^j)$ **end** **end** *Branching part of the algorithm* $N_t = m$ Simulate $\{V_t^j\}_{j=m+1}^{N_{t-1}}$ with $V_t^j \sim [\frac{j-m-1}{N_{t-1}-m}, \frac{j-m}{N_{t-1}-m}]$ -Uniform Let p be a random permutation of $\{m+1, m+2 \dots N_{t-1}\}$ $U_t^j = V_t^{p(j)}$ **for** $j = m+1$ to N_{t-1} **do** $N_t^j = \lfloor \frac{\hat{L}_t^{j-l}}{A_t} \rfloor + 1$
 $\{U_t^j \leq (\frac{L_t^{j-l}}{A_t} - \lfloor \frac{L_t^{j-l}}{A_t} \rfloor)\}$ **for** $k = 1$ to N_t^j **do** $(X_t^{N_t+k}, L_t^{N_t+k}) = (\hat{X}_t^{j-l}, A_t)$ **end** $N_t = N_t + N_t^j$ **end****end****end**

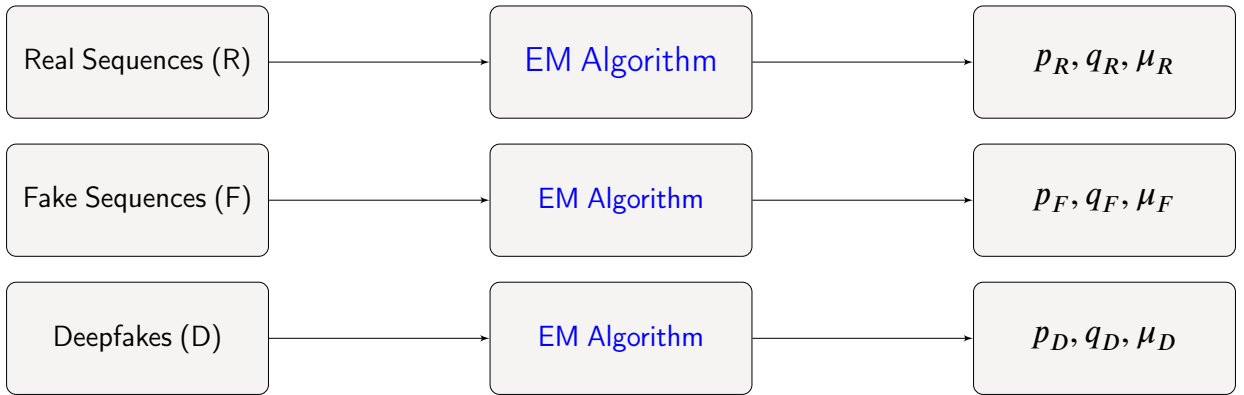


Figure 1: Learning MOM parameters

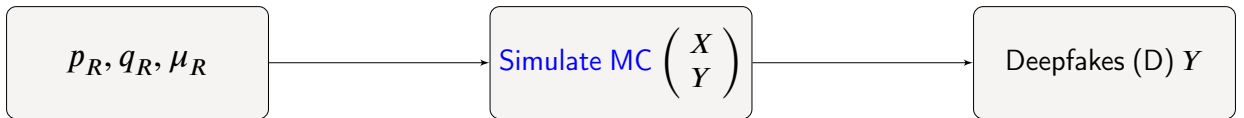


Figure 2: Generation in MOM

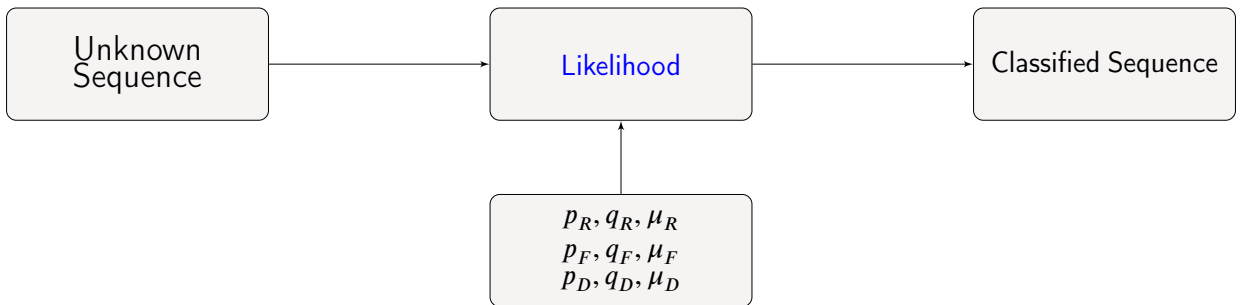


Figure 3: Discriminator in MOM model

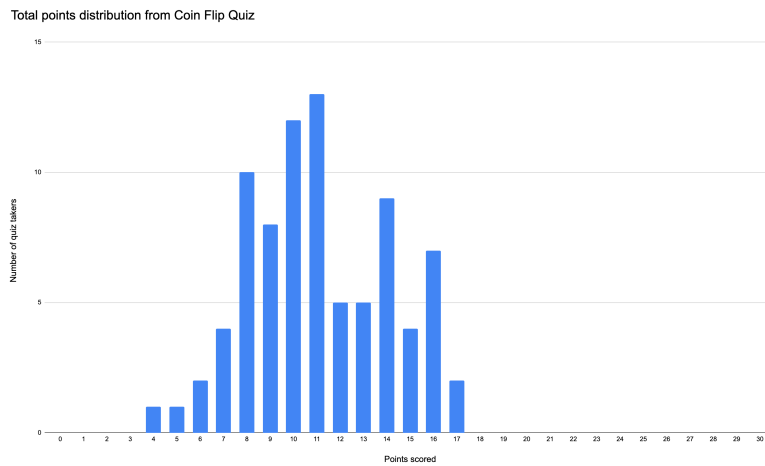


Figure 4: Distribution of the results of the coin flip quiz