

# SituFont: A Just-in-Time Adaptive Intervention System for Enhancing Mobile Readability in Situational Visual Impairments

KUN YUE\*, Tsinghua University, China

MINGSHAN ZHANG\*, Tsinghua University, China

JINGRUO CHEN\*, Cornell University, USA

CHUN YU, Tsinghua University, China

KEXIN NIE, The University of Sydney, Australia

ZHIQI GAO, Nankai University, China

JINGHAN YANG, Tsinghua University, China

CHEN LIANG, The Hong Kong University of Science and Technology (Guangzhou), China

YUANCHUN SHI, Tsinghua University, China

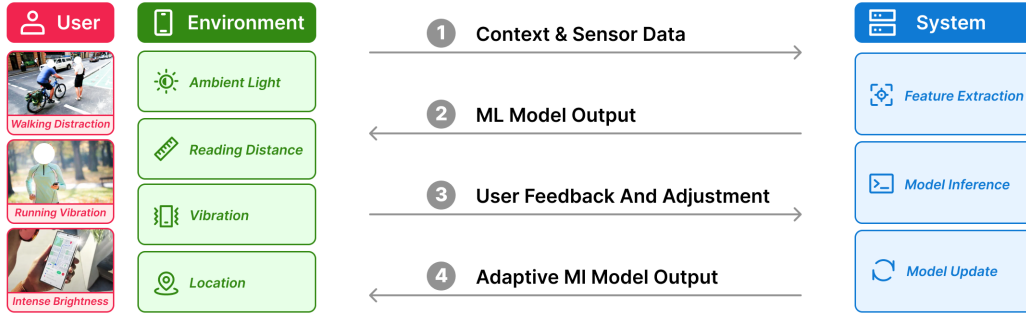


Fig. 1. The SituFont system dynamically adapts font parameters based on user context and environmental conditions. The process involves four steps: (1) collecting context and sensor data, (2) generating ML model output, (3) incorporating user feedback for font parameters adjustments, and (4) producing adaptive model output for continuous improvement.

Situational visual impairments (SVIs) significantly impact mobile readability, causing user discomfort and hindering information access. This paper introduces SituFont, a novel just-in-time adaptive intervention (JITAI) system designed to enhance mobile text readability by semi-automatically adjusting font parameters in response to real-time contextual changes. Leveraging smartphone

\*These authors contributed equally to this research.

Authors' addresses: Kun Yue, yuek20@mails.tsinghua.edu.cn, Tsinghua University, Beijing, China; Mingshan Zhang, Tsinghua University, Beijing, China; Jingruo Chen, jc3564@cornell.edu, Cornell University, Ithaca, New York, USA; Chun Yu, Tsinghua University, Beijing, China; Kexin Nie, The University of Sydney, Sydney, Australia; Zhiqi Gao, Nankai University, Tianjin, China; Jinghan Yang, Tsinghua University, Beijing, China; Chen Liang, The Hong Kong University of Science and Technology (Guangzhou), Guangzhou, Guangdong, China; Yuanchun Shi, Tsinghua University, Beijing, China.

Permission to make digital or hard copies of all or part of this work for personal or classroom use is granted without fee provided that copies are not made or distributed for profit or commercial advantage and that copies bear this notice and the full citation on the first page. Copyrights for components of this work owned by others than ACM must be honored. Abstracting with credit is permitted. To copy otherwise, or republish, to post on servers or to redistribute to lists, requires prior specific permission and/or a fee. Request permissions from permissions@acm.org.

© 2024 Association for Computing Machinery.

Manuscript submitted to ACM

Manuscript submitted to ACM

1

sensors and a human-in-the-loop approach, SituFont personalizes the reading experience by adapting to individual user preferences, including personal factors such as fatigue and distraction level, and environmental factors like lighting, motion, and location. To inform the design of SituFont, we conducted formative interviews (N=15) to identify key SVI factors affecting readability and controlled experiments (N=18) to quantify the relationship between these factors and optimal text parameters. We then evaluated SituFont's effectiveness through a comparative user study under eight simulated SVI scenarios (N=12), demonstrating its ability to overcome SVIs. Our findings highlight the potential of JITAI systems like SituFont to mitigate the impact of SVIs and enhance mobile accessibility.

CCS Concepts: • **Human-centered computing** → **Empirical studies in HCI**.

Additional Key Words and Phrases: Situational Visual Impairments, Just-in-time adaptive intervention, Human-in-the-loop, Font Parameters, Text Readability

#### ACM Reference Format:

Kun Yue, Mingshan Zhang, Jingruo Chen, Chun Yu, Kexin Nie, Zhiqi Gao, Jinghan Yang, Chen Liang, and Yuanchun Shi. 2024. SituFont: A Just-in-Time Adaptive Intervention System for Enhancing Mobile Readability in Situational Visual Impairments. 1, 1 (October 2024), 30 pages. <https://doi.org/10.1145/nnnnnnn.nnnnnnn>

## 1 INTRODUCTION

Mobile computing introduces unique challenges due to its dynamic and varied usage contexts [51]. Unlike desktop computing, mobile devices are used in diverse environments, often leading to "situationally induced impairments and disabilities" (SIIDs) [51, 58] that hinder user interaction. Specifically, "Situational Visual Impairments" (SVIs) arise from environmental factors like low lighting or user motion, significantly impacting text readability on these devices [35, 46, 47]. This results in a compromised user experience, marked by visual fatigue, distraction, and difficulty processing information [56].

Current solutions for addressing SVIs include manual adjustments [19], such as increasing font size [21], using auditory substitutes [5, 18, 53], and automatic adjustments [19]. However, these methods often lack the contextual adaptability required to cater to diverse user needs in real-time. Traditional approaches in HCI research focus on optimizing user interfaces for specific impairments, but they often fail to account for the dynamic and multifaceted nature of real-world contexts [19]. As a result, there is a need for more comprehensive solutions that can automatically adapt text presentation based on changing environmental conditions and user preferences.

Just-in-Time Adaptive Interventions (JITAI) offer a promising approach to address these challenges. JITAI aims to provide the right support at the right time by continuously adapting to an individual's dynamic context and need [16, 30, 36, 44, 45]. For example, in addressing SVIs, a JITAI system could leverage real-time data from mobile sensors to detect changes in ambient lighting or user motion and automatically adjust text parameters, such as font size or line space, to maintain optimal readability. Furthermore, incorporating a "human-in-the-loop" approach can enhance the personalization and adaptability of JITAI. By integrating user preferences and feedback, as demonstrated in systems like Time2Stop [41], JITAI can dynamically adjust to individual visual needs in real-time, ensuring a comfortable and accessible reading experience across diverse contexts.

Guided by the principles of JITAI and human-in-the-loop systems, this research proposes a novel approach to dynamically enhancing text readability on mobile devices under varying conditions. We introduce SituFont, a system designed to automatically adjust text parameters such as font size, weight, line spacing, and letter spacing based on a user's current context, including factors like movement, lighting, and device orientation. SituFont leverages real-time data to create a personalized reading experience that adapts to the user's environment, ensuring optimal readability in any situation.

The research focuses on three key areas: first, it identifies the primary factors that influence text readability under SVIs through a formative study interviewing 15 participants. Second, it quantifies the relationship between environmental factors and text readability parameters using controlled experiments with 18 participants. Finally, it designs and implements SituFont, a context-aware system that significantly improves text readability by automatically adjusting visual parameters in response to situational changes. Lastly, it evaluated the efficiency and user experience of SituFont with 12 participants using a comparative study under 8 SVI scenarios.

Recognizing that situational obstacles can impact anyone's reading performance, this research suggests that solutions designed for situationally impaired users can benefit a wider audience, including those with disabilities. Adaptive systems like SituFont enhance the overall user experience, regardless of context.

In summary, we contribute:

- Insights from qualitative and quantitative studies identifying key SVI factors affecting text readability.
- The design and implementation of SituFont, a human-in-the-loop JITAI system that personalizes text presentation by automatically adapting to the user's environment.
- A comparative study of SituFont's effectiveness and user experience with traditional display, demonstrating improvements in text readability across simulated SVI scenarios.

## 2 RELATED WORK

### 2.1 Situational Visual Impairments and Overcome

"Situation-induced disorders and disabilities" (SIIDs), introduced by Sears et al. [51], refers to non-traditional usage scenarios where environmental, application-specific, or human factors impair a user's interaction with a system. Sarsenbayeva et al. identified six key factors contributing to such barriers in mobile device usage: ambient temperature [12, 46], ambient light [58], environmental noise [2], user mobility status [10, 26, 34, 49], burden [37, 38], and pressure [26]. These factors disrupt normal user-system interaction by either affecting fine motor control and environmental awareness (e.g., movement, burden, temperature) or impairing information gathering (e.g., light, noise, attention).

The latter category, particularly significant, encompasses "situational visual impairments" (SVIs) – temporary visual difficulties arising from using smart devices under certain conditions, rendering text legibility inadequate [57, 58]. Studies show that movement negatively impacts visual performance, affecting reading comprehension [31, 35, 60, 60]. Similarly, ambient lighting [7, 56] and environmental noise [32, 48] hinder text discernment and cognitive functions.

Besides studying the situational variables for SVI, researchers have also focused on ways to overcome them. For example, "Reading on the Move" poses significant challenges as users cannot solely focus on screens without risking hazards. To address this, various studies have explored compensatory methods using alternative sensory feedback, such as auditory cues, to address the lack of visual attention [5, 23, 60, 65]. While promising, auditory-based approaches can introduce distractions when the auditory channel is occupied, and their linear nature limits versatility [23]. Some approaches also address visual concerns to minimize contextual hazards. For instance, CrashAlert [18] uses depth cameras to provide visual cues about obstacles in the user's path, helping to prevent collisions while reading on the move.

Regarding SVIs caused by ambient lighting, previous work has primarily offered design guidelines. Evans [8] developed a brightness perception model by collecting data on color differentiation under bright lighting, leading to an SVI simulation tool for UI designers. Tigwell [56] studied SVI contexts, causes, and coping strategies, creating a model describing the relationship between environment, devices, and interaction, offering valuable design strategies.

## 2.2 Font Characteristics and Mobile Phone Text Legibility

Addressing SVIs in the context of text information requires an understanding of how font characteristics affect the legibility of smartphone text. Research has shown that factors like font size, weight, line spacing, and character spacing play crucial roles in determining text legibility. For example, larger font sizes generally improve legibility, especially for users with impaired vision, though excessively large fonts can reduce reading efficiency by necessitating more scrolling [20, 21, 68]. Font weight impacts readability; bold fonts are easier to recognize, but overly thick fonts can cause discomfort [4]. Line and character spacing influence layout clarity and the ease of character differentiation [29, 40, 62, 68].

In addition to the aforementioned font characteristics, other factors such as screen size, text orientation, and reading direction also influence text legibility. While larger screens generally facilitate easier reading, research has shown that screen size does not significantly impact reading effectiveness or efficiency [63]. Similarly, text orientation and reading direction can affect legibility, though their impact is often less severe than anticipated [13, 64]. Dynamic text presentation methods like Rapid Serial Visual Presentation and peripheral vision considerations have also been explored as means to improve reading efficiency [15, 33, 59].

Given the diverse factors that influence text legibility, this study narrows its focus to font size, weight, line spacing, and character spacing, which are most directly related to text legibility under SVIs.

## 2.3 Just-in-time Adaptive Interventions with Human in the Loop

Just-in-time adaptive interventions (JITAs) aim to deliver personalized support precisely when it's needed by adapting to an individual's dynamic internal and contextual state [36]. This approach is particularly relevant for addressing situational visual impairments (SVIs), where environmental factors can rapidly and unexpectedly impair an individual's ability to read. While JITAs have shown promise in various health domains [11, 16, 30, 43, 44, 55], their application in addressing SVIs remains relatively unexplored.

JITAs can be broadly categorized as rule-based [6, 14] or AI-based [41, 45]. Rule-based JITAs, such as the FOCUS system for schizophrenia management [6], rely on predefined rules and user input to trigger interventions. In contrast, AI-based JITAs leverage machine learning to personalize interventions based on user behavior data [41, 45]. For example, Matthew et al. developed a random forest model to learn nudge receptiveness using both individualized and contextualized data [45]. Recent systems have also explored incorporating a human-in-the-loop approach within JITAs. For instance, Time2Stop [41] leverages machine learning to identify optimal intervention timings, introduces interventions with transparent AI explanations, and continuously collects user feedback to establish a human-AI loop, refining the intervention model over time. Given that users may have different preferences in adjusting text legibility, integrating user feedback through these human-in-the-loop AI-powered JITAs allows for dynamically adapting to individual visual needs in real time.

Advancements in situational awareness technologies further enhance the potential of JITAs for SVIs. Mobile sensors can collect environmental data such as ambient light and motion [4, 42, 69], while image recognition can provide semantic information about the surroundings, albeit with limitations [9, 52, 54]. Combining these technologies with powerful Large Language Models (LLMs), which excel in text understanding and generation [61], opens up new possibilities for creating context-aware systems for SVIs. These systems can leverage visual and linguistic information to provide personalized interventions, such as automatically adjusting font size or recommending alternative reading materials based on the user's immediate environment and preferences [27, 39, 67].

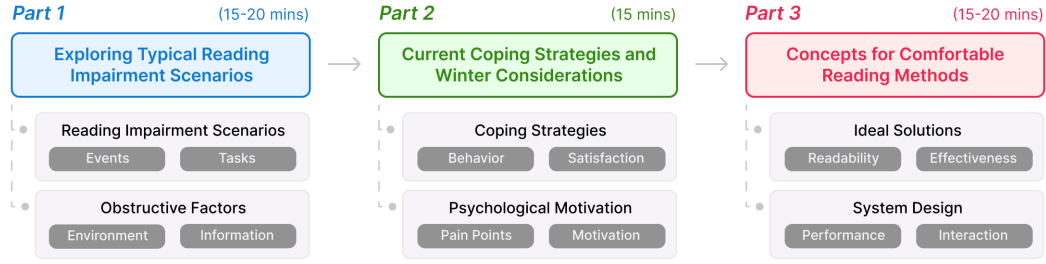


Fig. 2. Semi-structured interview workflow

In conclusion, by integrating JITAIs, human-in-the-loop systems, and advanced situational awareness technologies, we aim to develop a more effective and user-centered solution to address the challenges posed by SVIs in this study.

### 3 FORMATIVE WORK

To explore and validate the feasibility of modeling SVIs based on various contextual factors, we conducted a semi-structured interview study with 15 participants. Participants were recruited through local community outreach, ensuring a diverse sample of individuals in terms of age, occupation, and visual conditions (Table 1). Participants included both students and professionals, aged 19 to 52 years, with varying degrees of myopia, astigmatism, presbyopia, or no vision problems. Each participant was a regular smartphone user with normal or corrected-to-normal vision.

Table 1. User Information on Vision Status and Occupation

ID	Gender	Age	Occupation	Vision Status
P1	Male	52	Public Servant	Myopia 300, Presbyopia 50, wears corrective glasses
P2	Female	50	University Teacher	Presbyopia 100, does not wear glasses daily, wears reading glasses for screens
P3	Female	46	Bank Employee	Normal vision
P4	Male	39	Engineer	Myopia 300, wears corrective glasses
P5	Male	30	Programmer	Myopia 600, wears corrective glasses
P6	Female	28	University Teacher	Myopia 200, wears corrective glasses
P7	Female	24	Bank Employee	Myopia 200, Astigmatism 150, wears corrective glasses
P8	Male	24	PhD Student	Myopia 500, wears corrective glasses
P9	Male	23	Master's Student	Normal vision
P10	Female	22	Master's Student	Myopia 450, wears corrective glasses
P11	Female	21	Undergraduate	Myopia 300, wears corrective glasses
P12	Female	21	Master's Student	Myopia 375, Astigmatism 200, wears corrective glasses
P13	Male	20	Undergraduate	Normal vision
P14	Male	19	Undergraduate	Myopia 600, wears corrective glasses
P15	Female	19	Undergraduate	Normal vision

Each interview session lasts 40 to 60 minutes (figure 2). During the session, participants were first introduced to the concept of SVIs. They were then asked to describe their experiences with SVIs, the factors that influenced these experiences, and the strategies they employed to overcome these challenges. Finally, participants were asked to suggest features and improvements that could enhance reading comfort under such conditions.

### 3.1 Findings

The interview data were analyzed using a thematic analysis approach[86, 87], leading to the identification of key themes and insights regarding the nature of SVIs, existing coping strategies, and user expectations for adaptive systems.

*3.1.1 Situational Visual Impairments and Influencing Factors.* All participants (N=15) acknowledged encountering SVIs in their daily lives. Based on their responses, five typical reading impairment situations were identified, each presenting unique challenges.

**Reading while in motion** This scenario, particularly common during walking (11/15 participants) and running (9/15 participants), significantly impaired reading. Movement-induced vibration blurred the text, making recognition difficult (P3, P6, P8-9, P13, P15), often causing dizziness (P8, P10, P13) and longer reading times (P6, P12, P14-15). While some participants, like P4, mentioned that reading while walking required attention to surroundings, making it harder to concentrate on the text, others, such as P1, P5, and P11, avoided reading while running due to the difficulty of interaction.

**Reading while riding in a car** All participants (N=15) mentioned riding in cars as a typical reading-impaired situation, particularly during daily commutes (P6, P7, P10). The movement of the vehicle, especially in private cars, made it difficult to focus on the screen, often leading to motion sickness (P2, P7, P10, P12). Eight participants noted differences in reading experiences depending on the type of vehicle, with reading in cars being the most uncomfortable, followed by buses, and reading on the subway being somewhat more manageable (P15).

**Reading in strong light** Lighting conditions also played a significant role in impairing reading ability. Participants often struggled with reading in strong light, especially outdoors. Six participants (P1-2, P10-11, P13-14) encountered SVIs due to strong sunlight, which made adjusting screen brightness insufficient. “Sometimes when I’m outside, the sunlight is so strong that even when I max out the brightness, I can barely see anything on the screen” (P12).

**Reading at inappropriate viewing distances** Fixed or inappropriate viewing distances were another challenge, particularly in situations where participants could not easily adjust their position relative to the screen. This was particularly noted in situations like driving, where the phone was mounted at a fixed distance (P5), or in crowded subways, where participants (P13) struggled to hold their phones at the right distance due to lack of space.

**Reading inefficiency due to personal factors** SVIs were also linked to personal factors, such as visual acuity, comprehension ability, and concentration. For instance, participants with visual impairments (9/11) mentioned struggles with reading when not wearing corrective glasses, especially in situations like before bed (P4, P6, P7, P10, P11, P12). Issues related to comprehension were highlighted by students (P8, P14), who noted increased visual fatigue when reading complex or lengthy texts. Concentration issues, such as distractions or multitasking, were also mentioned (P3, P10, P13).

*3.1.2 Strategies to Overcome SVIs.* The most common strategy adopted by participants was **adjusting the reading distance**, though this often led to discomfort. “I find myself constantly moving my phone closer or farther away, trying to find that sweet spot where I can actually see clearly. But it’s tiring, and after a while, my neck starts hurting” (P6). This strategy, while effective to some extent, often resulted in physical strain, particularly during prolonged reading sessions.

Another strategy mentioned was the **use of auditory substitutes**. Some participants (P8, P10, P13, P15) mentioned using voice assistants or text-to-speech functions as a way to bypass visual challenges. However, this method can be inefficient or inapplicable. “When I’m in a situation where I just can’t read, like if I’m driving, I’ll use my phone’s voice

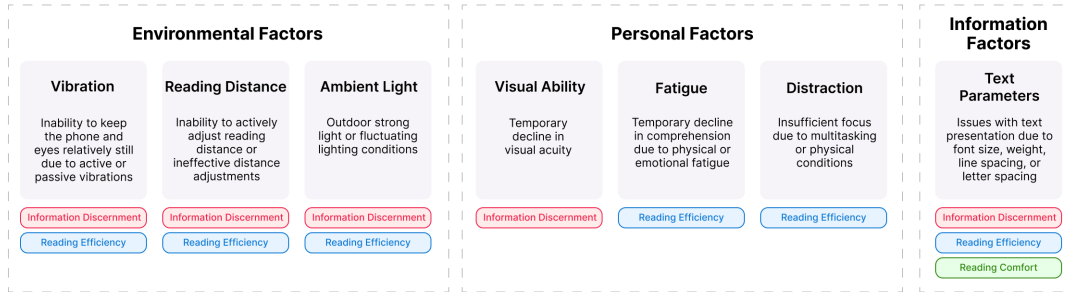


Fig. 3. Situational Visual Impairments Factors

assistant to read texts aloud. But it's not always efficient, especially if the text is long or complicated" (P13). While this method allowed participants to continue consuming information without relying on visual input, it was not always perceived as a suitable alternative, as participants like P9 and P15 noted the inconvenience of using voice assistants in noisy environments or when privacy was a concern.

**Using larger fonts** was another strategy mentioned by all participants (N=15), though it was not universally favored. "I sometimes make the text bigger, but then I have to scroll a lot more, and it messes up the page layout. It's not ideal, but it's better than not being able to read at all" (P10). Younger participants (8/15) expressed dissatisfaction with how larger fonts disrupted page layout, required more frequent scrolling, and reduced the amount of information visible on the screen at any one time. The oldest participant (P1) noted that even with the largest and boldest font settings, reading still posed challenges, particularly in situations where vision naturally deteriorates with age.

Notably, participants expressed a general **reluctance to manually adjust text parameters**, citing inconvenience and time consumption as the primary reasons. "Honestly, I don't want to fiddle with settings every time I'm in a new situation. It's just too much hassle. I wish my phone could just figure it out for me" (P8). This feedback suggests a strong preference for automated systems that can adapt text parameters dynamically based on the user's current context.

### 3.2 Design Implications

**Contextual Awareness and Automated Adaptation** Participants strongly preferred systems that automatically adapt to their reading contexts. P11's desire for a phone that "just knows" and adjusts text accordingly, coupled with the general reluctance to manually adjust settings, highlights this preference. Participants' reluctance to manually adjust settings, also exemplifies this desire for automated, context-aware systems. Integrating sensors (e.g., ambient light sensors, accelerometers) to detect environmental conditions (lighting, motion, vibration) is essential. This real-time data enables dynamic adjustment of text parameters (font size, contrast, brightness) for optimal legibility in various situations, including reading while in motion or under challenging lighting.

**Personalization and User Agency** Participants desire user control and personalization. P2's comment, "Everyone's eyes are different, and what works for one person might not work for another," highlights the need for customizable settings. Adaptive systems should allow users to define their individual preferences for text presentation, including font size, style, and spacing. These preferences should be stored and automatically applied across different contexts. Furthermore, systems should provide multiple levels of adaptation intensity, allowing users to choose between subtle adjustments or more pronounced changes based on the severity of their SVI and individual preferences.

**Addressing Limitations of Current Coping Strategies** Participants employed various strategies to manage SVIs (e.g., adjusting reading distance, using auditory substitutes, increasing font size), but these often proved inadequate. For example, adjusting reading distance often led to physical discomfort ("I find myself constantly moving my phone closer or farther away..after a while, my neck starts hurting," P6). Increasing font size, while helpful, disrupted page layout and increased scrolling. These limitations underscore the need for more sophisticated adaptation methods. Effective personalized solutions must consider the interplay of environmental (lighting, motion, vibration), personal (visual acuity, age), and informational (text complexity, length) factors.

**Simplified Interaction and Reduced Cognitive Load** Participants expressed frustration with the complexity of existing text adjustment mechanisms. P14's comment, "Sometimes I just don't bother because it takes too long to find the right settings," underscores the need for simplified interaction. Adaptive systems should prioritize ease of use and minimize the cognitive load required to adjust text parameters.

#### 4 EXPLORATORY STUDY

The formative study, focusing on SVI factors (figure 3), highlighted the need for contextually adaptive, personalized readability solutions. While initial insights were qualitative, quantitative validation is crucial for developing effective JITAI systems that address real-world complexities and the "cold-start" challenge [41]. Our controlled experiment investigated the correlation between environmental factors and legible text parameters, along with the impact of situational and individual differences on readability. To achieve this, the following research questions were explored:

- RQ1: How do environmental factors, such as light intensity, vibration, and reading distance, correlate with adjustments in text parameters, including font size, font weight, line spacing, and character spacing?
- RQ2: How do readability requirements differ across varying situational contexts, specifically under different light levels and vibration intensities?
- RQ3: To what extent do legibility needs vary among individuals, and how do these individual differences influence preferences for customizable text parameters, such as font size, font weight, line spacing, and character spacing?

##### 4.1 Experimental Design and Procedure

We recruited 18 university students aged 18 to 25 with normal or corrected vision. Each participant was exposed to six different scenarios, combining various levels of light intensity, vibration, and movement states (standing, walking, running) (Table 2). The second to sixth scenarios were designed to replicate real-world situations where SVIs are likely to occur. Detailed experimental design, procedure and data collection process can be found in Appendix A. Participants

Table 2. Experimental Scenarios

ID	Scenario	Motion State	Light Level	Vibration Level
1	Indoor Corridor	Standing	Low	Low
2	Indoor Corridor	Walking	Low	Medium
3	Indoor Corridor	Running	Low	High
4	Outdoor Playground	Standing	High	Low
5	Outdoor Playground	Walking	High	Medium
6	Outdoor Playground	Running	High	High

interacted with a mobile application that allowed them to adjust text parameters (font size, font weight, line spacing,



character spacing) while reading materials of the same length and difficulty level under six environmental conditions. Mobile phone sensors recorded environmental data (light intensity, reading distance, vibration offset) alongside the text adjustments made by participants. A total of 497 valid data sets were collected after data cleaning, averaging 28 sets per participant and 83 sets per scenario. This data was analyzed to establish correlations between environmental factors and the readability adjustments made by participants.

## 4.2 Findings

**Environmental characteristics** Significant differences (Table 3) were observed in light intensity between indoor ( $M = 93.90, SD = 79.66$ ) and outdoor environments ( $M = 41998.37, SD = 26421.78$ ), as well as in motion states, confirmed by three-axis acceleration data across standing ( $X : M = 0.17, SD = 0.10; Y : M = 0.10, SD = 0.07; Z : M = 0.25, SD = 0.18$ ), walking ( $X : M = 0.53, SD = 0.14; Y : M = 0.67, SD = 0.14; Z : M = 0.79, SD = 0.24$ ), and running conditions ( $X : M = 1.48, SD = 0.57; Y : M = 1.48, SD = 0.87; Z : M = 1.65, SD = 0.55$ ). Reading distance remained consistent across scenarios.

Table 3. Variance Analysis Table of Sensor Data Features in 6 Experimental Scenarios

ID	Scenario	X-Axis ( $m/s^2$ )	Y-Axis ( $m/s^2$ )	Z-Axis ( $m/s^2$ )	Light ( $lux$ )	Reading Distance ( $cm$ )
1	Indoor Standing	$0.18 \pm 0.13$	$0.11 \pm 0.08$	$0.26 \pm 0.22$	$111.69 \pm 89.14$	$33.00 \pm 11.46$
2	Indoor Walking	$0.53 \pm 0.15$	$0.65 \pm 0.15$	$0.80 \pm 0.28$	$86.08 \pm 81.86$	$31.84 \pm 9.69$
3	Indoor Running	$1.41 \pm 0.59$	$1.42 \pm 0.85$	$1.58 \pm 0.55$	$82.42 \pm 62.78$	$30.99 \pm 8.73$
4	Outdoor Standing	$0.16 \pm 0.08$	$0.10 \pm 0.05$	$0.24 \pm 0.13$	$51208.67 \pm 27990.79$	$29.96 \pm 10.98$
5	Outdoor Walking	$0.52 \pm 0.14$	$0.68 \pm 0.14$	$0.78 \pm 0.19$	$38263.15 \pm 23249.25$	$30.84 \pm 9.03$
6	Outdoor Running	$1.54 \pm 0.55$	$1.52 \pm 0.90$	$1.70 \pm 0.55$	$36482.24 \pm 25716.72$	$29.33 \pm 8.57$
F Value		261.146	121.825	258.395	125.669	1.496
p Value		0.000**	0.000**	0.000**	0.000**	0.189

\*  $p < 0.05$ , \*\*  $p < 0.01$

Using the Spearman correlation coefficient (Table 4), the study found significant positive correlations between reading distance and font size ( $r = 0.404$ ), font weight ( $r = 0.228$ ), and line spacing ( $r = 0.132$ ). Light intensity was most strongly correlated with font weight ( $r = 0.373$ ) and moderately with font size ( $r = 0.117$ ). Vibration levels correlated positively with font size ( $\bar{r} = 0.360$ ), font weight ( $\bar{r} = 0.239$ ), and line spacing ( $\bar{r} = 0.170$ ). Character spacing showed weak correlations with all environmental factors.

Table 4. Spearman Correlation Coefficients of Environmental Factors and Readable Text Parameters

	Reading Distance	Light Intensity	Vibration Offset		
			X Axis	Y Axis	Z Axis
Font Size	0.404**	0.117**	0.368**	0.333**	0.381**
Font Weight	0.228**	0.373**	0.230**	0.263**	0.225**
Line Spacing	0.132**	-0.038	0.170**	0.168**	0.173**
Letter Spacing	0.057	0.042	-0.036	-0.066	-0.037

\*  $p < 0.05$ , \*\*  $p < 0.01$

**Situational Differences** Analysis of variance (ANOVA) (Table 5) revealed significant differences in legible text parameters across different scenarios, with the exception of character spacing. Font size and font weight were highest during running, followed by walking and standing, indicating that more intense physical activity requires larger and bolder text. Furthermore, outdoor scenarios, characterized by a stronger light, required greater font weight than indoor scenarios. Line spacing also varied significantly, though without a clear pattern related to environmental conditions. These results confirm that readability requirements are highly context-dependent, supporting the need for text adjustment systems that adapt to specific environmental conditions.

Table 5. ANOVA Table of Readable Text Parameters in 6 Experimental Scenarios

ID	Scenario	Font Size ( <i>sp</i> )	Font Weight ( <i>px</i> )	Line Spacing ( <i>em</i> )	Letter Spacing ( <i>em</i> )
1	Indoor Standing	20.60±3.99	0.59±0.65	0.25±0.14	0.10±0.10
2	Indoor Walking	21.29±3.98	0.79±0.76	0.27±0.17	0.08±0.09
3	Indoor Running	23.84±5.31	0.93±0.80	0.29±0.16	0.10±0.09
4	Outdoor Standing	19.28±3.63	0.93±0.79	0.25±0.16	0.09±0.08
5	Outdoor Walking	21.08±3.26	1.04±0.95	0.22±0.13	0.09±0.09
6	Outdoor Running	23.64±4.92	1.30±0.87	0.31±0.14	0.12±0.14
<i>F</i> Value		15.108	7.275	4.666	1.301
<i>p</i> Value		0.000**	0.000**	0.000**	0.262

\*  $p < 0.05$ , \*\*  $p < 0.01$

**Individual Differences** The analysis of individual differences (Table 6) showed that font size and font weight exhibited the most variability, especially in scenarios involving running and strong environmental factors like light and vibration. The standard deviation for font size was particularly high in the indoor running scenario ( $SD = 4.467$ ), and for font weight in outdoor walking ( $SD = 0.827$ ) and running ( $SD = 0.791$ ). Line spacing showed less variability across scenarios, and character spacing differences were only significant in the outdoor running scenario. These findings underline the importance of customizable text parameters to accommodate individual preferences and improve user experience.

Table 6. Standard Deviation Table of Readable Parameters for 18 Participants in 6 Experimental Scenarios

ID	Scenario	Font Size ( <i>sp</i> )	Font Weight ( <i>px</i> )	Line Spacing ( <i>em</i> )	Letter Spacing ( <i>em</i> )
1	Indoor Standing	2.698	0.654	0.138	0.089
2	Indoor Walking	2.940	0.663	0.156	0.077
3	Indoor Running	4.467	0.690	0.157	0.088
4	Outdoor Standing	2.075	0.613	0.134	0.059
5	Outdoor Walking	2.398	0.827	0.127	0.076
6	Outdoor Running	3.796	0.791	0.123	0.131

### 4.3 Design Implications

This experiment explored how environmental factors and individual differences influence legible text parameters. Spearman correlation analysis revealed: (1) **Reading distance** positively correlated with font size, weight, and line spacing (2) **Light intensity** had the strongest positive correlation with font weight, followed by font size, with weak

correlations observed for line spacing and character spacing; (3) **Vibration levels** were positively correlated with font size, font weight, and line spacing, but had a weak correlation with character spacing.

ANOVA demonstrated significant situational differences in legible text parameters. Font size and font weight increased with higher vibration intensity, and outdoor scenarios necessitated greater font weight due to increased light intensity. Line spacing varied significantly across different scenarios, although no clear pattern emerged. Character spacing remained relatively unaffected by environmental changes.

Analyzing individual differences highlighted that font size and font weight exhibited the most variability under conditions of increased vibration and light intensity. These findings validate our formative study's design insights, guiding the development of a just-in-time text adjustment system responsive to both situational and individual needs.

## 5 SITUFONT SYSTEM DESIGN & IMPLEMENTATION

Building on the insights gained from our formative and exploratory study, we developed SituFont—an intelligent font adaptation system designed using the "perception" - "model" - "adaptation" framework [58]. In the sections below, we outline the design (Section 5.1) and implementation (Section 5.2) of the SituFont system.

### 5.1 SituFont System Design Overview

The core components of SituFont include the ML Training Pipeline, the Label Tree of Reading Scenario, and the Human-AI Loop Workflow. Each of these modules plays a key role in the system's font adaptation and effectiveness.

*5.1.1 Machine Learning for Font Parameters Recommendation.* Constructing an ML-driven JITAI system for recommending suitable font parameters involves two steps:

**Initial Model from Group Data** Developing the initial model from the group data has two key objectives. First, it gives the system an initial adjustment capability when the user first interacts with it. Second, it enables the model to be fine-tuned with minimal user data over time, allowing the system to adapt to the user's reading habits. To establish this cold-start initial model, supervised learning is applied using group data collected from an exploratory study. The exploratory study gathered data on adjusting text parameters—such as font size, weight, letter spacing, and line spacing—to suit varying environmental factors like reading distance, light intensity, and phone acceleration, as well as cognitive factors such as distraction, fatigue, or declining vision. In this setup, the text parameters are used as output variables, while the environmental and cognitive factors serve as input features.

**Collecting Data from Users' Daily Usage** Data is collected through the interface shown in the system (figure 5). When users double-tap the screen, a control panel for adjusting text parameters appears near the tapped location to make it easier to adjust settings. While users modify parameters, the system automatically detects reading distance, light intensity, and phone acceleration (Table 7). User's current cognitive factors are collected by prompting them to choose whether there exist any factors related to fatigue, distraction, and temporary decrease in visual ability. Once users click on a blank area of the screen, the data is sent to the backend to be stored in the corresponding contextual dataset, where it is used to train and update the model for future recommendations.

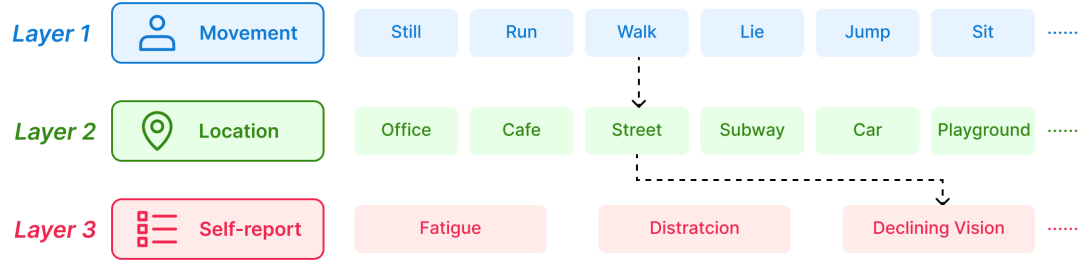


Fig. 4. This figure shows the three-layer label tree with Movement, Location, and Self-report. Arrow indicates the process of selecting scenario labels, combining movement, location, and self-reported factors to define user context.

Table 7. Environmental Sensor Data collected in Situfont

Data Name	Unit	Component and Method	Frequency
Ambient Light	<i>lux</i>	Light Sensor; Direct Call	10 times/sec
Reading Distance	<i>cm</i>	Front Camera; Calculated from pupil distance	10 times/sec
Vibration Offset	<i>m/s<sup>2</sup></i>	Accelerometer; sensorEvent.values[0/1/2] for x/y/z axis	10 times/sec
Font Size	<i>sp</i>	Android function for size after each adjustment	Recorded on upload
Font Weight	<i>px</i>	Android function for weight after each adjustment	Recorded on upload
Line Spacing	<i>em</i>	Android function for spacing after each adjustment	Recorded on upload
Letter Spacing	<i>em</i>	Android function for spacing after each adjustment	Recorded on upload

**5.1.2 Label Tree of Reading Scenario. Label Tree Structure** Based on findings from the exploratory study, we designed a hierarchical data structure for reading context labels (figure 4), categorized as "[Movement/Posture] - [Environmental Scene] - [Personalized Needs]." The system automatically determines the first two layers of context labels by sensing the user's current movement state, environment, and location. However, personalized factors (such as visual ability, fatigue, and attention state) that represent the user's individual conditions, cannot be directly detected by the system. For example, "Has the user's vision changed?", "Is the user feeling fatigued?", and "Is the user focused?" are factors that are difficult for the system to automatically assess. Therefore, the third layer of labels requires the user to manually indicate whether their vision, comprehension, or attention is currently affected.

**Label Tree Functions** The Label Tree effectively distinguishes between different reading environments, facilitating multi-scenario modeling. This ensures that the unique characteristics of small datasets within each environment are preserved, allowing these small datasets to be fine-tuned for maximum impact in their respective scenarios. Moreover, the Label Tree supports context transfer and generalization. When encountering a new environment, the system can select the most similar dataset based on hierarchical labels to obtain an appropriate model.

In summary, the Label Tree design enhances the efficiency of small datasets while reducing the user's burden of adjusting data inputs.

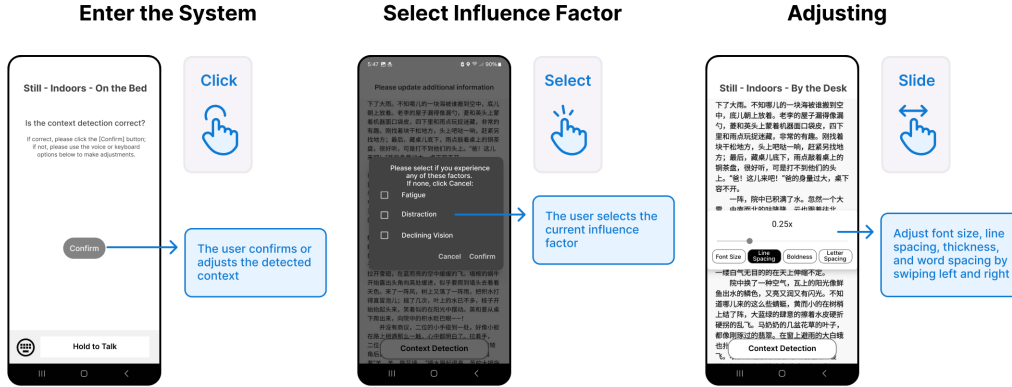


Fig. 5. SituFont User Interface

**5.1.3 Human-AI Loop in SituFont.** When using SituFont, users can perceive the system’s current font adjustments. If the font parameters are not optimal, they can manually adjust the font to better suit the environment. These new adjustments, along with the environmental data, align more closely with the user’s personalized reading needs. The Human-AI Loop accelerates data accumulation and updates the model based on user feedback, enhancing the system’s adaptability.

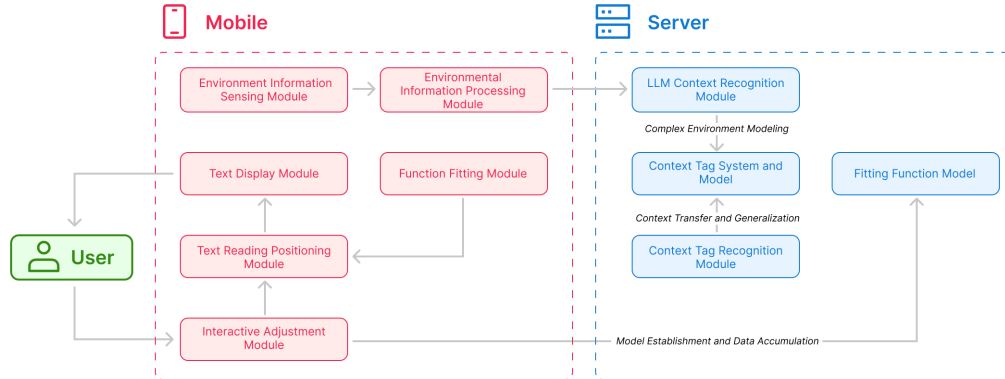
## 5.2 SituFont System Implementation Overview

Based on the system design in Section 5.1, we then introduce the implementation details of SituFont. We instantiated SituFont on Android OS (end-user side) and a server (cloud side), as shown in Figure 6. The SituFont system includes the context sensing module (Section 5.2.1), font adaptation user interface (Section 5.2.2), the ML pipeline (Section 5.2.3) and label tree module (5.2.4).

**5.2.1 Context Sensing.** The contextual detection system is divided into two key components: context recognition for confirming labels and input for the font adjustment model.

For context recognition and label confirmation, the system utilizes several data sources. It determines location based on GPS POI data and visual input from the rear camera using Vision-Language Models (VLMs). Additionally, it assesses the user’s movement state by analyzing 3-axis vibration data through a pre-trained machine-learning model designed to recognize specific movements. Furthermore, by leveraging Large Language Models (LLMs), users can actively describe or modify the current recognized context by typing or using voice input, allowing for more accurate or personalized adjustments to the detected environment.

The font adjustment model relies on various sensor inputs to optimize the reading experience. It monitors ambient light intensity using the mobile phone’s light sensor and takes into account 3-axis vibration data collected from the mobile phone’s accelerometer sensor. The user’s reading distance refers to the distance between their eyes and the screen. To calculate this, MediaPipe’s face recognition functionality is utilized [28], specifically leveraging the face landmarks to determine the proportion of the eyes in the image, which is then converted into the actual reading distance



by factoring in the user’s real interpupillary distance (IPD) before detection. A similar method is used in AngleSizer to detect the distance between two hands [22].

**5.2.2 Adaptive User Interface.** As described in Section 5.1.1 and illustrated in Figure 5, the controls for adjusting text parameters are developed using native Android. During the data collection process, text adjustments are made by dynamically controlling various properties of the TextView in real-time. When the user long-presses the screen for 1 second, the phone briefly vibrates, indicating that the Font Adjustment Model has optimized the font settings based on the current environmental parameters.

**5.2.3 ML Pipeline.** Since Situront utilizes a simple Regression Machine Learning model with a small amount of fit data, the delay for both training and inference is negligible. The data for training and inference is collected directly on the user’s Android mobile phone. Once transmitted to the cloud backend, the model is typically updated or the inference results are returned to the front end within 2 seconds, allowing for prompt font parameter adjustments.

**5.2.4 Label Tree Implementation.** The implementation of the Label Tree consists of two main components: Label Generation and Label Selection. After gathering the context information outlined in Section 5.2.1, the system first uses an LLM to select the most appropriate label from the existing labels stored in the cloud database. If no suitable label is found, or the selected label does not match the user’s current context, the system generates a new label based on the Label Tree Structure described in Section 5.1.2 and the newly provided context information. Once the user confirms the newly generated label, it is stored in the user’s cloud database for future use. The prompts used in Label Generation and Label Selection are listed in Appendix B.

## 6 USER STUDY

To evaluate the impact of Situfont on reading performance, comprehension, and user experience compared to traditional display that allows users to manually adjust font characteristics under varying SVI conditions, we conducted a within-subject study with N=12 participants. The study involved a pre-test that established baseline reading performance under 8 SVI conditions, a 4-day adaptation period followed by experimental sessions where participants engaged in reading tasks using both Situfont and a traditional display under the same simulated SVI conditions (Figure 7).



Fig. 7. User study timeline

Condition	Location	Intense Brightness	High Vibration	Distraction	Fatigue
Task 1	Outdoor	✓	✗	✗	✗
Task 2	Indoor	✗	✗	✓	✗
Task 3	Outdoor	✓	✓	✗	✗
Task 4	Outdoor	✓	✓	✓	✗
Task 5	Indoor	✗	✓	✗	✗
Task 6	Indoor	✗	✗	✗	✓
Task 7	Outdoor	✓	✓	✗	✓
Task 8	Outdoor	✓	✓	✓	✓

Fig. 8. An example order of the eight experiment conditions for comparative study

## 6.1 Tasks

**6.1.1 Pre-test.** Before the adaptation period, participants completed a baseline reading pre-test mirroring the main experimental sessions (Section 3.2) using eight SVI conditions. For each condition, participants read two passages, each approximately 50 characters in length, sourced from the Hanyu Shuiping Kaoshi (HSK) Level 5 examination. The standardized format and difficulty of the HSK, designed to assess non-native Chinese speaker proficiency, ensured ease of comprehension for native speakers while minimizing the likelihood of prior memorization [25]. To ensure accurate monitoring of reading progress, participants were instructed to read the passages aloud, as quickly and accurately as possible while maintaining comprehension, following the methodology employed by Ku [24]. A pre-test questionnaire collected demographics, reading habits, vision details, and experience with reading technologies. These pre-tests were conducted on a traditional display with manual font control.

**6.1.2 Adaptation Period.** Participants used Situfont for four days, engaging with the system in at least three to four different scenarios daily. A daily survey served as a reminder and collected data on their usage context, perceived fatigue and distraction, encountered difficulties, and overall experience. The survey also prompted participants to adjust Situfont settings to their preferences under diverse SVI contexts.

**6.1.3 Experimental Reading Tasks.** After the adaptation period, participants engaged in the main experimental reading tasks. These mirrored the pre-test tasks, with participants reading two new HSK Level 5 passages under each of the eight SVI conditions. They used both Situfont and a traditional display for each condition, with the order of device usage counterbalanced across participants and conditions. Following each passage, they completed a reading comprehension test. After each section, participants filled out surveys regarding their perceived workload. Upon completing all tasks, they also participated in a survey assessing their overall user experience of the app, followed by semi-structured interviews to gather more in-depth feedback.

## 6.2 Conditions

Guided by the literature on factors contributing to SVIs [35, 57, 58] and insights from our formative and exploratory study, The eight SVI conditions (figure 8) were designed to simulate various real-world reading scenarios, manipulating lighting, movement, and cognitive load:

- **Intense Brightness:** Static reading under strong outdoor lighting.
- **Distraction:** Reading while navigating an indoor office environment. The navigating task involves following designated signs: pass yellow signs on the left and orange signs on the right.
- **High Vibration:** Reading while running on a treadmill at a controlled speed. The treadmill speed was set to a moderate jogging pace (6 km/h).
- **Fatigue:** Reading while walking indoors carrying a standardized weight in a backpack and another bag in an indoor office environment. The weight was chosen to induce a moderate level of physical fatigue.
- **Intense Brightness + High Vibration:** Reading while running in an open outdoor area under strong lighting.
- **Intense Brightness + High Vibration + Distraction:** Reading while running and navigating an open outdoor environment under strong lighting. The navigating task follows the same rules in the second condition.
- **Intense Brightness+ High Vibration + Fatigue:** Reading while running in an open outdoor area under strong lighting while carrying a standardized weight in a backpack.
- **Intense Brightness+ High Vibration + Fatigue + Distraction:** Reading while running and navigating an open outdoor area under strong lighting, carrying a standardized weight in a backpack.

## 6.3 Apparatus

Pre- and post-study experiments used a standardized Android phone. While some participants used their own Android devices during the adaptation period, both experimental sessions employed the provided phone, ensuring consistent settings and personalized models via their SituFont accounts. Participants without Android devices used the provided phones throughout the study. Read-aloud tasks were audio/video recorded for later analysis. A Latin square design counterbalanced the presentation order of passages, conditions, and devices.



## 6.4 Measures

We collected the following measures to address the research questions:

RQ1: Does Situfont improve reading goodput compared to traditional displays under varying SVI conditions?

RQ2: Does Situfont improve reading comprehension compared to traditional displays under varying SVI conditions?

RQ3: How do users perceive Situfont’s workload and user experience compared to traditional displays?

*6.4.1 Reading Performance.* Reading performance was assessed through two key metrics: good output and comprehension. Reading goodput, measured in characters per minute (CPM), was calculated by dividing the total number of characters correctly read aloud by the total reading time, following the method described in Ku et al. [24, 66]. The number of characters correctly read aloud and the total reading time were assessed from the audio recordings of the reading sessions. Reading comprehension was measured by the percentage of correctly answered questions in the comprehension test after each reading passage [2, 66].

*6.4.2 User Experience.* Two assessments were conducted: perceived workload (NASA-TLX [17]) after each condition, measuring six dimensions (mental/physical demand, temporal demand, performance, effort, frustration); and user experience (UEQ-S [50], SUS [1]), assessing overall impression after each app condition, measuring six scales (attractiveness, perspicuity, efficiency, dependability, stimulation, novelty) and overall usability, respectively.

*6.4.3 Qualitative feedback.* Post-study semi-structured interviews were conducted to gather in-depth qualitative feedback. These interviews explored participants’ overall experiences with both Situfont and the traditional display, including encountered difficulties, perceived benefits, and comparative preferences. Thematic analysis of the interview transcripts was conducted following the guidelines outlined by Braun and Clarke [3].

## 6.5 Procedure

Participants first completed the pre-test, including the baseline reading tasks under all eight SVI conditions using a traditional display. Then, they began the 4-day adaptation period with Situfont, completing the daily survey. After the adaptation period, they participated in the main experimental sessions, completing the reading tasks under each SVI condition using both Situfont and the traditional display. Questionnaires (NASA-TLX) were administered after each condition or after the final task of each app (UEQ-S, SUS). Finally, participants participated in the post-study interview.

## 6.6 Participants

Participants were recruited via online questionnaires. 12 participants took part in the study (5 male, 6 female, 1 non-binary, age range = 18 to 34, age mean = 22.3, age sd = 4.1). All participants were native Mandarin Chinese speakers. Participants reported using a variety of devices for reading, including smartphones (12), tablets (6), and laptops (7). Daily reading time on smartphones ranged from 10 minutes to over 2 hours. Content typically read on smartphones included news articles (9), social media posts (8), books (4), emails (3), and work/study documents (4). 10 participants reported wearing corrective lenses. One participant reported difficulty reading standard-sized text on mobile screens due to eye strain, while another reported general eye fatigue. All participants provided written informed consent.

## 7 RESULTS

Over the four-day period, from the second to the fifth day of the experiment, twelve users collectively generated 490 valid data entries, adjusting font parameters and environmental settings, with an average of 7 reading scenarios

per person. To address the three research questions in section 6.4, this section evaluates SituFont’s effectiveness in enhancing the reading experience for users with SVIs from three aspects: Reading Performance, Perceived Workload, and Qualitative Interviews.

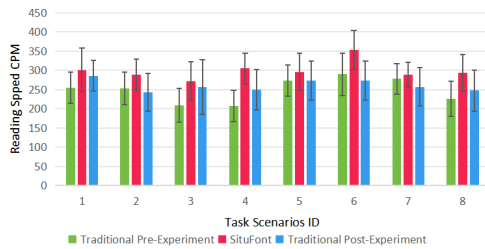
## 7.1 Reading Performance

**7.1.1 Reading Goodput.** To validate whether SituFont’s font adjustment improves reading output compared to traditional app-based font adjustments, a paired sample t-test was conducted. On a general level, users experienced a significant increase in goodput when reading with SituFont’s font adjustments compared to manual font adjustments. Analyzing the reading goodput for each scenario individually, with the exception of Intense Brightness Scenario ( $t = -1.961, p = 0.0756$ ) and High Vibration Scenario ( $t = -2.166, p = 0.0532$ ), SituFont demonstrated a statistically significant improvement in reading goodput over traditional font adjustment methods in all other scenarios (Table 8). In addition, incorporating the baseline established in the pre-experiment into an ANOVA analysis further contextualized this improvement (Figure 9 (a)). The observed trend—SituFont app(comparative study) > Traditional app(comparative study) > Traditional app(pre-experiment)—suggests that not only does SituFont outperform manual adjustments, but the adaptation period itself may contribute to improved reading performance. This effect could be attributed to increased user awareness of optimal font parameters for different SVIs.

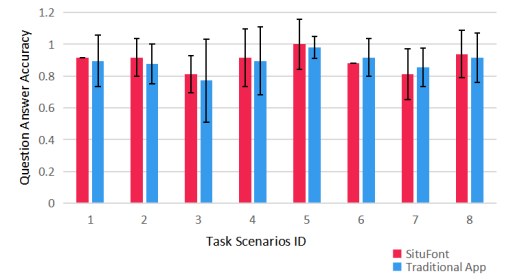
Table 8. Mean (standard deviation) of reading goodput (CPM) across different SVIs scenarios. The results of paired t-tests demonstrated that SituFont’s observed goodput improvement was statistically significant

Scenarios ID <sup>1</sup>	1	2	3	4	5	6	7	8
SituFont	300.64 (56.80)	288.25 (40.72)	271.51 (50.05)	304.58 (39.36)	295.78 (48.91)	352.52 (51.06)	288.34 (31.97)	292.83 (47.65)
Traditional App	285.32 (39.66)	241.95 (49.01)	256.10 (70.46)	249.14 (52.39)	273.26 (50.30)	273.33 (51.05)	256.77 (50.38)	246.83 (53.02)
<i>T</i> Value	-1.961	-7.741	-2.166	-5.634	-2.742	-10.122	-2.245	-3.256
<i>p</i> Value	0.076	0.000**	0.052	0.000**	0.019	0.000**	0.046	0.008

\*  $p < 0.05$ , \*\*  $p < 0.01$



(a) Reading Goodput Comparison



(b) Reading Comprehension Performance Comparison

Fig. 9. Overall Reading Performance

**7.1.2 Reading Comprehension.** The results in Figure 9 indicate that SituFont and the Traditional App yielded comparable performance in terms of comprehension accuracy across all task scenarios. While minor variations were observed between the two systems, with SituFont slightly outperforming the Traditional App in Intense Brightness + High Vibration + Distraction Scenario and High Vibration Scenario, and the Traditional App showing marginally better results in tasks Intense Brightness + High Vibration Scenario and Fatigue Scenario, the overlapping error bars suggest that these differences are not statistically significant. Overall, both applications demonstrated high levels of accuracy, indicating that SituFont, despite its adaptive font adjustments, offers a comprehension experience similar to that of the Traditional App.

## 7.2 Perceived Workload

Analyses compared perceived task performance and task load between the two app conditions across various dimensions. While no significant effects were found in the ANOVA results for the app used, the experimental condition, or their interaction across all dimensions ( $p > 0.05$ ), paired t-tests and Friedman rank sum tests revealed key differences between the apps.

**Mental Demand** There was a significant difference in mental demand between the app conditions, as shown by the paired t-test ( $t = -3.1655$ ,  $p = 0.009$ , Cohen's  $d = -0.868$ ). Users reported significantly lower mental demand when using the Situfont app compared to the Traditional app. After applying a Bonferroni correction, the adjusted  $p$ -value for mental demand remained significant ( $p = 0.045$ ). The Friedman rank sum test confirmed this result, showing a significant difference ( $\chi^2 = 31.34$ ,  $p < 0.001$ ) between the apps.

**Physical Demand** Physical demand also differed significantly between the two apps ( $t = -3.3522$ ,  $p = 0.006$ , Cohen's  $d = -0.671$ ). Users found the Traditional app required more physical effort. The adjusted  $p$ -value for physical demand was significant after Bonferroni correction ( $p = 0.0323$ ). The Friedman rank sum test further supported this finding, with a significant difference between the app conditions ( $\chi^2 = 25.00$ ,  $p < 0.001$ ).

**Temporal Demand** No significant difference was found in temporal demand between the Situfont and Traditional app conditions ( $\chi^2 = 3.27$ ,  $p = 0.071$ ), suggesting that users perceived similar time-related demands in both apps.

**Performance** The performance scores differed between the app conditions ( $t = 2.8054$ ,  $p = 0.017$ , Cohen's  $d = 0.815$ ), with users performing better in the Situfont app condition. However, after adjusting the  $p$ -value for multiple comparisons, the difference was not significant (adjusted  $p = 0.0855$ ). The Friedman rank sum test reinforced the significant difference in performance between the apps ( $\chi^2 = 22.56$ ,  $p < 0.001$ ).

**Effort** A significant difference was observed in the effort required between the two app conditions ( $t = -4.6139$ ,  $p < 0.001$ , Cohen's  $d = -1.047$ ). Participants reported that the Traditional app required more effort compared to the Situfont app. The adjusted  $p$ -value remained significant after Bonferroni correction ( $p = 0.0037$ ), and the Friedman rank sum test confirmed this result ( $\chi^2 = 34.91$ ,  $p < 0.001$ ).

**Frustration** No significant difference was found in frustration between the two app conditions, according to the paired t-test ( $t = -1.8769$ ,  $p = 0.087$ , Cohen's  $d = -0.554$ ). The adjusted  $p$ -value for frustration was also not significant after Bonferroni correction (adjusted  $p = 0.4365$ ). However, the Friedman rank sum test indicated a significant difference

<sup>1</sup>For the convenience of analysis, scenarios are labeled as: 1 - Intense Brightness + Normal, 2 - Distraction + Normal, 3 - Intense Brightness + High Vib + Normal, 4 - Intense Brightness + High Vib + Distraction, 5 - High Vib + Normal, 6 - Fatigue + Normal, 7 - Intense Brightness + High Vib + Fatigue + Normal, 8 - Intense Brightness + High Vib + Distraction + Fatigue.



Fig. 10. NASA-TLX Score across experimental conditions; "Normal" is used to indicate that in this specific experimental condition, there were no other SVI influential factors besides the ones listed before

in frustration ( $\chi^2 = 13.07$ ,  $p < 0.001$ ), suggesting that the Traditional app may have led to slightly higher frustration levels.

### 7.3 User Experience and Preferences

**7.3.1 User Experience Questionnaire (UEQ).** **Attractiveness and Efficiency** evaluate the appeal and effectiveness of the application. For *Inefficient: Efficient*, the Situfont app scored significantly higher with a mean of 6.08 (SD = 1.00) compared to the Traditional Reading App's 3.92 (SD = 2.27),  $p = 0.0005$ . This indicates that Situfont is perceived as much more efficient. Additionally, Situfont scored higher on *Obstructive: Supportive*, with a mean of 6.17 (SD = 0.94) compared to the Traditional Reading App's 4.92 (SD = 1.73),  $p = 0.039$ , suggesting that Situfont is perceived as significantly more supportive.

The **Stimulation** scale assesses the level of excitement and engagement users experience with the application. The Situfont app has mean scores of 5.75 (SD = 1.36) for *Not interesting: Interesting* and 5.50 (SD = 1.38) for *Boring: Exciting*, compared to the Traditional Reading App, which scored 4.50 (SD = 1.83) and 4.58 (SD = 1.88) respectively. Paired t-tests indicated that the difference for *Not interesting: Interesting* approached significance  $p = 0.063$ , but was not statistically significant, while the difference for *Boring: Exciting* was also not significant  $p = 0.160$ .

**Novelty** evaluates the uniqueness and innovative aspects of the application. The Situfont app achieved mean scores of 5.58 (SD = 1.56) for *Conventional: Inventive* and 5.92 (SD = 1.62) for *Leading edge*, compared to the Traditional Reading App's 4.08 (SD = 2.23) and 3.50 (SD = 2.11) respectively. Paired t-tests revealed significant differences for both *Conventional: Inventive*  $p = 0.024$  and *Leading edge*  $p = 0.002$ , indicating that Situfont is perceived as more inventive and modern.

**Perspiciuity** assesses the clarity and understandability of the application. The Situfont app scored a mean of 6.25 (SD = 0.75) for *Confusing: Clear* and 6.08 (SD = 0.90) for *Complicated: Easy*, compared to the Traditional Reading App's 6.00 (SD = 0.74) and 4.50 (SD = 1.98) respectively. Paired t-tests indicated that the difference for *Confusing: Clear* was

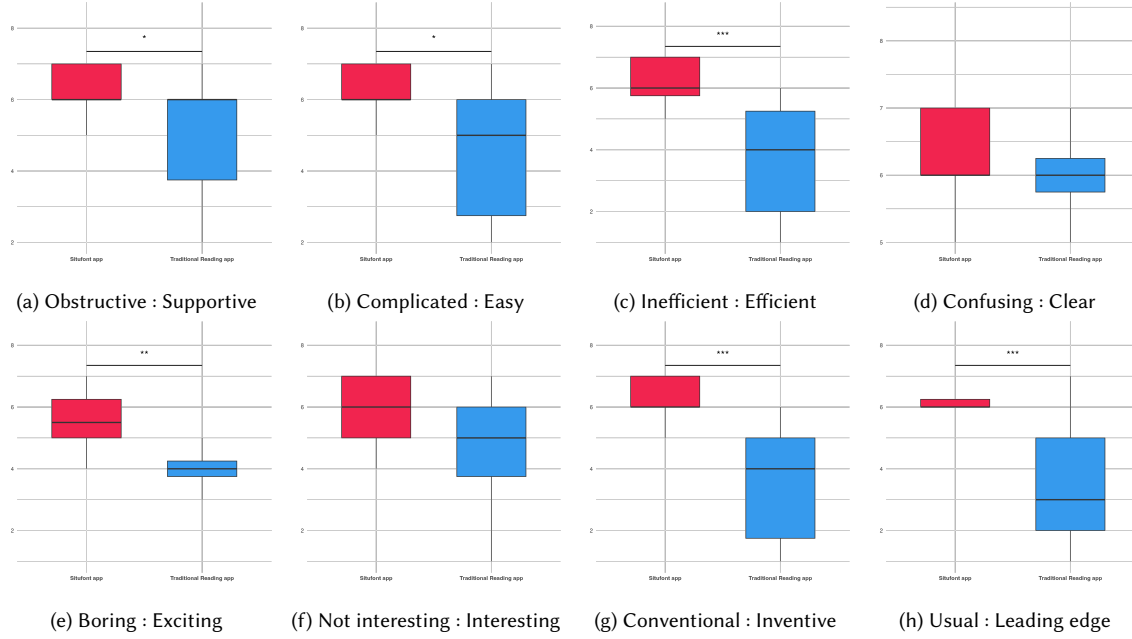


Fig. 11. User Experience Questionnaire (Short version). \*\*\*:  $p < .001$ , \*\*:  $p < .01$ , \*:  $p < .05$

not significant  $p = 0.421$ , while the difference for *Complicated: Easy* was significant  $p = 0.019$ , suggesting that Situfont is perceived as easier to use.

**7.3.2 System Usability Scale (SUS).** The statement "*I found the system unnecessarily complex.*" evaluates the perceived complexity of the application. The Situfont app scored a mean of 2.58 (SD = 1.62), significantly lower than the Traditional Reading App's 4.08 (SD = 2.50),  $p = 0.045$ , indicating that Situfont is perceived as less complex.

For the statement "*I thought the system was easy to use*", Situfont scored a mean of 6.42 (SD = 0.90), significantly higher than the Traditional Reading App's 4.67 (SD = 2.43),  $p = 0.012$ . This shows that users found Situfont significantly easier to use.

The statement "*I thought there was too much inconsistency in this system*" assesses the perceived consistency. Situfont app users reported a mean score of 1.08 (SD = 0.29), significantly lower than the Traditional Reading App's 1.83 (SD = 1.03),  $p = 0.014$ , suggesting that Situfont is perceived as more consistent.

For "*I felt very confident using the system*", the mean score was 5.75 (SD = 1.29) for Situfont and 5.25 (SD = 1.22) for the Traditional Reading App, but the difference was not statistically significant  $p = 0.402$ .

Lastly, the statement "*I needed to learn a lot of things before I could use this system*" had a mean score of 3.00 (SD = 1.65) for Situfont, significantly higher than the Traditional Reading App's 2.08 (SD = 0.67),  $p = 0.030$ , indicating that Situfont required more initial learning effort. We did not find any significant differences for other factors assessed by SUS between the Traditional Reading App and Situfont App.

**7.3.3 Qualitative Feedback.** User feedback on Situfont highlighted its potential and areas needing improvement. Many praised the **convenience of automatic font adjustment**, particularly in dynamic contexts like cycling and running. P2

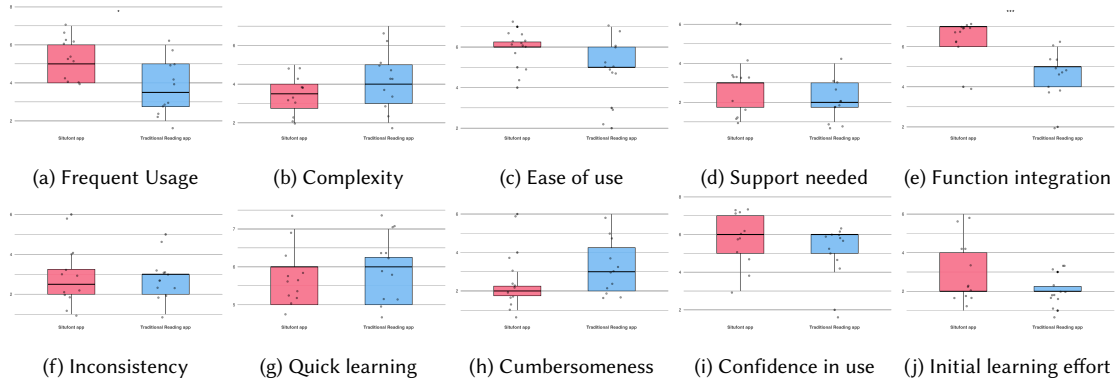


Fig. 12. System Usability Scale Results; \*\*\*:  $p < .001$ , \*\*:  $p < .01$ , \*:  $p < .05$

emphasized convenience especially “after sufficient training data”. P5 added, “When I’m running, long-pressing is much more convenient than manually selecting.” The hands-free activation via long-press was well-received. P3 described it as “effortless,” and P4 appreciated the “single-handed operation, quick immersion in reading.” This automated adjustment allowed users to focus on content rather than settings. Several users also noted that SituFont made them more aware of their reading environment and its impact, as P9 mentioned, “It helped me consciously change bad reading scenarios; without this experiment, I wouldn’t have realized the impact of reading fonts on the reading experience.”

However, some usability challenges emerged. The automatic scene detection was a recurring concern, often cited for inaccuracy as P8 remarked on “reliance on historically recorded descriptions”. The long-press activation, while convenient, sometimes lacked sensitivity and triggered accidentally. P9 explained, “Sometimes it’s not sensitive enough, sometimes I don’t want to...but it’s triggered.” Manual adjustments using the horizontal slider were reported as difficult during movement such as P2 commented: “when the phone is very bumpy”. P3 found the slider placement awkward for one-handed use, saying, “It’s difficult to reach the adjustment cursor.” Further improvements are needed, including adding paragraph spacing adjustment as noted by P5, and addressing the disruption to reading flow caused by font changes as P4 stated, “(It) interrupts the original reading rhythm after adjusting the font.”

Adaptability also requires attention. One user, P2, highlighted the need for larger font sizes due to impaired vision, suggesting a **post-calibration proactive adjustment inquiry**. “For example, after a long press to trigger manual adjustment, it could actively ask if I need to increase the font size based on my vision situation.” The post-adjustment vibration was also considered disruptive. P5 mentioned, “The phone vibrates after each successful adjustment...interferes with my reading experience.”

## 8 DISCUSSION

We present SituFont, a system for personalized font adjustments based on real-time user context. While our findings demonstrate the potential of SituFont to improve reading efficiency, its impact on reading comprehension was less pronounced. This section delves into the design considerations for both SVI and JITAI with a human-in-the-loop, along with ethical implications and future research directions.

### 8.1 Design Considerations for SVIs Intervention

Our SVIs design aims to **enhance reading efficiency** by automating font adjustments based on contextual factors. The significant difference in perceived efficiency and reading good output across most experimental conditions strongly supports this. This improvement stems from automating the adjustment process, freeing users from manually fiddling with settings as users' qualitative feedback confirmed. This automation also contributes to the reduced mental and physical effort associated with SituFont.

Despite the efficiency gains, **the absence of a significant improvement in reading comprehension** requires further investigation. One potential explanation is the simplicity of the chosen HSK tasks for native speakers. These tasks may not have been challenging enough to reveal the potential benefits of SituFont on comprehension. Future studies could employ more diverse levels of demanding reading materials to thoroughly assess the system's impact.

We also recognize that Situfont's current activation method, relying on **a long-press gesture, presented usability challenges** as participants frequently activated the font adjustment unintentionally while scrolling or highlighting text, leading to frustration and disrupting their reading experience. This issue necessitates exploring alternative activation methods that offer more precise and user-friendly control, such as:

**Voice Commands.** Integrating voice control would allow users to activate and adjust font parameters hands-free. Users could simply utter a command like "Increase font size" or "Adjust for low light" to trigger the desired changes. This approach would be particularly beneficial in situations where hands-free operation is preferred, such as while commuting or exercising.

**Gesture Customization.** Providing users with the ability to customize the activation gesture could further enhance usability. Allowing users to choose from a range of gestures, such as double-tap, swipe, or a custom combination of touches, would cater to individual preferences and minimize accidental triggers based on their typical reading habits.

In addition, as participants pointed out and the horizontal slider placement was awkward for one-handed use, we can also consider a **vertical slider** accessible from the edge of the screen, which would provide a more ergonomic and deliberate activation method, especially for one-handed phone use. The slider's position and size could be customized to minimize accidental touches while maintaining accessibility.

### 8.2 Design Considerations for JITAI with Human-in-the-loop

SituFont's JITAI component enables personalized adaptation by incorporating user feedback into the adjustment process. However, several key design aspects require further refinement:

**Granularity of User Feedback.** The current binary feedback mechanism (yes/no) for user feedback on personal factors limits the system's understanding of their specific needs. While useful for initial adaptation, it lacks the nuance required for truly personalized adjustments. Implementing a more nuanced feedback system, such as Likert scales for distraction, fatigue, and visual impairment, or allowing users to select from a list of predefined reasons for discomfort, would provide richer data and enable more precise tailoring of font parameters.

**Cold-Start Problem.** The scarcity of user data during the initial two days of the 4-day adaptation period presents a cold-start problem. The system's performance during this period is suboptimal due to the lack of personalized information. Utilizing data from our exploratory study to pre-train a model and then fine-tuning it with incoming user data offers a viable solution. This approach leverages existing knowledge to bootstrap the personalization process. Further exploration of few-shot learning techniques, which aim to train effective models with limited data, could enhance the system's ability to adapt rapidly to new users.

**Long-Term Usage Patterns.** While our study focused on a short-term adaptation period, participant’s feedback indicating increased awareness of the impact of font parameters on readability suggests that users learn and adapt to the system over time. This learning effect was further supported by the observed improvement in reading goodput with the traditional app between the pre-experiment and the comparative study, even before introducing SituFont. This suggests that the adaptation period itself contributes to improved reading performance, potentially by providing users with experience in adjusting font settings and observing the impact on readability under varying conditions. Longitudinal studies are needed to investigate these long-term usage patterns and inform the design of adaptive strategies that account for evolving user needs.

### 8.3 Ethical Considerations and Future Directions

Participant’s concern about the system’s extensive permission requirements underscores the critical importance of **privacy**. Maintaining ethical standards and protecting user privacy is critical when designing and deploying systems involving active cameras and microphones like ours. These systems can inadvertently infringe on privacy by capturing visual and audio data. Robust data security measures are essential, including anonymization, encryption, on-device federated learning, or differential privacy, to prevent breaches when using cloud servers for real-time machine learning inferences. Furthermore, the potential for exclusion, bias, and discriminatory inferences arising from the use of cameras, microphones, and LLMs must be carefully addressed. Lastly, increasing **transparency about data collection practices and the rationale behind system actions**, such as explaining how collected data informs font adjustments in SituFont, can potentially foster trust and encourage user adoption.

In addition, the higher **perceived onboarding difficulty** for SituFont indicates a need for a more intuitive onboarding experience. Developing interactive tutorials or simplified initial setup procedures could mitigate this issue and improve user satisfaction. Lastly, expanding the study to include **diverse user populations**, particularly those with visual impairments, would broaden the system’s applicability and potential impact.

## 9 LIMITATIONS

While our study provides compelling evidence for the potential of SituFont, several limitations require acknowledgment and suggest avenues for future research. First, our evaluation study’s limited age range, primarily consisting of young adults, restricts the generalizability of our findings. Future research should include a more diverse participant pool, particularly older adults, who may experience more pronounced SVIs. Second, as we mentioned above, our approach necessitates careful consideration of data security and user privacy due to the collection of sensitive contextual data. Future work should explore privacy-preserving techniques to minimize data collection and ensure user control over their information. Third, the adaptive font adjustments may disrupt the page layout and require more frequent scrolling. Future iterations should explore strategies to minimize these disruptions. Fifth, our study primarily focused on font parameter adjustments as an intervention for SVIs. While effective, this approach does not address the full spectrum of accessibility needs. Future research should investigate integrating SituFont with other accessibility features, such as color contrast adjustments and screen reader compatibility, to provide a more comprehensive solution for users with diverse visual capabilities. Finally, our research was conducted solely using the Chinese language. Therefore, the effectiveness of SituFont with other languages remains unexplored and requires further investigation.



## 10 CONCLUSION

In this paper, we presented SituFont, a just-in-time adaptive intervention system designed to enhance mobile readability under situational visual impairments. We shared insights from our formative study (N=15) and exploratory study (N=18) that identified key SVI factors affecting readability and guided the design of our system, emphasizing the importance of integrating contextual cues like motion, lighting, and user preferences. Furthermore, we introduced the design and implementation of SituFont, leveraging smartphone sensors and a human-in-the-loop approach to personalize text presentation. Our evaluation between the traditional reading app and the Situfont app (N=12) demonstrated SituFont’s effectiveness in improving text readability and reducing task workload across simulated SVI scenarios, highlighting its potential to mitigate the impact of SVIs and enhance mobile accessibility for a wider range of users. Our results demonstrated a significant improvement in perceived reading efficiency with SituFont, along with reduced mental and physical effort. Qualitative feedback highlighted increased user awareness of the impact of font parameters on readability. Furthermore, we discussed key design considerations for both SVI and JITAI, including alternative activation methods, more granular user feedback mechanisms, and strategies to address the cold-start problem. We also discuss the ethical implications of context-aware systems, emphasizing the importance of privacy, transparency, and intuitive onboarding. Our findings suggest that personalized font adjustments based on real-time context hold considerable promise for enhancing the reading experience, and we hope SituFont can inspire future research exploring adaptive interfaces for improved accessibility and user comfort.

## A EXPERIMENTAL SYSTEM AND EQUIPMENT

We developed an application with six pre-loaded reading materials as the experimental system. These materials were selected to be isomorphic in language (Chinese), structure, and difficulty level (high school reading comprehension level), with each passage containing approximately 550 characters. The text format was kept simple, with no additional visual elements—only plain text was retained. The reading materials were pre-loaded into the application, and each passage appeared once during the experiment.

The application allowed participants to adjust text parameters at any time during reading. The adjustment process was straightforward, enabling one-handed operation: double-tapping anywhere on the screen brought up an adjustment menu for font size, weight, line spacing, and letter spacing. The application also used smartphone sensors to collect environmental data (light intensity, three-axis acceleration, and reading distance). After participants completed their adjustments, they could upload the text parameter data and environmental data by tapping any other area on the screen.

To avoid the impact of screen size and resolution differences, we used two HUAWEI P40 smartphones as the experimental devices, each with a 6.1-inch screen and a resolution of 2340×1080 pixels.

### A.1 Experimental Procedure

Before the experiment, the lead researcher assigned each participant an experimental ID emphasized the important points of the experiment, and provided a complete demonstration of how to perform a trial. Each participant read the materials in both outdoor and indoor settings while standing, walking, and running. The reading duration for each passage was not restricted but was controlled to be within 3 minutes. During reading, participants encountered SVIs caused by environmental factors such as strong light, vibration, or reading distance, and they were instructed to adjust text parameters to mitigate these issues. To control the reading distance, participants were required to hold the device

with one hand and adjust the distance between near and far (no more than an arm's length) according to their habits. Adjustments could be made at any time during reading. After all trials, the lead researcher checked the uploaded data for each participant, verifying that the experimental conditions, data quantity, and scenario matched the standards.

## A.2 Data Collection

Environmental data during the experiment were collected using smartphone sensors. The front camera was used to measure the distance between the user's eyes and the screen (reading distance), the light sensor recorded ambient light intensity, and the accelerometer measured three-axis vibration displacement. The adjusted text parameters were collected using Android's built-in functions, where line spacing and letter spacing were adjusted relative to the font size, expressed in units of em. For example, a line spacing of 1em means the distance between two lines is equal to the font size, while a line spacing of 0.05em means the line spacing is 5% of the font size.

## B LABEL TREE PROMPT

### B.1 Context Label Generation & Selection

#### **system\_role:**

(You need to determine my current status based on the environmental information and photos I provide, including movement, environment, and personalized description.

- *Movement* refers to my current physical activity,
- *Environment* refers to the setting I am currently in, and
- *Personalized Description* refers to any specific details related to my status or environment.

In order to obtain labels that describe my status, you should follow the steps below based on the environmental information and two photos I provide:)

#### **step1:**

(Step 1: Based on the location information, movement status, and photos I provide, choose my 'movement status' from the following three options: 1. Still 2. Walking 3. Running)

#### **step2:**

(Step 2: Combine the provided location information and images to determine my current 'environment name'.)

#### **step3:**

(Step 3: Based on the judgments from the first two steps and the photos, select the most appropriate status label from the provided label options:)

#### **example:**

(For example: If my location and photos show that I am in an office, and my movement status is still, the status label would be "Still - Office".)

#### **attention:**

(Note: Ensure the result format is 'Movement-Environment-Personalized Description' or 'Movement-Environment'.)

!!! Please strictly return results in the following format:

**Movement-Environment-Personalized Description or Movement-Environment)**

## B.2 Prompt for Editing Label

### **user\_description\_prompt:**

(This is the current label used to describe my Movement-Environment-Personalized Description:)

#### **user\_step1:**

(I first want to modify some parts of the movement, environment, or personalized description.

For example, if the user says, "I am in an office," the user wants to change the environment.

If the user says, "I am running," then the user wants to modify the movement.

If the user says, "I am wearing a hat," the personalized description should add "wearing a hat."

If the user says, "I am not wearing glasses," the personalized description should emphasize "no glasses.")

#### **user\_step2:**

(Based on the following requirements, update the current Movement-Environment-Personalized Description to reflect the new status.)

#### **format\_attention:**

(!!! Remember: only output the modified label, nothing else.)

#### **select\_label\_role:**

(You need to select the closest matching label from an existing label list based on the environmental information, photos, and current status label I provide.)

## REFERENCES

- [1] Aaron Bangor, Philip T. Kortum, and James T. Miller. 2008. An Empirical Evaluation of the System Usability Scale. *Int. J. Hum.-Comput. Interact.* 24, 6 (2008), 574–594. <https://doi.org/10.1080/10447310802205776>
- [2] Leon Barnard, Ji Soo Yi, Julie A Jacko, and Andrew Sears. 2007. Capturing the effects of context on human performance in mobile computing systems. *Personal and Ubiquitous Computing* 11 (2007), 81–96. <https://doi.org/10.1007/s00779-006-0063-x>
- [3] Virginia Braun and Victoria Clarke. 2006. Using thematic analysis in psychology. *Qualitative Research in Psychology* 3, 2 (2006), 77–101. <https://doi.org/10.1191/1478088706qp063oa>
- [4] Rachel Calvin and Shravya Suresh. 2021. Image captioning using convolutional neural networks and recurrent neural network. In *2021 6th International Conference for Convergence in Technology (I2CT)*. IEEE, 1–4. <https://doi.org/10.1109/I2CT51068.2021.9418001>
- [5] Scott Carter and Laurent Denoue. 2009. SeeReader: An (Almost) Eyes-Free Mobile Rich Document Viewer. *arXiv preprint arXiv:0909.2185* (2009).
- [6] Anthony DeFulio, Hayley D Brown, Rosemarie M Davidson, Sean D Regnier, Navdeep Kang, and Melissa Ehart. 2014. Feasibility, acceptability, and preliminary efficacy of a smartphone intervention for schizophrenia. *Schizophrenia Bulletin* (2014).
- [7] Jordan Evans. 2023. Measuring the effects of bright mobile device display illumination on achromatic colour perception. <https://hdl.handle.net/10214/27365>
- [8] Jordan Evans. 2023. Measuring the effects of bright mobile device display illumination on achromatic colour perception. <https://hdl.handle.net/10214/27365>
- [9] Stefan Forsstrom and Victor Kardeby. 2014. Estimating contextual situations using indicators from smartphone sensor values. In *2014 IEEE International Conference on Internet of Things (iThings), and IEEE Green Computing and Communications (GreenCom) and IEEE Cyber, Physical and Social Computing (CPSCom)*. IEEE, 243–250. <https://doi.org/10.1109/iThings.2014.43>
- [10] Mayank Goel, Leah Findlater, and Jacob Wobbrock. 2012. WalkType: using accelerometer data to accomodate situational impairments in mobile touch screen text entry. In *Proceedings of the SIGCHI Conference on Human Factors in Computing Systems* (Austin, Texas, USA) (CHI '12). Association for Computing Machinery, New York, NY, USA, 2687–2696. <https://doi.org/10.1145/2207676.2208662>
- [11] Stephanie P Goldstein. 2018. *Comparing effectiveness and user behaviors of two versions of a just-in-time adaptive weight loss smartphone app*. Doctoral dissertation. Drexel University.
- [12] Jorge Goncalves, Zhanna Sarsenbayeva, Niels van Berkel, Chu Luo, Simo Hosio, Sirkka Risanen, Hannu Rintamäki, and Vassilis Kostakos. 2017. Tapping task performance on smartphones in cold temperature. *Interacting with Computers* 29, 3 (2017), 355–367. <https://doi.org/10.1093/iwc/iww029>
- [13] Tovi Grossman, Daniel Wigdor, and Ravin Balakrishnan. 2007. Exploring and reducing the effects of orientation on text readability in volumetric displays. In *Proceedings of the SIGCHI Conference on Human Factors in Computing Systems*. 483–492. <https://doi.org/10.1145/1240624.1240702>
- [14] David H. Gustafson, Fiona M. McTavish, Ming-Yuan Chih, Amy K. Atwood, Roberta A. Johnson, Michael G. Boyle, Michael S. Levy, Hilary Driscoll, Steven M. Chisholm, Lisa Dillenburg, Andrew Isham, and Dhavan Shah. 2014. A smartphone application to support recovery from alcoholism: A

- randomized clinical trial. *JAMA Psychiatry* 71, 5 (2014), 566–572.
- [15] Chihiro Hantani, Airi Tsuji, and Kaori Fujinami. 2022. A study on projection-based public displays that attract people with peripheral vision. In *International Conference on Human-Computer Interaction*. Springer, 13–27. [https://doi.org/10.1007/978-3-031-05463-1\\_2](https://doi.org/10.1007/978-3-031-05463-1_2)
  - [16] Wendy Hardeman, Julie Houghton, Kathleen Lane, Andy Jones, and Felix Naughton. 2019. A systematic review of just-in-time adaptive interventions (JITAs) to promote physical activity. *International Journal of Behavioral Nutrition and Physical Activity* 16 (2019), 1–21.
  - [17] Sandra G. Hart and Lowell E. Staveland. 1988. Development of NASA-TLX (Task Load Index): Results of empirical and theoretical research. In *Advances in Psychology: Volume 52*. Elsevier, 139–183. [https://doi.org/10.1016/S0166-4115\(08\)62386-9](https://doi.org/10.1016/S0166-4115(08)62386-9)
  - [18] Juan David Hincapié-Ramos and Pourang Irani. 2013. CrashAlert: enhancing peripheral alertness for eyes-busy mobile interaction while walking. In *Proceedings of the SIGCHI Conference on Human Factors in Computing Systems (Paris, France) (CHI '13)*. Association for Computing Machinery, New York, NY, USA, 3385–3388. <https://doi.org/10.1145/2470654.2466463>
  - [19] K S Hong, J Park, K H Kim, et al. 2020. Implementation of automatic adjustment of font size system on smartphone. In *Advances in Computer Science and Ubiquitous Computing*. Springer Singapore, 159–164.
  - [20] Ding-Long Huang, Pei-Luen Patrick Rau, and Ying Liu. 2009. Effects of font size, display resolution and task type on reading chinese fonts from mobile devices. *International Journal of Industrial Ergonomics* 39, 1 (2009), 81–89. <https://doi.org/10.1016/j.ergon.2008.09.004>
  - [21] Shih-Miao Huang. 2019. Effects of font size and font style of traditional chinese characters on readability on smartphones. *International Journal of Industrial Ergonomics* 69 (2019), 66–72. <https://doi.org/10.1016/j.ergon.2018.10.002>
  - [22] Xiaoqing Jing, Chun Yu, Kun Yue, Liangyou Lu, Nan Gao, Weinan Shi, Mingshan Zhang, Ruolin Wang, and Yuanchun Shi. 2024. AngleSizer: Enhancing Spatial Scale Perception for the Visually Impaired with an Interactive Smartphone Assistant. *Proc. ACM Interact. Mob. Wearable Ubiquitous Technol.* 8, 3, Article 108 (Sept. 2024), 31 pages. <https://doi.org/10.1145/3678525>
  - [23] Taslim Arefin Khan, Dongwook Yoon, and Joanna McGrenere. 2020. Designing an Eyes-Reduced Document Skimming App for Situational Impairments. In *Proceedings of the 2020 CHI Conference on Human Factors in Computing Systems (Honolulu, HI, USA) (CHI '20)*. Association for Computing Machinery, New York, NY, USA, 1–14. <https://doi.org/10.1145/3313831.3376641>
  - [24] Pin-Sung Ku, Yu-Chih Lin, Yi-Hao Peng, and Mike. Chen. 2019. PeriText: Utilizing Peripheral Vision for Reading Text on Augmented Reality Smart Glasses. In *2019 IEEE Conference on Virtual Reality and 3D User Interfaces (VR)*. 630–635. <https://doi.org/10.1109/VR.2019.8798065>
  - [25] Yongquan Li. 2022. An Empirical Study on Wrongly Written or Mispronounced Characters in Hanyu Shuiping Kaoshi Compositions from the Perspective of Readability Research. In *Proceedings of the 6th International Conference on Education and Multimedia Technology (Guangzhou, China) (ICEMT '22)*. Association for Computing Machinery, New York, NY, USA, 252–257. <https://doi.org/10.1145/3551708.3551772>
  - [26] Min Lin, Rich Goldman, Kathleen J. Price, Andrew Sears, and Julie Jacko. 2007. How do people tap when walking? An empirical investigation of nomadic data entry. *Int. J. Hum.-Comput. Stud.* 65, 9 (Sept. 2007), 759–769. <https://doi.org/10.1016/j.ijhcs.2007.04.001>
  - [27] HaoTian Liu, Chunyuan Li, Yuheng Li, et al. 2023. Improved baselines with visual instruction tuning. <https://doi.org/10.48550/arXiv.2310.03744> [A/OL].
  - [28] Camillo Lugaresi, Jiuqiang Tang, Hadon Nash, Chris McClanahan, Esha Uboweja, Michael Hays, Fan Zhang, Chuo-Ling Chang, Ming Guang Yong, Juhyun Lee, Wan-Teh Chang, Wei Hua, Manfred Georg, and Matthias Grundmann. 2019. MediaPipe: A Framework for Building Perception Pipelines. [arXiv:1906.08172 \[cs.DC\]](https://arxiv.org/abs/1906.08172) <https://arxiv.org/abs/1906.08172>
  - [29] Guojie Ma. 2017. Does interword spacing influence lexical processing in Chinese reading? *Visual Cognition* 25, 7-8 (2017), 815–824. <https://doi.org/10.1080/13506285.2017.1338322>
  - [30] Jacqueline Louise Mair, Lawrence D Hayes, Amy K Campbell, Duncan S Buchan, Chris Easton, and Nicholas Sculthorpe. 2022. A personalized smartphone-delivered just-in-time adaptive intervention (JitaBug) to increase physical activity in older adults: mixed methods feasibility study. *JMIR formative research* 6, 4 (2022), e34662.
  - [31] Khalid Majrashi. 2022. Performance of mobile users with text-only and text-and-icon menus in seated and walking situations. *Behaviour & Information Technology* 41, 1 (2022), 32–50.
  - [32] Randi C Martin, Michael S Wogalter, and Janice G Forlano. 1988. Reading comprehension in the presence of unattended speech and music. *Journal of memory and language* 27, 4 (1988), 382–398. [https://doi.org/10.1016/0749-596X\(88\)90063-0](https://doi.org/10.1016/0749-596X(88)90063-0)
  - [33] Kazushi Maruya, Miki Uetsuki, Hideyuki Ando, et al. 2012. "Yu bi yomu": Interactive reading of dynamic text. In *Proceedings of the 20th ACM International Conference on Multimedia*. 1499–1500. <https://doi.org/10.1145/2393347.2396535>
  - [34] Sachi Mizobuchi, Mark Chignell, and David Newton. 2005. Mobile text entry: relationship between walking speed and text input task difficulty. In *Proceedings of the 7th International Conference on Human Computer Interaction with Mobile Devices & Services (Salzburg, Austria) (MobileHCI '05)*. Association for Computing Machinery, New York, NY, USA, 122–128. <https://doi.org/10.1145/1085777.1085798>
  - [35] Terhi Mustonen, Maria Olkkonen, and Jukka Hakkinen. 2004. Examining mobile phone text legibility while walking. In *CHI '04 Extended Abstracts on Human Factors in Computing Systems (Vienna, Austria) (CHI EA '04)*. Association for Computing Machinery, New York, NY, USA, 1243–1246. <https://doi.org/10.1145/985921.986034>
  - [36] Inbal Nahum-Shani, Shawna N Smith, Bonnie J Spring, Linda M Collins, Katie Witkiewitz, Ambuj Tewari, and Susan A Murphy. 2018. Just-in-Time Adaptive Interventions (JITAs) in Mobile Health: Key Components and Design Principles for Ongoing Health Behavior Support. *Annals of Behavioral Medicine* 52, 6 (May 2018), 446–462. <https://doi.org/10.1007/s12160-016-9830-8>
  - [37] Alexander Ng, Stephen A Brewster, and John Williamson. 2013. The impact of encumbrance on mobile interactions. In *Human-Computer Interaction—INTERACT 2013: 14th IFIP TC 13 International Conference, Cape Town, South Africa, September 2-6, 2013, Proceedings, Part III*. Springer, Manuscript submitted to ACM

- 92–109. [https://doi.org/10.1007/978-3-642-40477-1\\_6](https://doi.org/10.1007/978-3-642-40477-1_6)
- [38] Alexander Ng, Stephen A. Brewster, and John H. Williamson. 2014. Investigating the effects of encumbrance on one- and two- handed interactions with mobile devices. In *Proceedings of the SIGCHI Conference on Human Factors in Computing Systems* (Toronto, Ontario, Canada) (CHI '14). Association for Computing Machinery, New York, NY, USA, 1981–1990. <https://doi.org/10.1145/2556288.2557312>
- [39] OpenAI. 2024. ChatGPT. <https://openai.com/blog/chatgpt> [EB/OL].
- [40] Gaisha Oralova and Victor Kuperman. 2021. Effects of spacing on sentence reading in Chinese. *Frontiers in Psychology* 12 (2021), 765335. <https://doi.org/10.3389/fpsyg.2021.765335>
- [41] Adiba Orzikulova, Han Xiao, Zhipeng Li andYukang Yan, Yuntao Wang, Yuanchun Shi, Marzyeh Ghassemi, Sung-Ju Lee, Anind K Dey, and Xuhai Xu. 2024. Time2Stop: Adaptive and Explainable Human-AI Loop for Smartphone Overuse Intervention. In *Proceedings of the CHI Conference on Human Factors in Computing Systems*. <https://doi.org/10.1145/3613904.3642747>
- [42] Abayomi Moradeyo Otebolaku and Maria Teresa Andrade. 2016. User context recognition using smartphone sensors and classification models. *Journal of Network and Computer Applications* 66 (2016), 33–51. <https://doi.org/10.1016/j.jnca.2016.03.013>
- [43] Junghwan Park, Meelim Kim, Mohamed El Mistiri, Rachael Kha, Sarasij Banerjee, Lisa Gotzian, Guillaume Chevance, Daniel E Rivera, Predrag Klasnja, and Eric Hekler. 2023. Advancing understanding of just-in-Time States for supporting physical activity (Project JustWalk JITAI): protocol for a System ID Study of just-in-Time adaptive interventions. *JMIR Research Protocols* 12, 1 (2023), e52161.
- [44] I Wayan Pulantara. 2017. *Model, architecture and application of cross-platform just-in-time adaptive intervention (JITAI): An implementation in behavioral sleep intervention*. Doctoral dissertation. University of Pittsburgh.
- [45] Matthew Saponaro, Ajith Vemuri, Greg Dominick, and Keith Decker. 2021. Contextualization and individualization for just-in-time adaptive interventions to reduce sedentary behavior. In *Proceedings of the conference on health, inference, and learning*. 246–256.
- [46] Zhanna Sarsenbayeva, Jorge Goncalves, Juan García, Simon Klakegg, Sirkka Rissanen, Hannu Rintamäki, Jari Hannu, and Vassilis Kostakos. 2016. Situational impairments to mobile interaction in cold environments. In *Proceedings of the 2016 ACM International Joint Conference on Pervasive and Ubiquitous Computing* (Heidelberg, Germany) (UbiComp '16). Association for Computing Machinery, New York, NY, USA, 85–96. <https://doi.org/10.1145/2971648.2971734>
- [47] Zhanna Sarsenbayeva, Niels van Berkel, Chu Luo, Vassilis Kostakos, and Jorge Goncalves. 2017. Challenges of situational impairments during interaction with mobile devices. In *Proceedings of the 29th Australian Conference on Computer-Human Interaction* (Brisbane, Queensland, Australia) (OzCHI '17). Association for Computing Machinery, New York, NY, USA, 477–481. <https://doi.org/10.1145/3152771.3156161>
- [48] Zhanna Sarsenbayeva, Niels van Berkel, Eduardo Velloso, Vassilis Kostakos, and Jorge Goncalves. 2018. Effect of Distinct Ambient Noise Types on Mobile Interaction. *Proc. ACM Interact. Mob. Wearable Ubiquitous Technol.* 2, 2, Article 82 (July 2018), 23 pages. <https://doi.org/10.1145/3214285>
- [49] Bastian Schildbach and Enrico Rukzio. 2010. Investigating selection and reading performance on a mobile phone while walking. In *Proceedings of the 12th International Conference on Human Computer Interaction with Mobile Devices and Services* (Lisbon, Portugal) (MobileHCI '10). Association for Computing Machinery, New York, NY, USA, 93–102. <https://doi.org/10.1145/1851600.1851619>
- [50] Martin Schrepp, Andreas Hinderks, and Jörg Thomaschewski. 2017. Design and Evaluation of a Short Version of the User Experience Questionnaire (UEQ-S). *International Journal of Interactive Multimedia and Artificial Intelligence* 4 (01 2017), 103. <https://doi.org/10.9781/ijimai.2017.09.001>
- [51] A Sears, M Lin, J Jacko, et al. 2003. When computers fade: Pervasive computing and situationally-induced impairments and disabilities. In *HCI international: volume 2*. 1298–1302.
- [52] Himanshu Sharma, Manmohan Agrahari, Sujeet Kumar Singh, et al. 2020. Image captioning: a comprehensive survey. In *2020 International Conference on Power Electronics & IoT Applications in Renewable Energy and its Control (PARC)*. IEEE, 325–328. <https://doi.org/10.1109/PARC49193.2020.236619>
- [53] Hélène Soubaras. 2020. Voice recognition based system to adapt automatically the readability parameters of a user interface. In *Intelligent Systems and Applications: Proceedings of the 2019 Intelligent Systems Conference (IntelliSys) Volume 2*. Springer, 166–178. [https://doi.org/10.1007/978-3-030-29513-4\\_12](https://doi.org/10.1007/978-3-030-29513-4_12)
- [54] Hai-Tao Zheng T, Zhe Wang, Ningning Ma, et al. 2018. Weakly-supervised image captioning based on rich contextual information. *Multimedia Tools and Applications* 77 (2018), 18583–18599. <https://doi.org/10.1007/s11042-017-5236-2>
- [55] Nada Terzimehić, Christina Schneegass, and Heinrich Hußmann. 2017. Exploring Challenges in Automated Just-In-Time Adaptive Food Choice Interventions. In *Proceedings of the 2nd International Workshop on Multimedia for Personal Health and Health Care (MMHealth '17)*. Association for Computing Machinery, 81–84. <https://doi.org/10.1145/3132635.3132648>
- [56] Garreth W. Tigwell, David R. Flatla, and Rachel Menzies. 2018. It's not just the light: understanding the factors causing situational visual impairments during mobile interaction. In *Proceedings of the 10th Nordic Conference on Human-Computer Interaction* (Oslo, Norway) (NordiCHI '18). Association for Computing Machinery, New York, NY, USA, 338–351. <https://doi.org/10.1145/3240167.3240207>
- [57] Garreth W. Tigwell, Rachel Menzies, and David R. Flatla. 2018. Designing for Situational Visual Impairments: Supporting Early-Career Designers of Mobile Content. In *Proceedings of the 2018 Designing Interactive Systems Conference* (Hong Kong, China) (DIS '18). Association for Computing Machinery, New York, NY, USA, 387–399. <https://doi.org/10.1145/3196709.3196760>
- [58] Garreth W. Tigwell, Zhanna Sarsenbayeva, Benjamin M. Gorman, David R. Flatla, Jorge Goncalves, Yeliz Yesilada, and Jacob O. Wobbrock. 2019. Addressing the Challenges of Situationally-Induced Impairments and Disabilities in Mobile Interaction. In *Extended Abstracts of the 2019 CHI Conference on Human Factors in Computing Systems* (Glasgow, Scotland Uk) (CHI EA '19). Association for Computing Machinery, New York, NY, USA, 1–8. <https://doi.org/10.1145/3290607.3299029>

- [59] Miki Uetsuki, Junji Watanabe, Hideyuki Ando, et al. 2017. Reading traits for dynamically presented texts: comparison of the optimum reading rates of dynamic text presentation and the reading rates of static text presentation. *Frontiers in Psychology* 8 (2017), 269747. <https://doi.org/10.3389/fpsyg.2017.01390>
- [60] Kristin Vadas, Nirmal Patel, Kent Lyons, Thad Starner, and Julie Jacko. 2006. Reading on-the-go: a comparison of audio and hand-held displays. In *Proceedings of the 8th Conference on Human-Computer Interaction with Mobile Devices and Services (Helsinki, Finland) (MobileHCI '06)*. Association for Computing Machinery, New York, NY, USA, 219–226. <https://doi.org/10.1145/1152215.1152262>
- [61] Ashish Vaswani, Noam Shazeer, Niki Parmar, Jakob Uszkoreit, Llion Jones, Aidan N. Gomez, Łukasz Kaiser, and Illia Polosukhin. 2017. Attention is all you need. *Advances in neural information processing systems* 30 (2017).
- [62] Lin Wang, Hitomi Sato, Pei-Luen Patrick Rau, et al. 2008. Chinese text spacing on mobile phones for senior citizens. *Educational Gerontology* 35, 1 (2008), 77–90. <https://doi.org/10.1080/03601270802491122>
- [63] You Wang, Zhihao Zhao, Danni Wang, et al. 2013. How screen size influences chinese readability. In *Proceedings of the 25th Australian Computer-Human Interaction Conference: Augmentation, Application, Innovation, Collaboration*. 277–280. <https://doi.org/10.1145/2541016.2541087>
- [64] Daniel Wigdor and Ravin Balakrishnan. 2005. Empirical investigation into the effect of orientation on text readability in tabletop displays. In *ECSCW 2005: Proceedings of the Ninth European Conference on Computer-Supported Cooperative Work, 18–22 September 2005, Paris, France*. Springer, 205–224.
- [65] Chen-Hsiang Yu and Robert C. Miller. 2011. Enhancing mobile browsing and reading. In *CHI '11 Extended Abstracts on Human Factors in Computing Systems (Vancouver, BC, Canada) (CHI EA '11)*. Association for Computing Machinery, New York, NY, USA, 1783–1788. <https://doi.org/10.1145/1979742.1979845>
- [66] Chen Zhou, Katherine Fennedy, Felicia Fang-Yi Tan, Shengdong Zhao, and Yurui Shao. 2023. Not All Spacings are Created Equal: The Effect of Text Spacings in On-the-go Reading Using Optical See-Through Head-Mounted Displays. In *Proceedings of the 2023 CHI Conference on Human Factors in Computing Systems (Hamburg, Germany) (CHI '23)*. Association for Computing Machinery, New York, NY, USA, Article 720, 19 pages. <https://doi.org/10.1145/3544548.3581430>
- [67] Deyao Zhu, Jun Chen, Xiaoqian Shen, et al. 2023. Minigpt-4: Enhancing vision-language understanding with advanced large language models. <https://doi.org/10.48550/arXiv.2304.10592> [A/OL].
- [68] Shangshang Zhu, Xinyu Su, and Yenan Dong. 2021. Effects of the font size and line spacing of simplified chinese characters on smartphone readability. *Interacting with Computers* 33, 2 (2021), 177–187. <https://doi.org/10.1093/iwc/iwab020>
- [69] Wei Zhuang, Yi Chen, Jian Su, Baowei Wang, and Chunming Gao. 2019. Design of human activity recognition algorithms based on a single wearable IMU sensor. *Int. J. Sen. Netw.* 30, 3 (Jan. 2019), 193–206. <https://doi.org/10.1504/ijnsnet.2019.100218>