

AQMLator — An Auto Quantum Machine Learning E-Platform

Tomasz Rybotycki Piotr Gawron

Abstract

A successful Machine Learning (ML) model implementation requires three main components: training dataset, suitable model architecture and training procedure. Given dataset and task, finding an appropriate model might be challenging. AutoML, a branch of ML, focuses on automatic architecture search — a meta method that aims at removing human from ML system design process. The success of ML and the development of quantum computing (QC) in recent years led to a birth of new fascinating field called Quantum Machine Learning (QML) that, amongst others, incorporates quantum computers into ML models. In this paper we present AQMLator, an Auto Quantum Machine Learning platform that aims to automatically propose and train the quantum layers of an ML model with minimal input from the user. This way, data scientists can bypass the entry barrier for QC and use QML. AQMLator uses standard ML libraries, making it easy to introduce into existing ML pipelines.

1 Introduction

Machine learning (ML) is one of the fastest-progressing research directions in applied computer science. The field investigates the development of algorithms that can learn from data by fitting a collection of model parameters to the data via iterative optimization of an objective function. The selection of a model structure, be it a neural network or kernel function, is a problem-dependent task often made by hand. But there exist Auto ML systems [14] that can choose a model automatically depending solely on the input data and the task at hand.

Quantum computing (QC) studies how hard computational problems can be efficiently solved using quantum mechanics. A large-scale error-corrected quantum computer can solve computational problems that don't have a classical solution. A prime example of that is Shor's algorithm [30] for integer factorization. The "holy grail" of applied QC is the so-called quantum supremacy or quantum advantage. That is the name for a technological milestone marking the moment when quantum machines will solve a specific task faster than the most advanced supercomputer. Although there have already been several quantum supremacy claims in recent years [4], there are yet no practical problems

solvable only by using quantum computing.

The search for such practical problems focuses on applications in the soft computing areas that are less susceptible to the current quantum hardware imperfections. One of the possible applications of QC is quantum machine learning (QML) [7]. This field of science investigates how quantum computers can be employed to build ML models that can be fit to data and then used during the inference process. In one of the QML scenarios, a variational quantum circuit forming a quantum neural network (QNN) constitutes only one part of the ML data processing pipeline. Since designing such a pipeline with a quantum component is challenging for non-experts in QC, we propose an auto ML solution that suggests ready-to-use QML models.

This paper is organized as follows. In the next section, we present a short overview of the state-of-the-art. We point out the challenges laid before auto(mated) (quantum) machine learning, the most recent techniques tackling these problems and the related software. In section 3, main of this work, we present AQMLator, an auto quantum machine learning (AQML) e-platform designed to fill the gap in the AQML literature. We overview its construction, design principles and key features. The paper is concluded with some insights about future works.

2 State of the art

As machine learning is getting progressively more complex, a need for methods of its automation arises. Complicated ML tasks like neural architecture search (NAS), hyperparameters optimization (HPO) or even model selection (MS) are often beyond the abilities of a scientist from outside the field. Automated machine learning was introduced as a way to address these shortcomings [15].

With the emergence of a new interdisciplinary field like quantum machine learning, a revision of the AutoML is required. QML models are often vastly different from their classical counterparts. While several standard techniques of tackling typical ML model creation problems still apply, automated quantum machine learning may require some adjustments due to the quantum nature of its models. For instance, when discussing QML, one no longer talk about NAS, but rather QAS (Quantum Architecture Search). A recent, extensive summary of differences between quantum and classical ML can be found in [9]. Adding quantum computing to the list of skills required to properly introduce a QML model to one’s research, it’s clear why the non-experts may be discouraged from using such models. That’s exactly the reason why Auto(mated) Quantum Machine Learning is required.

As pointed out in [9], one of the crucial challenges in QML is development of efficient quantum architecture search techniques. Given that parametrized (variational) quantum circuits can also be viewed as quantum machine learning models [6] QAS has significant impact on the whole field of quantum computing. That’s especially true if we additionally consider low circuit depth requirement

of the current, NISQ-era¹ machines.

There are many proposition for quantum architecture search automation. A vast area of these research is occupied by reinforcement learning-based techniques. They use an ML agent to autonomously explore the search space of possible circuits in order to find the architecture optimal for a given task [25, 19]. Recent works on QAS also use Kolmogorov-Arnold Networks that has gained some recognition in recent months [20]. These techniques, and a plethora of others (see [22]), although autonomous to some degree, use classical ML to find the optimal quantum circuit architecture. In order to use, and especially tweak them, specialized knowledge is required.

In a typical scenario, before one even tries solving N/QAS, they first consider what class of (Q)ML models they should use. With a development as rapid as in the case of ML, it comes as no surprise that this itself is a daunting task. Even if we restrict the their selection to hybrid-QML models, the number is still substantial [8]. Considering how vital model selection is for the research [27], how expensive the training of a model can be [12] and how the access to quantum resources is currently limited, a need of guidance in that matter becomes clear. Although [11] addresses this issue to some degree, the work is very technical and requires QC know-how.

When it comes to hyperparameter optimization, the situation is significantly better. Their importance [24, 23] and optimization [13] is a topic of multiple studies, especially in the context of quantum neural networks. These studies, although insightful, are often technical and don't provide any software. On the other hand, classical approaches have been shown to work well for QML models. In [21], for instance, the authors use Optuna hyperparameter optimization framework [1] to find hyperparameters for their hybrid models. What's especially important in the context of this work is that Optuna doesn't require any knowledge about its underlying algorithms, and thus can be considered an automated hyperparameter optimizer.

All the above solutions, albeit addressing the issues expected from automated machine learning system, never explicitly claimed to be such system. There's however a number of works where the authors regard their solutions as such. It's vital to start with a recent whitepaper [17]. Its authors review current classical AutoML solutions and their possible extensions for quantum models. In their other work [16], some of the authors present the AutoQML, an actual Python auto quantum machine learning framework. In [3] the authors propose other so-called AutoQML method that use genetic algorithms for automatic generation of trained, quantum-inspired classifiers. The term quantum-inspired was meant to underline the fact that the resultant model was supposed to run on a fully classical hardware despite it using unitary gates — common building block in quantum computing. Given the nature of this approach, it seems to be applicable for QML models. In [31] the authors propose a multi-locality search algorithm for initial points, circuit parameters and data preprocessing options. This paper, however, is highly technical. Finally, there are also signs

¹Noisy intermediate scale quantum.

of practical use of AQML for Wi-Fi sensing task [18], where the authors claim to use their so-called AutoAnsatz approach for quantum architecture search and hyperparameter optimization. We found that the code was provided only for the genetic-oriented AutoQML [2], even though the first AutoQML team has a GitHub repository [5].

3 AQMLator

We call our solution **Auto Quantum Machine Learning** platform — AQMLator [29]. It aims to enable data scientists, especially those without knowledge of QC, to use QML models. Given a task and the data, AQMLator will seek the model that fits it best. As a result, the platform will propose a quantum model, its circuit structure and its weights. The user can then use the suggested model as-is or encompass it in a hybrid quantum-classical model e.g. by extracting the proposed model as a torch layer [26].

In Figure 1, we present the data flow diagram of the AQMLator platform. It shows that the only input required from the user is the source of data and the task the user wants the model to perform. No specialized knowledge is required.

AQMLator can be used with simulators or physical quantum devices. In Figure 2, we present the sequence diagram of the model training and inference process using the our platform. The diagram shows that the device we use during the training may differ from the one used for inference. We can also see that throughout the training, AQMLator strives to minimize the reservation time and the number of costly quantum device calls. In that sense it is quantum resource aware (QRA).

As the goal of AQMLator is to provide a complex auto quantum machine learning solution, it had to address all of the challenges mentioned in the section above. It does not only that, but also provides the source code, abiding to the open science practices. In Table 1 we summarize features offered by the current auto quantum machine learning systems.

Table 1: Summary of the key features offered by the state-of-the-art AQML solutions. Notice that only AQMLator satisfies all of them. Features not mentioned in the respective works were marked with \times .

Solution	MS	QAS	HPO	QRA	Open source
AutoQML [16]	✓	✓	✓	✓	✗
AutoQML [3]	✗	✓	✓	✗	✓
AutoAnsatz	✗	✓	✓	✗	✗
AQMLator	✓	✓	✓	✓	✓

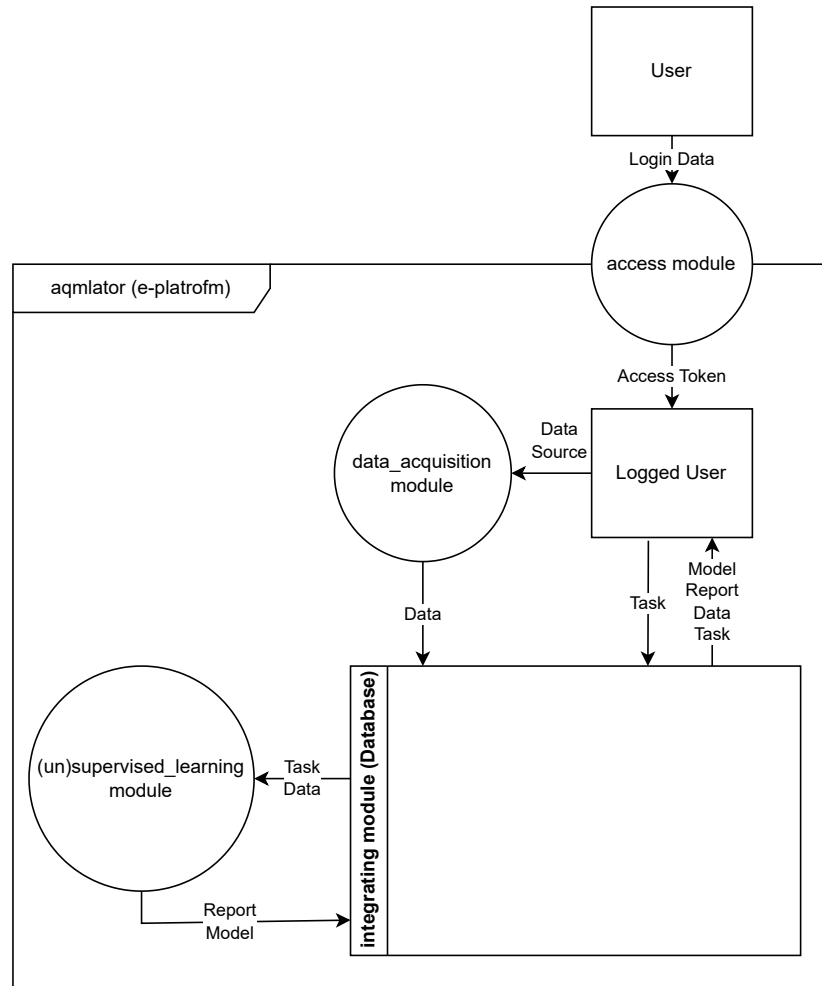


Figure 1: Data flow diagram of the AQMLator platform. Notice that the user's input is reduced only to task and data source specification.

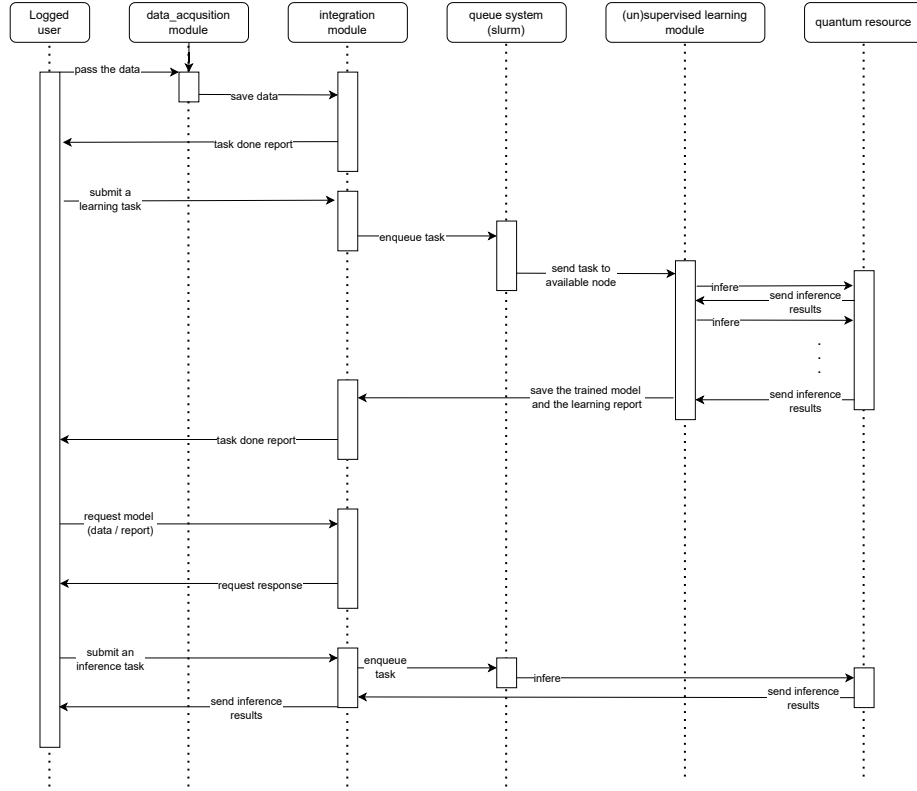


Figure 2: Sequence diagram of the quantum model training and inference process in AQMLator. The quantum resource we use can be classical (simulator) or quantum and, in general, can vary between the runs.

3.1 Design principles

There are several key ideas behind the development of AQMLator. First and foremost it is meant to be used by the non-QC and even non-ML practitioners. Ideally, after the installation the user should only provide the data and a task for which the model should be proposed. AQMLator will search for, and ultimately suggest a quantum machine learning model. We present the intended usage in the following code snippet.

```
1 # Initialize the model finder.
2 classifier_finder: ModelFinder = ModelFinder(
3     task_type=MLTaskType.CLASSIFICATION,
4     features=cls_x,
5     classes=cls_y,
6     n_cores=1, # Can be left blank.
7     n_trials=n_trials, # Can be left blank.
8     n_seeds=n_seeds, # Can be left blank.
9     n_epochs=n_epochs, # Can be left blank.
10    device=dev, # Will use default simulator if left blank.
11 )
12 # Find the model.
13 model_finder: QMLModel = classifier_finder.find_model()
```

The ease of access is further improved by the detailed documentation [28], well-commented code and numerous examples of usage found in the unit tests distributed with the code.

The simplicity of use doesn't impair our solution in any way. AQMLator covers a range of standard ML tasks (classification, linear regression, clustering) and a number of models (QNN, Quantum Kernels, Restricted Boltzmann Machines). It was also designed with the extendability and customization in mind. For example, default distribution of AQMLator suggests two data embedding methods: `AngleEmbedding` or `AmplitudeEmbedding`. One can see that in the one of configuration dicts of the `tuner.py` module.

```
1 data_embeddings: Dict[str, Dict[str, Any]] = {
2     "ANGLE": {"constructor": AngleEmbedding, "kwargs": {}, "
3         fixed_kwargs": {}},
4     "AMPLITUDE": {
5         "constructor": AmplitudeEmbedding,
6         "kwargs": {},
7         "fixed_kwargs": {"pad_with": 0, "normalize": True},
8     },
9 }
```

Extending the `data_embeddings` dict with different, `pennylane`-compatible embedding methods, will automatically increase the available search-space of the `ModelFinder`. Additional out-of-the-box QML model layers and data embedding methods are described in the PennyLane documentation [32]. Similar extensibility also applies to the other parts of the framework (models, layers, optimizers, ML tasks), yet it may require competences in either ML or QC.

AQMLator implements the notion of limited quantum resources budget and aims to find such QML model that will require the least number of quantum

device calls during the training on actual device, while at least maintaining the evaluation metric threshold specified by the user. By default AQMLator uses mean accuracy and silhouette scores for supervised and unsupervised models respectively. Both are standard ML models evaluation methods. The user can easily introduce their own evaluation functions either globally, by modifying the `QMLModel.score` method or for each model separately.

AQMLator is a framework developed in Python 3.11 using standard (Q)ML libraries, such as PennyLane, `sklearn` (SciKit-Learn), PyTorch and Optuna with a PostgreSQL database. PennyLane provided the basic building blocks for our supervised learning models. We used `sklearn` mixins to provide a standard interface for our models. PennyLane allows one to import its models as PyTorch layers. This makes introduction of the AQMLator-found models into the current ML pipelines seamless. Optuna is the heart of our framework, as it's used for model selection, quantum architecture search and hyperparameter optimization. Finally, with `optuna-dashboard` we are also able to interactively review experiments' results stored in the PostgreSQL database. Our unsupervised learning module is an extension of the implementation provided by QBM4EO project [10]. AQMLator is a fully-documented, unit-tested, open-source software available via PyPi [29].

3.2 Quantum Architecture Search

AQMLator treats quantum architecture search as a hyperparameter optimization task. By doing so, we can use Optuna to find both model and its architecture. During the Optuna optimization process, we first sample the number of layers that the model will have.

```

1 kwargs: Dict[str, Any] = {
2     "wires": len(self._x[0]),
3     "n_layers": trial.suggest_int(
4         "n_layers" + self._optuna_postfix,
5         self._models_dict[model_type]["n_layers"][0],
6         self._models_dict[model_type]["n_layers"][1],
7     ),
8     "n_epochs": self._n_epochs,
9     "accuracy_threshold": self._minimal_accuracy,
10 }
```

The layers number's bound, both maximal and minimal, can be customized for each model in one of the tuner's customization dicts. For instance, in the default AQMLator distribution, we can see that our `QNNBinaryClassifier` has 1–3 layers, while our `QuantumKernelBinaryClassifier` can have 3–5 layers.

```

1 binary_classifiers: Dict[str, Dict[str, Any]] = {
2     "QNN": {
3         "constructor": QNNBinaryClassifier,
4         "kwargs": {
5             "batch_size": (15, 25), # Might need to be data size-
6                                     dependent instead.
7         },
8         "fixed_kwargs": {},
9     },
10 }
```

```

8         "n_layers": (1, 3),
9     },
10    "QEK": {
11        "constructor": QuantumKernelBinaryClassifier,
12        "kwargs": {},
13        "fixed_kwargs": {},
14        "n_layers": (3, 5),
15    },
16 }

```

With the layers' number set, AQMLator uses `Optuna` to propose the data embedding method and the following layers of the model.

```

1 def _suggest_supervised_model_kwargs(
2     self, trial: optuna.trial.Trial, model_type: str
3 ) -> Dict[str, Any]:
4
5     <...>
6
7     self._suggest_embedding(trial, kwargs)
8     self._suggest_layers(trial, kwargs)
9
10    <...>

```

AQMLator samples PennyLane data embedding methods and QML model layers, or rather their constructors, as categorical parameters. Additional parameters, if present, can be specified in one of the configuration dicts in `tuner.py`.

```

1 def _suggest_layers(
2     self, trial: optuna.trial.Trial, kwargs: Dict[str, Any]
3 ) -> None:
4
5     <redacted docstrings>
6
7     layers: List[Type[qml.operation.Operation]] = []
8
9     for i in range(kwargs["n_layers"]):
10         layer_type: str = trial.suggest_categorical(
11             f"layer_{i}" + self._optuna_postfix, list(layer_types)
12         )
13         layers.append(layer_types[layer_type]["constructor"])
14
15     kwargs["layers"] = layers
16     kwargs.pop("n_layers") # No longer needed.

```

After layers sampling is done, the model creation is possible. It requires calling the constructors in the same order they were sampled. We repeat this process a user-specified number of times. The model that scored best, that is met the quality metric threshold and minimized the number of quantum device calls, is returned by the end of the search.

3.3 Hyperparameters optimization

Hyperparameters optimization with AQMLator is a two-part process. Main part of the optimization takes place during the model search. Analogously to

the data embedding method and model layers, a number of additional parameters is suggested by Optuna. Consider the following method of the `ModelFinder`.

```

1 def _suggest_unsupervised_model_kwargs(
2     self, trial: optuna.trial.Trial, model_type: str
3 ) -> Dict[str, Any]:
4     lbae_input_shape: Tuple[int] = (1,) + np.array(self._x[0]).
5         shape
6     lbae_input_size: int = prod(lbae_input_shape)
7
8     kwargs: Dict[str, Any] = {
9         "lbae_input_shape": lbae_input_shape,
10        "lbae_out_channels": trial.suggest_int(
11            name="lbae_out_channels",
12            low=floor(sqrt(lbae_input_size)),
13            high=ceil(0.75 * lbae_input_size),
14        ),
15    }
16
17    kwargs["rbm_n_visible_neurons"] = kwargs["lbae_out_channels"]
18
19    kwargs["rbm_n_hidden_neurons"] = trial.suggest_int(
20        name="rbm_n_hidden_neurons",
21        low=floor(sqrt(kwargs["lbae_out_channels"])),
22        high=ceil(0.75 * kwargs["lbae_out_channels"]),
23    )
24
25    kwargs_data: Dict[str, Any] = self._models_dict[model_type]["
26        kwargs"]
27
28    kwargs["lbae_n_layers"] = trial.suggest_int(
29        "lbae_n_layers" + self._optuna_postfix,
30        kwargs_data["lbae_n_layers"][0],
31        kwargs_data["lbae_n_layers"][1],
32    )
33
34    kwargs["fireing_threshold"] = trial.suggest_float(
35        "fireing_threshold" + self._optuna_postfix,
36        kwargs_data["fireing_threshold"][0],
37        kwargs_data["fireing_threshold"][1],
38    )
39
40    kwargs["n_epochs"] = self._n_epochs
41
42    return kwargs

```

One can see that `lbae_out_channels`, `rbm_n_hidden_neurons`, `lbae_n_layers`, `n_epochs`, all hyperparameters of the unsupervised model, are selected with Optuna. In the case of supervised learning models the number of layers is the most important hyperparameter.

The second part of HPO using AQMLator concerns model training. If the user would like to ensure that the default training method — `PennyLane GradientDescentOptimizer` — is the optimal one, they can use our `HyperparameterTuner` to compare the training performance using different

optimizers. This is done by instantiating the tuner and calling its only public method, as presented on the code snippet below.

```
1 tuner: HyperparameterTuner = HyperparameterTuner(  
2     x,  
3     y,  
4     classifier, # Or any other QMLModel.  
5     n_seeds=n_seeds,  
6     n_trials=n_trials,  
7 )  
8 tuner.find_hyperparameters()
```

3.4 Experiments revision with `optuna-dashboard`

Once model finding or hyperparameter tuning experiments are done, their results can be interactively reviewed using `optuna-dashboard`. For that to happen, however, the user has to specify one of the available types of databases as the `Optuna` storage. We present an example of how `optuna-dashboard` presents the experiment results in the Figure 3. Notice that `optuna-dashboard` also allows one to access additional info about each data point over plot on mouse hover. This feature is not shown in the figure.

4 Conclusions and future work

In this paper, we present AQMLator — an auto, quantum machine learning platform designed for users without knowledge in quantum computing and very limited experience in machine learning. We argue that the minimal requirements presented before the user will allow a broad audience to include QML techniques in their ML pipelines, thus filling the gap in the field of accessible auto quantum machine learning platforms.

Our approach is open source, can be run on both simulators and real quantum devices via `qiskit`. It fully automatically suggests the QML model given only the data and task from the user. The platform was built using standard (Q)ML libraries, allowing a seamless introduction of the resultant models to the existing (Q)ML pipelines. It's also fully documented, making it easy to use, extend and customize to one's needs.

Although complete in its current form, there's a lot of ways AQMLator could be improved. A natural course of action would be to introduce additional layers, data embedding methods and models to the default version of the framework, so that the users won't have to specify them themselves. Another approach would be to introduce advanced reinforced learning-based techniques of quantum architecture search to our framework, so that inspection of the whole available circuit space would be done in a more complete fashion. We could also further simplify the process of adding additional evaluation metrics to AQMLator and enable multiobjective optimization native to `Optuna`. This way the user could directly specify the desired cost-to-quality ratio.

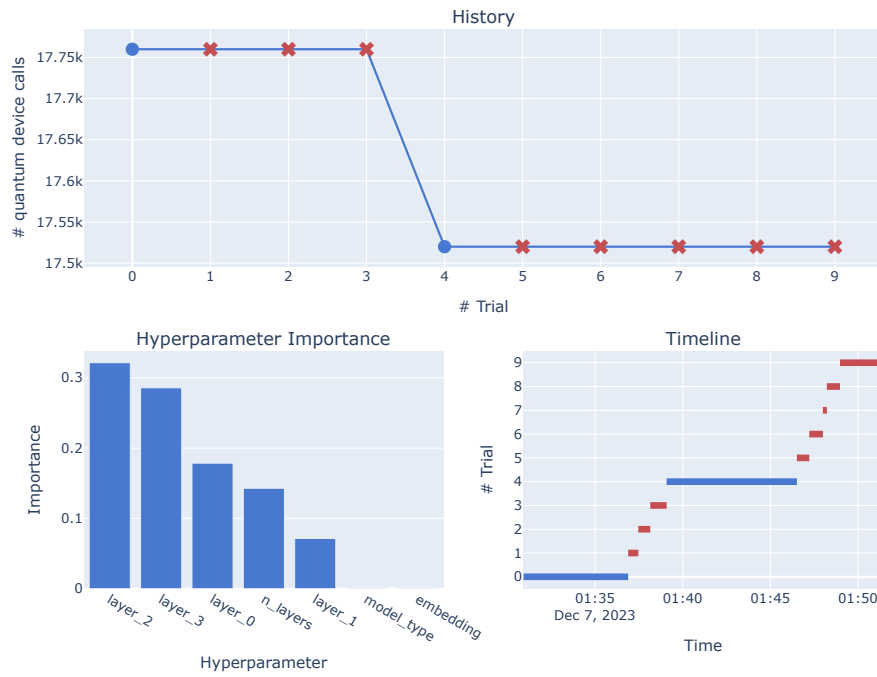


Figure 3: An example results of model finding using AQMLator. Do note that additional information, specifically values of the hyperparameters for a given trial, are accessible via interaction with the plot in the `optuna-dashboard`.

Acknowledgment

The authors would like to thank Etos sp. z o.o. and the QBM4EO team for providing the QBM4EO code. We acknowledge the financial support by the EuroHPC PL project co-financed by EU within the Smart Growth Operational Programme (contract no. POIR.04.02.00-00-D014/20-00). We gratefully acknowledge the funding support by program “Excellence Initiative — Research University” for the AGH University of Krakow as well as the ARTIQ project ARTIQ/0004/2021.

References

- [1] Takuya Akiba, Shotaro Sano, Toshihiko Yanase, Takeru Ohta, and Masanori Koyama. Optuna: A next-generation hyperparameter optimization framework, 2019.
- [2] Sergio Altares-López, Juan José García-Ripoll, and Angela Ribeiro. Autoqml: Quantum inspired kernels by using genetic algorithms for grayscale images [source code]. <https://codeocean.com/capsule/5670396/tree>, 2023.
- [3] Sergio Altares-López, Juan José García-Ripoll, and Angela Ribeiro. Autoqml: Automatic generation and training of robust quantum-inspired classifiers by using evolutionary algorithms on grayscale images. *Expert Systems with Applications*, 244:122984, 2024.
- [4] Frank Arute, Kunal Arya, Ryan Babbush, Dave Bacon, Joseph C Bardin, Rami Barends, Rupak Biswas, Sergio Boixo, Fernando GSL Brandao, David A Buell, et al. Quantum supremacy using a programmable superconducting processor. *Nature*, 574(7779):505–510, 2019.
- [5] AutoQML Team. Autoqml repository. <https://github.com/AutoQML>, 2023. Accessed: 2024-09-18.
- [6] Marcello Benedetti, Erika Lloyd, Stefan Sack, and Mattia Fiorentini. Parameterized quantum circuits as machine learning models. *Quantum Science and Technology*, 4(4):043001, nov 2019.
- [7] Jacob Biamonte, Peter Wittek, Nicola Pancotti, Patrick Rebentrost, Nathan Wiebe, and Seth Lloyd. Quantum machine learning. *Nature*, 549(7671):195–202, 2017.
- [8] Joseph Bowles, Shahnawaz Ahmed, and Maria Schuld. Better than classical? the subtle art of benchmarking quantum machine learning models, 2024.
- [9] M. Cerezo, G. Verdon, H.Y. Huang, et al. Challenges and opportunities in quantum machine learning. *Nature Computational Science*, 2:567–576, 2022.

- [10] Feral Qubits. Qbm4eo: Supervised quantum machine learning system for earth land cover understanding. <https://feralqubits.github.io/qbm4eo-1p/>. Accessed: 2024-09-18.
- [11] A.A. Gentile, B. Flynn, S. Knauer, et al. Learning models of quantum systems from experiments. *Nature Physics*, 17:837–843, 2021.
- [12] Elia Guerra, Francesc Wilhelmi, Marco Miozzo, and Paolo Dini. The cost of training machine learning models over distributed data sources. *IEEE Open Journal of the Communications Society*, 4:1111–1126, 2023.
- [13] Sabrina Herbst, Vincenzo De Maio, and Ivona Brandic. On optimizing hyperparameters for quantum neural networks, 2024.
- [14] Frank Hutter, Lars Kotthoff, and Joaquin Vanschoren, editors. *Automated Machine Learning*. Springer International Publishing, 2019.
- [15] Frank Hutter, Lars Kotthoff, and Joaquin Vanschoren, editors. *Automated Machine Learning: Methods, Systems, Challenges*. Springer, Cham, 2019.
- [16] D. Klau, H. Krause, D.A. Kreplin, M. Roth, C. Tutschku, and M. Zöller. AutoQML – A Framework for Automated Quantum Machine Learning. Technical report, 2023.
- [17] Dennis Klau, Marc Zöller, and Christian Tutschku. Bringing quantum algorithms to automated machine learning: A systematic review of automl frameworks regarding extensibility for qml algorithms, 2023.
- [18] Toshiaki Koike-Akino, Pu Wang, and Ye Wang. Autoqml: Automated quantum machine learning for wi-fi integrated sensing and communications, 2022.
- [19] Akash Kundu. Reinforcement learning-assisted quantum architecture search for variational quantum algorithms, 2024.
- [20] Akash Kundu, Aritra Sarkar, and Abhishek Sadhu. Kanqas: Kolmogorov-arnold network for quantum architecture search, 2024.
- [21] Luca Lusnig, Asel Sagingalieva, Mikhail Surmach, Tatjana Protasevich, Ovidiu Michiu, Joseph McLoughlin, Christopher Mansell, Graziano de’ Petris, Deborah Bonazza, Fabrizio Zanconati, Alexey Melnikov, and Fabio Cavalli. Hybrid quantum image classification and federated learning for hepatic steatosis diagnosis. *Diagnostics*, 14(5), 2024.
- [22] Darya Martyniuk, Johannes Jung, and Adrian Paschke. Quantum architecture search: A survey, 2024.
- [23] C. Moussa, Y.J. Patel, V. Dunjko, et al. Hyperparameter importance and optimization of quantum neural networks across small datasets. *Machine Learning*, 113:1941–1966, 2024.

- [24] C. Moussa, J.N. van Rijn, T. Bäck, and V. Dunjko. Hyperparameter importance of quantum neural networks across small datasets. In P. Pascal and D. Ienco, editors, *Discovery Science*, volume 13601 of *Lecture Notes in Computer Science*. Springer, Cham, 2022.
- [25] Mateusz Ostaszewski, Lea M. Trenkwalder, Wojciech Masarczyk, Eleanor Scerri, and Vedran Dunjko. Reinforcement learning for optimization of variational quantum circuit architectures, 2021.
- [26] Adam Paszke, Sam Gross, Soumith Chintala, Gregory Chanan, Edward Yang, Zachary DeVito, Zeming Lin, Alban Desmaison, Luca Antiga, and Adam Lerer. Automatic differentiation in PyTorch. In *NIPS-W*, 2017.
- [27] Sebastian Raschka. Model evaluation, model selection, and algorithm selection in machine learning, 2020.
- [28] Rybotycki, Tomasz and Gawron, Piotr. Aqmlator documentation. <https://aqmlator.readthedocs.io/en/latest/index.html>. Accessed: 2024-09-18.
- [29] Rybotycki, Tomasz and Gawron, Piotr. Aqmlator pypi page. <https://pypi.org/project/AQMLator/>. Accessed: 2024-09-18.
- [30] P.W. Shor. Algorithms for quantum computation: discrete logarithms and factoring. In *Proceedings 35th Annual Symposium on Foundations of Computer Science*, pages 124–134, 1994.
- [31] Omer Subasi. Toward automated quantum variational machine learning, 2023.
- [32] Xanadu Quantum Technologies. PennyLane documentation. <https://docs.pennylane.ai/en/stable/index.html>. Accessed: 2024-09-18.