

# Generative AI in Industrial Machine Vision - A Review

Hans Aoyang Zhou<sup>1†</sup>, Dominik Wolfschläger<sup>1†</sup>,  
Constantinos Florides<sup>1†</sup>, Jonas Werheid<sup>1†</sup>, Hannes Behnen<sup>1†</sup>,  
Jan-Henrik Woltersmann<sup>1†</sup>, Tiago C. Pinto<sup>3†</sup>,  
Marco Kemmerling<sup>1</sup>, Anas Abdelrazeq<sup>1</sup>, Robert H. Schmitt<sup>1,2</sup>

<sup>1</sup>Laboratory for Machine Tools and Production Engineering, WZL, —  
RWTH Aachen University, Campus-Boulevard 30, Aachen, 52074,  
Germany.

<sup>2</sup>Fraunhofer IPT, Steinbachstr. 17, Aachen, 52074, Germany.

<sup>3</sup>LABMETRO, EMC, Universidade Federal de Santa Catarina, CP5053,  
88040-970, Florianopolis, Brazil.

\*Corresponding author(s). E-mail(s): [hans.zhou@wzl-iqs.rwth-aachen.de](mailto:hans.zhou@wzl-iqs.rwth-aachen.de);  
Contributing authors: [dominik.wolfschlaeger@wzl-iqs.rwth-aachen.de](mailto:dominik.wolfschlaeger@wzl-iqs.rwth-aachen.de);  
[constantinos.florides@wzl-iqs.rwth-aachen.de](mailto:constantinos.florides@wzl-iqs.rwth-aachen.de); [jonas.werheid@wzl-iqs.rwth-aachen.de](mailto:jonas.werheid@wzl-iqs.rwth-aachen.de);  
[hannes.behnen@wzl-iqs.rwth-aachen.de](mailto:hannes.behnen@wzl-iqs.rwth-aachen.de);  
[jan-henrik.woltersmann@wzl-iqs.rwth-aachen.de](mailto:jan-henrik.woltersmann@wzl-iqs.rwth-aachen.de); [tiago.pinto@ufsc.br](mailto:tiago.pinto@ufsc.br);  
[marco.kemmerling@wzl-iqs.rwth-aachen.de](mailto:marco.kemmerling@wzl-iqs.rwth-aachen.de);  
[anas.abdelrazeq@wzl-iqs.rwth-aachen.de](mailto:anas.abdelrazeq@wzl-iqs.rwth-aachen.de);  
[robert.schmitt@wzl-iqs.rwth-aachen.de](mailto:robert.schmitt@wzl-iqs.rwth-aachen.de);

<sup>†</sup>These authors contributed equally to this work.

## Abstract

Machine vision enhances automation, quality control, and operational efficiency in industrial applications by enabling machines to interpret and act on visual data. While traditional computer vision algorithms and approaches remain widely utilized, machine learning has become pivotal in current research activities. In particular, generative Artificial Intelligence (AI) demonstrates promising potential by improving pattern recognition capabilities, through data augmentation, increasing image resolution, and identifying anomalies for quality control. However, the application of generative AI in machine vision is still in its early stages due to challenges in data diversity, computational requirements, and the

necessity for robust validation methods. A comprehensive literature review is essential to understand the current state of generative AI in industrial machine vision, focusing on recent advancements, applications, and research trends. Thus, a literature review based on the PRISMA guidelines was conducted, analyzing over 1,200 papers on generative AI in industrial machine vision. Our findings reveal various patterns in current research, with the primary use of generative AI being data augmentation, for machine vision tasks such as classification and object detection. Furthermore, we gather a collection of application challenges together with data requirements to enable a successful application of generative AI in industrial machine vision. This overview aims to provide researchers with insights into the different areas and applications within current research, highlighting significant advancements and identifying opportunities for future work.

**Keywords:** Machine Vision, Generative Artificial Intelligence, Deep Learning, Machine Learning, Manufacturing

## 1 Introduction

Visual inspection performed by trained inspectors is still widely used in industry, but since the 1970s, automated machine vision has been systematically introduced [1]. Industrial machine vision, an essential component of modern manufacturing processes, involves the processing and analysis of images to automate tasks, including quality inspection, object or defect detection, and process control [2]. Traditional computer vision systems rely on classical algorithms and techniques, that require hand-crafted features, which, although practical, have limitations in handling complex scenarios with significant variability and unforeseen cases [2, 3]. In the 1980s and 1990s, technology advanced with techniques such as digital image processing, texture, and color analysis, supported by better hardware and software [4]. It relied on predefined algorithms for tasks like quality inspection and object recognition [3, 5].

The late 1990s and early 2000s saw a shift towards machine learning, where models like Support Vector Machines (SVMs) [6], Random Forests [7], and Artificial Neural Networks (ANNs) enabled systems to learn in a data-driven way, improving their performance to handle real-world variability and complexity [2]. The true revolution in machine vision came along with the development of Deep Learning (DL) in the 2010s. Convolutional Neural Networks (CNNs) have proved exceptionally powerful for image processing tasks. CNNs enabled machines to automatically learn hierarchical features from raw image data [8], vastly improving performance on tasks such as image classification, image segmentation, object detection, defect detection, and pose estimation [4, 9–11]. Landmark models like AlexNet, VGG, and ResNet showcased the potential of DL, leading to rapid adoption in both academic research and industry [2].

Generative Artificial Intelligence (GenAI) represents the latest frontier in the evolution of machine vision. Unlike traditional discriminative models that classify or recognize patterns, GenAI models can create new data instances. While most popular

GenAI models and innovations are designed for human interaction, there is a significant opportunity to explore how GenAI can transform industrial manufacturing. Comparable alternatives for data generation like simulations require expert domain knowledge and manual execution. Thus, for industrial manufacturing applications, their use is limited to the pre-processing and post-processing steps. Whereas, GenAI methods once trained have the potential to automate currently manual processing steps during manufacturing. Due to its promising potential, GenAI has been applied to different machine vision use cases, where each proposed solution was developed under its use case specific constraints. This collection of findings and experiences compiled over the machine vision research landscape hold valuable insights for other practitioners that aim to use GenAI for their own research purposes. Despite the existing knowledge of applying GenAI in various machine vision use cases, to the best of our knowledge, there is no review dedicated to GenAI in the context of industrial machine vision that consolidates the available application experience. The only literature reviews that mention GenAI within the context of industrial machine vision, focus on AI in general applied to industrial machine vision tasks within specific manufacturing domains like printed circuit boards [12], silicon wafers [13], general defect recognition [14], or surface defect recognition [15].

This reviews contributions are: (i) it gives a general overview about GenAI methods used in industrial machine vision applications, (ii) provides an overview of the tools, potentials, and challenges when applying GenAI, and (iii) presents the benefits of GenAI in typical machine vision applications for practitioners.

From the objectives, we derive the following research questions addressed in this review:

1. Which GenAI model architectures are used within industrial machine vision applications?
2. Which requirements and properties must GenAI methods fulfill to be transferable to the domain of industrial machine vision?
3. To which industrial machine vision tasks have GenAI successfully been applied?

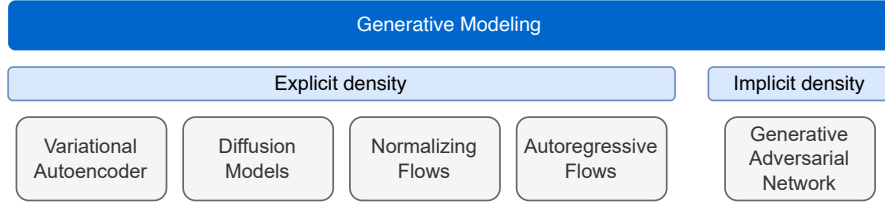
This work is structured as follows. First, an overview of the field and methods of GenAI is given in Section 2. Section 3 presents the methodology used for conducting the literature review, including a comprehensive justification of the derivation of exclusion criteria and the choice of the information to be extracted from the literature. Section 4 presents the search results and its characteristics, followed by an extensive analysis of the extracted data. The results of the literature review are discussed with respect to the research questions in Section 5. The discussion also concludes with a reflection of the biases and limitations of the applied literature review methodology. The paper concludes, by outlining the central results of the review and pointing out guidelines for the application of GenAI in the industrial machine vision tasks.

## 2 Generative Artificial Intelligence

The field of GenAI represents semi-supervised and unsupervised DL techniques that aim to learn the probability distribution  $p(x)$  of a given dataset  $x \in \mathcal{X}$ . In the context

of DL, GenAI methods approximate the probability distribution  $p(x)$  using ANNs that are parameterized with weights  $\Theta$ , resulting in a parametric model  $p_{\Theta}(x)$ . Compared to discriminative DL techniques, which approximate a probability distribution  $p(y|x)$  over an attribute (or label)  $y$  given an input  $x$ , generative models  $\mathcal{G}$  can be used to draw samples  $\tilde{x} \sim p_{\Theta}(\tilde{x})$  that resemble instances from the training data distribution [16].

The estimation of  $p(x)$  can be divided into *explicit* and *implicit* approaches. While explicit estimation models try to provide a parametrization of the probability density  $p_{\Theta}(x)$ , implicit estimation models build a stochastic process that synthesizes data [17]. An overview about the taxonomy of GenAI (cf. Figure 1) summarizes existing approaches to estimate  $p_{\Theta}(x)$ . Independent of the model type, their ability to generate photorealistic high-resolution images has attracted their use in solving classical computer vision tasks like image inpainting, image denoising, image-to-image translation, and other image editing problems. Their promising performance in academic benchmarks, make them relevant for the domain of machine vision. Further descriptions of each model architecture with their advantages and constraints will be explored in the following subsections.



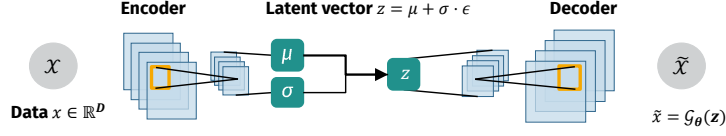
**Fig. 1** Taxonomy of GenAI approaches. The task of density estimation can be achieved through an explicit or implicit density estimation. Adapted from [17].

## 2.1 Variational Autoencoders

Derived from the assumption that images are generated from an unknown source described by a latent vector  $z$ , *Latent Variable Models*  $p_{\Theta}(x|z)$  use CNNs to generate samples  $x$  from a prior distribution  $p(z)$ . One of the most prominent latent variable models is the Variational Autoencoder (VAE) proposed by KINGMA [18], which extends a deterministic autoencoder architecture with a probabilistic latent variable model  $p_{\Theta}(x, z) = p_{\Theta}(x|z)p_{\Theta}(z)$ . As shown in Figure 2, VAEs consist of an encoder, a decoder, and the probabilistic latent variable. The VAE solves the challenge of the unregularized distribution of the latent space of autoencoder models by imposing a (multi-variate) normal distribution  $\mathcal{N}$  into the latent space:

$$\mathcal{N}(x; \mu, \sigma) = \frac{1}{\sqrt{2\pi\sigma^2}} e^{-\frac{(x-\mu)^2}{2\sigma^2}} \quad (1)$$

However, due to the Gaussian prior, VAEs will likely generate blurry images on larger resolutions stems [19]. Nonetheless, the VAE is a fundamental and well-known architecture within the field of GenAI.



**Fig. 2** The VAE architecture is displayed with both encoder and decoder, where the encoder encodes the input data  $x$  with dimensions  $D$  into a representation of mean  $\mu$  and standard deviation  $\sigma$  values, resulting together with  $\epsilon \sim \mathcal{N}(0, 1)$  in the latent variable  $z = \mu + \sigma\epsilon$ . Afterward, the decoder  $\mathcal{G}$  decodes the latent variable back into an image  $\tilde{x} = \mathcal{G}_\Theta(z)$ , with weights  $\Theta$ .

## 2.2 Diffusion Models

*Diffusion models* [20, 21] represent a class of probabilistic models that use a Markov process of  $T$  steps to gradually transform a sample  $x_0$  into noise. At each time step  $t$ , this forward noising process applies Gaussian noise with variance  $\beta_t$  to the sample and can be described formally with the identity matrix  $I$  as follows

$$x_T \sim \mathcal{N} : p(x_t | x_{t-1}) = \mathcal{N}\left(x_t; \sqrt{1 - \beta_t}x_{t-1}, \beta_t \cdot I\right). \quad (2)$$

In the reverse direction, a generative model is trained to remove the noise added in one step  $t$ . They generate images from pure noise by applying the reverse diffusion process for  $T$  steps. Since 2020, the popularity of diffusion models has increased significantly, particularly when conditional diffusion processes through combination with models like CLIP [22] were introduced. Noteworthy contributions, such as Stable Diffusion [23], and OpenAI’s DALL-E [24], have additionally played pivotal roles in elevating the recognition of diffusion models. However, despite the stable training and the high diversity in the generation process, the necessity of applying the model  $T$  times to generate one image poses the challenge of low inference speed.

## 2.3 Normalizing Flows

*Normalizing flows* are identical to VAE in the sense, that they are able to encode a complex distribution (like an image) into a simple distribution (normal distribution) and vice versa. However, VAEs encoder and decoder are different models with different weights, whereas for normalizing flows, the encoding and decoding is done with the same invertible model  $p_\Theta(x)$ . This invertible model consists of a sequence of invertible functions  $f : \mathbb{R}^d \rightarrow \mathbb{R}^d$  with their corresponding inverse function  $g = f^{-1}$ . When applying this function to a random variable  $x \sim p(x)$ , the distribution of the resulting

random variable  $y = f(x)$  is yield by the change of variables rule:

$$p(y) = p(x) \left| \det \frac{\partial f^{-1}}{\partial y} \right| = p(x) \left| \det \frac{\partial f}{\partial y} \right|^{-1} \quad (3)$$

Given a series of  $K$  inverse mapping functions, a variable with distribution  $p_0$  can be transformed into an arbitrarily complex density  $p_K(x_K)$  with

$$x_K = f_K \circ \dots \circ f_2 \circ f_1(x_0) \\ \ln p_K(x_K) = \ln p_0(x_0) - \sum_{k=1}^K \ln \left| \det \frac{\partial f_k}{\partial x_{k-1}} \right| \quad (4)$$

Normalizing flows provide flexibility when it comes to generative modelling because of their precise likelihood evaluation and efficient sampling. However, for large datasets, there is a trade-off since a larger amount of training data means an increase in the need for computational resources [25].

## 2.4 Autoregressive Models

*Autoregressive models* utilize the chain rule of probability to break down the joint probability of a set of variables into a sequence of conditional probabilities. Mathematically, this is expressed as

$$p(x) = p(x_1, x_2, \dots, x_n) = \prod_{i=1}^n p(x_i | x_1, x_2, \dots, x_{i-1}). \quad (5)$$

Based on each sequence of conditional probabilities, Autoregressive Models can directly maximize the likelihood of predicting data by minimizing the negative log-likelihood. However, increasing the dimensionality of provided data, such as images, negatively impacts their sampling time. Furthermore, data needs to be broken down into specific orders. The selection order is evident for certain modalities, like text and audio. However, for other modalities, such as images, this is not the case, and it can affect the performance of the network architecture in use [16, 26].

To address these challenges, various architectural improvements were introduced, such as in Masked Multi-Layer Perceptrons (MLPs) using time-dependent masks to ensure the autoregressive property or in Recurrent Neural Networks (RNNs) which are suitable for sequential data modeling [16]. Also, autoregressive models are applied for analyzing images pixel-by-pixel and are combined with various neural network architectures such as CNN, RNN, VAE, etc. to improve their modeling performance [26]. However, due to the sequential sampling method of autoregressive models, their sampling time is usually too high for use cases with real-time constraints.

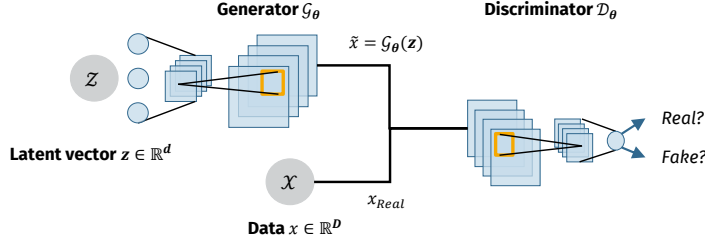
## 2.5 Generative Adversarial Nets

The recent success of GenAI is founded on the development of the Generative Adversarial Network (GAN) architecture as depicted in figure 3. GANs, first proposed by GOODFELLOW in 2014, use a technique from game theory to train a conglomerate of

a generator network  $\mathcal{G}$  and a discriminator network  $\mathcal{D}$  [27]. The generator represents a mapping function  $\mathcal{G} : \mathbb{R}^d \rightarrow \mathbb{R}^D$  that takes a  $d$ -dimensional vector  $z \sim p(z)$  sampled from a simple prior distribution as input to generate a synthetic (fake) image  $\tilde{x} \in \mathbb{R}^D$  according to the learned distribution  $p_{\mathcal{G}}(x)$ . Usually, the discriminator represents a function  $\mathcal{D} : \mathbb{R}^D \rightarrow [0, 1]$  which predicts whether a given real image  $x$  or synthetic image  $\tilde{x}$  belongs to the data distribution  $p(x)$ . In this way, the challenge of providing an objective function that allows to optimize the generator parameters to sample from the data distribution is reformulated by means of a binary classification task. The objective function for training the two networks is [27]:

$$\mathcal{L}_{\text{Vanilla GAN}} = E_{x \sim p(x)} [\log(\mathcal{D}(x))] + E_{z \sim p(z)} [\log(1 - \mathcal{D}(\mathcal{G}(z)))] \quad (6)$$

Thereby, the difference between  $p(x)$  and  $p_{\mathcal{G}}(x)$  is measured by the discriminator and used to refine the weights of the generator to generate samples that resemble those from the data distribution  $p(x)$ . During training, the discriminator is exposed to alternating synthetic images from  $\mathcal{G}$  and real images to effectively learn to classify real and fake images. The generator uses the feedback of the discriminator to learn to produce more realistic synthetic images to deceive the discriminator and ultimately approximate the intractable true probability distribution  $p_{\mathcal{G}}(x) \approx p(x)$ . This is called an adversarial game, because the generator tries to maximize the probability to deceive the discriminator and the discriminator follows the opposite goal. The min-max optimization problem tries to find the Nash equilibrium, which corresponds to finding a saddle point in the landscape of  $\mathcal{L}_{\text{Vanilla GAN}}$ . This makes the training of GANs particularly unstable. One possible issue is the *mode collapse* phenomenon, which occurs when one of the networks learns too fast while the other cannot catch up with it, so that the feedback gradient vanishes [28].



**Fig. 3** The GAN architecture is displayed with both generator  $\mathcal{G}_\Theta$  and discriminator  $\mathcal{D}_\Theta$ , both parameterized with weights  $\Theta$ . During training,  $\mathcal{G}_\Theta$  generates a fake image  $\tilde{x} \in \mathbb{R}^D$  from a latent vector  $z \in \mathbb{R}^d$ . Afterward,  $\tilde{x}$  and  $x_{\text{Real}}$  are both used to train  $\mathcal{D}_\Theta$ , which tries to predict whether the image is from the real data distribution  $p(x)$  or the fake data distribution  $p_{\mathcal{G}}(x)$ .

Numerous enhanced GAN model architectures were developed since then. In the vanilla GAN implementation [27],  $\mathcal{D}$  and  $\mathcal{G}$  are composed of feed-forward neural networks and therefore capable of generating realistically-appearing images only at small resolutions. To improve the quality of generated images, the Deep Convolutional Generative Adversarial Network (DCGAN) introduced the usage of deep CNNs. In their work, RADFORD also noticed that the latent space of DCGAN allows for composing visual semantics using vector arithmetic in the latent space [29]. Moreover, the development of Wasserstein Generative Adversarial Network (WGAN) increased the training stability of GANs by introducing a smoother gradient for the generator using the *Earth-Mover* or *Wasserstein* distance instead of the cross-entropy during training [30].

A breakthrough for the generation of high-resolution images was achieved by the development of Progressively-growing GAN (ProGAN) [31], that made it possible to synthesize high-resolution images up to  $1024 \times 1024$  pixels. Progressive growing refers to a training strategy where the resolution of training images is gradually increased, as indicated in Figure 4. This, improves the training stability of GANs at higher resolutions, because at lower resolution ( $4 \times 4$  pixels) learning visual concepts that can compete with the discriminator is of lower complexity for the generator. In early training epochs only the first layer is trained, in the end the network is trained at full resolution with all  $l$  generator layers ( $2^{l+1} \times 2^{l+1}$  pixels). This allows the generator to keep track with the discriminator by gradually increasing complexity and the level of detail with the resolution.

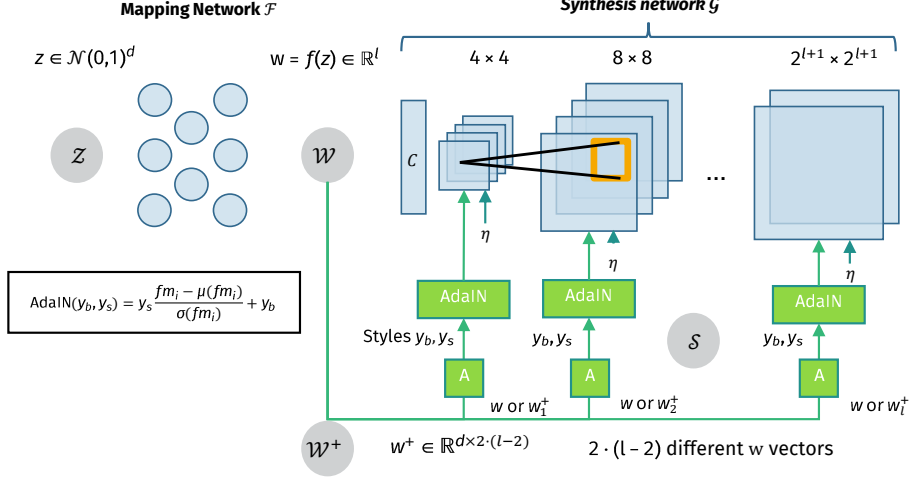
The Style-based Generative Adversarial Network (StyleGAN) architecture extends the ProGAN architecture by introducing an intermediate latent space  $\mathcal{W}$  and the concept of neural style transfer [32].  $\mathcal{W}$  is mapped from the normal prior  $\mathcal{Z}$  using a Fully Connected Network, called mapping network  $\mathcal{F}$ . This allows  $\mathcal{W}$  to form freely during training and approximate an advantageous and natural distribution. The intermediate latent space vectors  $w \in \mathcal{W}$  are injected into the progressively growing layers of the synthesis network  $\mathcal{G}$ , which allows for controlling image properties at different resolution levels. Thereby, the generation process applies *styles* and additional noise vectors  $\eta$  at different resolution levels to a learned constant  $C$ , which represents the center of  $p_G(x)$ . The architecture of the StyleGAN model is depicted in Figure 4. For image generation, a vector is sampled in  $\mathcal{Z}$  and transformed into an intermediate latent space vector  $w \in \mathcal{W}$ . This vector is fed into the individual layers of the synthesis network  $\mathcal{G}$  (thereby spanning up the so-called extended intermediate latent space  $\mathcal{W}^+$ ) and transformed, using an affine transformation  $A$ , into a style bias  $y_b$  and scaling vector  $y_s$ . Afterwards, Adaptive Instance Normalization (ADAIn)

$$\text{ADAIn}(G_l, y_s, y_b) = y_s \frac{G_l - \mu(G_l)}{\sigma(G_l)} + y_b, \quad (7)$$

is applied on every synthesis feature map  $G_l$ , where  $l$  describes the number of convolutional layers in  $\mathcal{G}$  [33]. In this way, the constant  $C$  is modulated with the learned *styles*, where each injected latent vector controls a specific feature map at the corresponding resolution. Compared to other GAN models, the resulting latent spaces of StyleGAN models are smoother and disentangled; Each dimension corresponds to an individual semantic property of the synthesized image. Once each dimension



has been interpreted, StyleGANs can be used to freely adjust the image generation process. StyleGANs and their variants represent the current state of the art GAN-based image synthesis model architecture with respect to resolution, image quality and control over generated features [32].



**Fig. 4** Simplified architecture of the StyleGAN model showing the mapping network  $\mathcal{F}$  and the progressively growing synthesis network  $\mathcal{G}$  with the different latent spaces.

Multiple upgrades of the StyleGAN architecture have been presented to address limitations and artifacts of the initial architecture design. Particularly for StyleGAN 2 the progressive growing strategy is replaced by a skip-connection-based architecture, such that the generator is created by summing up residuals of each resolution block [34]. On one hand this decreased the frequency of blob-artifacts in the synthesized images, on the other hand it made it possible to embed images into the latent space of StyleGAN. Further improvements proposed in the StyleGAN 3 architecture concentrated on resolving the problem of *texture-sticking* through various small architectural edits. However, the changes introduced new artifacts and apparently lead to a lower degree of disentanglement of learned representations [35].

### 3 Research Methodology

As stated in the [Introduction](#), this literature review aims to provide an overview of GenAI methods and applications within the field of industrial machine vision for manufacturing applications. It was conducted based on the Preferred Reporting Items for Systematic Reviews and Meta-Analyses (PRISMA) method, which is designed for presenting and generating systematic reviews in a transparent, complete, and accurate manner [36]. Given this method, the following sections present the approach of the

systematic review. Initially, eligibility measure in the form of exclusion criteria are introduced together with the search strategy as well as the utilized literature databases (cf. Section 3.1). Followed by the remaining two sections, the study selection process (cf. Section 3.2) and data extraction (cf. Section 3.3).

### 3.1 Search Strategy and Databases

To identify relevant literature, exclusion criteria were constructed (cf. Table 1), that build the foundation for the selection process of all retrieved documents during abstract screening and full-text reviews. These criteria ensure that only publications are identified, that are relevant for the research scope defined by the research questions. For the extraction of literature, the databases *Scopus*, *Web of Science* and *IEEE Xplore* are used. They cover a wide range of different topics from engineering to computer science with a balanced mix of conference proceedings and journal publications.

**Table 1** Exclusion criteria for selecting relevant literature

Criteria No.	Description	Reasoning
1	Published before 2018	First applications of GenAI beyond academic developments which demonstrated high sampling quality for large resolutions were shown in 2018.
2	Not in English	Providing an overview of English written literature enables traceability for most readers.
3	Sole application of discriminative models	Applied AI methods used should contain at least to some extent generative models.
4	Image generation without AI	Simulation software or standard data augmentation methods are also capable of generating new data instances, but are defined as out of scope.
5	GenAI for other modalities than images	Only vision-based GenAI is analyzed within this review, because other modalities are not directly applicable to industrial machine vision tasks.
6	Not related to an industrial domain	Main contribution of review is the focus on industrial applications. Application areas not relevant for industrial purposes are therefore excluded.

After selecting eligibility criteria and deciding on information sources, the next step in the PRISMA methodology is to define the search strategy. This includes the construction of a search string, where each keyword was selected based on an iterative exploratory analysis; Different keyword combinations were evaluated based on their estimated ratio of relevant publications. The resulting search string for this review as follows:

((Generat\* OR GAN OR Diffusion Model OR Normalizing Flow OR Autoencoder)  
AND (Artificial\* OR Machine Learning OR Deep Learning OR Neural Network) AND

(Industr\* OR Manufact\* OR Production\*) AND (Image\* OR Vision OR Optical OR Visual\*) AND (Quality OR Metrology OR Monitoring)).

Similar to the already mentioned exclusion criteria 1 and 2, the search string was complemented with the following filters to further narrow down the identified documents:

- **Language.** Only English literature was chosen.
- **Year.** Only literature published after 2018 was categorized as relevant.
- **Research Area.** Documents from the domains of engineering and material science were selected to be relevant.

With the search string defined, and the search parameters configured, the search was executed in September 2023 using the databases listed before. Publications in September 2023 and later are not included within this review.

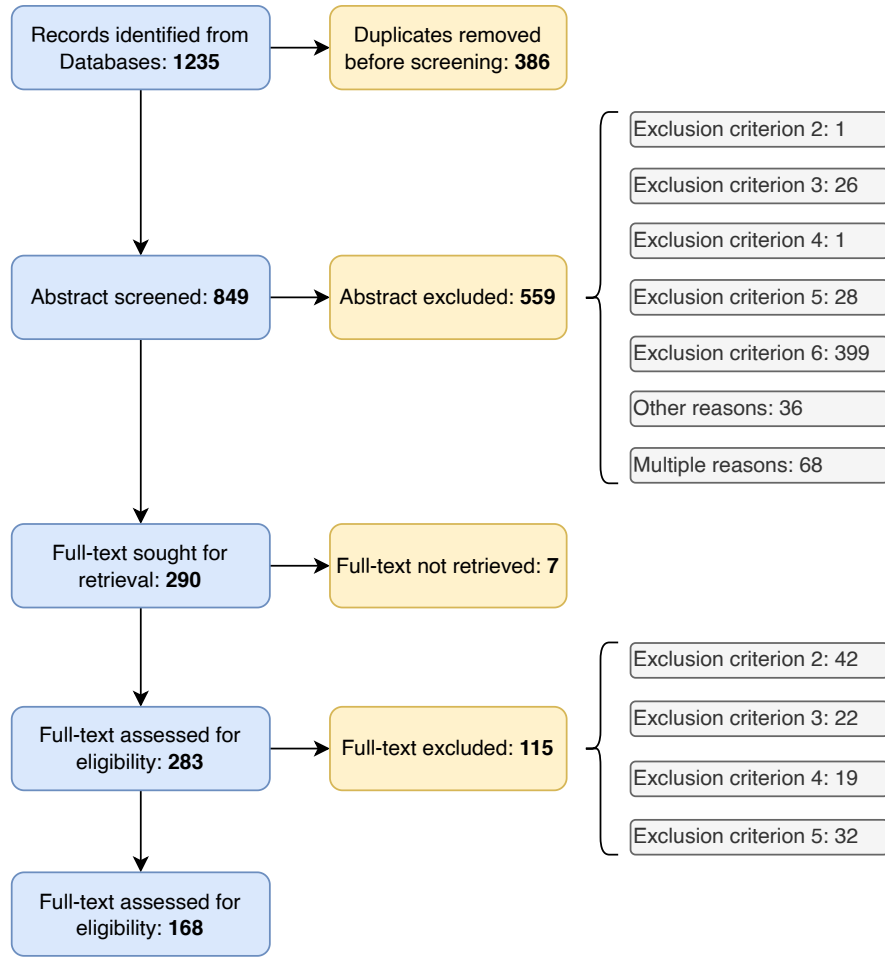
## 3.2 Study Selection

For study selection, a two-step process was applied, starting with an abstract screening to filter out the vast majority of irrelevant publications, followed by a full-text review. To ensure a high review quality, a dual-review with a principle reviewer was used for the abstract screening stage. That is, each abstract was screened by two reviewers, and in case of different opinions a third reviewer was conducted for a final decision. For both review rounds, we use the previously defined exclusion criteria and kept publications with no clear exclusion criterion during abstract screening for full-text review. After title and abstract screening, during full-text reviews, we analyzed whether the scope of the publication still fits our eligibility criteria. This review process was designed as a single review process, so that each full-text publication was evaluated by one reviewer. An overview about the study selection process, where the number of publications removed at each stage as well as their reason for removal, is shown in the PRISMA flowchart depicted in Figure 5.

As Figure 5 shows, only 168 papers from an initial, 1235 retrieved documents persisted to the filtering stages. 386 publications were sorted out due to duplicates. A majority of 399 articles were excluded because they were not relevant for any industrial use case. Oftentimes the relevance for industrial use cases is claimed, without demonstrating GenAI to an industrial use case. The high number of records excluded for other reasons consist mainly of review papers from different domains, but not directly addressing any research question from this review.

## 3.3 Data Extraction

All publications that successfully passed the full-text screening underwent data extraction. Its purpose is to extract relevant information from each publication to answer the previously defined research questions. For the data extraction process, a list of predefined categories, each representing pertinent content relevant to a research question. For answering the first research question, the model architectures were investigated to extract an overview about the distribution of applied model architectures. Initially the exact model architecture was listed, and afterward they were grouped into



**Fig. 5** PRISMA flowchart showing the number of publications excluded during study selection.

model families and their derivatives. For the second research question, general success factors for applying GenAI methods were investigated during data extraction. By analyzing dataset and model architecture properties, the goal was to extract repeating patterns for successfully applying GenAI methods. Finally, for answering the third research question, the machine vision tasks together with the GenAI purpose were collected, investigating the use of GenAI for different machine vision tasks. Consequently, besides a basic summary of the contribution for each paper, the following categories were extracted from each publication:

- **Model architecture.** Which model family (e.g., GAN, VAE etc.) and which architecture (e.g., StyleGAN, CycleGAN etc.) are used?
- **Dataset information.** What dataset is used, and what are its properties (e.g., number of entities, resolution etc.)?
- **Properties of GenAI model.** Based on which properties of a specific architecture is the generative model selected?
- **Data requirements.** What requirements and limitations were mentioned with respect to the training dataset?
- **Machine vision task.** For which specific machine vision task was the GenAI model utilized (e.g., classification, segmentation etc.)
- **Purpose of GenAI.** For what reason are GenAI models applied to the machine vision task (e.g., data augmentation, image reconstruction etc.)

The categories are initially filled manually by one reviewer, detailing relevant information from each publication. Subsequently, patterns were searched and, if possible, placed into discrete clusters. This clustering simplifies the subsequent analysis of quantitative information. After extracting data from defined categories and organizing them into quantitative clusters, important correlations were analyzed. These results will be presented within the next section.

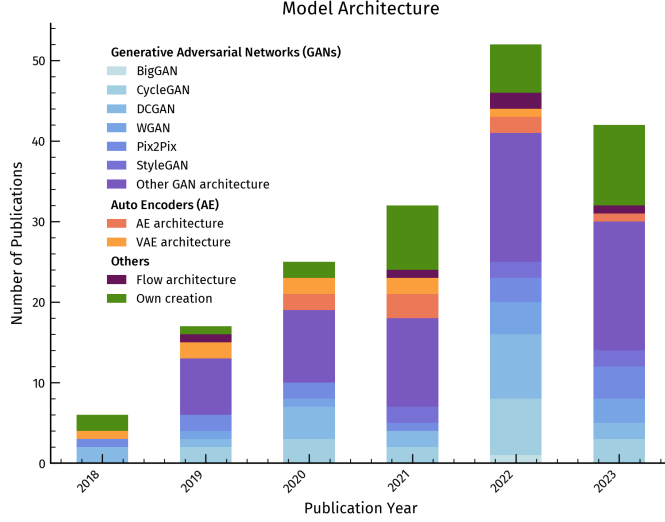
## 4 Literature Analysis

With the literature review process defined, the results of the review are presented in the following. According to the research questions defined in Section 1, each section aims to answer a research question. First, an overview about GenAI architectures in machine vision applications is presented in Section 4.1. Next, challenges and requirements for GenAI are presented in Section 4.2. Finally, the application of GenAI for various industrial machine vision tasks is analyzed in Section 4.3.

### 4.1 Generative Artificial Intelligence Architectures used in Industrial Machine Vision

From Section 1, it was already introduced that there is a rising interest for GenAI in industrial machine vision. In order to confirm this trend, a continuous increase in the total number of reviewed publications over the years could be observed, as shown in Figure 6. Looking further into research question 1, the architecture distribution shows clearly that the majority of publications use GAN-based architectures, followed by VAE-based architectures. Only five publications use Flow-based architectures, and to the best of our knowledge no diffusion-based architectures or autoregressive architectures were used for industrial machine vision. The absence of these architectures may be due to the fact that the image sampling time is too high for industrial applications.

Figure 6 further reveals that a significant amount (ca. 20%) of publications customized the model architecture to fit the specific industrial machine vision use case. Most adjustments adapt an available architecture, such as the DCGAN architecture. Although StyleGAN demonstrate advantageous properties in sampling quality and manipulation, only seven publications applied them for their work. This either



**Fig. 6** Publication trends of GenAI technologies in industrial machine vision.

showcases an unexploited improvement potential for currently proposed GenAI uses or that the application of StyleGAN entails currently unsolvable challenges. Either way, these findings showcase further research is necessary to simplify the transfer of state-of-the-art AI results to manufacturing applications.

## 4.2 Properties for Successfully Applying Generative Artificial Intelligence Models to Industrial Machine Vision

The previously already demonstrated low number StyleGAN of applications in industrial machine vision indicate application challenges of GenAI architectures. In order to answer the second research question regarding which requirements and properties must GenAI methods fulfill in order to be applicable within the domain of industrial machine vision, this review investigated the relevant properties of the model architecture with their encountered challenges and limitations. Furthermore, requirements of the data used for training GenAI models were also analyzed. From our data extraction process, the following general themes that determine the success of GenAI transferability were identified.

### *Evidence of Practical Use in Other Domains.*

The first reason for practitioners in industrial machine vision to use a particular GenAI model architecture is when evidence of practical applicability in other domains can be shown. It could be observed, that for example, the ability to solely sample realistic images from a learned probability distribution is not a sufficient reason to apply a generative model. However, through leveraging the generative modelling principles to practical applications, their transfer to industrial machine vision becomes more

likely. Most common, these applications are image-to-image translation [37–44], image-enhancement [45–47], feature extraction capability [48–62], and domain transfer [63–65].

Another observation is that the success factor lies in the similarity between domains and tasks reported within the literature. With more evidence showcasing the performance of GenAI in similar domains or tasks, the higher the likelihood of success in the target domain or task. Especially, the availability of a theoretical fundamental background seems to be a deciding factor for the use of GenAI in their work [66–70].

### *Model Performance Characteristics.*

However, a similar domain or task, does not guarantee a successful application in the target domain. Usually, model infrastructure and training logic adjustments are necessary. Therefore, GenAI architectures with lower complexity, and stable training were preferred over state-of-the-art architectures, with lots of hyperparameters [66–68, 70–74]. Simpler models with smaller model sizes also increase inference speed, which plays a relevant role in industrial applications [63, 75].

### *Data Requirements.*

The success of transferring a model architecture from a source domain to a target domain is mainly dependent on the similarity between the domains. Domain similarity most commonly refers to the similarity of the underlying data distributions. Thus, data-related requirements regarding the data used were mentioned most frequently:

1. **Data amount.** It is well known, that successfully training GenAI models requires a sufficient amount of data. Thus, it was of no surprise that the majority of publications reported that large amounts of data are needed. However, on the contrary, some authors also reported, that their proposed GenAI solution requires low amount of data (i.e. less than 100 samples) to effectively successfully generate realistic samples [46, 76, 77].
2. **Data diversity.** Modelling the underlying distribution of data requires that the samples for training cover a sufficient representation of the true data distribution. This usually becomes an issue if within the data structure, one class of data is highly over-represented, leading to more frequently generated samples from that class. Within our literature review, it could be observed that most commonly samples from defective manufactured products are missing, due to their naturally reduced availability during manufacturing [38, 70, 78]. To circumvent an uneven data diversity, it is possible to artificially generate more samples [41, 79].
3. **Preprocessing.** High data quality is an important aspect in almost all machine learning approaches, especially the removal of noise during preprocessing. Although only occasionally mentioned, data cleaning [57] and preprocessing [59, 63, 80] are extensive, oftentimes manual processes. If not applied properly, the noise of industrial machine vision applications generated during data acquisition can have an impact on model performance. By failing to remove the noise from the data, the model learns to replicate the noise together with the data.
4. **Image Pairing.** In the special case of style transfer, a pair of images with a different style are required. Example work that require image pairing are [44, 81–83].

Image pairing to a certain degree is comparable to labelling the data by separating the distribution manually into the different styles, thus reducing the distribution’s complexity and therefore the necessary training effort.

#### ***Application Challenges.***

Most authors reported application challenges of GenAI when the previously mentioned properties are not fulfilled. These resulting effects are poor-quality of generated images [37], like blurry images [84, 85], or mode collapse [70], where samples of the generator cover a limited part of the source data distribution. Furthermore, GenAI methods had difficulties in sampling images out of distribution [86]. Noise in training data also negatively impacts training performance. The poor image quality resulted in poor initial computer vision performance (e.g. data augmentation for defect detection), where relevant features were not learned by the model and therefore not generated [84, 87]. Applying traditional GenAI methods is usually limited in their ability to semantically control the image generation outcome [88]. Although existing solutions are capable in specifying the generation output, their variety is limited by either data availability or model architecture design.

Besides image quality, training instability was also reported [89]; Especially training convergence was difficult to achieve [66, 90]. Simple variations like perspective shifts lead to poor sampling performance [91]. In occasional cases, the authors reported exploding gradients [56]. Apart from training instabilities, insufficient available hardware resulted in slow model training [40, 45, 92].

### **4.3 Application of Generative Artificial Intelligence for Industrial Machine Vision Tasks**

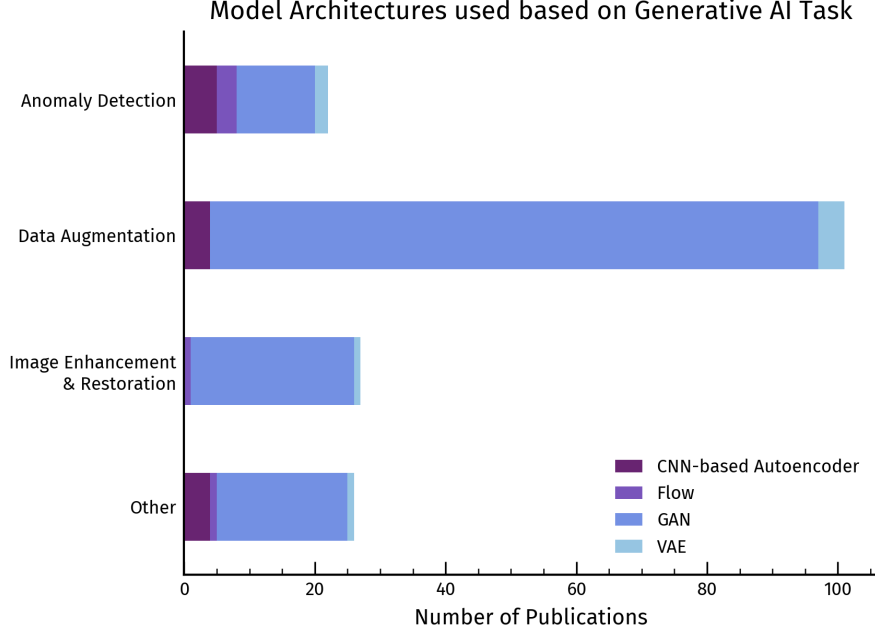
The third research question aims to identify where GenAI has proven successful in industrial machine vision tasks. A successful application is assumed when the work was published in a peer-reviewed journal or conference proceeding. Firstly, the purpose of GenAI was analyzed and secondly, the machine vision tasks it was applied along with industrial domains.

#### ***Generative Artificial Intelligence Tasks***

Figure 7 shows the correlation between the GenAI applications and the used GenAI model architectures. Four clusters were identified, for which most frequently GANs were utilized. The identified clusters include data augmentation, image enhancement, and segmentation, with some papers not fitting into any of these categories and falling into a fourth category labelled as others. The majority of publications address data augmentation, where the generated samples  $\tilde{x} \sim p_G(x)$  are used to enrich the training data to cover more samples from the data distribution. Examples of image enhancement include use cases like image denoising, whereas image restoration include use cases like image inpainting. For this category, the idea lies in using the generative capabilities of GenAI models to propose a solution to repair or improve the corrupted image, conditioned on uncorrupted data. For anomaly detection, the general idea lies in first learning the data distribution, that estimates the likelihood of a sample



belonging to the training data and afterward use that to detect anomalous samples. In the following, we address each application field with examples and challenges in the corresponding literature.



**Fig. 7** Model Architectures used based on GenAI Task

Data augmentation addresses the typical challenge regarding data scarcity and imbalance encountered in typical industrial machine vision problems. Manufacturing processes are often already optimized, thus, defects or some variants occur less frequent than defect-free variants. This results in imbalanced datasets used for training data-driven methods such as DL models. Also, in case large amounts of images are available, the effort for acquiring high-quality annotations lies oftentimes under economic constraints.

The image generation capabilities of GenAI can be used to realize *Data Augmentation*. NA ET AL. use a BigGAN architecture for conditional generation of scanning electron microscopy images of laser-processed surfaces [93]. They show that a small dataset of these images acquired with different process parameters is sufficient to generate surfaces with desired physical properties. A second non-generative network can be trained on synthetic data to predict physical properties such as the reflectance of real and generated surfaces. EASTWOOD ET AL. use a ProGAN for simulating high-resolution surface textures for Additive Manufacturing and coated surfaces [47].

They extend the model to enable the conditional generation of surfaces with different texture categories and show that the approach can synthesize surfaces with known quantitative properties. In their outlook, they refer to the ability of semantic control given by representations of the latent space to further enhance their work. Both works indicate that GenAI can successfully learn the semantics of industrial machine vision domains and subsequently generate images considering the physical properties of the underlying application.

Besides *Data Augmentation*, GenAI is used for *Image Enhancement/Restoration*, where the resolution or contrast of images can be enhanced or denoising can be applied [51]. An example in the field of metrology is given by KARAMOV ET AL. They explore GAN-based inpainting for micro-CT images with the aim to apply it for reconstruction and CT artifact correction [79]. Also in their work, the ability of GAN to learn the physical properties of the underlying use cases can be affirmed.

The third cluster, *Anomaly detection*, reformulates the need for detecting rare defects, which are either unknown or not well-defined [94], into a binary classification task, which predicts whether a given datum is normal or anomalous [95]. LAI ET AL. use an architecture based on a DCGAN for anomaly detection on industrial datasets [94]. They use the latent space of a DCGAN trained on qualified samples only for anomaly detection because it contains all relevant information on the properties of qualified samples [94, p. 1446]. This suggests that the information encoded in the latent space can support decisions in industrial machine vision use cases.

Lastly, within the other categories, a variety of purposes for GenAI was investigated. For example, [64] presents a GAN architecture that guides domain adaption between features extracted with a CNN and the underlying data. Overall, GenAI has been applied successfully for different industrial machine vision purposes, addressing challenges such as poor resolution through image enhancement and data scarcity via augmentation techniques.

### ***Machine Vision Tasks***

With the purposes of GenAI in industrial machine vision identified, their respective machine vision tasks are reviewed. The tasks identified include classification, object detection, semantic segmentation, and pose estimation. The papers indicate that classification and semantic segmentation are primarily used for detecting defects in manufacturing environments, while pose estimation mainly addresses the localization of manufacturing goods. Object detection is utilized for both defect detection in objects and general object identification. Machine vision tasks that lie outside the previously mentioned ones are classified as further. Publications that do not explain for what the captured images are initially used for are classified as not specified. In the following, for each machine vision task, GenAI applications are listed classified according to their purpose.

Classification was the dominant machine vision task in the papers and dealt with categorizing images into predefined classes based on their visual content. Table 2 lists all papers for classification along with the purpose of the used GenAI. Further, many papers used GenAI for object detection tasks, which focuses on identifying and pinpointing specific objects within an image by drawing bounding boxes around them

and classifying each object. Papers for object detection with the corresponding GenAI purpose are shown in Table 3.

**Table 2** Papers found for machine vision task: classification

Purpose of GenAI	References
Anomaly Detection	Kim et al. [67], Xie et al. [96], Schmedemann et al. [90], Hida et al. [97], Balzategui et al. [98], Mumbelli et al. [99], Lei et al. [100], Tonnaer et al. [101], Wagner et al. [102]
Data Augmentation	Alawieh et al. [66], Gao et al. [103], Xu et al. [104], Yang et al. [71], Al Hasan et al. [105], Byun et al. [106], Ziabari et al. [107], Wang et al. [108], Chen et al. [87], Meister et al. [68], Yun et al. [109], Oh et al. [110], Liu et al. [84], Li et al. [111], Zhou et al. [112], Ross et al. [113], Jin et al. [114], He et al. [92], Eastwood et al. [47], Schaaf et al. [85], Yi et al. [115], Xie et al. [89], Li et al. [116], Heo et al. [117], Guo et al. [118], Lu et al. [119], Shon et al. [120], Zhang et al. [121], Du et al. [70], Sundararajan et al. [76], Alam et al. [38], Chung et al. [122], Yang et al. [123], Yang et al. [124], Zhang et al. [125], Niu et al. [126], Seo et al. [77], Song et al. [127], Di et al. [61], Huang et al. [62]
Image Enhancement & Restoration	Wang et al. [128], Lu et al. [51], Monday et al. [129], Guo et al. [130], Singh et al. [131], Zhu et al. [132], Li et al. [60], Wei et al. [133], Feng et al. [134], Courtier et al. [135], Déau et al. [136], Liu et al. [137]
Other	Pandiyan et al. [138], Noraas et al. [40], Yu et al. [64], Lin et al. [139], Wolfschläger et al. [140]

**Table 3** Papers found for machine vision task: object detection

Purpose of GenAI	References
Anomaly Detection	Kuang et al. [141], Lai et al. [94], Shen et al. [73], Chen et al. [142], Zhang et al. [143], Oz et al. [144]
Data Augmentation	Li et al. [78], Ye et al. [72], Zhang et al. [145], Mao et al. [146], Matuszczyk et al. [147], Liu et al. [148], Mery et al. [149], Zhu et al. [150], Li et al. [151], Rippel et al. [95], Li et al. [152], Zhao et al. [153], Jin et al. [154], Liu et al. [58], Shirazi et al. [155], Yin et al. [156], Peres et al. [88], Zheng et al. [157], Lv et al. [74], Wen et al. [158], Moriz et al. [159], Cannizzaro et al. [160], Andrade et al. [161], Wu et al. [162], Niu et al. [163]
Image Enhancement & Restoration	Song et al. [164], Singh et al. [86], Wang et al. [43], Wang et al. [165], Tang et al. [166]
Other	Zheng et al. [83]

Moreover, a cluster dealing with semantic segmentation was identified. Semantic segmentation involves the division of images into regions or segments, unlike classification, which labels the entire image with a category, it labels each pixel to classify the

entire image at a granular level, distinguishing different regions or objects with boundaries. Table 4 details all papers with semantic segmentation. The smallest cluster identified is pose estimation, which involves determining the orientation and position of an object or body within an image. In contrast, object detection identifies and locates objects but does not specifically assess their pose or orientation. All articles are listed in Table 5.

**Table 4** Papers found for machine vision task: segmentation

Purpose of GenAI	References
Anomaly Detection	Zhang et al. [50], Shao et al. [167], Maack et al. [91], Lee et al. [168], Park et al. [169], Rudolph et al. [170]
Data Augmentation	Tang et al. [49], Niu et al. [171], Wei et al. [172], Liu et al. [39], Li et al. [54], Kim et al. [173], Lutz et al. [174], Liu et al. [175], Yang et al. [176], Donahue et al. [59], Liu et al. [177], Yang et al. [178], Niu et al. [179], Branikas et al. [65], Hedrich et al. [180], Mertens et al. [181]
Image Enhancement & Restoration	Cheng et al. [182], Nguyen et al. [80], Zhang et al. [183]
Other	Panda et al. [81]

**Table 5** Papers found for machine vision task: pose estimation

Purpose of GenAI	References
Data Augmentation	Park et al. [184]
Image Enhancement & Restoration	Yoon et al. [185]

The remaining articles were either clustered to further machine vision tasks, such as edge detection, or to unspecified tasks. These are listed in Table 6 for Further tasks and Table 7 for unspecified tasks.

## 5 Discussion and Conclusion

Research in GenAI has gathered significant attention for its potential in industrial domains. This review aimed to explore which architectures are used, which application challenges and requirements exist for enabling a successful application, and for which machine vision task GenAI is used for. From the review, the increase in research interest of GenAI in machine vision applications became apparent. With the predefined search string and study selection process, it is not guaranteed, that all relevant publications are covered in this review. Nonetheless, noticeable trends were successfully extracted.

**Table 6** Papers found for machine vision task: further

Purpose of GenAI	References
Data Augmentation	Na et al. [93], Huang et al. [53], Li et al. [186], Kampker et al. [187], Cheng et al. [188], Zhang et al. [189], Wu et al. [190]
Image Enhancement & Restoration	Panda et al. [191], Wang et al. [192], Karamov et al. [79], Dong et al. [193]
Other	Nagorny et al. [82], Hartung et al. [69], Tulala et al. [52], Alawieh et al. [63], Trent et al. [75], Muclari et al. [55], Mahyar et al. [57], Liu et al. [194], Hoq et al. [42], Zhang et al. [45], Schmitt et al. [195], Cao et al. [8]

**Table 7** Papers found for machine vision Task: not specified

Purpose of GenAI	References
Data Augmentation	Tan et al. [48], Eastwood et al. [46], Lin et al. [196], Posilović et al. [41], Tamrin et al. [56], Hölscher et al. [37], Gobert et al. [197], Cha et al. [198], Baranwal et al. [44]
Image Enhancement & Restoration	Deepak et al. [199], Krishna et al. [200]
Other	Guo et al. [201], Ramlatchan et al. [202], Posilovic et al. [203]

Research question 1 revealed that the majority of GenAI applications use GANs as their architecture of choice. Due to this imbalance, a further division of GANs into sub architectures, lead to countless GAN variations due to individual adjustments of the authors. It is fair to say, that the presented distinction of GAN architectures into their specific sub categories, is strongly debatable with multiple possible allocation solutions. The main issue lies in the fact that GAN architectures are not characterized by a single distinct feature, rather an accumulated number of feature gathered from previously proposed GANs. Although a clear separation of GAN architectures could not be guaranteed, from the allocation a rough trend of GANs could be observed.

Research question 2 highlighted various challenges in the transferability of GenAI to industrial machine vision, such as data availability, preprocessing requirements and model architecture design choices. For this review, an industrial use case was assumed when the dataset was acquired in an industrial setting. Further investigation on how GenAI could be used outside academic environments, may reveal more insights into applying GenAI in industrial environments. Notably, only 15 articles (8.9 %) had at least one industrial author. Therefore, it is important to acknowledge that most applications were found in research settings without direct industrial collaboration, which may indicate further requirements and properties from an industrial or economical perspective. Nonetheless, from a purely technical point of view, an overview about application challenges and data requirements was analyzed and presented, to support the evaluation of use cases regarding suitability for applying GenAI.

Research question 3 demonstrated the diverse categories of GenAI for industrial machine vision tasks, that indicated major use of classification and object detection for all industrial domains. However, it is important to note that some authors do not explicitly specify the machine vision tasks for which the data was collected in the first place. Additionally, due to the usage of different terminology like "fault detection", which could refer to classification or object detection, a distinct classification of machine vision task was not always possible.

Although GenAI emerged as a new research field for industrial machine vision, focusing on generating synthetic data, enhancing pattern recognition, and more, there was a lack of literature reviews addressing the various approaches and subfields within the research community. A PRISMA literature review was conducted to analyze GenAI for industrial machine vision to answer research questions about the GenAI architectures used, their requirements and properties in this domain, as well as successful applications in different machine vision tasks. The main findings indicate (i) the dominant use of GANs and VAEs as architectures, (ii) challenges related to the variety or shortage of image data, and (iii) diverse applications across different industrial machine vision tasks. However, with the ever-increasing number of publications in this research areas, the findings remain limited to the selected search string and depict only an incomplete snapshot of the research landscape. Nonetheless, this article provides a robust foundation for exploring literature in GenAI for industrial machine vision applications and gives future research directions as the field continues to evolve.

## **Declarations**

### **Funding**

Funded by the Deutsche Forschungsgemeinschaft (DFG, German Research Foundation) under Germanys Excellence Strategy - EXC-2023 Internet of Production – 390621612. Funded by the Deutsche Forschungsgemeinschaft (DFG, German Research Foundation) - 507911127. Funded by the Ministry of Science and Education (BMBF) with the project WestAI – AI Service Center West under grant id 01IS22094D. This study was financed in part by the Coordenação de Aperfeiçoamento de Pessoal de Nível Superior - Brasil (CAPES) - Finance Code 001.

### **Competing interests**

The authors have no competing interests to declare that are relevant to the content of this article.

### **Data Availability**

Data will be made available on request.

### **Author Contributions**

Dominik Wolfschläger and Hans Aoyang Zhou developed the idea for the review paper. Dominik Wolfschläger, Hans Aoyang Zhou, Constantinos Florides, Jonas Werheid,

Hannes Behnen, Jan-Henrik Woltersmann and Tiago Pinto performed the literature search and data analysis. The first draft of the manuscript was written by Dominik Wolfschläger, Hans Aoyang Zhou, Constantinos Florides, Jonas Werheid, Hannes Behnen, Jan-Henrik Woltersmann and Tiago Pinto. All authors critically revised the first draft. All authors read and approved the final manuscript.

## References

- [1] Beyerer, J., Puente León, F., Frese, C.: Introduction. In: Beyerer, J., Puente León, F., Frese, C. (eds.) *Machine Vision*, pp. 1–17. Springer, Berlin (2016). [https://doi.org/10.1007/978-3-662-47794-6\\_1](https://doi.org/10.1007/978-3-662-47794-6_1)
- [2] Smith, M.L., Smith, L.N., Hansen, M.F.: The quiet revolution in machine vision - a state-of-the-art survey paper, including historical review, perspectives, and future directions. *Computers in Industry* **130**, 103472 (2021) <https://doi.org/10.1016/j.compind.2021.103472>
- [3] Bhatt, P.M., Malhan, R.K., Rajendran, P., Shah, B.C., Thakar, S., Yoon, Y.J., Gupta, S.K.: Image-based surface defect detection using deep learning: A review. *Journal of Computing and Information Science in Engineering* **21**(4) (2021) <https://doi.org/10.1115/1.4049535>
- [4] Manakitsa, N., Maraslidis, G.S., Moysis, L., Fragulis, G.F.: A review of machine learning and deep learning for object detection, semantic segmentation, and human action recognition in machine and robotic vision. *Technologies* **12**(2), 15 (2024) <https://doi.org/10.3390/technologies12020015>
- [5] Chin, R.T., Harlow, C.A.: Automated visual inspection: a survey. *IEEE transactions on pattern analysis and machine intelligence* **4**(6), 557–573 (1982) <https://doi.org/10.1109/tpami.1982.4767309>
- [6] Hearst, M.A., Dumais, S.T., Osuna, E., Platt, J., Scholkopf, B.: Support vector machines. *IEEE Intelligent Systems and their Applications* **13**(4), 18–28 (1998) <https://doi.org/10.1109/5254.708428>
- [7] Breiman, L.: Random forests. *Machine Learning* **45**(1), 5–32 (2001) <https://doi.org/10.1023/A:1010933404324>
- [8] Cao, L., Huang, T., Zhang, X.-M., Ding, H.: Generative adversarial network for prediction of workpiece surface topography in machining stage. *IEEE/ASME Transactions on Mechatronics* **26**(1), 480–490 (2021) <https://doi.org/10.1109/TMECH.2020.3032990>
- [9] Chen, X., Mao, Y., Zhang, B., Chai, Y., Yang, Z.: A method for imbalanced fault diagnosis based on self-attention generative adversarial network. In: Zhang, H., Yang, Z., Zhang, Z., Wu, Z., Hao, T. (eds.) *Neural Computing for Advanced Applications*. Communications in Computer and Information Science, vol. 1449,

- pp. 333–346. Springer Singapore, Singapore (2021). [https://doi.org/10.1007/978-981-16-5188-5\\_24](https://doi.org/10.1007/978-981-16-5188-5_24)
- [10] Jha, S.B., Babiceanu, R.F.: Deep cnn-based visual defect detection: Survey of current literature. *Computers in Industry* **148**, 103911 (2023) <https://doi.org/10.1016/j.compind.2023.103911>
  - [11] Shavit, Y., Ferens, R.: Introduction to Camera Pose Estimation with Deep Learning. <http://arxiv.org/pdf/1907.05272>
  - [12] Andrade, M.A., Pepe, P.C.F., Ximenes, L.R., Arthur, R.: A survey on automatic inspection for printed circuit board analysis. In: Iano, Y., Saotome, O., Kemper Vásquez, G.L., Cotrim Pezzuto, C., Arthur, R., Gomes de Oliveira, G. (eds.) *Proceedings of the 7th Brazilian Technology Symposium (BTSym'21). Smart Innovation, Systems and Technologies*, vol. 295, pp. 423–431. Springer International Publishing, Cham (2022). [https://doi.org/10.1007/978-3-031-08545-1\\_40](https://doi.org/10.1007/978-3-031-08545-1_40)
  - [13] Batool, U., Shapiai, M.I., Tahir, M., Ismail, Z.H., Zakaria, N.J., Elfakharany, A.: A systematic review of deep learning for silicon wafer defect recognition. *IEEE Access* **9**, 116572–116593 (2021) <https://doi.org/10.1109/ACCESS.2021.3106171>
  - [14] Gao, Y., Li, X., Wang, X.V., Wang, L., Gao, L.: A review on recent advances in vision-based defect recognition towards industrial intelligence. *Journal of manufacturing systems* **62**, 753–766 (2022) <https://doi.org/10.1016/j.jmsy.2021.05.008>
  - [15] Prunella, M., Scardigno, R.M., Buongiorno, D., Brunetti, A., Longo, N., Carli, R., Dotoli, M., Bevilacqua, V.: Deep learning for automatic vision-based recognition of industrial surface defects: A survey. *IEEE Access* **11**, 43370–43423 (2023) <https://doi.org/10.1109/ACCESS.2023.3271748>
  - [16] Bond-Taylor, S., Leach, A., Long, Y., Willcocks, C.G.: Deep generative modelling: A comparative review of vaes, gans, normalizing flows, energy-based and autoregressive models. *IEEE transactions on pattern analysis and machine intelligence* **44**(11), 7327–7347 (2022) <https://doi.org/10.1109/TPAMI.2021.3116668>
  - [17] Foster, D.: *GENERATIVE DEEP LEARNING: Teaching Machines to Paint, Write, Compose, and Play*, Second edition edn. O'REILLY MEDIA, [S.l.] (2023)
  - [18] Kingma, D.P., Welling, M.: Auto-Encoding Variational Bayes. <http://arxiv.org/pdf/1312.6114>
  - [19] Dosovitskiy, A., Brox, T.: Generating Images with Perceptual Similarity Metrics based on Deep Networks. <http://arxiv.org/pdf/1602.02644>



- [20] Sohl-Dickstein, J., Weiss, E.A., Maheswaranathan, N., Ganguli, S.: Deep Unsupervised Learning using Nonequilibrium Thermodynamics. <http://arxiv.org/pdf/1503.03585>
- [21] Croitoru, F.-A., Hondru, V., Ionescu, R.T., Shah, M.: Diffusion models in vision: A survey. *IEEE transactions on pattern analysis and machine intelligence* **45**(9), 10850–10869 (2023) <https://doi.org/10.1109/TPAMI.2023.3261988>
- [22] Radford, A., Kim, J.W., Hallacy, C., Ramesh, A., Goh, G., Agarwal, S., Sasstry, G., Askell, A., Mishkin, P., Clark, J., Krueger, G., Sutskever, I.: Learning Transferable Visual Models From Natural Language Supervision. <http://arxiv.org/pdf/2103.00020>
- [23] Rombach, R., Blattmann, A., Lorenz, D., Esser, P., Ommer, B.: High-resolution image synthesis with latent diffusion models. In: Engineers, I.o.E., Electronics (eds.) 2022 IEEE/CVF Conference on Computer Vision and Pattern Recognition (CVPR), pp. 10674–10685. IEEE, Piscataway, NJ (2022). <https://doi.org/10.1109/CVPR52688.2022.01042>
- [24] Ramesh, A., Dhariwal, P., Nichol, A., Chu, C., Chen, M.: Hierarchical Text-Conditional Image Generation with CLIP Latents. <http://arxiv.org/pdf/2204.06125>
- [25] Bandi, A., Adapa, P.V.S.R., Kuchi, Y.E.V.P.K.: The power of generative ai: A review of requirements, models, input–output formats, evaluation metrics, and challenges. *Future Internet* **15**(8), 260 (2023) <https://doi.org/10.3390/fi15080260>
- [26] Turhan, C.G., Bilge, H.S.: Recent trends in deep generative models: a review. In: 3. Uluslararası Bilgisayar Bilimleri Ve Mühendisliği Konferansı, pp. 574–579. IEEE, [Piscataway, NJ] (2018). <https://doi.org/10.1109/UBMK.2018.8566353>
- [27] Goodfellow, I.J., Pouget-Abadie, J., Mirza, M., Xu, B., Warde-Farley, D., Ozair, S., Courville, A., Bengio, Y.: Generative Adversarial Networks. <http://arxiv.org/pdf/1406.2661>
- [28] Bengesi, S., El-Sayed, H., Sarker, M.K., Houkpati, Y., Irungu, J., Oladunni, T.: Advancements in Generative AI: A Comprehensive Review of GANs, GPT, Autoencoders, Diffusion Model, and Transformers. <http://arxiv.org/pdf/2311.10242>
- [29] Radford, A., Metz, L., Chintala, S.: Unsupervised Representation Learning with Deep Convolutional Generative Adversarial Networks. <http://arxiv.org/pdf/1511.06434>
- [30] Arjovsky, M., Chintala, S., Bottou, L.: Wasserstein GAN. <http://arxiv.org/pdf/1701.07875>

- [31] Karras, T., Aila, T., Laine, S., Lehtinen, J.: Progressive Growing of GANs for Improved Quality, Stability, and Variation. <http://arxiv.org/pdf/1710.10196>
- [32] Karras, T., Aittala, M., Laine, S., Härkönen, E., Hellsten, J., Lehtinen, J., Aila, T.: Alias-Free Generative Adversarial Networks. <http://arxiv.org/pdf/2106.12423>
- [33] Huang, X., Belongie, S.: Arbitrary Style Transfer in Real-time with Adaptive Instance Normalization. <http://arxiv.org/pdf/1703.06868>
- [34] Karras, T., Laine, S., Aittala, M., Hellsten, J., Lehtinen, J., Aila, T.: Analyzing and Improving the Image Quality of StyleGAN. <http://arxiv.org/pdf/1912.04958>
- [35] Alaluf, Y., Patashnik, O., Wu, Z., Zamir, A., Shechtman, E., Lischinski, D., Cohen-Or, D.: Third Time's the Charm? Image and Video Editing with StyleGAN3. <http://arxiv.org/pdf/2201.13433>
- [36] Matthew J. Page, Joanne E. McKenzie, Patrick M. Bossuyt, Isabelle Boutron, Tammy C. Hoffmann, Cynthia D. Mulrow, Larissa Shamseer, Jennifer M. Tetzlaff, Elie A. Akl, Sue E. Brennan, Roger Chou, Julie Glanville, Jeremy M. Grimshaw, Asbjørn Hróbjartsson, Manoj M. Lalu, Tianjing Li, Elizabeth W. Loder, Evan Mayo-Wilson, Steve McDonald, Luke A. McGuinness, Lesley A. Stewart, James Thomas, Andrea C. Tricco, Vivian A. Welch, Penny Whiting, David Moher: The prisma 2020 statement: An updated guideline for reporting systematic reviews. *Journal of Clinical Epidemiology* **134**, 178–189 (2021) <https://doi.org/10.1016/j.jclinepi.2021.03.001>
- [37] Hölscher, D., Reich, C., Knahl, M., Gut, F., Clarke, N.: Surface quality augmentation for metalworking industry with pix2pix. *Procedia Computer Science* **207**, 897–906 (2022) <https://doi.org/10.1016/j.procs.2022.09.145>
- [38] Alam, L., Kehtarnavaz, N.: Generating defective epoxy drop images for die attachment in integrated circuit manufacturing via enhanced loss function cyclegan. *Sensors* **23**(10) (2023) <https://doi.org/10.3390/s23104864>
- [39] Liu, T., He, Z.: Tas 2 -net: Triple-attention semantic segmentation network for small surface defect detection. *IEEE Transactions on Instrumentation and Measurement* **71**, 1–12 (2022) <https://doi.org/10.1109/TIM.2022.3142023>
- [40] Noraas, R., Somanath, N., Giering, M., Olusegun, O.O.: Structural material property tailoring using deep neural networks. In: *AIAA Scitech 2019 Forum*. American Institute of Aeronautics and Astronautics, Reston, Virginia (2019). <https://doi.org/10.2514/6.2019-1703>
- [41] Posilović, L., Medak, D., Subašić, M., Budimir, M., Lončarić, S.: Generating ultrasonic images indistinguishable from real images using generative adversarial

- networks. *Ultrasonics* **119**, 106610 (2022) <https://doi.org/10.1016/j.ultras.2021.106610>
- [42] Hoq, E., Aljarrah, O., Li, J., Bi, J., Heryudono, A., Huang, W.: Data-driven methods for stress field predictions in random heterogeneous materials. *Engineering Applications of Artificial Intelligence* **123**, 106267 (2023) <https://doi.org/10.1016/j.engappai.2023.106267>
  - [43] Wang, S., Mei, J., Yang, L., Zhao, Y.: Infer thermal information from visual information: A cross imaging modality edge learning (cimel) framework. *Sensors* **21**(22) (2021) <https://doi.org/10.3390/s21227471>
  - [44] Baranwal, A.K., Meyer, M., Nguyen, T., Pillai, S., Nakayamada, N., Wahlsten, M.L., Fujimura, A., Niewczas, M., Pomerantsev, M.: Five deep learning recipes for the mask-making industry. In: Rankin, J.H., Preil, M.E. (eds.) *Photomask Technology 2019*, p. 7. SPIE, ??? (2019). <https://doi.org/10.1117/12.2538440>. <https://www.spiedigitallibrary.org/conference-proceedings-of-spie/11148/2538440/Five-deep-learning-recipes-for-the-mask-making-industry/10.1117/12.2538440.full>
  - [45] Zhang, T., Liu, Q., Wang, X., Ji, X., Du, Y.: A 3d reconstruction method of porous media based on improved wgan-gp. *Computers and Geosciences* **165**, 105151 (2022) <https://doi.org/10.1016/j.cageo.2022.105151>
  - [46] Eastwood, J., Newton, L., Leach, R., Piano, S.: Generation of simulated additively manufactured surface texture data using a progressively growing generative adversarial network. In: *21st International Euspen Conference & Exhibition* (2021)
  - [47] Eastwood, J., Newton, L., Leach, R., Piano, S.: Generation and categorisation of surface texture data using a modified progressively growing adversarial network. *Precision Engineering* **74**, 1–11 (2022) <https://doi.org/10.1016/j.precisioneng.2021.10.020>
  - [48] Tan, L., Huang, T., Liu, J., Li, Q., Wu, X.: Deep adversarial learning system for fault diagnosis in fused deposition modeling with imbalanced data. *Computers and Industrial Engineering* **176**, 108887 (2023) <https://doi.org/10.1016/j.cie.2022.108887>
  - [49] Tang, J., Sarkar, S., Huang, H., Geng, X., Tong, J., Vargas-Gonzalez, L., Ku, N., Li, D., Xiao, H., Peng, F.: Machine-learning-based, online estimation of ceramic’s microstructure upon the laser spot brightness during laser sintering. *Engineered Science* (2023) <https://doi.org/10.30919/es8d855>
  - [50] Zhang, H., Kumar, N., Wu, S., Wu, C., Wang, J., Zhang, P.: Anomaly detection with memory-augmented adversarial autoencoder networks for industry 5.0. *IEEE Transactions on Consumer Electronics* **70**(1), 1952–1962 (2024)

<https://doi.org/10.1109/TCE.2023.3319131>

- [51] Lu, H.-P., Su, C.-T.: Cnns combined with a conditional gan for mura defect classification in tft-lcds. *IEEE Transactions on Semiconductor Manufacturing* **34**(1), 25–33 (2021) <https://doi.org/10.1109/TSM.2020.3048631>
- [52] Tulala, P., Mahyar, H., Ghalebi, E., Grosu, R.: Unsupervised wafermap patterns clustering via variational autoencoders. In: 2018 International Joint Conference on Neural Networks (IJCNN), pp. 1–8. IEEE, ??? (2018). <https://doi.org/10.1109/IJCNN.2018.8489422>
- [53] Huang, C.-Y., Chen, O.T.-C., Wu, G.-Z., Chang, C.-C., Hu, C.-L.: Ultrasound imaging improved by the context encoder reconstruction generative adversarial network. In: 2018 IEEE International Ultrasonics Symposium (IUS), pp. 1–4. IEEE, ??? (2018). <https://doi.org/10.1109/ULTSYM.2018.8579658>
- [54] Li, D., Gong, S., Niu, S., Wang, Z., Zhou, D., Lu, H.: Image blind denoising using a generative adversarial network for led chip visual localization. *IEEE Sensors Journal* **20**(12), 6582–6595 (2020) <https://doi.org/10.1109/JSEN.2020.2976576>
- [55] Muclari, E., Yu, R., Cao, Y., Ye, Q., Zhang, Y.: Do we need a new foundation to use deep learning to monitor weld penetration? *IEEE Robotics and Automation Letters* **8**(6), 3669–3676 (2023) <https://doi.org/10.1109/LRA.2023.3270038>
- [56] Tamrin, M.O., Henwood, S., Dubois, J.-F., Brault, J.-J., Chidami, S., Bassetto, S.-J.: Using deep learning approaches to overcome limited dataset issues within semiconductor domain. In: 2019 17th IEEE International New Circuits and Systems Conference (NEWCAS), pp. 1–4. IEEE, ??? (2019). <https://doi.org/10.1109/NEWCAS44328.2019.8961246>
- [57] Mahyar, H., Tulala, P., Ghalebi, E., Grosu, R.: Deepwafer: A generative wafermap model with deep adversarial networks. In: 2022 21st IEEE International Conference on Machine Learning and Applications (ICMLA), pp. 126–131. IEEE, ??? (2022). <https://doi.org/10.1109/ICMLA55696.2022.00025>
- [58] Liu, K., Li, Y., Yang, J., Liu, Y., Yao, Y.: Generative principal component thermography for enhanced defect detection and analysis. *IEEE Transactions on Instrumentation and Measurement*, 1 (2020) <https://doi.org/10.1109/TIM.2020.2992873>
- [59] Donahue, E., Quach, T.-T., Potter, K., Martinez, C., Smith, M.D., Turner, C.: Deep learning for automated defect detection in high-reliability electronic parts. In: Zelinski, M.E., Taha, T.M., Howe, J., Awwal, A.A., Iftekharruddin, K.M. (eds.) *Applications of Machine Learning*, p. 4. SPIE, ??? (2019). <https://doi.org/10.1117/12.2529584> . <https://www.spiedigitallibrary.org/conference-proceedings-of-spie/11139/2529584/Deep-learning-for-automated-defect-detection-in-high-reliability-electronic/10.1117/12.2529584>

- [60] Li, M., Chen, D., Liu, S.: Grain boundary detection based on multi-level loss from feature and adversarial learning. *IEEE Access* **8**, 135640–135651 (2020) <https://doi.org/10.1109/ACCESS.2020.3011703>
- [61] Di, H., Ke, X., Peng, Z., Dongdong, Z.: Surface defect classification of steels with a new semi-supervised learning method. *Optics and Lasers in Engineering* **117**, 40–48 (2019) <https://doi.org/10.1016/j.optlaseng.2019.01.011>
- [62] Huang, C.-C., Lin, X.-P.: Study on machine learning based intelligent defect detection system. *MATEC Web of Conferences* **201**, 01010 (2018) <https://doi.org/10.1051/mateconf/201820101010>
- [63] Alawieh, M.B., Lin, Y., Zhang, Z., Li, M., Huang, Q., Pan, D.Z.: Gan-sraf: Sub-resolution assist feature generation using conditional generative adversarial networks. In: *Proceedings of the 56th Annual Design Automation Conference 2019*, pp. 1–6. ACM, New York, NY, USA (2019). <https://doi.org/10.1145/3316781.3317832>
- [64] Yu, J., Shen, Z., Zheng, X.: Joint feature and label adversarial network for wafer map defect recognition. *IEEE Transactions on Automation Science and Engineering* **18**(3), 1341–1353 (2021) <https://doi.org/10.1109/TASE.2020.3003124>
- [65] Branikas, E., Murray, P., West, G.: A novel data augmentation method for improved visual crack detection using generative adversarial networks. *IEEE Access* **11**, 22051–22059 (2023) <https://doi.org/10.1109/ACCESS.2023.3251988>
- [66] Alawieh, M.B., Lin, Y., Zhang, Z., Li, M., Huang, Q., Pan, D.Z.: Gan-sraf: Sub-resolution assist feature generation using generative adversarial networks. *IEEE Transactions on Computer-Aided Design of Integrated Circuits and Systems* **40**(2), 373–385 (2021) <https://doi.org/10.1109/TCAD.2020.2995338>
- [67] Kim, J., Ko, J., Choi, H., Kim, H.: Printed circuit board defect detection using deep learning via a skip-connected convolutional autoencoder. *Sensors* **21**(15) (2021) <https://doi.org/10.3390/s21154968>
- [68] Meister, S., Möller, N., Stüve, J., Groves, R.M.: Synthetic image data augmentation for fibre layup inspection processes: Techniques to enhance the data set. *Journal of Intelligent Manufacturing* **32**(6), 1767–1789 (2021) <https://doi.org/10.1007/s10845-021-01738-7>
- [69] Hartung, J., Dold, P.M., Jahn, A., Heizmann, M.: Analysis of ai-based single-view 3d reconstruction methods for an industrial application. *Sensors* **22**(17) (2022) <https://doi.org/10.3390/s22176425>

- [70] Du, Z., Gao, L., Li, X.: A new contrastive gan with data augmentation for surface defect recognition under limited data. *IEEE Transactions on Instrumentation and Measurement* **72**, 1–13 (2023) <https://doi.org/10.1109/TIM.2022.3232649>
- [71] Yang, B., Liu, Z., Duan, G., Tan, J.: Mask2defect: A prior knowledge-based data augmentation method for metal surface defect inspection. *IEEE Transactions on Industrial Informatics* **18**(10), 6743–6755 (2022) <https://doi.org/10.1109/TII.2021.3126098>
- [72] Ye, Z., Liu, M., Zhang, S., Wei, P.: Dual-path gan: A method for enhancing small-scale defect detection on metal images. In: 2022 41st Chinese Control Conference (CCC), pp. 6292–6297. IEEE, ??? (2022). <https://doi.org/10.23919/CCC55666.2022.9902599>
- [73] Shen, J.-J., Lee, C.-F., Chen, Y.-C., Agrawal, S.: Unsupervised defect detection based on boundary equilibrium generative adversarial network. In: Proceedings of the 2020 The 6th International Conference on Frontiers of Educational Technologies, pp. 178–182. ACM, New York, NY, USA (2020). <https://doi.org/10.1145/3404709.3404765>
- [74] Lv, Y., Ma, L., Jiang, H.: A mobile phone screen cover glass defect detection model based on small samples learning. In: 2019 IEEE 4th International Conference on Signal and Image Processing (ICSIP), pp. 1055–1059. IEEE, ??? (2019). <https://doi.org/10.1109/SIPROCESS.2019.8868737>
- [75] Trent, S., Renno, J., Sassi, S., Mohamed, M.S.: Using image processing techniques in computational mechanics. *Computers & Mathematics with Applications* **136**, 1–24 (2023) <https://doi.org/10.1016/j.camwa.2022.11.024>
- [76] Sundarrajan, K., Rajendran, B.K.: Explainable efficient and optimized feature fusion network for surface defect detection. *International Journal of Advanced Manufacturing Technology* (2023) <https://doi.org/10.1007/s00170-023-11789-0>
- [77] Seo, D., Ha, Y., Ha, S., Jo, K.-H., Kang, H.-D.: Study of gans using a few images for sealer inspection systems. In: Ohyama, W., Jung, S.K. (eds.) *Frontiers of Computer Vision. Communications in Computer and Information Science*, vol. 1212, pp. 223–235. Springer Singapore, Singapore (2020). [https://doi.org/10.1007/978-981-15-4818-5\\_17](https://doi.org/10.1007/978-981-15-4818-5_17)
- [78] Li, W., Tian, L., Sun, Z., Xiao, L.: Image sample generation of stator surface defects based on layer mask blending generative adversarial network. In: Proceedings of the 2023 9th International Conference on Computing and Artificial Intelligence, pp. 258–265. ACM, New York, NY, USA (2023). <https://doi.org/10.1145/3594315.3594652>
- [79] Karamov, R., Lomov, S.V., Sergeichev, I., Swolfs, Y., Akhatov, I.: Inpainting micro-ct images of fibrous materials using deep learning. *Computational*

materials science **197**, 110551 (2021) <https://doi.org/10.1016/j.commatsci.2021.110551>

- [80] Nguyen, T.P., Kim, S., Kim, H.-G., Han, J., Yoon, J.: A novel method for enhancing the accuracy of box detection under noise effect of tags and complex arrangement of pile with cycle-gan and mask-rcnn. In: 2022 IEEE Eighth International Conference on Big Data Computing Service and Applications (BigDataService), pp. 22–26. IEEE, ??? (2022). <https://doi.org/10.1109/BigDataService55688.2022.00011>
- [81] Panda, A., Naskar, R., Pal, S.: Deep learning approach for segmentation of plain carbon steel microstructure images. IET IMAGE PROCESSING **13**(9), 1516–1524 (2019) <https://doi.org/10.1049/iet-ipr.2019.0404>
- [82] Nagorny, P., Lacombe, T., Favreliere, H., Pillet, M., Pairel, E., Le Goff, R., Wali, M., Loureaux, J., Kiener, P.: Generative adversarial networks for geometric surfaces prediction in injection molding: Performance analysis with discrete modal decomposition. In: 2018 IEEE International Conference on Industrial Technology (ICIT), pp. 1514–1519. IEEE, ??? (2018). <https://doi.org/10.1109/ICIT.2018.8352405>
- [83] Zheng, Q., Zhao, Y., Zhang, X., Zhu, P., Ma, W.: A multi-view image fusion algorithm for industrial weld. IET IMAGE PROCESSING **17**(1), 193–203 (2023) <https://doi.org/10.1049/ipr2.12627>
- [84] Liu, J., Zhang, F., Yang, B., Zhang, F., Gao, Y., Wang, H.: Focal auxiliary classifier generative adversarial network for defective wafer pattern recognition with imbalanced data. In: 2021 5th IEEE Electron Devices Technology & Manufacturing Conference (EDTM), pp. 1–3. IEEE, ??? (2021). <https://doi.org/10.1109/EDTM50988.2021.9421037>
- [85] Schaaf, N., Zhou, H., Enslin, C., Brillowski, F., Lütticke, D.: Controlled synthesis of fibre-reinforced plastics images from segmentation maps using generative adversarial neural networks. In: Proceedings of the 14th International Conference on Agents and Artificial Intelligence, pp. 801–809. SCITEPRESS - Science and Technology Publications, ??? (2022). <https://doi.org/10.5220/0010913700003116>
- [86] Singh, J., Tant, K., Curtis, A., Mulholland, A.: Real-time super-resolution mapping of locally anisotropic grain orientations for ultrasonic non-destructive evaluation of crystalline material. Neural Computing and Applications **34**(6), 4993–5010 (2022) <https://doi.org/10.1007/s00521-021-06670-8>
- [87] Chen, N., Xu, Z., Liu, Z., Chen, Y., Miao, Y., Li, Q., Hou, Y., Wang, L.: Data augmentation and intelligent recognition in pavement texture using a deep learning. IEEE Transactions on Intelligent Transportation Systems **23**(12), 25427–25436 (2022) <https://doi.org/10.1109/TITS.2022.3140586>

- [88] Peres, R.S., Azevedo, M., Araújo, S.O., Guedes, M., Miranda, F., Barata, J.: Generative adversarial networks for data augmentation in structural adhesive inspection. *Applied Sciences (Switzerland)* **11**(7), 3086 (2021) <https://doi.org/10.3390/app11073086>
- [89] Xie, Y., Zhang, T.: Imbalanced learning for fault diagnosis problem of rotating machinery based on generative adversarial networks. In: 2018 37th Chinese Control Conference (CCC), pp. 6017–6022. IEEE, ??? (2018). <https://doi.org/10.23919/ChiCC.2018.8483334>
- [90] Schmedemann, O., Miotke, M., Kähler, F., Schüppstuhl, T.: Deep anomaly detection for endoscopic inspection of cast iron parts. In: Kim, K.-Y., Monplaisir, L., Rickli, J. (eds.) *Flexible Automation and Intelligent Manufacturing: The Human-Data-Technology Nexus. Lecture Notes in Mechanical Engineering*, pp. 91–98. Springer International Publishing, Cham (2023). [https://doi.org/10.1007/978-3-031-18326-3\\_9](https://doi.org/10.1007/978-3-031-18326-3_9)
- [91] Maack, R.F., Tercan, H., Meisen, T.: Deep learning based visual quality inspection for industrial assembly line production using normalizing flows. In: 2022 IEEE 20th International Conference on Industrial Informatics (INDIN), pp. 329–334. IEEE, ??? (2022). <https://doi.org/10.1109/INDIN51773.2022.9976097>
- [92] He, X., Luo, Z., Li, Q., Chen, H., Li, F.: Dg-gan: A high quality defect image generation method for defect detection. *Sensors* **23**(13) (2023) <https://doi.org/10.3390/s23135922>
- [93] Na, H., Yoo, J., Ki, H.: Prediction of surface morphology and reflection spectrum of laser-induced periodic surface structures using deep learning. *Journal of Manufacturing Processes* **84**, 1274–1283 (2022) <https://doi.org/10.1016/j.jmapro.2022.11.004>
- [94] Lai, Y.T.K., Hu, J.S., Tsai, Y.H., Chiu, W.Y.: Industrial anomaly detection and one-class classification using generative adversarial networks. In: 2018 IEEE/ASME International Conference on Advanced Intelligent Mechatronics (AIM), pp. 1444–1449. IEEE, ??? (2018). <https://doi.org/10.1109/AIM.2018.8452228>
- [95] Rippel, O., Muller, M., Merhof, D.: Gan-based defect synthesis for anomaly detection in fabrics. In: 2020 25th IEEE International Conference on Emerging Technologies and Factory Automation (ETFA), pp. 534–540. IEEE, ??? (2020). <https://doi.org/10.1109/ETFA46521.2020.9212099>
- [96] Xie, C., Yang, K., Wang, A., Chen, C., Li, W.: A mura detection method based on an improved generative adversarial network. *IEEE Access* **9**, 68826–68836 (2021) <https://doi.org/10.1109/ACCESS.2021.3076792>



- [97] Hida, Y., Makariou, S., Kobayashi, S.: Smart image inspection using defect-removing autoencoder. *Procedia CIRP* **104**, 559–564 (2021) <https://doi.org/10.1016/j.procir.2021.11.094>
- [98] Balzategui, J., Eciolaza, L., Maestro-Watson, D.: Anomaly detection and automatic labeling for solar cell quality inspection based on generative adversarial network. *Sensors* **21**(13) (2021) <https://doi.org/10.3390/s21134361>
- [99] Mumbelli, J.D.C., Guarneri, G.A., Lopes, Y.K., Casanova, D., Teixeira, M.: An application of generative adversarial networks to improve automatic inspection in automotive manufacturing. *Applied Soft Computing* **136**, 110105 (2023) <https://doi.org/10.1016/j.asoc.2023.110105>
- [100] Lei, C.-W., Zhang, L., Tai, T.-M., Tsai, C.-C., Hwang, W.-J., Jhang, Y.-J.: Automated surface defect inspection based on autoencoders and fully convolutional neural networks. *Applied Sciences (Switzerland)* **11**(17), 7838 (2021) <https://doi.org/10.3390/app11177838>
- [101] Tonnaer, L., Li, J., Osin, V., Holenderski, M., Menkovski, V.: Anomaly detection for visual quality control of 3d-printed products. In: 2019 International Joint Conference on Neural Networks (IJCNN), pp. 1–8. IEEE, ??? (2019). <https://doi.org/10.1109/IJCNN.2019.8852372>
- [102] Wagner, D., Kalischewski, K., Tilgner, S., Velten, J., Kummert, A.: Automatic labeling of industrial images by using generative adversarial networks. In: 2019 IEEE International Symposium on Circuits and Systems (ISCAS), pp. 1–5. IEEE, ??? (2019). <https://doi.org/10.1109/ISCAS.2019.8702195>
- [103] Gao, S., Dai, Y., Xu, Y., Chen, J., Liu, Y.: Generative adversarial network-assisted image classification for imbalanced tire x-ray defect detection. *TRANSACTIONS OF THE INSTITUTE OF MEASUREMENT AND CONTROL* **45**(8), 1492–1504 (2023) <https://doi.org/10.1177/01423312221140940>
- [104] Xu, Y., Chen, J., Liang, Y., Zhai, Y., Ying, Z., Zhou, W., Genovese, A., Piuri, V., Scotti, F.: Flexible and diverse contrastive learning for steel surface defect recognition with few labeled samples. *IEEE Transactions on Instrumentation and Measurement* **72**, 1–14 (2023) <https://doi.org/10.1109/TIM.2023.3249221>
- [105] Al Hasan, M.M., Vashistha, N., Taheri, S., Tehranipoor, M., Asadizanjani, N.: Generative adversarial network for integrated circuits physical assurance using scanning electron microscopy. In: 2021 IEEE International Symposium on the Physical and Failure Analysis of Integrated Circuits (IPFA), pp. 1–12. IEEE, ??? (2021). <https://doi.org/10.1109/IPFA53173.2021.9617416>
- [106] Byun, Y., Baek, J.-G.: Image synthesis with single-type patterns for mixed-type pattern recognition on wafer bin maps. In: 2022 International Conference on

Artificial Intelligence in Information and Communication (ICAIC), pp. 039–043. IEEE, ??? (2022). <https://doi.org/10.1109/ICAIC54071.2022.9722634>

- [107] Ziabari, A., Venkatakrishnan, S., Dubey, A., Lisovich, A., Brackman, P., Frederick, C., Bhattad, P., Bingham, P., Plotkowski, A., Dehoff, R., Paquit, V.: Simurgh: A framework for cad-driven deep learning based x-ray ct reconstruction. In: 2022 IEEE International Conference on Image Processing (ICIP), pp. 3836–3867. IEEE, ??? (2022). <https://doi.org/10.1109/ICIP46576.2022.9898017>
- [108] Wang, Y., Wang, W.: Generative adversarial network-based data augmentation for tyre surface defect detection. In: 2023 IEEE 19th International Conference on Automation Science and Engineering (CASE), pp. 1–6. IEEE, ??? (2023). <https://doi.org/10.1109/CASE56687.2023.10260675>
- [109] Yun, J.P., Shin, W.C., Koo, G., Kim, M.S., Lee, C., Lee, S.J.: Automated defect inspection system for metal surfaces based on deep learning and data augmentation. *Journal of manufacturing systems* **55**, 317–324 (2020) <https://doi.org/10.1016/j.jmsy.2020.03.009>
- [110] Oh, S., Cha, J., Kim, D., Jeong, J.: Quality inspection of casting product using cae and cnn. In: 2020 4th International Conference on Imaging, Signal Processing and Communications (ICISPC), pp. 34–38. IEEE, ??? (2020). <https://doi.org/10.1109/ICISPC51671.2020.00014>
- [111] Li, J., Cao, L., Liu, H., Zhou, Q., Zhang, X., Li, M.: Imbalanced data generation and fusion for in-situ monitoring of laser powder bed fusion. *Mechanical Systems and Signal Processing* **199**, 110508 (2023) <https://doi.org/10.1016/j.ymssp.2023.110508>
- [112] Zhou, P., Gao, B., Wang, S., Chai, T.: Identification of abnormal conditions for fused magnesium melting process based on deep learning and multisource information fusion. *IEEE Transactions on Industrial Electronics* **69**(3), 3017–3026 (2022) <https://doi.org/10.1109/TIE.2021.3070512>
- [113] Ross, N.S., Shibi, C.S., Mustafa, S.M., Gupta, M.K., Korkmaz, M.E., Sharma, V.S., Li, Z.: Measuring surface characteristics in sustainable machining of titanium alloys using deep learning-based image processing. *IEEE Sensors Journal* **23**(12), 13629–13639 (2023) <https://doi.org/10.1109/JSEN.2023.3269529>
- [114] Jin, G., Liu, Y., Qin, P., Hong, R., Xu, T., Lu, G.: An end-to-end steel surface classification approach based on edcgan and mobilenet v2. *Sensors* **23**(4) (2023) <https://doi.org/10.3390/s23041953>
- [115] Yi, C., Chen, Q., Xu, B., Huang, T.: Steel strip defect sample generation method based on fusible feature gan model under few samples. *Sensors* **23**(6) (2023) <https://doi.org/10.3390/s23063216>

- [116] Li, B., Zou, Y., Zhu, R., Yao, W., Wang, J., Wan, S.: Fabric defect segmentation system based on a lightweight gan for industrial internet of things. *Wireless Communications and Mobile Computing* **2022**, 1–17 (2022) <https://doi.org/10.1155/2022/9680519>
- [117] Heo, G., Roh, Y., Hwang, S., Lee, D., Whang, S.E.: Inspector gadget: A data programming-based labeling system for industrial images. *Proceedings of the VLDB Endowment* **14**(1), 28–36 (2020) <https://doi.org/10.14778/3421424.3421429>
- [118] Guo, K., Li, X., Niu, Y., Qin, W., Peng, K., Liu, W., Xu, Z., Teng, W., Wang, T., Zhang, C., Qin, B., Wang, W.: 81–4: Array defect detection and repair based on deep learning. *SID Symposium Digest of Technical Papers* **51**(1), 1222–1225 (2020) <https://doi.org/10.1002/sdtp.14099>
- [119] Lu, Y., Ma, L., Jiang, H.: A light cnn model for defect detection of lcd. In: Hung, J.C., Yen, N.Y., Chang, J.-W. (eds.) *Frontier Computing. Lecture Notes in Electrical Engineering*, vol. 551, pp. 10–19. Springer Singapore, Singapore (2020). [https://doi.org/10.1007/978-981-15-3250-4\\_2](https://doi.org/10.1007/978-981-15-3250-4_2)
- [120] Shon, H.S., Batbaatar, E., Cho, W.-S., Choi, S.G.: Unsupervised pre-training of imbalanced data for identification of wafer map defect patterns. *IEEE Access* **9**, 52352–52363 (2021) <https://doi.org/10.1109/ACCESS.2021.3068378>
- [121] Zhang, Y., Wang, Y., Jiang, Z., Liao, F., Zheng, L., Tan, D., Chen, J., Lu, J.: Diversifying tire-defect image generation based on generative adversarial network. *IEEE Transactions on Instrumentation and Measurement* **71**, 1–12 (2022) <https://doi.org/10.1109/TIM.2022.3160542>
- [122] Chung, J., Shen, B., Kong, Z.J.: Anomaly detection in additive manufacturing processes using supervised classification with imbalanced sensor data based on generative adversarial network. *Journal of Intelligent Manufacturing* (2023) <https://doi.org/10.1007/s10845-023-02163-8>
- [123] Yang, W., Xiao, Y., Shen, H., Wang, Z.: An effective data enhancement method of deep learning for small weld data defect identification. *Measurement* **206**, 112245 (2023) <https://doi.org/10.1016/j.measurement.2022.112245>
- [124] Yang, G., Li, Z., Yang, Z., Cui, S.: Small photoresist defect samples augmentation based on generative adversarial network. In: 2023 IEEE 6th Information Technology, Networking, Electronic and Automation Control Conference (ITNEC), pp. 277–280. IEEE, ??? (2023). <https://doi.org/10.1109/ITNEC56291.2023.10082214>
- [125] Zhang, H., Chen, Z., Zhang, C., Xi, J., Le, X.: Weld defect detection based on deep learning method. In: 2019 IEEE 15th International Conference on Automation Science and Engineering (CASE), pp. 1574–1579. IEEE, ??? (2019).

<https://doi.org/10.1109/COASE.2019.8842998>

- [126] Niu, S., Li, B., Wang, X., Lin, H.: Defect image sample generation with gan for improving defect recognition. *IEEE Transactions on Automation Science and Engineering*, 1–12 (2020) <https://doi.org/10.1109/TASE.2020.2967415>
- [127] Song, S., Baek, J.-G.: Defect information synthesis via latent mapping adversarial networks. In: *2022 International Conference on Artificial Intelligence in Information and Communication (ICAIIIC)*, pp. 017–022. IEEE, ??? (2022). <https://doi.org/10.1109/ICAIIIC54071.2022.9722628>
- [128] Wang, Y., Zhang, Y., Zheng, L., Yin, L., Chen, J., Lu, J.: Unsupervised learning with generative adversarial network for automatic tire defect detection from x-ray images. *Sensors* **21**(20) (2021) <https://doi.org/10.3390/s21206773>
- [129] Monday, H.N., Li, J., Nneji, G.U., Nahar, S., Hossin, M.A., Jackson, J., Oluwasanmi, A.: A wavelet convolutional capsule network with modified super resolution generative adversarial network for fault diagnosis and classification. *Complex and Intelligent Systems* **8**(6), 4831–4847 (2022) <https://doi.org/10.1007/s40747-022-00733-6>
- [130] Guo, X., Liu, X., Zhang, X., Krolczyk, G.M., Gardoni, P., Li, Z.: A novel denoising approach based on improved invertible neural networks for real-time conveyor belt monitoring. *IEEE Sensors Journal* **23**(3), 3194–3203 (2023) <https://doi.org/10.1109/JSEN.2022.3232714>
- [131] Singh, A., Kalaichelvi, V., DSouza, A., Karthikeyan, R.: Gan-based image dehazing for intelligent weld shape classification and tracing using deep learning. *Applied Sciences (Switzerland)* **12**(14), 6860 (2022) <https://doi.org/10.3390/app12146860>
- [132] Zhu, L., Du Baolin, Xiaomeng, Z., Shaoliang, F., Zhen, C., Junjie, Z., Shumin, C.: Surface defect detection method based on improved semisupervised multi-task generative adversarial network. *Scientific Programming* **2022**, 1–17 (2022) <https://doi.org/10.1155/2022/4481495>
- [133] Wei, Z., Wang, Y., Li, Z., Zheng, L.: Inversion of smoke black concentration field in a tangentially fired furnace based on super-resolution reconstruction. *IEEE Access* **8**, 165827–165836 (2020) <https://doi.org/10.1109/ACCESS.2020.3019713>
- [134] Feng, Y., Chen, Z., Wang, D., Chen, J., Feng, Z.: Deepwelding: A deep learning enhanced approach to gtaw using multisource sensing images. *IEEE Transactions on Industrial Informatics* **16**(1), 465–474 (2020) <https://doi.org/10.1109/TII.2019.2937563>
- [135] Courtier, A.F., Praeger, M., Grant-Jacob, J.A., Codemard, C., Harrison, P.,

- Zervas, M., Mills, B.: Predictive visualization of fiber laser cutting topography via deep learning with image inpainting. *Journal of Laser Applications* **35**(3) (2023) <https://doi.org/10.2351/7.0000957>
- [136] Déau, G., Bourdon, P., Carré, P., Mérillou, S., Dervillé, A., Mourougaya, F.: Prefab-gen : Ad hoc image generation for pre-manufacturing of tires using image-to-image translation. In: 2023 IEEE International Conference on Image Processing (ICIP), pp. 1610–1614. IEEE, ??? (2023). <https://doi.org/10.1109/ICIP49359.2023.10222342>
- [137] Liu, Z., Oviedo, F., Sachs, E.M., Buonassisi, T.: Detecting microcracks in photovoltaics silicon wafers using variational autoencoder. In: 2020 47th IEEE Photovoltaic Specialists Conference (PVSC), pp. 0139–0142. IEEE, ??? (2020). <https://doi.org/10.1109/PVSC45281.2020.9300366>
- [138] Pandiyan, V., Di Cui, Parrilli, A., Deshpande, P., Masinelli, G., Shevchik, S., Wasmer, K.: Monitoring of direct energy deposition process using manifold learning and co-axial melt pool imaging. *Manufacturing Letters* **33**, 776–785 (2022) <https://doi.org/10.1016/j.mfglet.2022.07.096>
- [139] Lin, W.-J., Chen, J.-W., Young, H.-T., Hung, C.-L., Li, K.-M.: Developing the smart sorting screw system based on deep learning approaches. *Applied Sciences (Switzerland)* **11**(20), 9751 (2021) <https://doi.org/10.3390/app11209751>
- [140] Wolfschläger, D., Yermakov, R., Montavon, B., Berkels, B., Schmitt, R.H.H.: Identifying the advantageous latent space dimensionality for stylegans used in industrial machine vision applications. In: Kitayama, K.-i., Jalali, B. (eds.) *AI and Optical Data Sciences IV*, p. 54. SPIE, ??? (2023). <https://doi.org/10.1117/12.2646326> . <https://www.spiedigitallibrary.org/conference-proceedings-of-spie/12438/2646326/Identifying-the-advantageous-latent-space-dimensionality-for-StyleGANs-used-in-10.1117/12.2646326.full>
- [141] Kuang, Z., Ying, L., Tie, X., Jin, S.: Normalizing flow based defect detection with motion detection. In: Berretti, S., Su, G.-M. (eds.) *Smart Multimedia. Lecture Notes in Computer Science*, vol. 13497, pp. 3–17. Springer International Publishing, Cham (2022). [https://doi.org/10.1007/978-3-031-22061-6\\_1](https://doi.org/10.1007/978-3-031-22061-6_1)
- [142] Chen, K., Cai, N., Wu, Z., Xia, H., Zhou, S., Wang, H.: Multi-scale gan with transformer for surface defect inspection of ic metal packages. *Expert systems with applications* **212**, 118788 (2023) <https://doi.org/10.1016/j.eswa.2022.118788>
- [143] Zhang, H., Pan, R., Chang, F., He, L., Dong, Z., Yang, J.: Zero-dd: Zero-sample defect detection for industrial products. *Computers and Electrical Engineering* **105**, 108516 (2023) <https://doi.org/10.1016/j.compeleceng.2022.108516>

- [144] Oz, M.A.N., Kaymakci, O.T., Mercimek, M.: A nested autoencoder approach to automated defect inspection on textured surfaces. *International Journal of Applied Mathematics and Computer Science*. <https://doi.org/10.34768/amcs-2021-0035>
- [145] Zhang, H., Pan, D., Liu, J., Jiang, Z.: A novel mas-gan-based data synthesis method for object surface defect detection. *Neurocomputing* **499**, 106–114 (2022) <https://doi.org/10.1016/j.neucom.2022.05.021>
- [146] Mao, W.-L., Chiu, Y.-Y., Lin, B.-H., Wang, C.-C., Wu, Y.-T., You, C.-Y., Chien, Y.-R.: Integration of deep learning network and robot arm system for rim defect inspection application. *Sensors* **22**(10) (2022) <https://doi.org/10.3390/s22103927>
- [147] Matuszczyk, D., Tschorn, N., Weichert, F.: Deep learning based synthetic image generation for defect detection in additive manufacturing industrial environments. In: 2022 7th International Conference on Mechanical Engineering and Robotics Research (ICMERR), pp. 209–218. IEEE, ??? (2022). <https://doi.org/10.1109/ICMERR56497.2022.10097812>
- [148] Liu, Z., Lai, Z., Gao, C.: Multi-scale defective samples synthesis for surface defect detection. In: 2021 IEEE 7th International Conference on Cloud Computing and Intelligent Systems (CCIS), pp. 224–229. IEEE, ??? (2021). <https://doi.org/10.1109/CCIS53392.2021.9754643>
- [149] Mery, D.: Aluminum casting inspection using deep learning: A method based on convolutional neural networks. *Journal of Nondestructive Evaluation* **39**(1) (2020) <https://doi.org/10.1007/s10921-020-0655-9>
- [150] Zhu, H., Kang, Y., Zhao, Y., Yan, X., Zhang, J.: Anomaly detection for surface of laptop computer based on patchcore gan algorithm. In: 2022 41st Chinese Control Conference (CCC), pp. 5854–5858. IEEE, ??? (2022). <https://doi.org/10.23919/CCC55666.2022.9902712>
- [151] Li, W., Gu, C., Chen, J., Ma, C., Zhang, X., Chen, B., Wan, S.: Dls-gan: Generative adversarial nets for defect location sensitive data augmentation. *IEEE Transactions on Automation Science and Engineering*, 1–17 (2024) <https://doi.org/10.1109/TASE.2023.3309629>
- [152] Li, B., Xu, Z., Bian, E., Yu, C., Gao, F., Cao, Y.: Particleboard surface defect inspection based on data augmentation and attention mechanisms. In: 2022 27th International Conference on Automation and Computing (ICAC), pp. 1–6. IEEE, ??? (2022). <https://doi.org/10.1109/ICAC55051.2022.9911064>
- [153] Zhao, C., Xue, W., Fu, W.-P., Li, Z.-Q., Fang, X.: Defect sample image generation method based on gans in diamond tool defect detection. *IEEE Transactions on Instrumentation and Measurement* **72**, 1–9 (2023) <https://doi.org/10.1109/>

- [154] Jin, Y., Gao, H., Fan, X., Khan, H., Chen, Y.: Defect identification of adhesive structure based on dcgan and yolov5. *IEEE Access* **10**, 79913–79924 (2022) <https://doi.org/10.1109/ACCESS.2022.3193775>
- [155] Shirazi, M., Schmitz, M., Janssen, S., Thies, A., Safronov, G., Rizk, A., Mayr, P., Engelhardt, P.: Verifying the applicability of synthetic image generation for object detection in industrial quality inspection. In: 2021 20th IEEE International Conference on Machine Learning and Applications (ICMLA), pp. 1365–1372. IEEE, ??? (2021). <https://doi.org/10.1109/ICMLA52953.2021.00221>
- [156] Yin, T., Yang, J.: Detection of steel surface defect based on faster r-cnn and fpn. In: 2021 7th International Conference on Computing and Artificial Intelligence, pp. 15–20. ACM, New York, NY, USA (2021). <https://doi.org/10.1145/3467707.3467710>
- [157] Zheng, Q., Li, X., Zhu, P., Ma, W., Liu, J., Liu, Q.: Using deep learning for automatic defect detection on a small weld x-ray image dataset. In: The Scientific Bulletin: Series C., Series C, (2022)
- [158] Wen, L., Wang, Y., Li, X.: A new cycle-consistent adversarial networks with attention mechanism for surface defect classification with small samples. *IEEE Transactions on Industrial Informatics* **18**(12), 8988–8998 (2022) <https://doi.org/10.1109/TII.2022.3168432>
- [159] Moriz, A., Wolfschlaeger, D., Montavon, B., Schmitt, R.: Augmenting image datasets for quality control models using cyclegans. In: 22nd International Euspen Conference & Exhibition (2022)
- [160] Cannizzaro, D., Varrella, A.G., Paradiso, S., Sampieri, R., Chen, Y., Macii, A., Patti, E., Di Cataldo, S.: In-situ defect detection of metal additive manufacturing: An integrated framework. *IEEE Transactions on Emerging Topics in Computing* **10**(1), 74–86 (2022) <https://doi.org/10.1109/TETC.2021.3108844>
- [161] Barreiro, A., Simiand, M., Andrade, D.: Synthetic images of longitudinal cracks in steel slabs via wasserstein generative adversarial nets used toward unsupervised classification. In: AISTech2020 Proceedings of the Iron and Steel Technology Conference, pp. 1985–1998. AIST, ??? (2020). <https://doi.org/10.33313/380/214>
- [162] Wu, X., Qiu, L., Gu, X., Long, Z.: Deep learning-based generic automatic surface defect inspection (asdi) with pixelwise segmentation. *IEEE Transactions on Instrumentation and Measurement* **70**, 1–10 (2021) <https://doi.org/10.1109/TIM.2020.3026801>

- [163] Niu, Z., Reformat, M.Z., Tang, W., Zhao, B.: Electrical equipment identification method with synthetic data using edge-oriented generative adversarial network. *IEEE Access* **8**, 136487–136497 (2020) <https://doi.org/10.1109/ACCESS.2020.3011689>
- [164] Song, S., Yang, K., Wang, A., Zhang, S., Xia, M.: A mura detection model based on unsupervised adversarial learning. *IEEE Access* **9**, 49920–49928 (2021) <https://doi.org/10.1109/ACCESS.2021.3069466>
- [165] Wang, Y., Ma, L., Jiu, M., Jiang, H.: Detection of conductive particles in tft-lcd circuit using generative adversarial networks. *IEEE Access* **8**, 101338–101350 (2020) <https://doi.org/10.1109/ACCESS.2020.2997807>
- [166] Tang, R., Mao, K.: An improved gans model for steel plate defect detection. *IOP Conference Series: Materials Science and Engineering* **790**(1), 012110 (2020) <https://doi.org/10.1088/1757-899X/790/1/012110>
- [167] Shao, G., Chen, H., Gao, F.: An improved gan model based on positive samples for led die defect detection. In: 2022 6th Asian Conference on Artificial Intelligence Technology (ACAIT), pp. 1–6. IEEE, ??? (2022). <https://doi.org/10.1109/ACAIT56212.2022.10137955>
- [168] Lee, C.-F., Chang, T.-C.: Fabric defect detection by applying structural similarity index to the combination of variational autoencode and generative adversarial network. In: Tsirintzis, G.A., Wang, S.-J., Lin, I.-C. (eds.) 2021 International Conference on Security and Information Technologies with AI, Internet Computing and Big-data Applications. Smart Innovation, Systems and Technologies, vol. 314, pp. 236–246. Springer International Publishing, Cham (2023). [https://doi.org/10.1007/978-3-031-05491-4\\_24](https://doi.org/10.1007/978-3-031-05491-4_24)
- [169] Park, J., Young Shin, S.: Printed circuit board defect detection using generative deep learning model. In: 2022 13th International Conference on Information and Communication Technology Convergence (ICTC), pp. 463–466. IEEE, ??? (2022). <https://doi.org/10.1109/ICTC55196.2022.9952939>
- [170] Rudolph, M., Wandt, B., Rosenhahn, B.: Same same but different: Semi-supervised defect detection with normalizing flows. In: 2021 IEEE Winter Conference on Applications of Computer Vision (WACV), pp. 1906–1915. IEEE, ??? (2021). <https://doi.org/10.1109/WACV48630.2021.00195>
- [171] Niu, S., Li, B., Wang, X., Peng, Y.: Region- and strength-controllable gan for defect generation and segmentation in industrial images. *IEEE Transactions on Industrial Informatics* **18**(7), 4531–4541 (2022) <https://doi.org/10.1109/TII.2021.3127188>
- [172] Wei, W., Deng, D., Zeng, L., Zhang, C.: Real-time implementation of fabric



- defect detection based on variational automatic encoder with structure similarity. *Journal of Real-Time Image Processing* **18**(3), 807–823 (2021) <https://doi.org/10.1007/s11554-020-01023-5>
- [173] Kim, M., Jo, H., Ra, M., Kim, W.-Y.: Weakly-supervised defect segmentation on periodic textures using cyclegan. *IEEE Access* **8**, 176202–176216 (2020) <https://doi.org/10.1109/ACCESS.2020.3024554>
  - [174] Lutz, B., Kisskalt, D., Regulin, D., Aybar, B., Franke, J.: Automated domain adaptation in tool condition monitoring using generative adversarial networks. In: 2021 IEEE 17th International Conference on Automation Science and Engineering (CASE), pp. 1326–1331. IEEE, ??? (2021). <https://doi.org/10.1109/CASE49439.2021.9551632>
  - [175] Liu, L., Cao, D., Wu, Y., Wei, T.: Defective samples simulation through adversarial training for automatic surface inspection. *Neurocomputing* **360**, 230–245 (2019) <https://doi.org/10.1016/j.neucom.2019.05.080>
  - [176] Yang, L., Liu, Y., Peng, J.: An automatic detection and identification method of welded joints based on deep neural network. *IEEE Access* **7**, 164952–164961 (2019) <https://doi.org/10.1109/ACCESS.2019.2953313>
  - [177] Liu, B., Zhang, T., Yu, Y., Miao, L.: A data generation method with dual discriminators and regularization for surface defect detection under limited data. *Computers in Industry* **151**, 103963 (2023) <https://doi.org/10.1016/j.compind.2023.103963>
  - [178] Yang, Z., Zhang, M., Chen, Y., Hu, N., Gao, L., Liu, L., Ping, E., Song, J.I.: Surface defect detection method for air rudder based on positive samples. *Journal of Intelligent Manufacturing* **35**(1), 95–113 (2024) <https://doi.org/10.1007/s10845-022-02034-8>
  - [179] Niu, S., Li, B., Wang, X., He, S., Peng, Y.: Defect attention template generation cyclegan for weakly supervised surface defect segmentation. *Pattern Recognition* **123**, 108396 (2022) <https://doi.org/10.1016/j.patcog.2021.108396>
  - [180] Hedrich, K., Hinz, L., Reithmeier, E.: Damage segmentation using small convolutional neuronal networks and adversarial training methods on low-quality rgb video data. In: Kitayama, K.-i., Jalali, B. (eds.) *AI and Optical Data Sciences III*, p. 12. SPIE, ??? (2022). <https://doi.org/10.1117/12.2610123> . <https://www.spiedigitallibrary.org/conference-proceedings-of-spie/12019/2610123/Damage-segmentation-using-small-convolutional-neuronal-networks-and-adversarial-training/10.1117/12.2610123.full>
  - [181] Mertes, S., Margraf, A., Kommer, C., Geinitz, S., André, E.: Data augmentation for semantic segmentation in the context of carbon fiber defect detection

- using adversarial learning. In: Proceedings of the 1st International Conference on Deep Learning Theory and Applications, pp. 59–67. SCITEPRESS - Science and Technology Publications, ??? (2020). <https://doi.org/10.5220/0009823500590067>
- [182] Cheng, L., Kersemans, M.: Dual-irt-gan: A defect-aware deep adversarial network to perform super-resolution tasks in infrared thermographic inspection. *Composites Part B: Engineering* **247**, 110309 (2022) <https://doi.org/10.1016/j.compositesb.2022.110309>
- [183] Zhang, Z., Wan, X., Li, L., Wang, J.: An improved dcgan for fabric defect detection. In: 2021 IEEE 4th International Conference on Electronics and Communication Engineering (ICECE), pp. 72–76. IEEE, ??? (2021). <https://doi.org/10.1109/ICECE54449.2021.9674302>
- [184] Park, J.C. (ed.): Real-time Twist Rebar Detection System Exploiting GAN-based Data Augmentation Technique, vol. 3362 (2022). <https://www.scopus.com/inward/record.uri?eid=2-s2.0-85151728296&partnerID=40&md5=de1d5966d505699da60fd759c906d708>
- [185] Yoon, J., Han, J., Nguyen, T.P.: Logistics box recognition in robotic industrial de-palletising procedure with systematic rgb-d image processing supported by multiple deep learning methods. *Engineering Applications of Artificial Intelligence* **123**, 106311 (2023) <https://doi.org/10.1016/j.engappai.2023.106311>
- [186] Li, M., Chen, D., Liu, S., Liu, F.: Semisupervised boundary detection for aluminum grains combined with transfer learning and region growing. *IEEE Transactions on Neural Networks and Learning Systems* **34**(9), 6158–6172 (2023) <https://doi.org/10.1109/TNNLS.2021.3133760>
- [187] Kampker, A., Heimes, H.H., Dorn, B., Clever, H., Drescher, M., Ludwigs, R.: Synthesis of artificial coating images and parameter data sets in electrode manufacturing (2023) <https://doi.org/10.15488/13485>
- [188] Cheng, Z., Behdinan, K.: Deep learning hotspots detection with generative adversarial network-based data augmentation. *Journal of Micro/Nanopatterning, Materials, and Metrology* **21**(02) (2022) <https://doi.org/10.1117/1.JMM.21.2.024201>
- [189] Zhang, Z., Sahu, C.K., Singh, S.K., Rai, R., Yang, Z., Lu, Y.: Machine learning based prediction of melt pool morphology in a laser-based powder bed fusion additive manufacturing process. *International Journal of Production Research*, 1–15 (2023) <https://doi.org/10.1080/00207543.2023.2201860>
- [190] Wu, Y., Ma, L., Yuan, X., Li, Q.: Human-machine hybrid intelligence for the generation of car frontal forms. *Advanced engineering informatics* **55**, 101906 (2023) <https://doi.org/10.1016/j.aei.2023.101906>

- [191] Panda, A., Naskar, R., Pal, S.: Generative adversarial networks for noise removal in plain carbon steel microstructure images. *IEEE Sensors Letters* **6**(3), 1–4 (2022) <https://doi.org/10.1109/LSSENS.2022.3150776>
- [192] Wang, Q., Yang, R., Wu, C., Liu, Y.: An effective defect detection method based on improved generative adversarial networks (igan) for machined surfaces. *Journal of Manufacturing Processes* **65**, 373–381 (2021) <https://doi.org/10.1016/j.jmapro.2021.03.053>
- [193] Dong, X., Zhang, Y., Li, H., Yan, Y., Li, J., Song, J., Wang, K., Jakobi, M., Yetisen, A.K., Koch, A.W.: Microscopic image deblurring by a generative adversarial network for 2d nanomaterials: Implications for wafer-scale semiconductor characterization. *ACS Applied Nano Materials* **5**(9), 12855–12864 (2022) <https://doi.org/10.1021/acsanm.2c02725>
- [194] Liu, X., Zhou, S., Wu, S., Tan, D., Yao, R.: 3d visualization model construction based on generative adversarial networks. *PeerJ Computer Science* **8**, 768 (2022) <https://doi.org/10.7717/peerj-cs.768>
- [195] Schmitt, R.H., Wolfschläger, D., Maslianikova, E., Montavon, B.: Metrologically interpretable feature extraction for industrial machine vision using generative deep learning. *CIRP Annals* **71**(1), 433–436 (2022) <https://doi.org/10.1016/j.cirp.2022.03.016>
- [196] Lin, S., He, Z., Sun, L.: Defect enhancement generative adversarial network for enlarging data set of microcrack defect. *IEEE Access* **7**, 148413–148423 (2019) <https://doi.org/10.1109/ACCESS.2019.2946062>
- [197] Gobert, C., EdelBelmontes, A., Ryan B.Medina, F. (eds.): Conditional Generative Adversarial Networks for In-situ Layerwise Additive Manufacturing Data (2019). <https://www.scopus.com/inward/record.uri?eid=2-s2.0-85095964847&partnerID=40&md5=f5cb087bb4bc36d7f3fb7cc2efe7fa86>
- [198] Cha, J., Oh, S., Kim, D., Jeong, J.: A defect detection model for imbalanced wafer image data using cae and xception. In: 2020 International Conference on Intelligent Data Science Technologies and Applications (IDSTA), pp. 28–33. IEEE, ??? (2020). <https://doi.org/10.1109/IDSTA50958.2020.9264135>
- [199] Deepak, S., Sahoo, S., Patra, D.: Super-resolution of thermal images using gan network. In: 2021 Advanced Communication Technologies and Signal Processing (ACTS), pp. 1–5. IEEE, ??? (2021). <https://doi.org/10.1109/ACTS53447.2021.9708340>
- [200] Krishna, K.V.M., Madhavan, R., Pantawane, M.V., Banerjee, R., Dahotre, N.B.: Machine learning based de-noising of electron back scatter patterns of various crystallographic metallic materials fabricated using laser directed energy deposition. *Ultramicroscopy* **247**, 113703 (2023) <https://doi.org/10.1016/j.ultramic.>

- [201] Guo, S., Guo, W., Bian, L., Guo, Y.B.: A deep-learning-based surrogate model for thermal signature prediction in laser metal deposition. *IEEE Transactions on Automation Science and Engineering* **20**(1), 482–494 (2023) <https://doi.org/10.1109/TASE.2022.3158204>
- [202] Ramlatchan, A., Li, Y.: Image synthesis using conditional gans for selective laser melting additive manufacturing. In: 2022 International Joint Conference on Neural Networks (IJCNN), pp. 1–8. IEEE, ??? (2022). <https://doi.org/10.1109/IJCNN55064.2022.9892033>
- [203] Posilovic, L., Medak, D., Subasic, M., Petkovic, T., Budimir, M., Loncaric, S.: Synthetic 3d ultrasonic scan generation using optical flow and generative adversarial networks. In: 2021 12th International Symposium on Image and Signal Processing and Analysis (ISPA), pp. 213–218. IEEE, ??? (2021). <https://doi.org/10.1109/ISPA52656.2021.9552069>