

Towards polaritonic molecular orbitals for large molecular systems

Yassir El Moutaoukal, Rosario R. Riso, Matteo Castagnola, and Henrik Koch*

*Department of Chemistry, Norwegian University of Science and Technology, 7491
Trondheim, Norway*

E-mail: henrik.koch@ntnu.no

Abstract

A comprehensive theoretical understanding of electron-photon correlation is essential for describing the reshaping of molecular orbitals in quantum electrodynamics (QED) environments. The strong coupling QED Hartree-Fock (SC-QED-HF) theory tackles these aspects by providing consistent molecular orbitals in the strong coupling regime. The previous implementation, however, has significant convergence issues that limit the applicability. In this work we introduce two second-order algorithms that significantly reduce the computational requirements, thereby enhancing the modeling of large molecular systems in QED environments. Furthermore, the implementation will enable the development of correlated methods based on a reliable molecular orbital framework.

1. Introduction

Strong coupling between electromagnetic vacuum fluctuations and molecular systems has been suggested to be an innovative way to non-invasively engineer molecular properties.¹⁻⁵ To effectively achieve light-matter strong coupling, different optical devices able to spatially

confine electromagnetic fields have been designed.^{6–10} The strong coupling regime is unlocked once the coherent energy exchange rate between the electromagnetic field and the molecular system exceeds the dissipation processes.^{11–13} This interaction leads to the formation of polaritons, which mix photonic and molecular degrees of freedom.^{14–17}

While new experimental studies keep increasing the range of possible applications,^{18–22} a complete rationalization of the mechanisms behind these modifications is missing, underlying the pressing need for theoretical insight into the complex interplay between light and matter.²³ In this regard, *ab initio* methods that model the underlying physical processes starting from wave functions are of the utmost importance to faithfully reproduce the molecular features of the polaritons. The electromagnetic fields and matter degrees of freedom must be treated on the same footing by means of quantum electrodynamics (QED) theory.²⁴ Several *ab initio* models have been proposed in the last few years to capture electron-photon correlation while keeping a polynomial scaling describing the overall complexity. Most of the well-established quantum chemical approaches have been extended. More specifically Hartree-Fock²⁵ (QED-HF), density functional theory^{26,27} (QEDFT), as well as coupled cluster^{25,28–30} (QED-CC), full configuration interaction²⁵ (QED-CI), complete active space configuration interaction³¹ (QED-CASCI) and Møller–Plesset second order perturbation theory³² (QED-MP2). However, one also encounter instances where the extension of the quantum chemical concepts is nontrivial, like in the case of polaritonic molecular orbitals.

Molecular orbitals are powerful theoretical tools able to provide a description of molecular properties, for instance, the rationalization of stereoselectivity in chemical reactions. In quantum chemistry, the molecular orbitals are obtained by solving the Hartree-Fock method. However, the orbitals obtained from the straightforward generalization of Hartree-Fock to cavity environments (QED-HF) has unphysical features, notably they do not display correct intermolecular consistency and they are not origin invariant for charged systems. A polaritonic molecular orbital theory is necessary to address these issues and provide a more accurate description of the molecular behavior under strong light-matter coupling. Sev-

eral groundbreaking works have indeed demonstrated that strong light-matter coupling can change both the ground and excited state reactivity, altering the reaction kinetics,³³ changing reactive yields, and even affecting the selectivity toward a particular product.³⁴

Recently, Riso *et al.*³⁵ presented the strong coupling QED Hartree-Fock (SC-QED-HF) model, the first fully consistent molecular orbital theory for QED environments. The approach is very promising not only because it can be used to rationalize how molecular orbitals are reshaped, but also because it can represent a valuable reference for the development of more accurate correlated approaches. Despite its potential, the first implementation in e^T program³⁶ has convergence difficulties that restrict its applicability. These numerical limitations find their roots in the multicomposite nature of the wave function parametrization, which includes two classes of parameters, one accounting for the orbitals optimization and one for the electron-photon interaction. Simultaneous optimization of these two physically different variables negatively affects the convergence. In this work, we tackle this issue by developing two second-order algorithms. The new algorithms significantly speed up convergence. These results pave the way for developing correlated methodologies and significantly increase the application range for large molecular systems.

This paper is organized as follows: in Section 2, we present a brief overview of the SC-QED-HF theory, highlighting differences between the previous implementation and the new algorithms. In Section 3, we demonstrate the improved convergence with a set of benchmark molecules that includes organic as well as inorganic ones. Thereafter, we discuss the computational scaling of the improved methodology. In the last Section we present our conclusions and future perspectives.

2. Theory

In this work, the light-matter interaction inside a cavity with quantization volume V is modeled using the Pauli-Fierz Hamiltonian in the length gauge and dipole approximation,

where only one effective cavity mode is considered³⁷⁻³⁹

$$H = \sum_{pq} h_{pq} E_{pq} + \frac{1}{2} \sum_{pqrs} g_{pqrs} e_{pqrs} + \omega b^\dagger b + \frac{\lambda^2}{2} (\mathbf{d} \cdot \boldsymbol{\epsilon})^2 - \lambda \sqrt{\frac{\omega}{2}} (\mathbf{d} \cdot \boldsymbol{\epsilon}) (b^\dagger + b). \quad (1)$$

In eq. (1), the bosonic operators b^\dagger and b respectively create and annihilate a photonic mode of the cavity with frequency ω . The light-matter interaction is mediated through the photonic-bilinear term where $\boldsymbol{\epsilon}$ is the polarization vector of the field, λ is the coupling strength

$$\lambda \propto \sqrt{\frac{1}{V}}, \quad (2)$$

while \mathbf{d} is the molecular dipole operator defined as

$$\mathbf{d} = \sum_{pq} \mathbf{d}_{pq} E_{pq} = \sum_{pq} \left(\mathbf{d}_{pq}^e + \frac{\mathbf{d}^{nuc}}{N_e} \delta_{pq} \right) E_{pq}. \quad (3)$$

with \mathbf{d}^e being the electronic dipole and \mathbf{d}^{nuc} the nuclear dipole of a system of N_e electrons.

The electronic operators E_{pq} and e_{pqrs} are given by

$$E_{pq} = \sum_{\sigma} a_{p\sigma}^\dagger a_{q\sigma} \quad (4)$$

$$e_{pqrs} = E_{pq} E_{rs} - \delta_{rq} E_{ps}, \quad (5)$$

where $a_{p\sigma}^\dagger$ and $a_{p\sigma}$ are the creation and annihilation operators for an electron in orbital p and spin σ . Finally, \mathbf{d}_{pq}^e , h_{pq} and g_{pqrs} are the one and two electron integrals that enter in the Pauli-Fierz Hamiltonian. We note that the dipole self-energy (DSE) term ensures the Hamiltonian in eq. (1) is bounded from below.⁴⁰ For simplicity, in the remaining part of this work, the symbol \sim denotes integrals and operators in the basis that diagonalizes $(\mathbf{d} \cdot \boldsymbol{\epsilon})$:

$$\sum_{rs} V_{rp} (\mathbf{d} \cdot \boldsymbol{\epsilon})_{rs} V_{sq} = (\tilde{\mathbf{d}} \cdot \boldsymbol{\epsilon})_{pp} \delta_{pq}, \quad (6)$$

$$\tilde{E}_{pq} = \sum_{rs} V_{pr} E_{rs} V_{qs} \quad (7)$$

where \mathbf{V} is an orthogonal matrix. The dipole basis is particularly suitable in the strong coupling regime as Slater determinants in that specific basis are the exact eigenstates for the Pauli-Fierz Hamiltonian in the infinite coupling limit.

Strong coupling QED Hartree-Fock

The SC-QED-HF method is the first QED *ab-initio* framework able to provide origin independent molecular orbitals in a non-perturbative treatment that capture cavity frequency dispersion as well as being intermolecular consistent.^{41,42} In this approach, the wave function reads

$$|\psi_{\text{SC}}\rangle = U_{\text{SC}} \exp(\kappa) \prod_{i,\sigma}^{n_{\text{occ}}} a_{i\sigma}^\dagger |vac\rangle \otimes |0\rangle, \quad (8)$$

where U_{SC} is the strong coupling transformation

$$U_{\text{SC}} = \exp\left(-\frac{\lambda}{\sqrt{2\omega}} \sum_p \eta_p \tilde{E}_{pp} (b - b^\dagger)\right), \quad (9)$$

where $\{\eta_p\}$ are orbital specific coherent state parameters. The electronic and photonic vacua are referred respectively to as $|vac\rangle$ and $|0\rangle$. The wave function in eq. (8) becomes increasingly accurate as $\lambda \rightarrow \infty$ because it is obtained by relaxing the infinite coupling solution to a finite strength (see Supporting information for a detailed derivation). The molecular orbitals are optimized through a unitary transformation^{43,44} $\exp(\kappa)$, where

$$\kappa = \sum_{ai} \kappa_{ai} E_{ai}^- \quad E_{ai}^- = (E_{ai} - E_{ai}) \quad (10)$$

and a and i denote virtual and occupied MOs. Unlike the uncorrelated QED-HF model, the SC-QED-HF theory incorporates electron-photon correlation by dressing the electronic

molecular orbitals with the photonic degrees of freedom as seen from

$$\exp(-\kappa)U_{\text{SC}}^\dagger a_{p\sigma}^\dagger U_{\text{SC}} \exp(\kappa) = \sum_q a_{q\sigma}^\dagger \exp\left(\frac{\lambda\eta_q}{\sqrt{2\omega}}(b - b^\dagger)\right) \exp(\boldsymbol{\kappa})_{qp}. \quad (11)$$

In the dipole basis, the Pauli-Fierz Hamiltonian can be written as

$$H = H_e + \omega\left(b^\dagger - \frac{\lambda}{\sqrt{2\omega}} \sum_p (\tilde{\mathbf{d}} \cdot \boldsymbol{\epsilon})_{pp} \tilde{E}_{pp}\right)\left(b - \frac{\lambda}{\sqrt{2\omega}} \sum_p (\tilde{\mathbf{d}} \cdot \boldsymbol{\epsilon})_{pp} \tilde{E}_{pp}\right) \quad (12)$$

and transforming it with U_{SC} , we obtain

$$\begin{aligned} H_{\text{SC}} &= U_{\text{SC}}^\dagger H U_{\text{SC}} \\ &= \sum_{pq} \tilde{h}_{pq} \tilde{E}_{pq} \exp\left(\frac{\lambda}{\sqrt{2\omega}}(\eta_p - \eta_q)(b - b^\dagger)\right) \\ &\quad + \frac{1}{2} \sum_{pqrs} \tilde{g}_{pqrs} \tilde{e}_{pqrs} \exp\left(\frac{\lambda}{\sqrt{2\omega}}(\eta_p + \eta_r - \eta_q - \eta_s)(b - b^\dagger)\right) \\ &\quad + \omega\left(b^\dagger - \frac{\lambda}{\sqrt{2\omega}} \sum_p ((\tilde{\mathbf{d}} \cdot \boldsymbol{\epsilon})_{pp} - \eta_p) \tilde{E}_{pp}\right)\left(b - \frac{\lambda}{\sqrt{2\omega}} \sum_p ((\tilde{\mathbf{d}} \cdot \boldsymbol{\epsilon})_{pp} - \eta_p) \tilde{E}_{pp}\right). \end{aligned} \quad (13)$$

This Hamiltonian differs from the Pauli-Fierz operator in eq. (12) by the η -shifting of the dipole integrals and the photonic dressing of the electronic terms. The optimal wave function is determined by energy minimization using the gradients with respect to the parameters:

$$\mathbf{E}^{(1)} = \begin{pmatrix} \partial E / \partial \boldsymbol{\kappa} \\ \partial E / \partial \boldsymbol{\eta} \end{pmatrix} \equiv \begin{pmatrix} \mathbf{f}^\kappa \\ \mathbf{f}^\eta \end{pmatrix}, \quad (14)$$

where $E = \langle \psi_{\text{SC}} | H | \psi_{\text{SC}} \rangle$ and $\langle \psi_{\text{SC}} | \psi_{\text{SC}} \rangle = 1$.

Now we obtain the gradient with respect to η_r as

$$\begin{aligned}\tilde{f}_r^\eta = \frac{\partial E}{\partial \eta_r} &= \frac{\lambda^2}{\omega} \sum_q \tilde{h}_{rq}^a \tilde{D}_{rq} (\eta_q - \eta_r) - \lambda^2 \tilde{D}_{rr} ((\tilde{\mathbf{d}} \cdot \boldsymbol{\epsilon})_{rr} - \eta_r) \\ &+ \frac{\lambda^2}{\omega} \sum_{pqt} \tilde{g}_{rpqt}^a \tilde{d}_{rpqt} (\eta_p + \eta_t - \eta_r - \eta_q) \\ &- \lambda^2 \sum_q \tilde{d}_{qrr} ((\tilde{\mathbf{d}} \cdot \boldsymbol{\epsilon})_{qq} - \eta_q),\end{aligned}\tag{15}$$

where

$$\tilde{h}_{pq}^a = \tilde{h}_{pq} \exp\left(-\frac{\lambda^2}{4\omega}(\eta_p - \eta_q)^2\right),\tag{16}$$

$$\tilde{g}_{pqrs}^a = \tilde{g}_{pqrs} \exp\left(-\frac{\lambda^2}{4\omega}(\eta_p + \eta_r - \eta_q - \eta_s)^2\right),\tag{17}$$

are the one and two electron integrals scaled by the ω -dependent Gaussian factors. The density matrix elements are given by $\tilde{D}_{pq} = \langle \text{HF} | \tilde{E}_{pq} | \text{HF} \rangle$ and $\tilde{d}_{pqrs} = \langle \text{HF} | \tilde{e}_{pqrs} | \text{HF} \rangle$. The gradient with respect to \tilde{D}_{pq} equals the SC-QED Fock matrix element in the dipole basis

$$\begin{aligned}\tilde{F}_{pq} = \frac{\partial E}{\partial \tilde{D}_{pq}} &= \tilde{h}_{pq}^a + \frac{1}{2} \sum_{rs} (2\tilde{g}_{pqrs}^a - \tilde{g}_{psrq}^a) \tilde{D}_{rs} + \frac{\lambda^2}{2} \delta_{pq} ((\tilde{\mathbf{d}} \cdot \boldsymbol{\epsilon})_{pp} - \eta_p)^2 \\ &+ \lambda^2 \delta_{pq} ((\tilde{\mathbf{d}} \cdot \boldsymbol{\epsilon})_{pp} - \eta_p) \sum_r \tilde{D}_{rr} ((\tilde{\mathbf{d}} \cdot \boldsymbol{\epsilon})_{rr} - \eta_r) \\ &- \frac{\lambda^2}{2} \tilde{D}_{qp} ((\tilde{\mathbf{d}} \cdot \boldsymbol{\epsilon})_{pp} - \eta_p) ((\tilde{\mathbf{d}} \cdot \boldsymbol{\epsilon})_{qq} - \eta_q),\end{aligned}\tag{18}$$

which is related to the non-redundant Hartree-Fock gradient in the canonical basis:

$$f_{ai}^\kappa = \left(\frac{\partial E}{\partial \kappa_{ai}} \right)_{\boldsymbol{\kappa}=\mathbf{0}} = \langle \text{HF} | [\langle H_{\text{SC}} \rangle_0, E_{ai}^-] | \text{HF} \rangle = 2F_{ai}\tag{19}$$

where $\langle H_{\text{SC}} \rangle_0$ is the vacuum averaged SC-transformed Hamiltonian and

$$F_{pq} = \sum_{rs} V_{pr} \tilde{F}_{rs} V_{qs}.\tag{20}$$

The origin dependence of the QED-HF orbitals stems from the changes that a displacement \mathbf{a} has on the dipole operator of a charged molecule

$$(\mathbf{d} \cdot \boldsymbol{\epsilon})_{pq} \rightarrow (\mathbf{d} \cdot \boldsymbol{\epsilon})_{pq} + \frac{Q_{tot}}{N_e} (\mathbf{a} \cdot \boldsymbol{\epsilon}) \delta_{pq}, \quad (21)$$

where Q_{tot} is the total charge of the system. For SC-QED-HF, this change in the molecular dipole can be reabsorbed through an appropriate shift in the η parameters, leading to an origin invariant Fock matrix and thus orbitals.³⁵

In the previous implementation, the orbital optimization is performed using the Roothaan-Hall self-consistent field (SCF) procedure^{45,46} where diagonalization of the Fock matrix is performed coupled with the direct inversion in the iterative subspace (DIIS) algorithm.^{47,48} Meanwhile, the η -parameters were updated in a steepest descent fashion accelerated by the DIIS. The numerical difficulties of the previous implementation stem from the inability to provide a proper preconditioner in the η update. Specifically, optimizing the density matrix exhibits similar behavior as standard Hartree-Fock, while the gradient in the η -parameters fail to predict a reliable convergence path. A partial solution to this issue is performing very small steps in the $\{\eta_p\}$, but this significantly increases the calculation time.

It is well-known in numerical optimization that more reliable convergence paths can be found using higher derivatives.⁴⁹ In the next two sections, we present two new optimization schemes exploiting parts of the Hessian matrix to improve convergence stability and speed.

Trust region Newton-Raphson optimization

The construction of the Hessian matrix allows us to understand how closely different parameters are interrelated by capturing the curvature of the parameter hypersurface. Using the second-order derivatives, a Newton-Raphson type algorithm can be developed.⁵⁰ Since the wave function is composed of two different classes of parameters, κ and η , the Hessian

matrix contains four different blocks

$$\mathbf{E}^{(2)} = \begin{pmatrix} \mathbf{E}^{\kappa\kappa} & \mathbf{E}^{\kappa\eta} \\ \mathbf{E}^{\eta\kappa} & \mathbf{E}^{\eta\eta} \end{pmatrix} = \begin{pmatrix} \frac{\partial^2 E}{\partial \kappa_{ai} \partial \kappa_{bj}} & \frac{\partial^2 E}{\partial \kappa_{ai} \partial \eta_r} \\ \frac{\partial^2 E}{\partial \eta_r \partial \kappa_{ai}} & \frac{\partial^2 E}{\partial \eta_r \partial \eta_s} \end{pmatrix}. \quad (22)$$

The individual blocks are obtained from the following expression

$$E_{ai,bj}^{\kappa\kappa} = (1 + P_{ai,bj}) \langle \text{HF} | [[\langle H_{\text{SC}} \rangle_0, E_{ai}], E_{bj}^-] | \text{HF} \rangle, \quad (23)$$

$$E_{r,s}^{\eta\eta} = \frac{\lambda^2}{2\omega} \langle \text{HF}, 0 | [\tilde{E}_{ss}(b - b^\dagger), [\tilde{E}_{rr}(b - b^\dagger), H_{\text{SC}}]] | \text{HF}, 0 \rangle, \quad (24)$$

$$E_{ai,r}^{\kappa\eta} = E_{r,ai}^{\eta\kappa} = \lambda \sqrt{\frac{2}{\omega}} \langle \text{HF}, 0 | [[\tilde{E}_{rr}(b - b^\dagger), H_{\text{SC}}], E_{ai}] | \text{HF}, 0 \rangle. \quad (25)$$

For each block, the derivatives are calculated at $\boldsymbol{\kappa} = \mathbf{0}$ because the Hessian is computed in the updated MO-basis. Instead, for the η -parameters, the derivatives are evaluated at the present values. For the explicit derivation of the Hessian blocks, we refer to the Supporting information. Moreover, by employing a trust region (Levenberg–Marquard) approach, it is possible to enhance the robustness of the optimization by constraining each new step to stay within a trusted neighbourhood of the previous iteration.^{49,51,52} The optimization is carried out by solving in each iteration

$$(\mathbf{E}^{(2)} - \mu \mathbf{I}) \Delta \mathbf{z} = -\mathbf{E}^{(1)} \quad (26)$$

featuring the level-shifted Hessian $(\mathbf{E}^{(2)} - \mu \mathbf{I})$, the new step $\Delta \mathbf{z}$ and the gradient vector $\mathbf{E}^{(1)}$. For the derivation and the computational details of the trust region Newton-Raphson algorithm, we refer to the Supporting information. To compute the new step, one could invert the level-shifted Hessian in eq. (26), but this approach is computationally demanding due to the large number of the non-redundant κ -parameters. For this reason, we solve the

linear system iteratively only calculating the action of the Hessian on a trial vector:

$$\boldsymbol{\sigma} = \begin{pmatrix} \mathbf{E}^{\kappa\kappa} & \mathbf{E}^{\kappa\eta} \\ \mathbf{E}^{\eta\kappa} & \mathbf{E}^{\eta\eta} \end{pmatrix} \begin{pmatrix} \Delta\boldsymbol{\kappa} \\ \Delta\boldsymbol{\eta} \end{pmatrix} = \begin{pmatrix} \mathbf{E}^{\kappa\kappa} \Delta\boldsymbol{\kappa} + \mathbf{E}^{\kappa\eta} \Delta\boldsymbol{\eta} \\ \mathbf{E}^{\eta\kappa} \Delta\boldsymbol{\kappa} + \mathbf{E}^{\eta\eta} \Delta\boldsymbol{\eta} \end{pmatrix}. \quad (27)$$

This linear transformation approach is particularly efficient because each term in eq. (27) can be expressed in terms of gradient elements. Moreover, our numerical investigations reveal that neglecting the mixed blocks of the Hessian gives a robust and faster converging algorithm. This implies that the coupling between the two sets of parameters is not particularly tight and relevant for the optimization. In this case, the linear transformation simplifies to

$$\boldsymbol{\sigma} = \begin{pmatrix} \mathbf{E}^{\kappa\kappa} \Delta\boldsymbol{\kappa} \\ \mathbf{E}^{\eta\eta} \Delta\boldsymbol{\eta} \end{pmatrix}. \quad (28)$$

For the purely κ - κ linear transformations, we have the Hartree-Fock equation in terms of the κ -gradients

$$(\mathbf{E}^{\kappa\kappa} \Delta\boldsymbol{\kappa})_{ai} = f_{ai}^{\kappa}(h_{pq}^{b,\Delta\kappa}, g_{pqrs}^{b,\Delta\kappa}) \quad (29)$$

where the redefined one and two electrons integrals

$$\tilde{h}_{pq}^b = \tilde{h}_{pq}^a + \frac{\lambda^2}{2}((\tilde{\mathbf{d}} \cdot \boldsymbol{\epsilon})_{pp} - \eta_p)^2 \delta_{pq}, \quad (30)$$

$$\tilde{g}_{pqrs}^b = \tilde{g}_{pqrs}^a + \lambda^2((\tilde{\mathbf{d}} \cdot \boldsymbol{\epsilon})_{pp} - \eta_p)((\tilde{\mathbf{d}} \cdot \boldsymbol{\epsilon})_{rr} - \eta_r) \delta_{pq} \delta_{rs}, \quad (31)$$

are rotated back to the canonical basis and then $\Delta\kappa$ -transformed as follows:

$$h_{pq}^{b,\Delta\kappa} = \sum_m (\Delta\kappa_{mp} h_{mq}^b + \Delta\kappa_{mq} h_{pm}^b), \quad (32)$$

$$g_{pqrs}^{b,\Delta\kappa} = \sum_m (\Delta\kappa_{mp} g_{mqrs}^b + \Delta\kappa_{mq} g_{pmrs}^b + \Delta\kappa_{mr} g_{pqms}^b + \Delta\kappa_{ms} g_{pqrm}^b). \quad (33)$$

On the other hand, for the purely η - η linear transformations in terms of the η -gradients we have

$$(\mathbf{E}^{\eta\eta}\Delta\boldsymbol{\eta})_r = \tilde{f}_r^{\Delta\eta}(\tilde{h}_{pq}^{a,\eta}, \tilde{g}_{pqrs}^{a,\eta}) + \lambda^2 \sum_q (\tilde{\mathbf{d}} \cdot \boldsymbol{\epsilon})_{qq} \tilde{d}_{qqrr} + \lambda^2 (\tilde{\mathbf{d}} \cdot \boldsymbol{\epsilon})_{rr} \tilde{D}_{rr}, \quad (34)$$

where the η -transformed one and two electrons integrals are

$$\tilde{h}_{pq}^{a,\eta} = \tilde{h}_{pq}^a \left(1 - \frac{\lambda^2}{2\omega} (\eta_p - \eta_q)^2 \right), \quad (35)$$

$$\tilde{g}_{pqrs}^{a,\eta} = \tilde{g}_{pqrs}^a \left(1 - \frac{\lambda^2}{2\omega} (\eta_p - \eta_q + \eta_r - \eta_s)^2 \right). \quad (36)$$

For the explicit derivation of the linear transformations comprising also the mixed parameters ones we refer the reader to the Supporting information.

Direct inversion of the η - η Hessian block

The trust region Newton-Raphson approach requires an iterative algorithm in order to solve the linear equations that determine the step length. However, as shown in Section 3, the gradient based algorithm only struggles with the optimization of the η -parameters. This suggests an alternative algorithm where we only use DIIS acceleration for the density matrix

and Newton-Raphson for $\{\eta_p\}$ obtained from the direct inversion of the η - η Hessian block:

$$\begin{aligned}
\left(\frac{\partial^2 E}{\partial \eta_r \partial \eta_s}\right) = & \delta_{rs} \left(\frac{\lambda^2}{\omega} \sum_q \tilde{h}_{rq}^a \tilde{D}_{rq} \left(\frac{\lambda^2}{2\omega} (\eta_r - \eta_q)^2 - 1 \right) + \lambda^2 \tilde{D}_{rr} \right. \\
& \left. + \frac{\lambda^2}{\omega} \sum_{pqt} \tilde{g}_{rpqt}^a \tilde{d}_{rpqt} \left(\frac{\lambda^2}{2\omega} (\eta_r + \eta_q - \eta_p - \eta_t)^2 - 1 \right) \right) \\
& - \frac{\lambda^2}{\omega} \sum_{qt} \tilde{g}_{rsqt}^a \tilde{d}_{rsqt} \left(\frac{\lambda^2}{2\omega} (\eta_r + \eta_q - \eta_s - \eta_t)^2 - 1 \right) \\
& + \frac{\lambda^2}{\omega} \sum_{qt} \tilde{g}_{rqst}^a \tilde{d}_{rqst} \left(\frac{\lambda^2}{2\omega} (\eta_r + \eta_s - \eta_q - \eta_t)^2 - 1 \right) \\
& - \frac{\lambda^2}{\omega} \sum_{qt} \tilde{g}_{rqts}^a \tilde{d}_{rqts} \left(\frac{\lambda^2}{2\omega} (\eta_r + \eta_t - \eta_q - \eta_s)^2 - 1 \right) \\
& + \lambda^2 \tilde{d}_{rrss} - \frac{\lambda^2}{\omega} \tilde{h}_{rs}^a \tilde{D}_{rs} \left(\frac{\lambda^2}{2\omega} (\eta_r - \eta_s)^2 - 1 \right).
\end{aligned} \tag{37}$$

The computational cost of building the η - η Hessian matrix is N^4 and the matrix inversion is N^3 , in this way recalculation of the integrals is avoided.

3. Results and discussion

In order to demonstrate the computational efficiency of the developed algorithms, we compare the performance for the set of 20 molecules shown in Figure 1. We also present a few calculations for larger molecular systems using the batching algorithm of the Cholesky decomposed two-electron integrals. All the calculations have been performed with a development version of the e^T program³⁶ using a dual-socket Intel(R) Xeon(R) Platinum 8380 system with 2 TB of memory. In the benchmark study we employed 20 cores, while for the largest systems 80 cores were used.

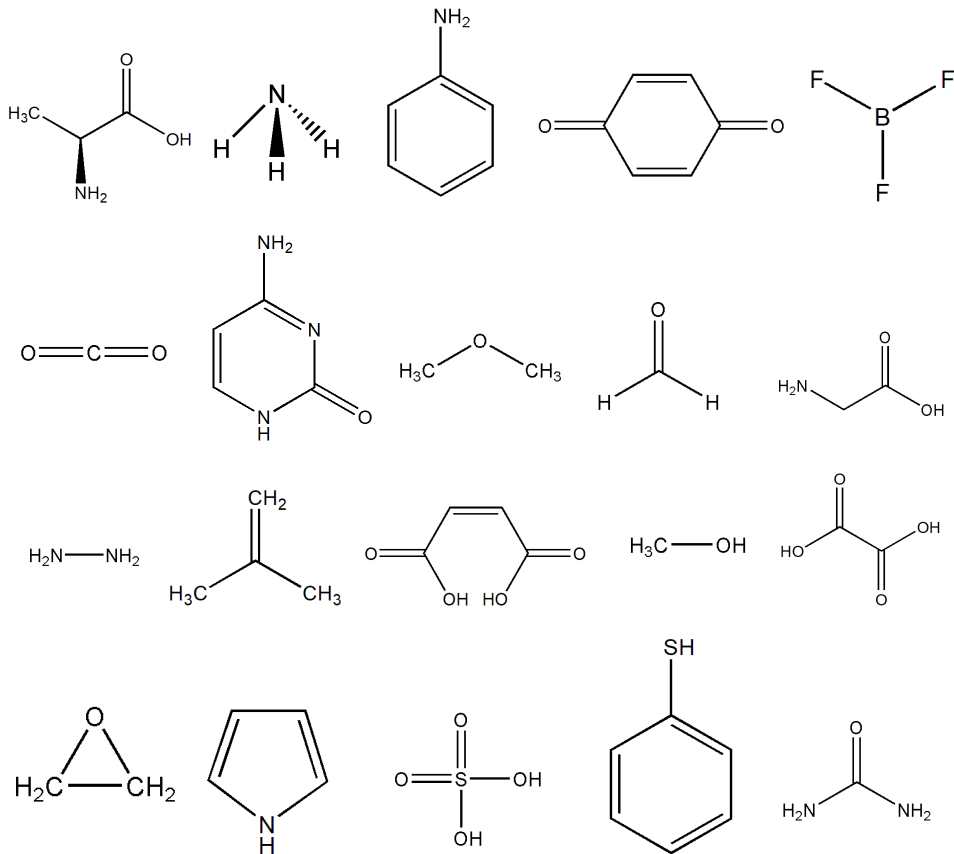


Figure 1: Benchmark molecules.

Benchmark of the methods

In Figure 2, we report the comparison of the convergence patterns for the DIIS accelerated gradient-based implementation (gb-DIIS) and the trust region Newton-Raphson algorithm using only the κ - κ and η - η blocks of the Hessian (tr-NR $_{\kappa\kappa}^{\eta\eta}$). For conciseness, we illustrate the convergence only for formaldehyde, ammonia, methanol, and alanine. All molecular geometries and the results for the remaining 16 molecules are reported in the Supporting information. We used an aug-cc-pVDZ basis set,^{53,54} light-matter coupling $\lambda = 0.005$ a.u., vacuum cavity frequency $\omega = 2.71$ eV, and a field polarization along the z -axis. The quantities plotted for each iteration are the absolute energy difference from the previous iteration

$$\Delta E_n = |E_n - E_{n-1}|, \quad (38)$$

the absolute maximum value of the total gradient vector $|\max(\mathbf{E}^{(1)})|$, and the L^2 -norms of the κ and η -gradients (defined in eqs. (15) and (19)) scaled by the number of non-redundant parameters within each class: $\|\mathbf{g}_\kappa\|_2/N_\kappa$ and $\|\mathbf{g}_\eta\|_2/N_\eta$. For all calculations, the convergence threshold is set to 10^{-10} a.u.. The results obtained with the gb-DIIS implementation are shown to the left in Figure 2 and clearly indicate that the convergence pattern of the η -parameters is not optimal. This is also corroborated by the rapid convergence observed when optimizing the orbitals while keeping the η -parameters frozen to the eigenvalues of the dipole operator.

For the gb-DIIS algorithm, only formaldehyde converges within 2000 iterations as can be seen in Figure 2a. For ammonia and methanol, in Figures 2b and 2c, the scaled L^2 -norms of the η -gradient reach a plateau of 10^{-9} a.u. and 10^{-6} a.u., respectively. The κ parameters keep oscillating around their stationary value, with the energy slowly decreasing by 10^{-11} - 10^{-14} Hartree in each step. On the other hand, for alanine in Figure 2d, we observe that not even the κ -parameters are converged within 2000 iterations, while the η -parameters reach a plateau much higher than the convergence threshold. In Figure 2, to the right, we show the results obtained with the tr-NR $_{\kappa\kappa}^{\eta\eta}$ algorithm. In all four cases, convergence is reached in less than 10 iterations, where each iteration requires on average less than 10 micro-iterations to solve the linear equations in eq. (28).

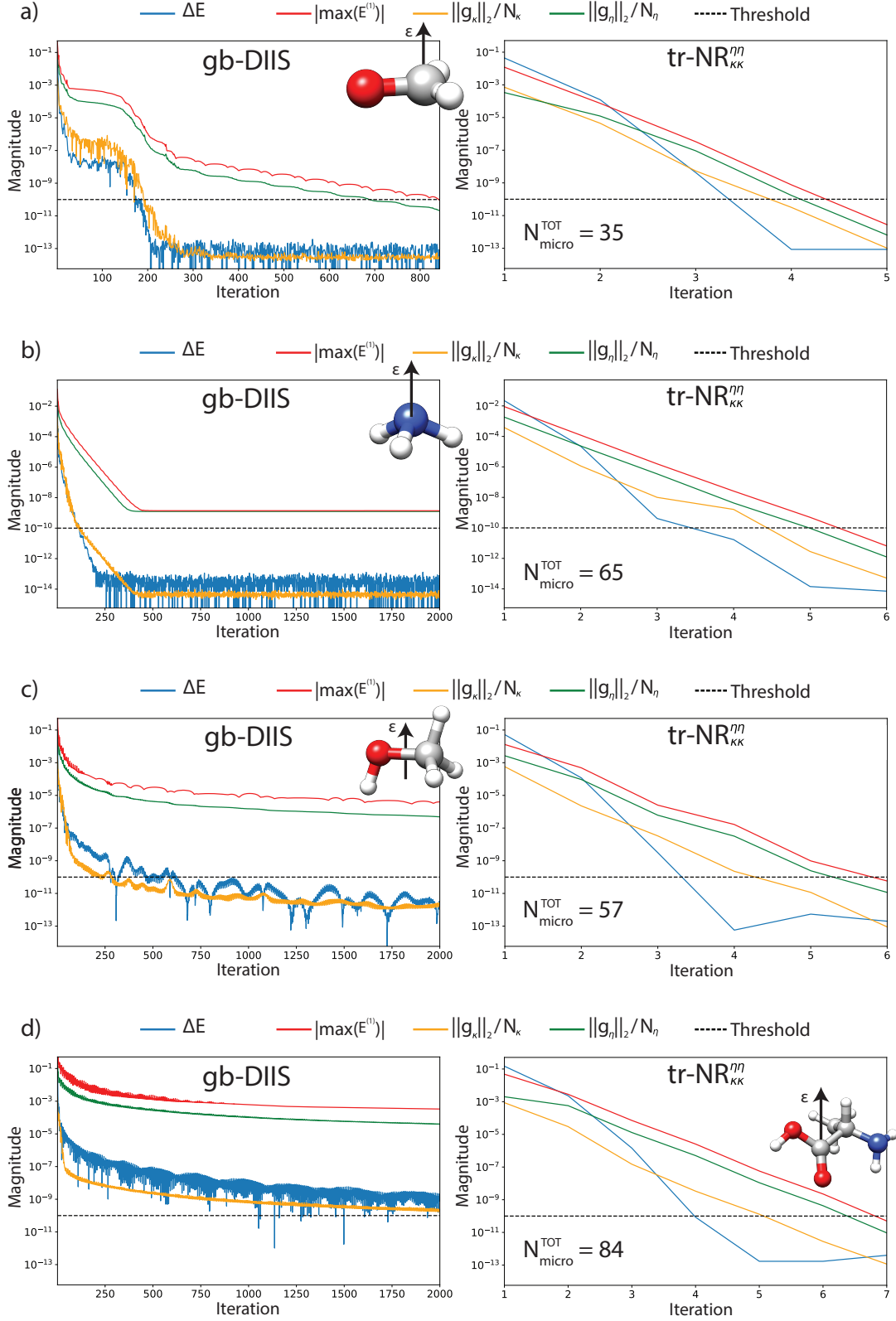


Figure 2: Convergence comparison between the gb-DIIS and the tr-NR $_{KK}^{\eta\eta}$ algorithms for a) formaldehyde, b) ammonia, c) methanol and d) alanine. For the tr-NR $_{KK}^{\eta\eta}$ algorithm we also report the total number of micro-iterations. See text for the definition of the other quantities.

We notice a fast and robust convergence when neglecting the mixed parameters blocks of the Hessian matrix. To validate this, we analyzed the Hessian matrix, in the first iteration, for all the molecules in Figure 1. In Figure 3, we show the heat map representations of the non-redundant Hessians for sulfuric acid, oxalic acid, glycine, and isobutyene. See the Supporting information for the heat map representations for the remaining 16 benchmark molecules.

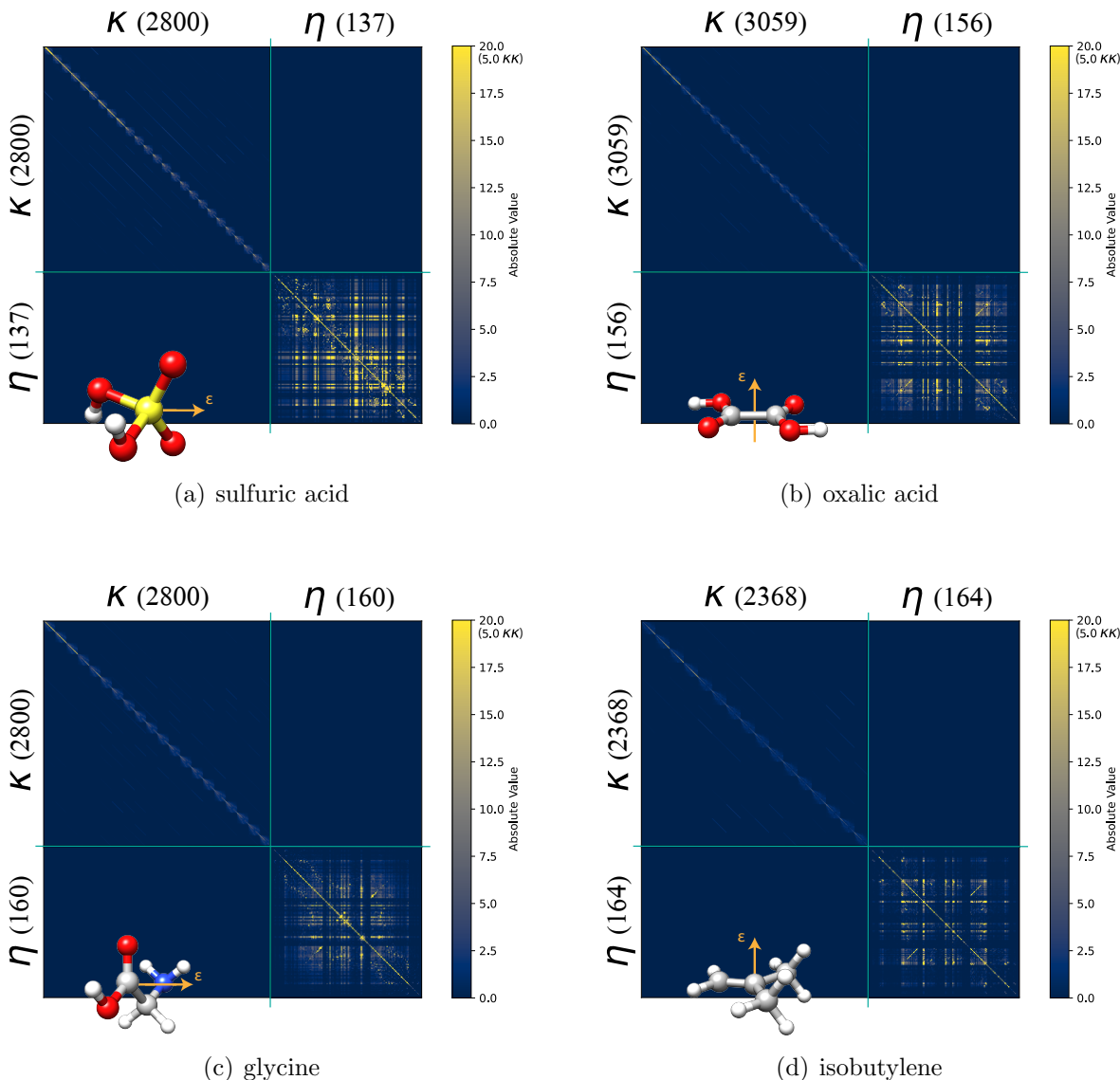


Figure 3: Hessian matrices at the first iteration for a) sulfuric acid, b) oxalic acid, c) glycine, and d) isobutylene. The η - η and mixed parameters blocks are resized to provide better visualization of these critical terms. A cutoff of 20.0 in the color scale is used to better illustrate the importance of the off-diagonal elements in the η - η blocks. The cutoff of the κ - κ blocks is placed at 5 to appreciate the diagonal dominance.

As expected from Hartree-Fock theory, the κ - κ blocks are diagonally dominant with the contribution from Fock matrix elements being the dominating part (see Supporting information for derivation):

$$\left(\frac{\partial^2 E}{\partial \kappa_{ai} \partial \kappa_{bj}}\right) = 4 \left[F_{ab} \delta_{ij} - F_{ij} \delta_{ab} + 2(g_{aibj}^b + g_{aijb}^b) - g_{abji}^b - g_{ajbi}^b \right]. \quad (39)$$

In Figure 3 we observe that the η - η blocks are highly non-diagonal indicating the parameters are strongly coupled. Although the diagonal elements are larger than the off-diagonal ones (Supporting information), the structure of the η - η block still leads to convergence difficulties of the gradient-based optimization. This also explains why considering these couplings in the tr-NR $_{\kappa\kappa}^{\eta\eta}$ algorithm benefits the procedure. The iterations saved by including the mixed blocks in the Hessian do not make up for the computational requirement (see the Supporting information for a detailed wall time comparison).

The observations made from the Hessian analysis suggest the development of a third algorithm. To this end, the direct inversion of the η - η block is performed concurrently with the orbital optimization process of the original implementation (gb-DBI $_{\eta\eta}$). The plots with this algorithm are similar to the tr-NR $_{\kappa\kappa}^{\eta\eta}$ ones and are reported in the Supporting information. In Table 1, we show the wall time for the three algorithms. We stress that the timings reported for the gb-DIIS optimization refer to achieving 2000 iterations while still being orders of magnitude far from convergence. Only formaldehyde converged in 843 iterations. The gb-DBI $_{\eta\eta}$ algorithm turns out to be faster in terms of wall time and number of iterations. These savings are obtained because the micro-iterations are no longer needed in favor of the direct inversion of the small η - η block.

Table 1: Wall times and iterations comparison between the algorithms.

Molecule	gb-DIIS	tr-NR $_{\kappa\kappa}^m$ (micro-Iter.)	gb-DBI $_{m\eta}$ (Iter.)
alanine	7.71 h	22.0 m (84)	14.7 m (21)
ammonia	87.3 s	5.91 s (65)	1.81 s (14)
aniline	11.6 h	23.7 m (57)	21.9 m (20)
benzoquinone	10.2 h	25.1 m (69)	18.4 m (19)
boron trifluoride	19.4 m	69.1 s (76)	24.7 s (14)
carbon dioxide	6.38 m	20.2 s (73)	7.77 s (13)
cytosine	12.5 h	47.8 m (106)	27.4 m (23)
dimethyl ether	1.11 h	2.09 m (49)	87.3 s (15)
formaldehyde	2.40 m	10.2 s (35)	7.88 s (14)
glycine	2.87 h	6.94 m (71)	5.29 m (20)
hydrazine	15.4 h	26.8 s (44)	19.1 s (16)
isobutylene	3.41 h	6.37 s (51)	5.31 m (17)
maleic acid	10.2 h	36.2 m (104)	22.2 m (23)
methanol	12.1 m	31.2 s (57)	17.4 s (16)
oxalic acid	2.58 h	5.37 m (56)	4.58 m (19)
oxirane	35.1 m	83.3 s (69)	46.6 s (16)
pyrrole	2.83 h	5.23 m (47)	4.82 m (18)
sulfuric acid	1.68 h	8.76 m (145)	3.02 m (20)
thiophenol	10.0 h	26.0 m (72)	22.2 m (23)
urea	1.24 h	2.68 m (54)	2.16 m (18)

Polaritons for large molecular systems

To investigate the polaritonic properties of larger molecular systems, we implemented a batching algorithm for the two-electron integrals in the dipole basis. While these integrals can be comfortably stored for smaller systems without significant memory requirements, larger systems need a more efficient handling. In our approach, the Cholesky vectors in the dipole basis are stored in memory, and the two-electron integrals are calculated on-the-fly in blocks that maximize the use of the total available memory:^{55–59}

$$\tilde{g}_{pqrs} \approx \sum_J \tilde{L}_{pq}^J \tilde{L}_{rs}^J . \quad (40)$$

In Figure 4, we show the reshaping of the HOMO and LUMO orbitals for fullerene using a cc-pVDZ basis set.^{53,54} In the Supporting information we also show HOMO-1 and LUMO+1

orbitals as well as the molecular geometry. Interestingly we notice how the vacuum field polarization breaks the I_h point group symmetry and how this is reflected in the orbital shapes at various coupling strengths. For the selected cavity frequency these effects are more pronounced for the HOMO, while no significant changes are observed in the LUMO passing from $\lambda = 0.005$ a.u. to $\lambda = 0.01$ a.u.

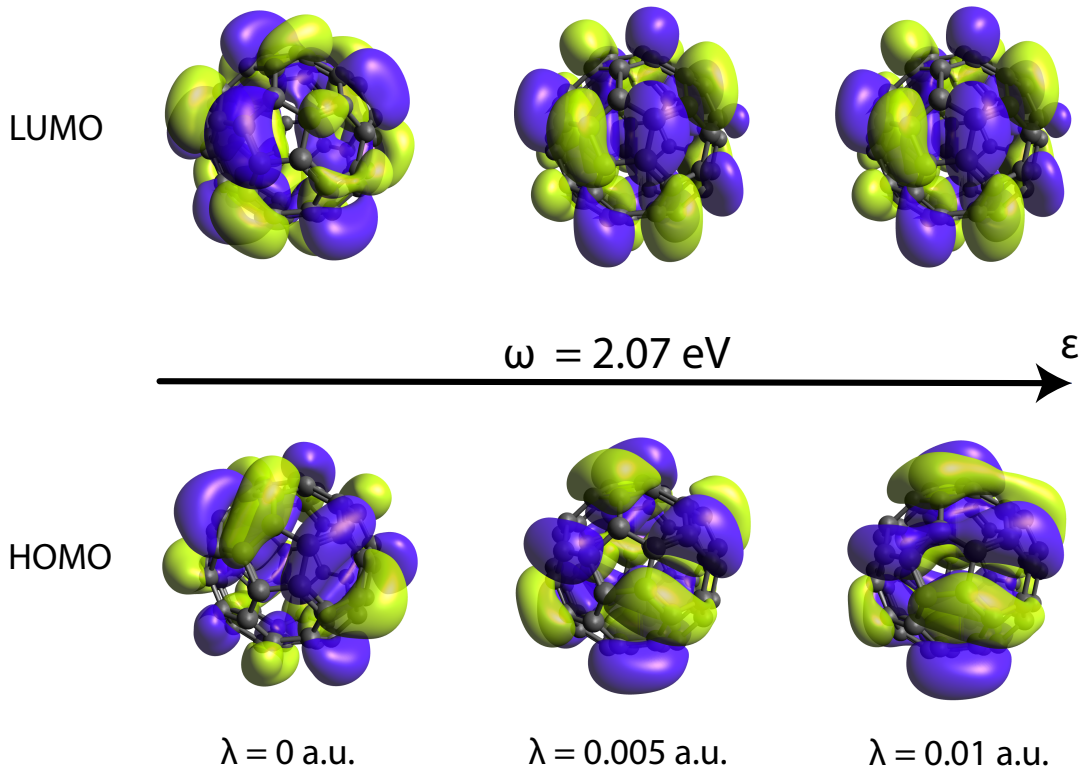


Figure 4: Fullerene (C_{60}) HOMO and LUMO orbital reshaping at various couplings and cavity frequency set to $\omega = 2.07$ eV. The arrow refers to the polarization vector. The surfaces are plotted using a 0.012 a.u. isosurface value.

In Figure 5 we analyse the four frontier orbitals of the heme group with the Fe^{2+} ion coordinated to a proximal histidin amino acid and an oxygen molecule. We show $\lambda = 0$ a.u. and $\lambda = 0.01$ a.u. differences at cavity frequency $\omega = 0.5$ eV. The molecular geometry is given in the Supporting information. The calculations were performed using the $tr-NR_{\kappa\kappa}^{\eta\eta}$ algorithm for the first few iterations then followed by the faster $gb-DBI_{\eta\eta}$, due to the non-positive definite Hessian in the early stages of the optimization. We used a 6-31G basis set⁶⁰

without batching of the two-electron integrals. The observed differences in the orbitals are small due to the absence of cavity induced symmetry breaking.

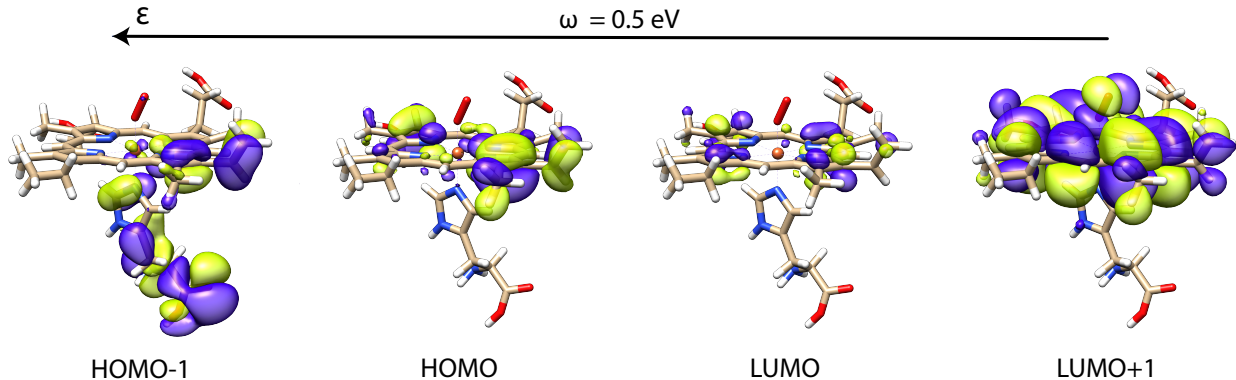


Figure 5: Surface differences between the $\lambda = 0.01 \text{ a.u.}$ and $\lambda = 0 \text{ a.u.}$ four frontier orbitals of a heme group coordinated to a proximal histidin amino acid and an oxygen molecule at $\omega = 0.5 \text{ eV}$. The arrow refers to the polarization vector. The surfaces are plotted using a 0.0002 a.u. isosurface value.

Our results show that the improvements in the convergence will allow us to study large molecular systems and address the electron-photon correlation using a properly dressed set of orbitals that can be used in post-mean-field approaches.

4. Conclusions

In this work, we have reported a new and improved implementation of the strong coupling quantum electrodynamics Hartree-Fock model. Our new algorithms rely on the use of the second derivatives of the energy with respect to the wave function parameters. This provides faster convergence of the orbital-specific coherent state η -parameters. While a full implementation of the trust region Newton-Raphson scheme has been reported, our investigations reveal that only using the η - η Hessian block is enough to provide robust and fast convergence in a memory-efficient manner. Our work provides new insight into the complex interplay between electrons and photons showing that, at the mean-field level, orbital rotations and electron-photon parameters are almost completely decoupled. In addition, our algorithms pave the way for developing computationally efficient post-mean-field methods. Specifically,

coupled cluster and active space extensions would improve the description of electron-photon correlation while capturing the electron-electron correlation as well. Additionally, our improvements open new avenues for the development of multi-level methodologies to tackle the inclusion of solvent effects in QED environments. To this end, efficient screening of the photon-dressed two-electron integrals is necessary in order to reduce the computational scaling for large molecular systems. Future works will focus on response theory³⁸ as well as the use of molecular orbitals to understand the cavity-induced modifications of molecular properties. Moreover, the generalization to a multi-mode Hamiltonian able to describe higher-order optical phenomena and the extension of the method to chiral cavities are currently in development.

Acknowledgement

We thank Sarai Dery Folkestad for insightful discussions. We acknowledge funding from the Research Council of Norway through FRINATEK Project No. 275506. This work has received funding from the European Research Council (ERC) under the European Union’s Horizon 2020 Research and Innovation Programme (Grant Agreement No. 101020016).

Supporting Information Available

The geometries used for the reported calculations as well as the results obtained for all the other molecules in Figure 1 can be found in the Supporting information. Detailed derivation of the Hessian equations and linear transformations are also presented.

Code availability

The e^T program³⁶ used to perform the calculations shown in this work is available from the corresponding author upon reasonable request.

References

- (1) Hutchison, J. A.; Schwartz, T.; Genet, C.; Devaux, E.; Ebbesen, T. W. Modifying Chemical Landscapes by Coupling to Vacuum Fields. *Angew. Chem. Int. Ed.* **2012**, *51*, 1592–1596.
- (2) Wang, X.; Ronca, E.; Sentef, M. A. Cavity quantum electrodynamical Chern insulator: Towards light-induced quantized anomalous Hall effect in graphene. *Phys. Rev. B* **2019**, *99*, 235156.
- (3) Martínez-Martínez, L. A.; Du, M.; Ribeiro, R. F.; Kéna-Cohen, S.; Yuen-Zhou, J. Polariton-Assisted Singlet Fission in Acene Aggregates. *J. Phys. Chem. Lett.* **2018**, *9*, 1951–1957.
- (4) Ramezani, M.; Halpin, A.; Fernández-Domínguez, A. I.; Feist, J.; Rodriguez, S. R.-K.; Garcia-Vidal, F. J.; Rivas, J. G. Plasmon-exciton-polariton lasing. *Optica* **2017**, *4*, 31–37.
- (5) Coles, D. M.; Somaschi, N.; Michetti, P.; Clark, C.; Lagoudakis, P. G.; Savvidis, P. G.; Lidzey, D. G. Polariton-mediated energy transfer between organic dyes in a strongly coupled optical microcavity. *Nat. Mater.* **2014**, *13*, 712–719.
- (6) Butté, R.; Feltin, E.; Dorsaz, J.; Christmann, G.; Carlin, J.-F.; Grandjean, N.; Ilegems, M. Recent Progress in the Growth of Highly Reflective Nitride-Based Distributed Bragg Reflectors and Their Use in Microcavities. *Jpn. J. Appl. Phys.* **2005**, *44*, 7207.
- (7) Kaliteevski, M.; Brand, S.; Abram, R.; Kavokin, A.; Dang, L. S. Whispering gallery polaritons in cylindrical cavities. *Phys. Rev. B* **2007**, *75*, 233309.
- (8) Xiao, X.; Li, X.; Caldwell, J. D.; Maier, S. A.; Giannini, V. Theoretical analysis of graphene plasmon cavities. *Appl. Mater. Today* **2018**, *12*, 283–293.

- (9) Lee, B.; Lee, I.-M.; Kim, S.; Oh, D.-H.; Hesselink, L. Review on subwavelength confinement of light with plasmonics. *J. Mod. Opt.* **2010**, *57*, 1479–1497.
- (10) Hübener, H.; De Giovannini, U.; Schäfer, C.; Andberger, J.; Ruggenthaler, M.; Faist, J.; Rubio, A. Engineering quantum materials with chiral optical cavities. *Nat. Mater.* **2021**, *20*, 438–442.
- (11) Walther, H.; Varcoe, B. T.; Englert, B.-G.; Becker, T. Cavity quantum electrodynamics. *Rep. Prog. Phys.* **2006**, *69*, 1325.
- (12) Raimond, J.-M.; Brune, M.; Haroche, S. Manipulating quantum entanglement with atoms and photons in a cavity. *Rev. Mod. Phys.* **2001**, *73*, 565–582.
- (13) Schwartz, T.; Hutchison, J. A.; Genet, C.; Ebbesen, T. W. Reversible Switching of Ultrastrong Light-Molecule Coupling. *Phys. Rev. Lett.* **2011**, *106*, 196405.
- (14) Herrera, F.; Spano, F. C. Cavity-Controlled Chemistry in Molecular Ensembles. *Phys. Rev. Lett.* **2016**, *116*, 238301.
- (15) Ebbesen, T. W. Hybrid light-matter states in a molecular and material science perspective. *Acc. Chem. Res.* **2016**, *49*, 2403–2412.
- (16) Herrera, F.; Owrutsky, J. Molecular polaritons for controlling chemistry with quantum optics. *J. Chem. Phys.* **2020**, *152*, 100902.
- (17) Ribeiro, R. F.; Martínez-Martínez, L. A.; Du, M.; Campos-Gonzalez-Angulo, J.; Yuen-Zhou, J. Polariton chemistry: controlling molecular dynamics with optical cavities. *Chem. Sci.* **2018**, *9*, 6325–6339.
- (18) Ahn, W.; Triana, J. F.; Recabal, F.; Herrera, F.; Simpkins, B. S. Modification of ground-state chemical reactivity via light–matter coherence in infrared cavities. *Science* **2023**, *380*, 1165–1168.

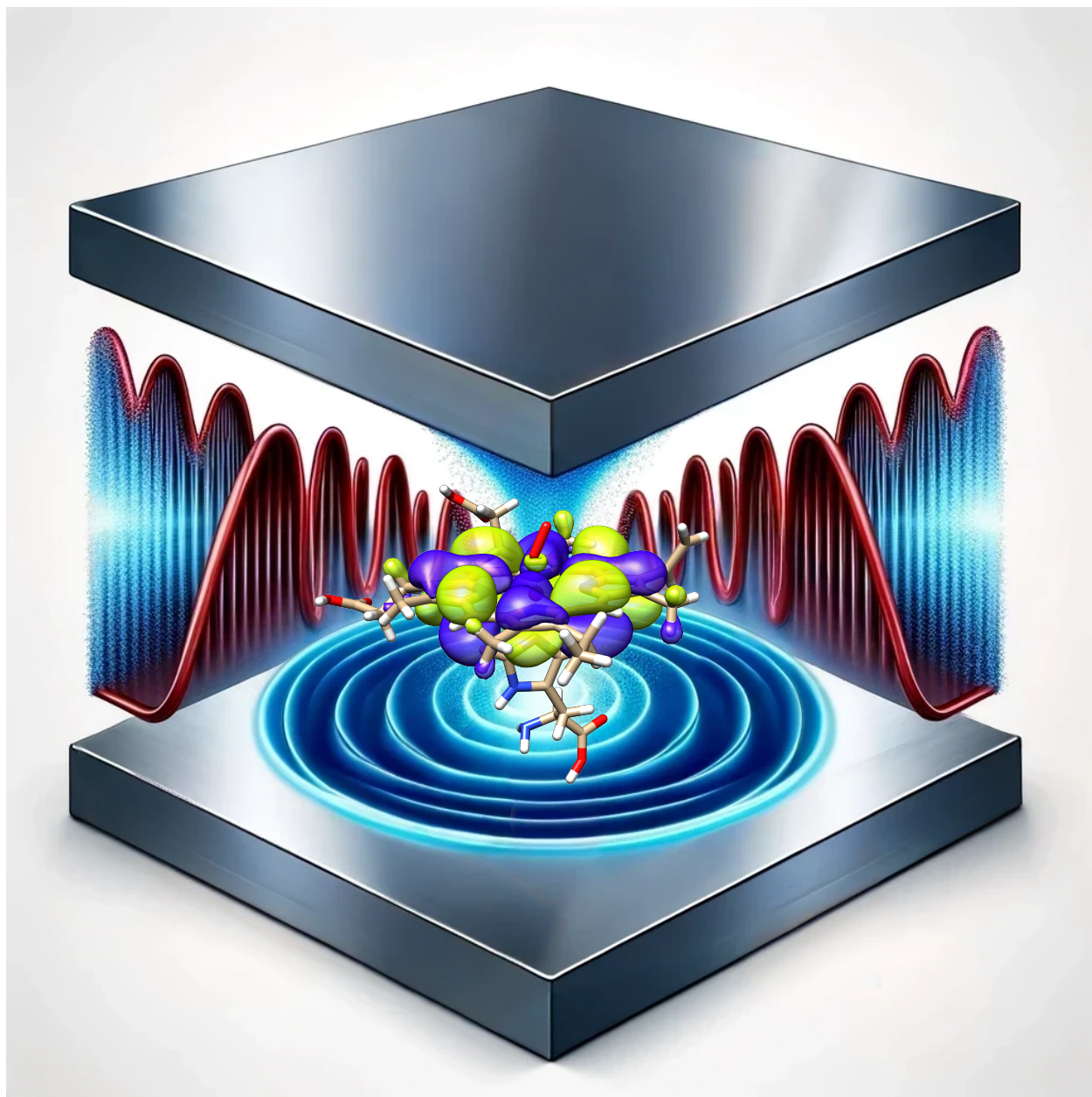
- (19) Biswas, S.; Mondal, M.; Chandrasekharan, G.; Singh, A.; Thomas, A. Electronic Strong Coupling Modifies the Ground-state Intermolecular Interactions in Chlorin Thin Films. *10.26434/chemrxiv-2024-14r7s* **2024**,
- (20) Kumar, S.; Biswas, S.; Rashid, U.; Mony, K. S.; Chandrasekharan, G.; Mattiotti, F.; Vergauwe, R. M.; Hagenmuller, D.; Kaliginedi, V.; Thomas, A. Extraordinary Electrical Conductance through Amorphous Nonconducting Polymers under Vibrational Strong Coupling. *J. Am. Chem. Soc.* **2023**,
- (21) Li, M.; Nizar, S.; Saha, S.; Thomas, A.; Azzini, S.; Ebbesen, T. W.; Genet, C. Strong coupling of chiral Frenkel exciton for intense, bisignate circularly polarized luminescence. *Angew. Chem. Int. Ed.* **2023**, *62*, e202212724.
- (22) Balasubrahmaniyam, M.; Simkhovich, A.; Golombek, A.; Sandik, G.; Ankonina, G.; Schwartz, T. From enhanced diffusion to ultrafast ballistic motion of hybrid light–matter excitations. *Nat. Mater.* **2023**, *22*, 338–344.
- (23) Fregoni, J.; Garcia-Vidal, F. J.; Feist, J. Theoretical challenges in polaritonic chemistry. *ACS Photonics* **2022**, *9*, 1096–1107.
- (24) Ashida, Y.; İmamoğlu, A.; Demler, E. Cavity quantum electrodynamics at arbitrary light-matter coupling strengths. *Phys. Rev. Lett.* **2021**, *126*, 153603.
- (25) Haugland, T. S.; Ronca, E.; Kjønstad, E. F.; Rubio, A.; Koch, H. Coupled Cluster Theory for Molecular Polaritons: Changing Ground and Excited States. *Phys. Rev. X* **2020**, *10*, 041043.
- (26) Ruggenthaler, M.; Flick, J.; Pellegrini, C.; Appel, H.; Tokatly, I. V.; Rubio, A. Quantum-electrodynamical density-functional theory: Bridging quantum optics and electronic-structure theory. *Phys. Rev. A* **2014**, *90*, 012508.

- (27) Ruggenthaler, M.; Tancogne-Dejean, N.; Flick, J.; Appel, H.; Rubio, A. From a quantum-electrodynamical light–matter description to novel spectroscopies. *Nat. Rev. Chem.* **2018**, *2*.
- (28) Liebenthal, M. D.; Vu, N.; DePrince, A. E. Equation-of-motion cavity quantum electrodynamics coupled-cluster theory for electron attachment. *J. Chem. Phys.* **2022**, *156*.
- (29) Mordovina, U.; Bungey, C.; Appel, H.; Knowles, P. J.; Rubio, A.; Manby, F. R. Polaritonic coupled-cluster theory. *Phys. Rev. Res.* **2020**, *2*, 023262.
- (30) Pavosevic, F.; Flick, J. Polaritonic unitary coupled cluster for quantum computations. *J. Phys. Chem. Lett.* **2021**, *12*, 9100–9107.
- (31) Vu, N.; Mejia-Rodriguez, D.; Bauman, N. P.; Panyala, A.; Mutlu, E.; Govind, N.; Foley IV, J. J. Cavity Quantum Electrodynamics Complete Active Space Configuration Interaction Theory. *J. Chem. Theory Comput.* **2024**,
- (32) Bauer, M.; Dreuw, A. Perturbation theoretical approaches to strong light–matter coupling in ground and excited electronic states for the description of molecular polaritons. *J. Chem. Phys.* **2023**, *158*.
- (33) Munkhbat, B.; Wersäll, M.; Baranov, D. G.; Antosiewicz, T. J.; Shegai, T. Suppression of photo-oxidation of organic chromophores by strong coupling to plasmonic nanoantennas. *Sci. Adv.* **2018**, *4*, eaas9552.
- (34) Thomas, A.; George, J.; Shalabney, A.; Dryzhakov, M.; Varma, S. J.; Moran, J.; Chervy, T.; Zhong, X.; Devaux, E.; Genet, C.; others Ground-State Chemical Reactivity under Vibrational Coupling to the Vacuum Electromagnetic Field. *Angew. Chem. Int. Ed.* **2016**, *55*, 11462–11466.
- (35) Riso, R. R.; Haugland, T.; Ronca, E.; Koch, H. Molecular orbital theory in cavity QED environments. *Nat. Commun.* **2022**, *13*.

- (36) Folkestad, S. D.; Kjønsstad, E. F.; Myhre, R. H.; Andersen, J. H.; Balbi, A.; Coriani, S.; Giovannini, T.; Goletto, L.; Haugland, T. S.; Hutcheson, A.; others eT 1.0: An open source electronic structure program with emphasis on coupled cluster and multilevel methods. *J. Chem. Phys.* **2020**, *152*.
- (37) Craig, D. P.; Thirunamachandran, T. *Molecular quantum electrodynamics: an introduction to radiation-molecule interactions*; Courier Corporation, 1998.
- (38) Castagnola, M.; Riso, R. R.; Barlini, A.; Ronca, E.; Koch, H. Polaritonic response theory for exact and approximate wave functions. *Wiley Interdiscip. Rev. Comput. Mol. Sci.* **2024**, *14*, e1684.
- (39) Ruggenthaler, M.; Sidler, D.; Rubio, A. Understanding polaritonic chemistry from ab initio quantum electrodynamics. *Chem. Rev.* **2023**, *123*, 11191–11229.
- (40) Rokaj, V.; Welakuh, D. M.; Ruggenthaler, M.; Rubio, A. Light–matter interaction in the long-wavelength limit: no ground-state without dipole self-energy. *J. Phys. B: At. Mol. Opt. Phys.* **2018**, *51*, 034005.
- (41) Haugland, T. S.; Schäfer, C.; Ronca, E.; Rubio, A.; Koch, H. Intermolecular interactions in optical cavities: An ab initio QED study. *J. Chem. Phys.* **2021**, *154*, 094113.
- (42) Riso, R. R.; Castagnola, M.; El Moutaoukal, Y.; Ronca, E.; Koch, H. *In preparation*
- (43) Thouless, D. J. Stability conditions and nuclear rotations in the Hartree-Fock theory. *Nucl. Phys.* **1960**, *21*, 225–232.
- (44) Helgaker, T.; Jørgensen, P.; Olsen, J. *Molecular electronic-structure theory*; John Wiley & Sons, 2013.
- (45) Roothaan, C. C. J. New Developments in Molecular Orbital Theory. *Rev. Mod. Phys.* **1951**, *23*, 69–89.

- (46) Cancès, E. *SCF algorithms for HF electronic calculations*; Springer Berlin Heidelberg, 2000; pp 17–43.
- (47) Pulay, P. Convergence acceleration of iterative sequences. The case of SCF iteration. *Chem. Phys. Lett.* **1980**, *73*, 393–398.
- (48) Hamilton, T. P.; Pulay, P. Direct inversion in the iterative subspace (DIIS) optimization of open-shell, excited-state, and small multiconfiguration SCF wave functions. *J. Chem. Phys.* **1986**, *84*, 5728–5734.
- (49) Fletcher, R. *Practical methods of optimization*; John Wiley & Sons, 2000.
- (50) Bacskey, G. B. A quadratically convergent Hartree–Fock (QC-SCF) method. Application to closed shell systems. *Chem. Phys.* **1981**, *61*, 385–404.
- (51) Høyvik, I.-M.; Jansik, B.; Jørgensen, P. Trust region minimization of orbital localization functions. *J. Chem. Theory Comput.* **2012**, *8*, 3137–3146.
- (52) Jensen, H.-J. A.; Jørgensen, P. A direct approach to second-order MCSCF calculations using a norm extended optimization scheme. *J. Chem. Phys.* **1984**, *80*, 1204–1214.
- (53) Dunning, T. H. Gaussian basis sets for use in correlated molecular calculations. I. The atoms boron through neon and hydrogen. *J. Chem. Phys.* **1989**, *90*, 1007–1023.
- (54) Pritchard, B. P.; Altarawy, D.; Didier, B.; Gibbs, T. D.; Windus, T. L. A New Basis Set Exchange: An Open, Up-to-date Resource for the Molecular Sciences Community. *J. Chem. Inf. Model.* **2019**, *59*, 4814–4820.
- (55) Folkestad, S. D.; Matveeva, R.; Høyvik, I.-M.; Koch, H. Implementation of occupied and virtual Edmiston–Ruedenberg orbitals using Cholesky decomposed integrals. *J. Chem. Theory Comput.* **2022**, *18*, 4733–4744.
- (56) Folkestad, S. D.; Kjønsstad, E. F.; Koch, H. An efficient algorithm for Cholesky decomposition of electron repulsion integrals. *J. Chem. Phys.* **2019**, *150*.

- (57) Koch, H.; De Merás, A. S.; Pedersen, T. B. Reduced scaling in electronic structure calculations using Cholesky decompositions. *J. Chem. Phys.* **2003**, *118*, 9481.
- (58) Aquilante, F.; Boman, L.; Boström, J.; Koch, H.; Lindh, R.; de Merás, A. S.; Pedersen, T. B. Cholesky decomposition techniques in electronic structure theory. *Linear-Scaling Techniques in Computational Chemistry and Physics: Methods and Applications* **2011**, 301–343.
- (59) Nottoli, T.; Gauss, J.; Lipparini, F. A black-box, general purpose quadratic self-consistent field code with and without Cholesky decomposition of the two-electron integrals. *Mol. Phys.* **2021**, *119*, e1974590.
- (60) Hehre, W. J.; Ditchfield, R.; Pople, J. A. Self-consistent molecular orbital methods. XII. Further extensions of Gaussian-type basis sets for use in molecular orbital studies of organic molecules. *J. Chem. Phys.* **1972**, *56*, 2257–2261.



For Table of Contents Only

Supporting information to: Towards polaritonic molecular orbitals for large molecular systems

Yassir El Moutaoukal, Rosario R. Riso, Matteo Castagnola, and Henrik Koch*

Department of Chemistry, Norwegian University of Science and Technology, 7491

Trondheim, Norway

E-mail: henrik.koch@ntnu.no

S1 Wave function parametrization

The light-matter interaction between molecular systems and electromagnetic fields can be modeled with the single-mode Pauli-Fierz Hamiltonian:

$$\begin{aligned} H = & \sum_{pq} h_{pq} E_{pq} + \frac{1}{2} \sum_{pqrs} g_{pqrs} e_{pqrs} + \omega b^\dagger b \\ & + \frac{\lambda^2}{2} (\mathbf{d} \cdot \boldsymbol{\epsilon})^2 - \lambda \sqrt{\frac{\omega}{2}} (\mathbf{d} \cdot \boldsymbol{\epsilon}) (b^\dagger + b). \end{aligned} \quad (1)$$

In eq. (1), the bosonic operators b^\dagger and b respectively create and annihilate a photonic mode of the cavity with frequency ω . The interaction is mediated through the bilinear term $\lambda \sqrt{\frac{\omega}{2}} (\mathbf{d} \cdot \boldsymbol{\epsilon}) (b^\dagger + b)$ where $\boldsymbol{\epsilon}$ is the polarization vector of the field, λ is the coupling strength for a cavity with confinement volume V

$$\lambda \propto \sqrt{\frac{1}{V}}, \quad (2)$$

while \mathbf{d} is the molecular dipole operator defined as

$$\mathbf{d} = \sum_{pq} \mathbf{d}_{pq} E_{pq} = \sum_{pq} \left(\mathbf{d}_{pq}^e + \frac{\mathbf{d}^{nuc}}{N_e} \delta_{pq} \right) E_{pq}, \quad (3)$$

with \mathbf{d}^e being the electronic dipole and \mathbf{d}^{nuc} the nuclear dipole of a system of N_e electrons.

The electronic operators E_{pq} and e_{pqrs} are

$$\begin{aligned} E_{pq} &= \sum_{\sigma} a_{p\sigma}^{\dagger} a_{q\sigma} \\ e_{pqrs} &= E_{pq} E_{rs} - \delta_{rq} E_{ps}, \end{aligned} \quad (4)$$

where $a_{p\sigma}^{\dagger}$ and $a_{p\sigma}$ are the creation and annihilation operators for an electron in orbital p and spin σ . Finally, h_{pq} and g_{pqrs} are the one and two electron integrals associated to the electronic Hamiltonian in the Born-Oppenheimer approximation.

In the infinite coupling strength limit, the photonic part dominates and we thus employ the approximate Hamiltonian

$$H_{\infty} = \omega b^{\dagger} b - \lambda \sqrt{\frac{\omega}{2}} (\mathbf{d} \cdot \boldsymbol{\epsilon}) (b^{\dagger} + b) + \frac{\lambda^2}{2} (\mathbf{d} \cdot \boldsymbol{\epsilon})^2. \quad (5)$$

The electronic part of the exact eigenfunctions are Slater determinants in the basis that diagonalizes the dipole operator \mathbf{d} , referred to as the dipole basis. In this basis, the infinite coupling Hamiltonian reads:

$$H_{\infty} = \omega b^{\dagger} b - \lambda \sqrt{\frac{\omega}{2}} \sum_p (\tilde{\mathbf{d}} \cdot \boldsymbol{\epsilon})_{pp} \tilde{E}_{pp} (b^{\dagger} + b) + \sum_{pq} \frac{\lambda^2}{2} (\tilde{\mathbf{d}} \cdot \boldsymbol{\epsilon})_{pp} (\tilde{\mathbf{d}} \cdot \boldsymbol{\epsilon})_{qq} \tilde{E}_{pp} \tilde{E}_{qq}. \quad (6)$$

This expression suggests to introduce a coherent state transformation to reabsorb the bilinear term and move quantum picture:

$$H_{\infty} = \omega b^{\dagger} b \quad (7)$$

The transformation able to do so by mixing the photonic and electronic degrees of freedom is

$$U_\infty = \exp\left(-\frac{\lambda}{\sqrt{2\omega}} \sum_p (\tilde{\mathbf{d}} \cdot \boldsymbol{\epsilon})_{pp} \tilde{E}_{pp} (b - b^\dagger)\right). \quad (8)$$

Now, we can relax the infinite coupling limit to a finite coupling strength recovering the electronic Hamiltonian

$$H = \tilde{H}_e + \omega \left(b^\dagger - \frac{\lambda}{\sqrt{2\omega}} \sum_p (\tilde{\mathbf{d}} \cdot \boldsymbol{\epsilon})_{pp} \tilde{E}_{pp} \right) \left(b - \frac{\lambda}{\sqrt{2\omega}} \sum_p (\tilde{\mathbf{d}} \cdot \boldsymbol{\epsilon})_{pp} \tilde{E}_{pp} \right) \quad (9)$$

and introducing in place of the dipole integrals the η -parameters: a novel set of orbital specific parameters

$$U_{\text{SC}} = \exp\left(-\frac{\lambda}{\sqrt{2\omega}} \sum_p \eta_p \tilde{E}_{pp} (b - b^\dagger)\right). \quad (10)$$

The SC-QED-HF parametrization of the wave function is then

$$|\psi_{\text{SC}}\rangle = \exp\left(-\frac{\lambda}{\sqrt{2\omega}} \sum_p \eta_p \tilde{E}_{pp} (b - b^\dagger)\right) e^\kappa |\text{HF}\rangle \otimes |0\rangle, \quad (11)$$

where

$$\kappa = \sum_{p>q} \kappa_{pq} (E_{pq} - E_{qp}) \quad (12)$$

is the anti-hermitian operator used for the SCF orbital rotations.

The SC-QED-HF wave function parametrization is constituted by two set of parameters, the η -parameters and the κ -parameters, and therefore both of them need to be optimized during the SCF procedure.

S2 SC-QED-HF Hessian matrix

The SC-parametrization in eq. (11) is composed by two different classes of parameters: the κ and the η parameters. For this reason the Hessian Matrix is composed by 4 different blocks:

$$\mathbf{E}^{(2)} = \begin{pmatrix} \mathbf{E}^{\kappa\kappa} & \mathbf{E}^{\kappa\eta} \\ \mathbf{E}^{\eta\kappa} & \mathbf{E}^{\eta\eta} \end{pmatrix} = \begin{pmatrix} \frac{\partial^2 E}{\partial \kappa_{ai} \partial \kappa_{bj}} & \frac{\partial^2 E}{\partial \kappa_{ai} \partial \eta_r} \\ \frac{\partial^2 E}{\partial \eta_r \partial \kappa_{ai}} & \frac{\partial^2 E}{\partial \eta_r \partial \eta_s} \end{pmatrix}_{\boldsymbol{\kappa}=\mathbf{0}}. \quad (13)$$

where in top left we recognise the purely κ - κ block, in bottom right the η - η one and lastly the mixed parameters blocks in top right and bottom left. For each block, the derivatives can be taken at $\boldsymbol{\kappa} = \mathbf{0}$ if the Hessian is computed in the updated MO-basis. Instead, for the η -parameters, the derivatives are implicitly evaluated at the SCF converged values coming from the previous iteration.

In the next sections, each block contributing to the Hessian matrix $\mathbf{E}^{(2)}$ is explicitly derived for generic indices by calculating the proper commutators averaged on the reference wave function $|\text{HF}, 0\rangle$.

S2.1 The κ - κ block

The Hessian elements for the κ - κ block are

$$\left(\frac{\partial^2 E}{\partial \kappa_{pq} \partial \kappa_{rs}} \right)_{\kappa=0} = (1 + P_{pq,rs}) \langle \text{HF}, 0 | [[U_{\text{SC}}^\dagger H U_{\text{SC}}, E_{pq}], E_{rs}^-] | \text{HF}, 0 \rangle \quad (14)$$

where $P_{mn,lo}$ permutes the m and n indices with the l and o ones.

By applying the SC-transformation (10) to the Hamiltonian (9), we obtain the SC-transformed dipole Hamiltonian, which reads

$$\begin{aligned} H_{\text{SC}} &= U_{\text{SC}}^\dagger H U_{\text{SC}} \\ &= H_e^{\text{SC}} + \omega \left(b^\dagger - \frac{\lambda}{\sqrt{2\omega}} \sum_p ((\tilde{\mathbf{d}} \cdot \boldsymbol{\epsilon})_{pp} - \eta_p) \tilde{E}_{pp} \right) \left(b - \frac{\lambda}{\sqrt{2\omega}} \sum_p ((\tilde{\mathbf{d}} \cdot \boldsymbol{\epsilon})_{pp} - \eta_p) \tilde{E}_{pp} \right) \end{aligned} \quad (15)$$

where the transformed electronic Hamiltonian is defined as:

$$\begin{aligned} H_e^{\text{SC}} &= \sum_{pq} \tilde{h}_{pq} \tilde{E}_{pq} \exp \left(\frac{\lambda}{\sqrt{2\omega}} (\eta_p - \eta_q) (b - b^\dagger) \right) \\ &\quad + \frac{1}{2} \sum_{pqrs} \tilde{g}_{pqrs} \tilde{E}_{pqrs} \exp \left(\frac{\lambda}{\sqrt{2\omega}} (\eta_p + \eta_r - \eta_q - \eta_s) (b - b^\dagger) \right). \end{aligned} \quad (16)$$

Notice that in the electronic Hessian of Eq. 14, the operators E_{mn} and E_{lo}^- act exclusively on the electronic degrees of freedom. Therefore, the average over the photon vacuum $|0\rangle$ involves only the Hamiltonian H_{SC} , giving an effective electronic operator. In particular, there are contributions only from the (transformed) electronic Hamiltonian H_e^{SC} and the dipole self-energy.

Taking then the vacuum average on the SC-transformed Hamiltonian (15) we obtain

$$\begin{aligned}
\langle H_{\text{SC}} \rangle_0 &= \sum_{pq} \tilde{h}_{pq} \exp\left(-\frac{\lambda^2}{4\omega}(\eta_p - \eta_q)^2\right) \tilde{E}_{pq} \\
&+ \frac{1}{2} \sum_{pqrs} \tilde{g}_{pqrs} \exp\left(-\frac{\lambda^2}{4\omega}(\eta_p + \eta_r - \eta_q - \eta_s)^2\right) \tilde{e}_{pqrs} \\
&+ \frac{\lambda^2}{2} \sum_{pq} ((\tilde{\mathbf{d}} \cdot \boldsymbol{\epsilon})_{pp} - \eta_p)((\tilde{\mathbf{d}} \cdot \boldsymbol{\epsilon})_{qq} - \eta_q)(\tilde{e}_{ppqq} + \tilde{E}_{qp}\delta_{pq})
\end{aligned} \tag{17}$$

It is convenient to rewrite the above equation in an electronic Hamiltonian fashion

$$\langle H_{\text{SC}} \rangle_0 = \sum_{pq} \tilde{h}_{pq}^b \tilde{E}_{pq} + \frac{1}{2} \sum_{pqrs} \tilde{g}_{pqrs}^b \tilde{e}_{pqrs} \tag{18}$$

where we have redefined the one and two electrons integrals:

$$\tilde{h}_{pq}^b = \tilde{h}_{pq} \exp\left(-\frac{\lambda^2}{4\omega}(\eta_p - \eta_q)^2\right) + \frac{\lambda^2}{2}((\tilde{\mathbf{d}} \cdot \boldsymbol{\epsilon})_{pp} - \eta_p)^2 \delta_{pq}, \tag{19}$$

$$\tilde{g}_{pqrs}^b = \tilde{g}_{pqrs} \exp\left(-\frac{\lambda^2}{4\omega}(\eta_p + \eta_r - \eta_q - \eta_s)^2\right) + \lambda^2((\tilde{\mathbf{d}} \cdot \boldsymbol{\epsilon})_{pp} - \eta_p)((\tilde{\mathbf{d}} \cdot \boldsymbol{\epsilon})_{rr} - \eta_r) \delta_{pq} \delta_{rs}. \tag{20}$$

The κ - κ block elements of the SC-QED-HF Hessian read

$$\left(\frac{\partial^2 E}{\partial \kappa_{pq} \partial \kappa_{rs}} \right)_{\boldsymbol{\kappa}=0} = (1 + P_{pq,rs}) \langle \text{HF} | \left[\left[\langle H_{\text{SC}} \rangle_0, E_{pq} \right], E_{rs}^- \right] | \text{HF} \rangle, \tag{21}$$

where the vacuum averaged SC-transformed Hamiltonian $\langle H_{\text{SC}} \rangle_0$ involved in the commutators assumes the shape of a purely electronic Hamiltonian with redefined integrals. This electron-like redefinition is also useful because, once we have explicitly derived the equations for the Hessian elements, we can compare them with the ones coming from the Hartree Fock theory:

$$E_{\text{HF},aibj}^{(2)} = 4 \left[\delta_{ab} \delta_{ij} (\epsilon_a - \epsilon_i) + 4g_{aibj} - g_{abji} - g_{ajbi} \right]. \tag{22}$$

The Hessian elements in eq. (21) can be rewritten as

$$\left(\frac{\partial^2 E}{\partial \kappa_{pq} \partial \kappa_{rs}} \right)_{\boldsymbol{\kappa}=\mathbf{0}} = (1 + P_{pq,rs})(G_{pqrs} - G_{pqsr}) \quad (23)$$

where

$$G_{pqrs} = \langle \text{HF} | [[\langle H_{\text{SC}} \rangle_0, E_{pq}], E_{rs}] | \text{HF} \rangle. \quad (24)$$

The first common commutator for both G_{pqrs} and G_{pqsr} is

$$\begin{aligned} [[\langle H_{\text{SC}} \rangle_0, E_{pq}], E_{rs}] &= \sum_t \left(\sum_{rs} U_{rt} \tilde{h}_{rs}^b U_{sp}^* \right) E_{tq} - \sum_u \left(\sum_{rs} U_{rq} \tilde{h}_{rs}^b U_{su}^* \right) E_{pu} \\ &\quad + \sum_{txy} \left(\sum_{rsyz} U_{rt} U_{vx} \tilde{g}_{rsyz}^b U_{sp}^* U_{zy}^* \right) e_{tqxy} - \sum_{uxy} \left(\sum_{rsyz} U_{rq} U_{vy} \tilde{g}_{rsyz}^b U_{su}^* U_{zx}^* \right) e_{puxy} \end{aligned} \quad (25)$$

where \mathbf{U} is the canonical to dipole basis transformation.

Transforming the \tilde{h}_{pq}^b and \tilde{g}_{pqrs}^b integrals back to the canonical basis and calculating the second commutator with E_{rs} in G_{pqrs} , we obtain

$$\begin{aligned} G_{pqrs} &= \langle \text{HF} | \left(\sum_t h_{tp}^b (E_{ts} \delta_{rq} - E_{rq} \delta_{ts}) - \sum_u h_{qu}^b (E_{ps} \delta_{ru} - E_{ru} \delta_{ps}) \right. \\ &\quad + \sum_{tvz} g_{tpvz}^b (e_{tsvz} \delta_{rq} + e_{tqvs} \delta_{rz} - e_{rqvz} \delta_{ts} - e_{tqrv} \delta_{vs}) \\ &\quad \left. - \sum_{uvz} g_{quvz}^b (e_{psvz} \delta_{ru} + e_{puvs} \delta_{rz} - e_{ruvz} \delta_{ps} - e_{purz} \delta_{vs}) \right) | \text{HF} \rangle. \end{aligned} \quad (26)$$

Now we can average the electronic operators on the Hartree Fock determinant and obtain the density matrices elements which, in the canonical basis, read

$$D_{pq} = \langle \text{HF} | E_{pq} | \text{HF} \rangle = 2\delta_{pq}\delta_{p,occ}, \quad (27)$$

$$d_{pqrs} = \langle \text{HF} | e_{pqrs} | \text{HF} \rangle = 4\delta_{pq}\delta_{rs}\delta_{p,occ}\delta_{r,occ} - 2\delta_{ps}\delta_{qr}\delta_{p,occ}\delta_{q,occ}. \quad (28)$$

Then, G_{pqrs} becomes

$$\begin{aligned} G_{pqrs} = & 2\left(\delta_{rq}(h_{sp}^b + \sum_j^{occ}(2g_{sjj}^b - g_{sjjp}^b)) - \delta_{ps}(h_{qr}^b + \sum_j^{occ}(2g_{qrjj}^b - g_{qjjr}^b))\right)(\delta_{s,occ} - \delta_{r,occ}) \\ & + (\delta_{q,occ} - \delta_{p,occ})(\delta_{s,occ} - \delta_{r,occ})\left(g_{pqrs}^b - \frac{1}{2}g_{psrq}^b\right), \end{aligned} \quad (29)$$

while G_{pqsr} is easily obtained from the previous equation by simply swapping the r and s indices. We can recognise from the above eq. (29) the presence of the Fock matrix elements for our electronic-like Hamiltonian (18), transformed back to the canonical basis

$$F_{pq} = h_{pq}^b + \sum_j^{occ}(2g_{pqjj}^b - g_{pjqq}^b) \quad (30)$$

which is related to the non-redundant Hartree-Fock gradient

$$f_{pq}^\kappa = \left(\frac{\partial E}{\partial \kappa_{pq}} \right)_{\kappa=0} = \langle \text{HF} | [\langle H_{\text{SC}} \rangle_0, E_{pq}^-] | \text{HF} \rangle = 2(F_{pq} - F_{qp})(\delta_{q,occ} - \delta_{p,occ}), \quad (31)$$

where

$$F_{pq} = \sum_{rs} V_{pr} \tilde{F}_{rs} V_{qs}. \quad (32)$$

and

$$\begin{aligned}
\tilde{F}_{pq} = \frac{\partial E}{\partial \tilde{D}_{pq}} &= \tilde{h}_{pq} \exp\left(-\frac{\lambda^2}{4\omega}(\eta_p - \eta_q)^2\right) + \frac{\lambda^2}{2} \delta_{pq} ((\tilde{\mathbf{d}} \cdot \boldsymbol{\epsilon})_{pp} - \eta_p)^2 \\
&+ \frac{1}{2} \sum_{rs} (2\tilde{g}_{pqrs} - \tilde{g}_{psrq}) \tilde{D}_{rs} \exp\left(-\frac{\lambda^2}{4\omega}(\eta_p + \eta_r - \eta_q - \eta_s)^2\right) \\
&- \frac{\lambda^2}{2} \tilde{D}_{qp} ((\tilde{\mathbf{d}} \cdot \boldsymbol{\epsilon})_{pp} - \eta_p) ((\tilde{\mathbf{d}} \cdot \boldsymbol{\epsilon})_{qq} - \eta_q) \\
&+ \lambda^2 \delta_{pq} ((\tilde{\mathbf{d}} \cdot \boldsymbol{\epsilon})_{pp} - \eta_p) \sum_r \tilde{D}_{rr} ((\tilde{\mathbf{d}} \cdot \boldsymbol{\epsilon})_{rr} - \eta_r).
\end{aligned} \tag{33}$$

By introducing the Fock matrix elements in G_{pqrs} and G_{pqsr} and substituting the last two in eq. (23), we obtain

$$\begin{aligned}
\left(\frac{\partial^2 E}{\partial \kappa_{pq} \partial \kappa_{rs}}\right)_{\boldsymbol{\kappa}=0} &= (1 + P_{pq,rs}) \left(2(\delta_{qr} F_{ps} - \delta_{ps} F_{qr} + \delta_{qs} F_{pr} - \delta_{pr} F_{qs})(\delta_{s,occ} - \delta_{r,occ})\right. \\
&\left.+ \left[4(g_{pqrs}^b + g_{pqsr}^b) - 2(g_{psrq}^b + g_{prsq}^b)\right](\delta_{q,occ} - \delta_{p,occ})(\delta_{s,occ} - \delta_{r,occ})\right).
\end{aligned} \tag{34}$$

Finally, by the application of the permutator $P_{pq,rs}$ we obtain

$$\begin{aligned}
\left(\frac{\partial^2 E}{\partial \kappa_{pq} \partial \kappa_{rs}}\right)_{\boldsymbol{\kappa}=0} &= \left[(\delta_{s,occ} - \delta_{r,occ}) - (\delta_{q,occ} - \delta_{p,occ})\right] 2(\delta_{qr} F_{ps} - \delta_{ps} F_{qr}) \\
&+ \left[(\delta_{s,occ} - \delta_{r,occ}) + (\delta_{q,occ} - \delta_{p,occ})\right] 2(\delta_{qs} F_{pr} - \delta_{pr} F_{qs}) \\
&+ (\delta_{q,occ} - \delta_{p,occ})(\delta_{s,occ} - \delta_{r,occ}) \left[8(\dot{g}_{pqrs} + \dot{g}_{pqsr}) - 4(\dot{g}_{psrq} + \dot{g}_{prsq})\right].
\end{aligned} \tag{35}$$

From this last equation we can recognise that the only non-redundant derivatives are those arising from two κ s both respectively constituted by one occupied and one virtual indices. Considering that in eq. (12) we have only κ_{pq} parameters where $p > q$, the non-vanishing elements of the κ - κ block of the Hessian matrix are

$$\left(\frac{\partial^2 E}{\partial \kappa_{ai} \partial \kappa_{bj}}\right) = 4 \left[F_{ab} \delta_{ij} - F_{ij} \delta_{ab} + 2(g_{aibj}^b + g_{aijb}^b) - g_{abji}^b - g_{ajbi}^b \right] \tag{36}$$

which can be further simplified recognising that the Fock matrix is diagonal in the canonical basis:

$$\left(\frac{\partial^2 E}{\partial \kappa_{ai} \partial \kappa_{bj}} \right)_{\kappa=0} = 4 \left[\delta_{ab} \delta_{ij} (\epsilon_a - \epsilon_i) + 2(g_{aibj}^b + g_{aijb}^b) - g_{abji}^b - g_{ajbi}^b \right]. \quad (37)$$

Equation (37) represents the κ - κ block elements of the Hessian and by comparing it with the Hartree Fock Hessian in eq. (22) we can observe that the g_{aibj}^b and g_{aijb}^b terms don't sum up giving a factor of 4 like in the Hartree Fock case. This happens because, according to eq. (20), the redefined two electrons integrals pass from an eighth-fold symmetry to a fourth-fold one: the symmetry of interchanging two real orbitals belonging to the same electron and leaving unchanged the ones for the other electron is lost. Only interchanging both the couples is allowed due to the presence of the cavity Gaussian factors.

Lastly, we can observe how the κ - κ block of the Hessian reduces to the Hartree Fock one at zero coupling restoring also the lost symmetry of the integrals:

$$g_{pqrs}^b \xrightarrow{\lambda=0} g_{pqrs} . \quad (38)$$

S2.2 The η - η block

The Hessian elements for the η - η block are

$$\left(\frac{\partial^2 E}{\partial \eta_r \partial \eta_s} \right)_{\kappa=0} = \frac{\lambda^2}{2\omega} \langle \text{HF}, 0 | [\tilde{E}_{ss}(b - b^\dagger), [\tilde{E}_{rr}(b - b^\dagger), H_{\text{SC}}]] | \text{HF}, 0 \rangle \quad (39)$$

where H_{SC} is defined in eq. (15).

Unlike for the κ - κ block of the Hessian, we cannot average H_{SC} on the photonic vacuum and work with a simpler electronic-like Hamiltonian with redefined integrals. This happens because in the commutators in eq. (39) we have several photonic operators (b and b^\dagger) so that the effect of the vacuum average is not trivial to evaluate.

However, we can notice which terms of H_{SC} have a non-zero contribution by expanding the commutators to separate the photonic and electronic operators. Using

$$[AB, C] = A[B, C] + [A, C]B, \quad (40)$$

the first commutator can be written as

$$[\tilde{E}_{rr}(b - b^\dagger), \tilde{H}_{\text{SC}}] = \tilde{E}_{rr}[(b - b^\dagger), \tilde{H}_{\text{SC}}] + [\tilde{E}_{rr}, \tilde{H}_{\text{SC}}](b - b^\dagger) \quad (41)$$

and by substituting it into the second commutator we obtain:

$$[\tilde{E}_{ss}(b - b^\dagger), \tilde{E}_{rr}[(b - b^\dagger), \tilde{H}_{\text{SC}}] + [\tilde{E}_{rr}, \tilde{H}_{\text{SC}}](b - b^\dagger)]. \quad (42)$$

Using again eq. (40) we finally end up with the sum of the following 4 terms:

$$\tilde{E}_{ss}\tilde{E}_{rr}[(b-b^\dagger), [(b-b^\dagger), \tilde{H}_{SC}]], \quad (43)$$

$$\tilde{E}_{ss}[(b-b^\dagger), [\tilde{E}_{rr}, \tilde{H}_{SC}]](b-b^\dagger), \quad (44)$$

$$\tilde{E}_{rr}[\tilde{E}_{rr}, [(b-b^\dagger), \tilde{H}_{SC}]](b-b^\dagger), \quad (45)$$

$$[\tilde{E}_{ss}, [\tilde{E}_{rr}, \tilde{H}_{SC}]](b-b^\dagger)(b-b^\dagger). \quad (46)$$

Now, it's easy to verify that, once the vacuum average is taken, the addends in eqs. (44) and (45) vanish while for those in eqs. (43) and (46) only the purely photonic $\omega b^\dagger b$ and SC-electronic H_e^{SC} in eq. (16) respectively contribute.

Equation 39 for the η - η block elements of the Hessian reduces to

$$\begin{aligned} \left(\frac{\partial^2 E}{\partial \eta_r \partial \eta_s} \right)_{\mathbf{\kappa}=\mathbf{0}} &= \frac{\lambda^2}{2\omega} \left(\langle \text{HF} | \tilde{E}_{ss} \tilde{E}_{rr} | \text{HF} \rangle \langle 0 | [(b-b^\dagger), [(b-b^\dagger), \omega b^\dagger b]] | 0 \rangle \right. \\ &\quad \left. + \langle \text{HF}, 0 | [\tilde{E}_{ss}, [\tilde{E}_{rr}, H_e^{\text{SC}}]] (b-b^\dagger)^2 | \text{HF}, 0 \rangle \right). \end{aligned} \quad (47)$$

The first term in the parenthesis is simply

$$\langle \text{HF} | \tilde{E}_{ss} \tilde{E}_{rr} | \text{HF} \rangle \langle 0 | [(b-b^\dagger), [(b-b^\dagger), \omega b^\dagger b]] | 0 \rangle = 2\omega(\tilde{D}_{rr}\delta_{rs} + \tilde{d}_{rrss}) \quad (48)$$

where \tilde{D}_{pq} and \tilde{d}_{pqrs} are the one and two body density matrices in the dipole basis.

For the second more complex term we have:

$$\begin{aligned}
& \langle \text{HF}, 0 | [\tilde{E}_{ss}, [\tilde{E}_{rr}, H_e^{\text{SC}}]] (b - b^\dagger)^2 | \text{HF}, 0 \rangle = \\
& = \sum_{pq} \tilde{h}_{pq} \langle \text{HF} | [\tilde{E}_{ss}, [\tilde{E}_{rr}, \tilde{E}_{pq}]] | \text{HF} \rangle \langle 0 | \exp\left(\frac{\lambda}{\sqrt{2\omega}} (\eta_p - \eta_q) (b - b^\dagger)\right) (b - b^\dagger)^2 | 0 \rangle \\
& + \frac{1}{2} \sum_{pqtu} \tilde{g}_{pqtu} \langle \text{HF} | [\tilde{E}_{ss}, [\tilde{E}_{rr}, \tilde{e}_{pqtu}]] | \text{HF} \rangle \langle 0 | \exp\left(\frac{\lambda}{\sqrt{2\omega}} (\eta_p + \eta_r - \eta_q - \eta_s) (b - b^\dagger)\right) (b - b^\dagger)^2 | 0 \rangle.
\end{aligned} \tag{49}$$

Using the following relation

$$\langle 0 | \exp(\alpha(b - b^\dagger)) (b - b^\dagger)^2 | 0 \rangle = (\alpha^2 - 1) \exp\left(-\frac{\alpha^2}{2}\right) \tag{50}$$

and expliciting all the commutators in eq. (49), we end up with

$$\begin{aligned}
& \langle \text{HF}, 0 | [\tilde{E}_{ss}, [\tilde{E}_{rr}, H_{el}^{\text{SC}}]] (b - b^\dagger)^2 | \text{HF}, 0 \rangle = \\
& = 2 \left(\delta_{rs} \sum_q \tilde{h}_{rq}^a \tilde{D}_{rq} \left(\frac{\lambda^2}{2\omega} (\eta_r - \eta_q)^2 - 1 \right) - \tilde{h}_{rs}^a \tilde{D}_{rs} \left(\frac{\lambda^2}{2\omega} (\eta_r - \eta_s)^2 - 1 \right) \right. \\
& \quad + \delta_{rs} \sum_{pqt} \tilde{g}_{rpqt}^a \tilde{d}_{rpqt} \left(\frac{\lambda^2}{2\omega} (\eta_r + \eta_q - \eta_p - \eta_t)^2 - 1 \right) \\
& \quad - \sum_{qt} \tilde{g}_{rsqt}^a \tilde{d}_{rsqt} \left(\frac{\lambda^2}{2\omega} (\eta_r + \eta_q - \eta_s - \eta_t)^2 - 1 \right) \\
& \quad + \sum_{qt} \tilde{g}_{rqst}^a \tilde{d}_{rqst} \left(\frac{\lambda^2}{2\omega} (\eta_r + \eta_s - \eta_q - \eta_t)^2 - 1 \right) \\
& \quad \left. - \sum_{qt} \tilde{g}_{rqts}^a \tilde{d}_{rqts} \left(\frac{\lambda^2}{2\omega} (\eta_r + \eta_t - \eta_q - \eta_s^2) - 1 \right) \right)
\end{aligned} \tag{51}$$

where we introduced the Gaussian scaled integrals \tilde{h}_{pq} and \tilde{g}_{pqrs} :

$$\tilde{h}_{pq}^a = \tilde{h}_{pq} \exp\left(-\frac{\lambda^2}{4\omega} (\eta_p - \eta_q)^2\right), \tag{52}$$

$$\tilde{g}_{pqrs}^a = \tilde{g}_{pqrs} \exp\left(-\frac{\lambda^2}{4\omega} (\eta_p + \eta_r - \eta_q - \eta_s)^2\right). \tag{53}$$

Finally, by substituting the terms in eqs. (48) and (51) into eq. (47) we end up with

$$\begin{aligned}
\left(\frac{\partial^2 E}{\partial \eta_r \partial \eta_s}\right)_{\boldsymbol{\kappa}=\mathbf{0}} &= \delta_{rs} \left(\frac{\lambda^2}{\omega} \sum_q \tilde{h}_{rq}^a \tilde{D}_{rq} \left(\frac{\lambda^2}{2\omega} (\eta_r - \eta_q)^2 - 1 \right) + \lambda^2 \tilde{D}_{rr} \right. \\
&\quad \left. + \frac{\lambda^2}{\omega} \sum_{pqt} \tilde{g}_{rpqt}^a \tilde{d}_{rpqt} \left(\frac{\lambda^2}{2\omega} (\eta_r + \eta_q - \eta_p - \eta_t)^2 - 1 \right) \right) \\
&\quad - \frac{\lambda^2}{\omega} \sum_{qt} \tilde{g}_{rsqt}^a \tilde{d}_{rsqt} \left(\frac{\lambda^2}{2\omega} (\eta_r + \eta_q - \eta_s - \eta_t)^2 - 1 \right) \\
&\quad + \frac{\lambda^2}{\omega} \sum_{qt} \tilde{g}_{rqst}^a \tilde{d}_{rqst} \left(\frac{\lambda^2}{2\omega} (\eta_r + \eta_s - \eta_q - \eta_t)^2 - 1 \right) \\
&\quad - \frac{\lambda^2}{\omega} \sum_{qt} \tilde{g}_{rqts}^a \tilde{d}_{rqts} \left(\frac{\lambda^2}{2\omega} (\eta_r + \eta_t - \eta_q - \eta_s)^2 - 1 \right) \\
&\quad + \lambda^2 \tilde{d}_{rrss} - \frac{\lambda^2}{\omega} \tilde{h}_{rs}^a \tilde{D}_{rs} \left(\frac{\lambda^2}{2\omega} (\eta_r - \eta_s)^2 - 1 \right).
\end{aligned} \tag{54}$$

for the η - η block elements of the SC-Hessian matrix.

Note that this block was derived in the dipole basis contrary to the κ - κ block which was derived in the canonical one. Note also that this result is in totally agreement with the result we would have more tediously obtained by directly deriving from the η gradient equation written in the dipole basis

$$\begin{aligned}
\tilde{f}_r^\eta &= \frac{\partial E}{\partial \eta_r} = \frac{\lambda^2}{\omega} \sum_q \tilde{h}_{rq}^a \tilde{D}_{rq} (\eta_q - \eta_r) - \lambda^2 \tilde{D}_{rr} ((\tilde{\mathbf{d}} \cdot \boldsymbol{\epsilon})_{rr} - \eta_r) \\
&\quad + \frac{\lambda^2}{\omega} \sum_{pqt} \tilde{g}_{rpqt}^a \tilde{d}_{rpqt} (\eta_p + \eta_t - \eta_r - \eta_q) \\
&\quad - \lambda^2 \sum_q \tilde{d}_{qqr} ((\tilde{\mathbf{d}} \cdot \boldsymbol{\epsilon})_{qq} - \eta_q).
\end{aligned} \tag{55}$$

To conclude, we point out that no redundancies are obtained for this block of the Hessian contrary to the κ - κ block derivate in the canonical basis.

S2.3 The κ - η and η - κ blocks

The Hessian elements for the κ - η and η - κ blocks are

$$\left(\frac{\partial^2 E}{\partial \kappa_{pq} \partial \eta_r} \right)_{\kappa=0} = \left(\frac{\partial^2 E}{\partial \eta_r \partial \kappa_{pq}} \right)_{\kappa=0} = \lambda \sqrt{\frac{2}{\omega}} \langle \text{HF}, 0 | [[\tilde{E}_{rr}(b - b^\dagger), H_{\text{SC}}], E_{pq}] | \text{HF}, 0 \rangle \quad (56)$$

where H_{SC} is defined in eq. (15).

We point out that these blocks turn to be naturally identical and in the Hessian matrix they would simply be one the transpose of the other and vice versa.

Like for the η - η block case, we cannot directly take the vacuum average on H_{SC} and we should split the first commutator in order to separate the photonic and the electronic operators. Then, using eq. (41) and making observations on the resulting commutators looking forward on what would be the effect of taking the vacuum average, we obtain

$$\left(\frac{\partial^2 E}{\partial \kappa_{pq} \partial \eta_r} \right)_{\kappa=0} = \left(\frac{\partial^2 E}{\partial \eta_r \partial \kappa_{pq}} \right)_{\kappa=0} = \sum_{tu} U_{tp}^* \tilde{H}_{r,tu} U_{uq} \quad (57)$$

where $\tilde{H}_{r,tu}$ has the following definition

$$\begin{aligned} \tilde{H}_{r,tu} = & 2\lambda^2 \sum_p ((\tilde{\mathbf{d}} \cdot \boldsymbol{\epsilon})_{pp} - \eta_p) \langle \text{HF} | [\tilde{E}_{tu}, \tilde{c}_{rrpp} + \tilde{E}_{pr} \delta_{rp}] | \text{HF} \rangle \\ & + \lambda \sqrt{\frac{2}{\omega}} \langle \text{HF}, 0 | [[\tilde{E}_{rr}, H_e^{\text{SC}}](b - b^\dagger), \tilde{E}_{tu}] | \text{HF}, 0 \rangle, \end{aligned} \quad (58)$$

\mathbf{U} is the canonical to dipole basis transformation and H_e^{SC} is defined in eq. (16).

By expliciting the commutator in the first term we obtain

$$\begin{aligned}
& 2\lambda^2 \sum_p ((\mathbf{d} \cdot \boldsymbol{\epsilon})_{pp} - \eta_p) \langle \text{HF} | [\tilde{E}_{tu}, \tilde{e}_{rrpp} + \tilde{E}_{pr}\delta_{rp}] | \text{HF} \rangle = \\
& = (1 - P_{t,u}) 2\lambda^2 \left(\delta_{ru} (\tilde{D}_{tr}((\tilde{\mathbf{d}} \cdot \boldsymbol{\epsilon})_{rr} - \eta_r) + \sum_p ((\tilde{\mathbf{d}} \cdot \boldsymbol{\epsilon})_{pp} - \eta_p) \tilde{d}_{trpp}) + \tilde{d}_{rrtu}((\tilde{\mathbf{d}} \cdot \boldsymbol{\epsilon})_{uu} - \eta_u) \right)
\end{aligned} \tag{59}$$

where $P_{t,u}$ swaps the t and u indices.

For the second more complex term, by expliciting H_e^{SC} given eq. (16), we have

$$\begin{aligned}
& \lambda \sqrt{\frac{2}{\omega}} \langle \text{HF}, 0 | [[\tilde{E}_{rr}, H_e^{\text{SC}}](b - b^\dagger), \tilde{E}_{tu}] | \text{HF}, 0 \rangle = \\
& = \lambda \sqrt{\frac{2}{\omega}} \sum_{pq} \tilde{h}_{pq} \langle \text{HF} | [[\tilde{E}_{rr}, \tilde{E}_{pq}], \tilde{E}_{tu}] | \text{HF} \rangle \langle 0 | \exp\left(\frac{\lambda}{\sqrt{2\omega}}(\eta_p - \eta_q)(b - b^\dagger)\right) b^\dagger | 0 \rangle \\
& + \frac{\lambda}{\sqrt{2\omega}} \sum_{pqvz} \tilde{g}_{pqvz} \langle \text{HF} | [[\tilde{E}_{rr}, \tilde{e}_{pqvz}], \tilde{E}_{tu}] | \text{HF} \rangle \langle 0 | \exp\left(\frac{\lambda}{\sqrt{2\omega}}(\eta_p + \eta_v - \eta_q - \eta_z)(b - b^\dagger)\right) b^\dagger | 0 \rangle.
\end{aligned} \tag{60}$$

Using the following relation

$$\langle 0 | \exp(\alpha(b - b^\dagger)) b^\dagger | 0 \rangle = \alpha \exp\left(-\frac{\alpha^2}{2}\right) \tag{61}$$

and expanding all the commutators, we obtain

$$\begin{aligned}
& \lambda \sqrt{\frac{2}{\omega}} \langle \text{HF}, 0 | [[\tilde{E}_{rr}, H_e^{\text{SC}}](b - b^\dagger), \tilde{E}_{tu}] | \text{HF}, 0 \rangle = \\
& = (1 - P_{t,u}) \frac{\lambda^2}{\omega} \left(\delta_{ru} \left(\sum_q \tilde{h}_{qr}^c \tilde{D}_{qt} + \sum_{qvz} \tilde{g}_{qr^c}^c \tilde{d}_{qtvz} \right) + \tilde{h}_{rt}^c \tilde{D}_{ru} \right. \\
& \quad \left. + \sum_{vz} \tilde{g}_{rtvz}^c \tilde{d}_{ruvz} - \sum_{qz} \tilde{g}_{rquz}^c \tilde{d}_{rqtz} + \sum_{qv} \tilde{g}_{rqvt}^c \tilde{d}_{rqvu} \right)
\end{aligned} \tag{62}$$

where the \tilde{h}_{pq}^c and \tilde{g}_{pqrs}^c integrals are defined as follows:

$$\tilde{h}_{pq}^c = \tilde{h}_{pq} \exp\left(-\frac{\lambda^2}{4\omega}(\eta_p - \eta_q)^2\right)(\eta_q - \eta_p) , \quad (63)$$

$$\tilde{g}_{pqrs}^c = \tilde{g}_{pqrs} \exp\left(-\frac{\lambda^2}{4\omega}(\eta_p + \eta_r - \eta_q - \eta_s)^2\right)(\eta_q + \eta_s - \eta_p - \eta_r) . \quad (64)$$

Finally, by adding together the terms in eqs. (59) and (62) we end up with the following formula for the κ - η and η - κ blocks elements of the SC-Hessian:

$$\left(\frac{\partial^2 E}{\partial \kappa_{pq} \partial \eta_r}\right)_{\boldsymbol{\kappa}=\mathbf{0}} = \left(\frac{\partial^2 E}{\partial \eta_r \partial \kappa_{pq}}\right)_{\boldsymbol{\kappa}=\mathbf{0}} = \sum_{tu} U_{tp}^* \tilde{H}_{r,tu} U_{uq} \quad (65)$$

where $\tilde{H}_{r,tu}$ is defined as:

$$\begin{aligned} \tilde{H}_{r,tu} = (1 - P_{t,u}) & \left(\frac{\lambda^2}{\omega} \left(\delta_{ru} \left(\sum_q \tilde{h}_{qr}^c \tilde{D}_{qt} + \sum_{qvz} \tilde{g}_{qrqv}^c \tilde{d}_{qtvz} \right) + \tilde{h}_{rt}^c \tilde{D}_{ru} \right. \right. \\ & + \sum_{vz} \tilde{g}_{rtvz}^c \tilde{d}_{ruvz} - \sum_{qz} \tilde{g}_{rqvz}^c \tilde{d}_{rqtz} + \sum_{qv} \tilde{g}_{rqvt}^c \tilde{d}_{rqvu} \Big) \\ & \left. + 2\lambda^2 \left(\delta_{ru} (\tilde{D}_{tr}((\tilde{\mathbf{d}} \cdot \boldsymbol{\epsilon})_{rr} - \eta_r) + \sum_p ((\tilde{\mathbf{d}} \cdot \boldsymbol{\epsilon})_{pp} - \eta_p) \tilde{d}_{trpp}) + \tilde{d}_{rttu} ((\tilde{\mathbf{d}} \cdot \boldsymbol{\epsilon})_{uu} - \eta_u) \right) \right) . \end{aligned} \quad (66)$$

We point out that no apparent redundancies emerged from the derivation of the mixed parameter blocks because we derived $\tilde{H}_{r,tu}$ in the dipole basis without explicitly transforming back the t and u indices to the canonical one. However, by doing so we would obtain the usual occupied-occupied and virtual-virtual redundancies brought by the κ -parameters:

$$\left(\frac{\partial^2 E}{\partial \kappa_{ai} \partial \eta_r}\right)_{\boldsymbol{\kappa}=\mathbf{0}} = \left(\frac{\partial^2 E}{\partial \eta_r \partial \kappa_{ai}}\right)_{\boldsymbol{\kappa}=\mathbf{0}} = \sum_{tu} U_{ta}^* \tilde{H}_{r,tu} U_{ui} . \quad (67)$$

S3 Trust region Newton-Raphson algorithm

If we consider an Hamiltonian H and a parametrized wave function $|\psi(\mathbf{z})\rangle$ where \mathbf{z} is the parameters vector, the energy hypersurface reads

$$E(\mathbf{z}) = \langle \psi(\mathbf{z}) | H | \psi(\mathbf{z}) \rangle. \quad (68)$$

By approximating the above equation to a quadratic model we obtain

$$E(\mathbf{z} + \boldsymbol{\delta}) \approx Q(\boldsymbol{\delta}) = E(\mathbf{z}) + \mathbf{g}^T(\mathbf{z})\boldsymbol{\delta} + \frac{1}{2}\boldsymbol{\delta}^T \mathbf{G}(\mathbf{z})\boldsymbol{\delta} \quad (69)$$

where \mathbf{g} is the gradient vector, \mathbf{G} is the Hessian matrix and $\boldsymbol{\delta}$ is the step vector. If we impose the stationary conditions for the optimization

$$\frac{\partial Q(\boldsymbol{\delta})}{\partial \boldsymbol{\delta}} = 0, \quad (70)$$

we obtain the following set of linear equations:

$$\mathbf{G}(\mathbf{z})\boldsymbol{\delta} = -\mathbf{g}(\mathbf{z}). \quad (71)$$

We can show that this model is quadratically convergent by expanding the gradient vector

$$\mathbf{g}(\mathbf{z} + \boldsymbol{\delta}) = \cancel{\mathbf{g}(\mathbf{z})} + \cancel{\mathbf{G}(\mathbf{z})}\boldsymbol{\delta} + \mathcal{O}(\boldsymbol{\delta}^2) \quad (72)$$

which turn to scale quadratically with the error.

Convergence is guaranteed if the Hessian is positive definite, but in the initial steps this is not always the case as the quadratic approximation holds only locally close to a minimum. To strengthen the robustness of the algorithm we can introduce a Lagrange constrain to the

quadratic model such that the step is accepted only if it lies within a trusted hypervolume around the current iterate. Then, we can define a Lagrangian

$$\mathcal{L}(\boldsymbol{\delta}, \mu) = Q(\boldsymbol{\delta}) - \frac{1}{2}\mu (\|\boldsymbol{\delta}\|^2 - R_t^2) \quad (73)$$

where μ is the Lagrange multiplier and R_t the trust radius. From this Lagrangian we can obtain the active constrain condition as well as the new set of linear equations for determine the step, the so called Karush-Kuhn-Tucker (KKT) conditions:

$$\frac{\partial \mathcal{L}}{\partial \mu} = \|\boldsymbol{\delta}\|^2 - R_t^2 = 0, \quad (74)$$

$$\frac{\partial \mathcal{L}}{\partial \boldsymbol{\delta}} = \mathbf{G}(\mathbf{z})\boldsymbol{\delta} + \mathbf{g}(\mathbf{z}) - \mu\boldsymbol{\delta} = 0 \rightarrow (\mathbf{G}(\mathbf{z}) - \mu\mathbf{I})\boldsymbol{\delta} = -\mathbf{g}(\mathbf{z}). \quad (75)$$

The role of the Lagrange multiplier μ is to shift the eigenvalues of the Hessian matrix \mathbf{G} such that it becomes positive definite and convergence to a stationary minima is ensured. To this purpose, a multiplier smaller than the smallest eigenvalue of \mathbf{G} is the most suitable choice. The common way of achieving this is to define an augmented Hessian

$$\tilde{\mathbf{G}} = \left(\begin{array}{ccc|c} & & & 1 \\ & & & \vdots \\ & \mathbf{G} & & \\ & & & 1 \\ \hline & & & 0 \\ 1 & \dots & 1 & \end{array} \right) \quad (76)$$

whose first eigenvalue is smaller then all the eigenvalues of \mathbf{G} thanks to the Hylleraas-Undheim-MacDonald theorem. A successful variant of this approach is the NEO algorithm.

Lastly, we mention that the trust radius is updated after each iteration step by using the Fletcher method based on the ratio between the actual energy change and the one predicted by the approximate quadratic model.

S4 Hessian linear transformations

In the trust region Newton-Raphson algorithm the optimization is carried out by solving iteratively the following set of linear equations

$$(\mathbf{E}_n^{(2)} - \mu \mathbf{I}) \Delta \mathbf{z}_n = -\mathbf{E}_n^{(1)} \quad (77)$$

featuring the level-shifted Hessian at the n-th iteration $(\mathbf{E}_n^{(2)} - \mu \mathbf{I})$, the new step in the variables $(\Delta \mathbf{z}_n)$ and the local gradient $(\mathbf{E}_n^{(1)})$ defined as

$$\mathbf{E}^{(1)} = \begin{pmatrix} \partial E / \partial \boldsymbol{\kappa} \\ \partial E / \partial \boldsymbol{\eta} \end{pmatrix} \equiv \begin{pmatrix} \mathbf{f}^\kappa \\ \mathbf{f}^\eta \end{pmatrix}. \quad (78)$$

In principle, to resolve this set of equations, the Hessian matrix should be calculated at each n-th iteration step and then be inverted, but this is very computationally demanding due to the large number of the non-redundant κ -parameters. For this reason the common way for defining Newton steps is to calculate directly the Hessian linear transformations on a trial step vector

$$\boldsymbol{\sigma} = \mathbf{E}^{(2)} \Delta \mathbf{z} \quad (79)$$

and solve iteratively with a Davidson algorithm.

Considering our SC-parametrization in eq. (11) composed by two different classes of parameters, the linear transformations equations read as

$$\boldsymbol{\sigma} = \begin{pmatrix} \mathbf{E}^{\kappa\kappa} & \mathbf{E}^{\kappa\eta} \\ \mathbf{E}^{\eta\kappa} & \mathbf{E}^{\eta\eta} \end{pmatrix} \begin{pmatrix} \Delta \boldsymbol{\kappa} \\ \Delta \boldsymbol{\eta} \end{pmatrix} = \begin{pmatrix} \mathbf{E}^{\kappa\kappa} \Delta \boldsymbol{\kappa} + \mathbf{E}^{\kappa\eta} \Delta \boldsymbol{\eta} \\ \mathbf{E}^{\eta\kappa} \Delta \boldsymbol{\kappa} + \mathbf{E}^{\eta\eta} \Delta \boldsymbol{\eta} \end{pmatrix}. \quad (80)$$

In the following sections each term in eq. (80) is derived in terms of gradient elements.

S4.1 Pure κ linear transformations

Starting with the purely κ -transformations, we have

$$(\mathbf{E}^{\kappa\kappa} \Delta\kappa)_{pq} = \frac{1 + P_{pq,rs}}{2} \sum_{r>s} \langle \text{HF}, 0 | [[H_{\text{SC}}, E_{pq}^-], E_{rs}^-] | \text{HF}, 0 \rangle \Delta\kappa_{rs} \quad (81)$$

which can be easily rearranged as

$$(\mathbf{E}^{\kappa\kappa} \Delta\kappa)_{pq} = 2 \langle \text{HF} | [[\langle H_{\text{SC}} \rangle_0, \Delta\hat{\kappa}], E_{pq}] | HF \rangle + \langle HF | [[\Delta\hat{\kappa}, E_{pq}], \langle H_{\text{SC}} \rangle_0] | \text{HF} \rangle \quad (82)$$

where $\langle H_{\text{SC}} \rangle_0$ is an electronic-like Hamiltonian defined in eq. (18), while $\Delta\hat{\kappa}$ is defined as

$$\Delta\hat{\kappa} = \sum_{pq} \Delta\kappa_{pq} E_{pq}. \quad (83)$$

For the first term in eq. (82) we can observe that the commutator between $\langle H_{\text{SC}} \rangle_0$ and $\Delta\hat{\kappa}$ remains an electronic-like Hamiltonian

$$\langle H_{\text{SC}} \rangle_0^{\Delta\kappa} = [\langle H_{\text{SC}} \rangle_0, \Delta\hat{\kappa}] = \sum_{pq} h_{pq}^{b,\Delta\kappa} E_{pq} + \frac{1}{2} \sum_{pqrs} g_{pqrs}^{b,\Delta\kappa} e_{pqrs} \quad (84)$$

where the integrals in eqs. (19) and (20) (transformed back to the canonical basis) are $\Delta\kappa$ -one-index transformed:

$$h_{pq}^{b,\Delta\kappa} = \sum_t (\Delta\kappa_{tp} h_{tq}^b + \Delta\kappa_{tq} h_{pt}^b), \quad (85)$$

$$g_{pqrs}^{b,\Delta\kappa} = \sum_t (\Delta\kappa_{tp} g_{tqrs}^b + \Delta\kappa_{tq} g_{ptrs}^b + \Delta\kappa_{tr} g_{pqts}^b + \Delta\kappa_{ts} g_{pqrt}^b). \quad (86)$$

For the second term in eq. (82), instead, we have

$$\begin{aligned}
\langle \text{HF} | [[\Delta \hat{\kappa}, E_{pq}], \langle H_{\text{SC}} \rangle_0] | \text{HF} \rangle &= \\
&= \sum_r (\Delta \kappa_{pr} \langle \text{HF} | [E_{rq}, \langle H_{\text{SC}} \rangle_0] | \text{HF} \rangle - \langle \text{HF} | [E_{pr}, \langle H_{\text{SC}} \rangle_0] | \text{HF} \rangle \Delta \kappa_{rq}).
\end{aligned} \tag{87}$$

By substituting eqs. (84) and (87) in eq. (82) we end up with the following definition for the purely κ -transformations:

$$(\mathbf{E}^{\kappa\kappa} \Delta \boldsymbol{\kappa})_{pq} = f_{pq}^{\kappa} (h_{pq}^{b, \Delta \kappa}, g_{pqrs}^{b, \Delta \kappa}) + \frac{1}{2} \left([\Delta \boldsymbol{\kappa}, \mathbf{f}^{\kappa}] \right)_{pq}. \tag{88}$$

This result is completely analogous with the one found in the Hartree Fock which is recovered by simply setting $\lambda = 0$.

S4.2 Pure η linear transformations

Moving to the purely η -transformations, we have

$$(\mathbf{E}_{\eta\eta}^{(2)} \Delta \boldsymbol{\eta})_r = \frac{\lambda}{\sqrt{2\omega}} \langle \text{HF}, 0 | [\tilde{E}_{rr}(b - b^\dagger), [\Delta \hat{\eta}, H_{\text{SC}}]] | \text{HF}, 0 \rangle \quad (89)$$

where $\Delta \hat{\eta}$ is defined as:

$$\Delta \hat{\eta} = \frac{\lambda}{\sqrt{2\omega}} \sum_s \Delta \eta_s \tilde{E}_{ss}(b - b^\dagger). \quad (90)$$

Calculating the first commutator we obtain the $\Delta\eta$ -transformed SC-Hamiltonian:

$$\begin{aligned} H_{\text{SC}}^{\Delta\eta} &= [\Delta \hat{\eta}, H_{\text{SC}}] \\ &= \frac{\lambda}{\sqrt{2\omega}} \sum_{pq} \tilde{h}_{pq} (\Delta \eta_p - \Delta \eta_q) \tilde{E}_{pq} \exp\left(\frac{\lambda}{\sqrt{2\omega}} (\eta_p - \eta_q)(b - b^\dagger)\right) (b - b^\dagger) \\ &\quad + \frac{\lambda}{\sqrt{2\omega}} \sum_{pqrs} \frac{\tilde{g}_{pqrs}}{2} (\Delta \eta_p - \Delta \eta_q + \Delta \eta_r - \Delta \eta_s) \tilde{e}_{pqrs} \exp\left(\frac{\lambda}{\sqrt{2\omega}} (\eta_p - \eta_q + \eta_r - \eta_s)(b - b^\dagger)\right) (b - b^\dagger) \\ &\quad + \lambda \sqrt{\frac{\omega}{2}} \sum_s \Delta \eta_s \tilde{E}_{ss}(b + b^\dagger) - \frac{\lambda^2}{\omega} \sum_{ps} ((\tilde{\mathbf{d}} \cdot \boldsymbol{\epsilon})_{pp} - \eta_p) \Delta \eta_s (\tilde{e}_{sspp} + \tilde{E}_{ps} \delta_{ps}). \end{aligned} \quad (91)$$

Substituting the $\Delta\eta$ -transformed Hamiltonian just found inside the second commutator in eq. (54), we obtain:

$$\begin{aligned} [\tilde{E}_{rr}(b - b^\dagger), H_{\text{SC}}^{\Delta\eta}] &= \\ &= \frac{\lambda}{\sqrt{2\omega}} \sum_{pq} \tilde{h}_{pq} (\Delta \eta_p - \Delta \eta_q) [\tilde{E}_{rr}, \tilde{E}_{pq}] \exp\left(\frac{\lambda}{\sqrt{2\omega}} (\eta_p - \eta_q)(b - b^\dagger)\right) (b - b^\dagger)^2 \\ &\quad + \frac{\lambda}{\sqrt{2\omega}} \sum_{pqrs} \frac{\tilde{g}_{pqrs}}{2} (\Delta \eta_p - \Delta \eta_q + \Delta \eta_r - \Delta \eta_s) [\tilde{E}_{rr}, \tilde{e}_{pqrs}] \exp\left(\frac{\lambda}{\sqrt{2\omega}} (\eta_p - \eta_q + \eta_r - \eta_s)(b - b^\dagger)\right) (b - b^\dagger)^2 \\ &\quad + \lambda \sqrt{2\omega} \sum_s \Delta \eta_s (\tilde{e}_{rrss} + \tilde{E}_{sr} \delta_{rs}). \end{aligned} \quad (92)$$

Expliciting the last commutators in the electronic part and averaging over the reference wave function we end up with

$$\begin{aligned}
(\mathbf{E}^{\eta\eta} \Delta \boldsymbol{\eta})_r &= \frac{\lambda^2}{\omega} \sum_q \tilde{h}_{rq}^{a,\eta} (\Delta \eta_q - \Delta \eta_r) \tilde{D}_{rq} \\
&+ \frac{\lambda^2}{\omega} \sum_{qvz} \tilde{g}_{rqvz}^{a,\eta} (\Delta \eta_q - \Delta \eta_r + \Delta \eta_z - \Delta \eta_v) \tilde{d}_{rqvz} \\
&+ \lambda^2 \sum_s \Delta \eta_s \tilde{d}_{rrss} + \lambda^2 \Delta \eta_r \tilde{D}_{rr}
\end{aligned} \tag{93}$$

where the integrals $\tilde{h}_{pq}^{a,\eta}$ and $\tilde{g}_{pqrs}^{a,\eta}$ are

$$\tilde{h}_{pq}^{a,\eta} = \tilde{h}_{pq}^a \left(1 - \frac{\lambda^2}{2\omega} (\eta_p - \eta_q)^2 \right), \tag{94}$$

$$\tilde{g}_{pqrs}^{a,\eta} = \tilde{g}_{pqrs}^a \left(1 - \frac{\lambda^2}{2\omega} (\eta_p - \eta_q + \eta_r - \eta_s)^2 \right). \tag{95}$$

Comparing eq. (93) with the one for the η -gradient elements in eq. (55) we are suggested to rewrite the purely η -transformations as

$$(\mathbf{E}^{\eta\eta} \Delta \boldsymbol{\eta})_r = \tilde{f}_r^{\Delta\eta} (\tilde{h}_{pq}^{a,\eta}, \tilde{g}_{pqrs}^{a,\eta}) + \lambda^2 \sum_q (\tilde{\mathbf{d}} \cdot \boldsymbol{\epsilon})_{qq} \tilde{d}_{qqrr} + \lambda^2 (\tilde{\mathbf{d}} \cdot \boldsymbol{\epsilon})_{rr} \tilde{D}_{rr} \tag{96}$$

where we see the presence of the $\Delta\eta$ -gradient calculated with η -transformed integrals. The same result can of course be obtained by directly contracting one index of the η - η Hessian in eq. (54) with the η -parameters.

S4.3 Mixed κ linear transformations

Jumping to the mixed parameter block contribute to the linear transformations in eq. (80), we notice that this block is either contracted with the κ -parameters or the η -parameters.

Starting with the transformations of the κ -parameters, we have

$$(\mathbf{E}^{\eta\kappa} \Delta \boldsymbol{\kappa})_r = \sum_{pq} \Delta \kappa_{pq} \sum_{tu} U_{tp}^* \tilde{H}_{r,tu} U_{uq} = \sum_{tu} \Delta \tilde{\kappa}_{tu} \tilde{H}_{r,tu} \quad (97)$$

where $\Delta \tilde{\kappa}_{pq}$ are the κ -steps transformed to the dipole basis. Proceeding with the calculation of the last equation directly through the definition of $\tilde{H}_{r,tu}$ in eq. (66), we obtain

$$\begin{aligned} (\mathbf{E}^{\eta\kappa} \Delta \boldsymbol{\kappa})_r &= 2 \frac{\lambda^2}{\omega} \sum_q \tilde{h}_{rq}^c \sum_t (\Delta \tilde{\kappa}_{rt} \tilde{D}_{tq} + \Delta \tilde{\kappa}_{qt} \tilde{D}_{rt}) \\ &\quad + 2 \frac{\lambda^2}{\omega} \sum_{qvz} \tilde{g}_{rqvz}^c \sum_t (\Delta \tilde{k}_{rt} \tilde{d}_{tqvz} + \Delta \tilde{k}_{qt} \tilde{d}_{rtvz} + \Delta \tilde{k}_{vt} \tilde{d}_{rqtz} + \Delta \tilde{k}_{st} \tilde{d}_{rqvt}) \\ &\quad - 2 \lambda^2 \sum_p ((\tilde{\mathbf{d}} \cdot \boldsymbol{\epsilon})_{pp} - \eta_p) \sum_t (\Delta \tilde{k}_{rt} \tilde{d}_{trpp} + \Delta \tilde{k}_{rt} \tilde{d}_{rtpp} + \Delta \tilde{k}_{pt} \tilde{d}_{rrtp} + \Delta \tilde{k}_{pt} \tilde{d}_{rrpt}) \\ &\quad - 2 \lambda^2 ((\tilde{\mathbf{d}} \cdot \boldsymbol{\epsilon})_{rr} - \eta_r) \sum_t (\Delta \tilde{\kappa}_{tr} \tilde{D}_{rt} + \Delta \tilde{\kappa}_{tr} \tilde{D}_{tr}) \end{aligned} \quad (98)$$

which, comparing it with the η -gradient equation in eq. (55), can be rewritten as two times the η -gradient calculated using $\Delta \kappa$ -one-index transformed density matrices:

$$(\mathbf{E}^{\eta\kappa} \Delta \boldsymbol{\kappa})_r = 2 \tilde{f}_r^{\Delta\eta} (\mathbf{D}^{\Delta\kappa}, \mathbf{d}^{\Delta\kappa}) \quad (99)$$

with

$$\tilde{D}_{pq}^{\Delta\kappa} = \sum_t (\Delta \tilde{\kappa}_{pt} \tilde{D}_{tq} + \Delta \tilde{\kappa}_{qt} \tilde{D}_{pt}), \quad (100)$$

$$\tilde{d}_{pqrs}^{\Delta\kappa} = \sum_t (\Delta \tilde{\kappa}_{pt} \tilde{d}_{tqrs} + \Delta \tilde{\kappa}_{qt} \tilde{d}_{ptrs} \Delta \tilde{\kappa}_{rt} \tilde{d}_{pqts} + \Delta \tilde{\kappa}_{st} \tilde{d}_{pqrt}). \quad (101)$$

S4.4 Mixed η linear transformations

Finally, moving to the transformation of the η -parameters through the mixed block, we have

$$(\mathbf{E}^{\kappa\eta}\Delta\boldsymbol{\eta})_{pq} = \lambda\sqrt{\frac{2}{\omega}} \sum_r \langle \text{HF}, 0 | [[\tilde{E}_{rr}(b - b^\dagger), H_{\text{SC}}], E_{pq}] | \text{HF}, 0 \rangle \Delta\eta_r. \quad (102)$$

Using eq. (41) for the inner commutator we obtain

$$\begin{aligned} (\mathbf{E}^{\kappa\eta}\Delta\boldsymbol{\eta})_{pq} = \lambda\sqrt{\frac{2}{\omega}} \sum_r \Delta\eta_r \Big(& \langle \text{HF}, 0 | [\tilde{E}_{rr}[(b - b^\dagger), H_{\text{SC}}], E_{pq}] | \text{HF}, 0 \rangle \\ & + \langle \text{HF}, 0 | [[\tilde{E}_{rr}, H_{\text{SC}}](b - b^\dagger), E_{pq}] | \text{HF}, 0 \rangle \Big) \end{aligned} \quad (103)$$

where for the first term only the bilinear term of the SC-transformed Hamiltonian contributes, while for the second only the electronic one in eq. (16) does.

For the second addend in eq. (103): expliciting the inner commutator, taking the vacuum average and exploiting the particle antisymmetry of eqs. (63) and (64), we obtain

$$\sum_r \Delta\eta_r \langle \text{HF}, 0 | [[\tilde{E}_{rr}, H_{\text{SC}}](b - b^\dagger), E_{pq}] | \text{HF}, 0 \rangle = \frac{\lambda}{\sqrt{2\omega}} \langle \text{HF} | [H_{\text{tmp}}^\#, E_{pq}] | \text{HF} \rangle \quad (104)$$

where

$$H_{\text{tmp}}^\# = \sum_{rq} \tilde{h}_{rq}^c (\Delta\eta_r - \Delta\eta_q) \tilde{E}_{rq} + \frac{1}{2} \sum_{rqvz} \tilde{g}_{rqvz}^c (\Delta\eta_r - \Delta\eta_q + \Delta\eta_v - \Delta\eta_z) \tilde{e}_{rqvz} \quad (105)$$

is an electronic-like Hamiltonian inside the definition of an Hartree Fock κ -gradient.

For the first addend in eq. (103): proceeding as we did before we obtain

$$\begin{aligned} \sum_r \Delta\eta_r \langle \text{HF}, 0 | [\tilde{E}_{rr}[(b - b^\dagger), \tilde{H}_{SC}], E_{pq}] | \text{HF}, 0 \rangle = \\ = -\lambda\sqrt{2\omega} \langle \text{HF} | [\sum_{rs} ((\tilde{\mathbf{d}} \cdot \boldsymbol{\epsilon})_{rr} - \eta_r) \Delta\eta_s (\tilde{e}_{rrss} + \tilde{E}_{rs}\delta_{rs}), E_{pq}] | \text{HF} \rangle. \end{aligned} \quad (106)$$

To further continue with the derivation is useful to give the particle symmetry carried by the electronic operators on left hand side of the commutator to the product $((\tilde{\mathbf{d}} \cdot \boldsymbol{\epsilon})_{rr} - \eta_r) \Delta\eta_s$:

$$\sum_{rs} ((\tilde{\mathbf{d}} \cdot \boldsymbol{\epsilon})_{rr} - \eta_r) \Delta\eta_s \tilde{e}_{rrss} = \frac{1}{2} \sum_{rs} (((\tilde{\mathbf{d}} \cdot \boldsymbol{\epsilon})_{rr} - \eta_r) \Delta\eta_s + ((\tilde{\mathbf{d}} \cdot \boldsymbol{\epsilon})_{ss} - \eta_s) \Delta\eta_r) \tilde{e}_{rrss}. \quad (107)$$

Using this symmetrization is possible to reabsorb all the first addend inside the second in eq. (104) redefining the one and two electronic integrals as follows:

$$\sum_r \langle \text{HF}, 0 | [\tilde{E}_{rr}(b - b^\dagger), H_{SC}], E_{pq}] | \text{HF}, 0 \rangle \Delta\eta_r = \frac{\lambda}{\sqrt{2\omega}} \langle \text{HF} | [H_e^\#, E_{pq}] | \text{HF} \rangle \quad (108)$$

where the new electronic-like Hamiltonian $H_{el}^\#$ is

$$H_e^\# = \sum_{pq} \tilde{h}_{pq}^\# \tilde{E}_{pq} + \frac{1}{2} \sum_{pqrs} \tilde{g}_{pqrs}^\# \tilde{e}_{pqrs} \quad (109)$$

with

$$\tilde{h}_{pq}^\# = \tilde{h}_{pq}^c (\Delta\eta_p - \Delta\eta_q) - 2\omega((\tilde{\mathbf{d}} \cdot \boldsymbol{\epsilon})_{pp} - \eta_p) \Delta\eta_p \delta_{pq}, \quad (110)$$

$$\tilde{g}_{pqrs}^\# = \tilde{g}_{pqrs}^c (\Delta\eta_p - \Delta\eta_q + \Delta\eta_r - \Delta\eta_s) - 2\omega(((\tilde{\mathbf{d}} \cdot \boldsymbol{\epsilon})_{pp} - \eta_p) \Delta\eta_r + ((\tilde{\mathbf{d}} \cdot \boldsymbol{\epsilon})_{rr} - \eta_r) \Delta\eta_p) \delta_{pq} \delta_{rs}. \quad (111)$$

Finally, we can substitute eq. (108) in eq. (102) and obtain

$$(\mathbf{E}^{\kappa\eta}\Delta\boldsymbol{\eta})_{pq} = \frac{\lambda^2}{\omega} \langle \text{HF} | [H_e^\#, E_{pq}] | \text{HF} \rangle \quad (112)$$

in which we recognise the κ -gradient calculated with the transformed integrals $\tilde{h}_{pq}^\#$ and $\tilde{g}_{pqrs}^\#$ transformed back to the canonical basis:

$$(\mathbf{E}^{\kappa\eta}\Delta\boldsymbol{\eta})_{pq} = \frac{\lambda^2}{2\omega} f_{pq}^\kappa(h_{pq}^\#, g_{pqrs}^\#) \quad (113)$$

where

$$h_{pq}^\# = \sum_{tu} U_{tp} \tilde{h}_{tu}^\# U_{uq}^*, \quad (114)$$

$$g_{pqrs}^\# = \sum_{tuvz} U_{tp} U_{vr} \tilde{g}_{tuvz}^\# U_{uq}^* U_{zs}^*. \quad (115)$$

S5 Algorithms convergence comparison

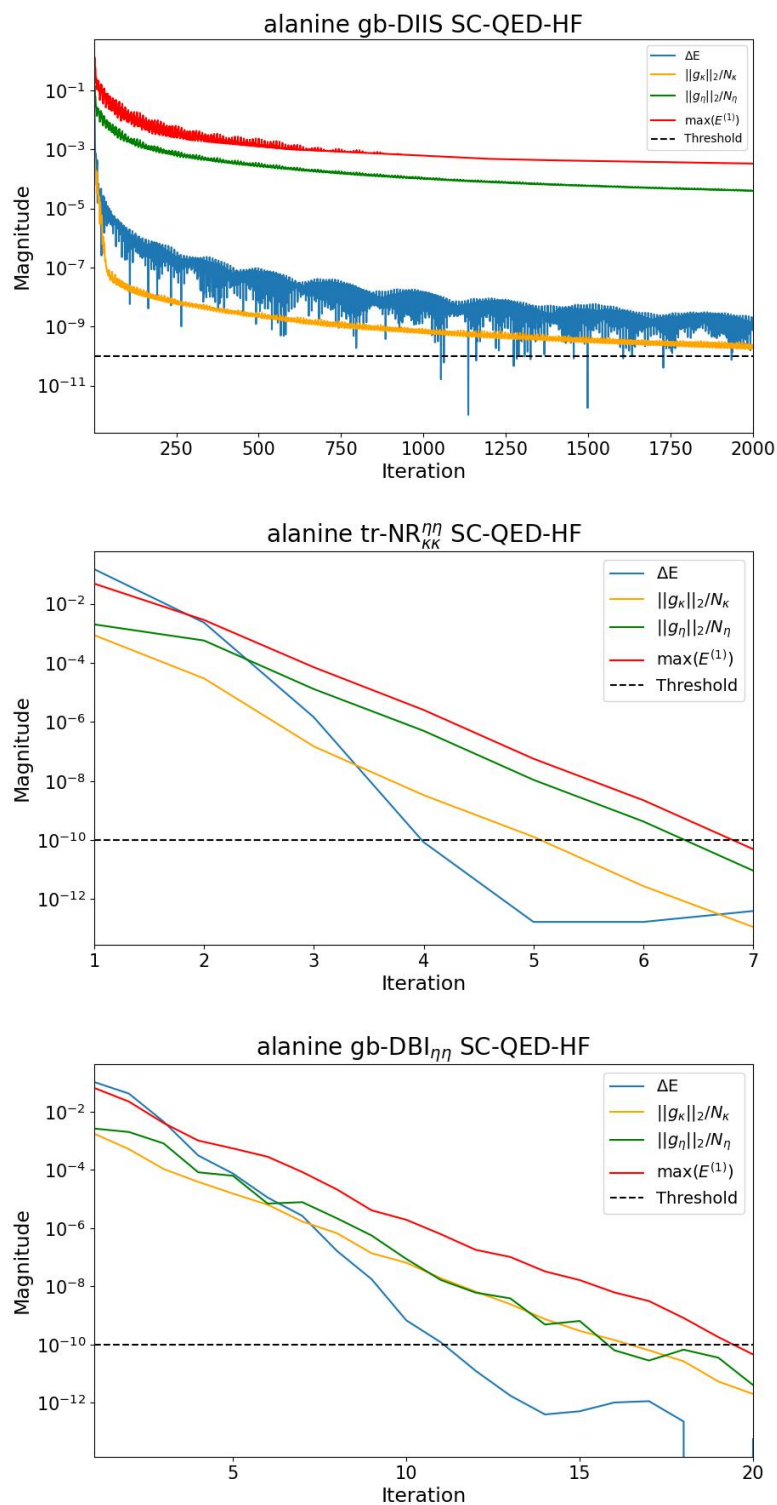


Figure S1: alanine convergence comparison

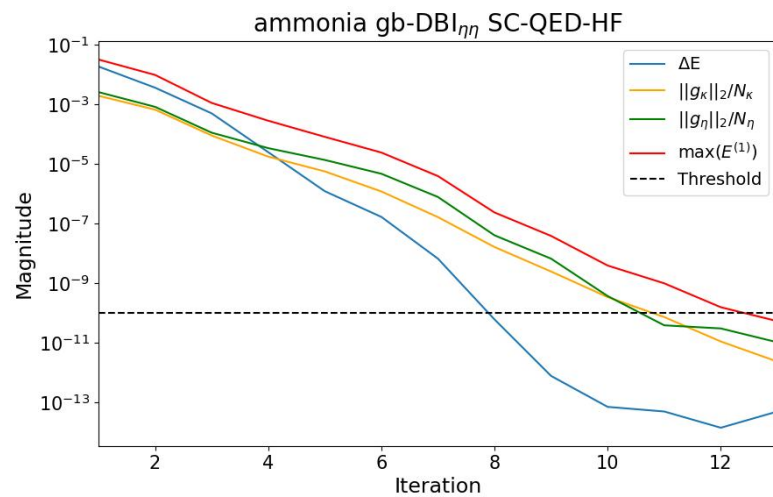
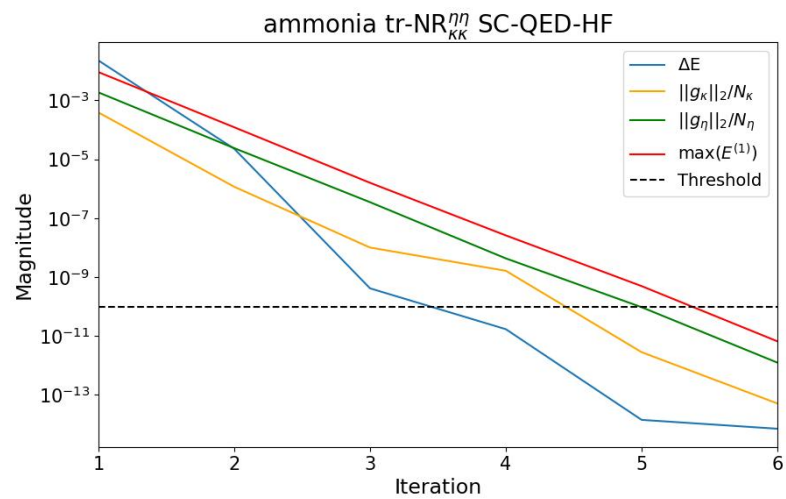
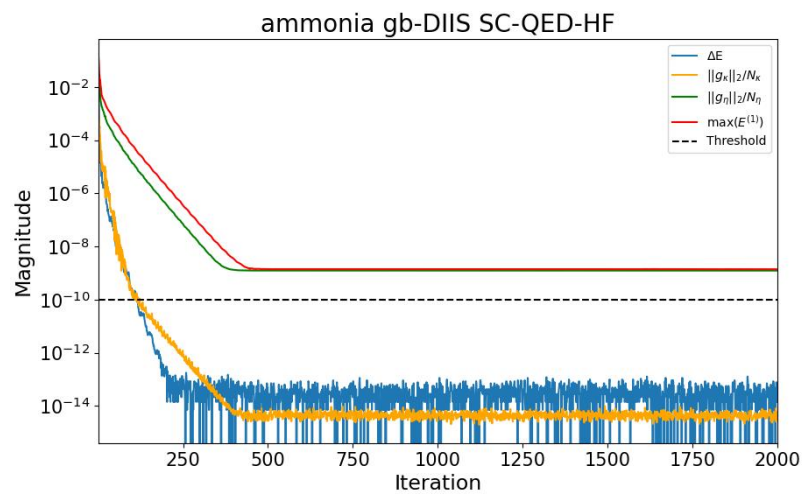


Figure S2: ammonia convergence comparison

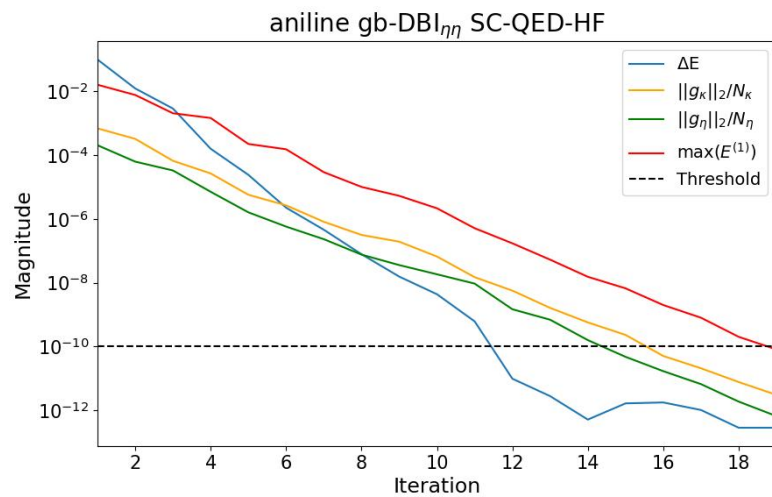
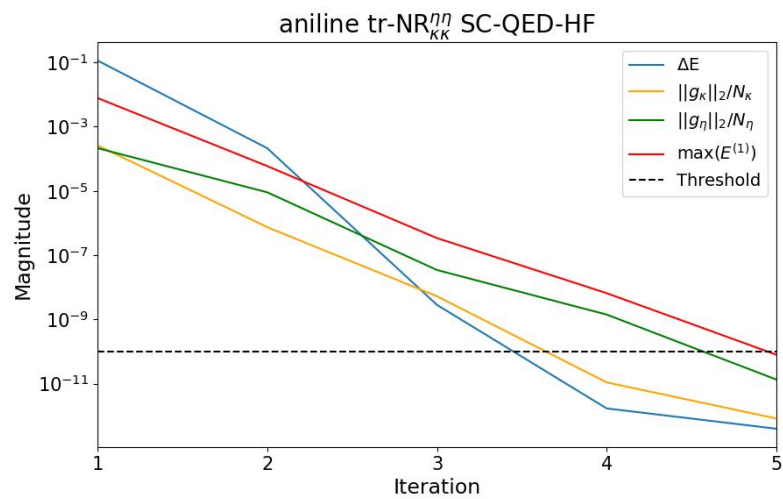
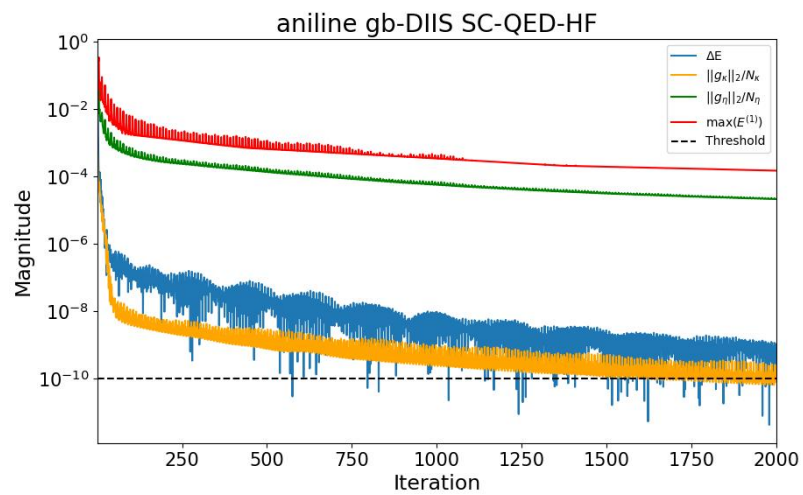


Figure S3: aniline convergence comparison

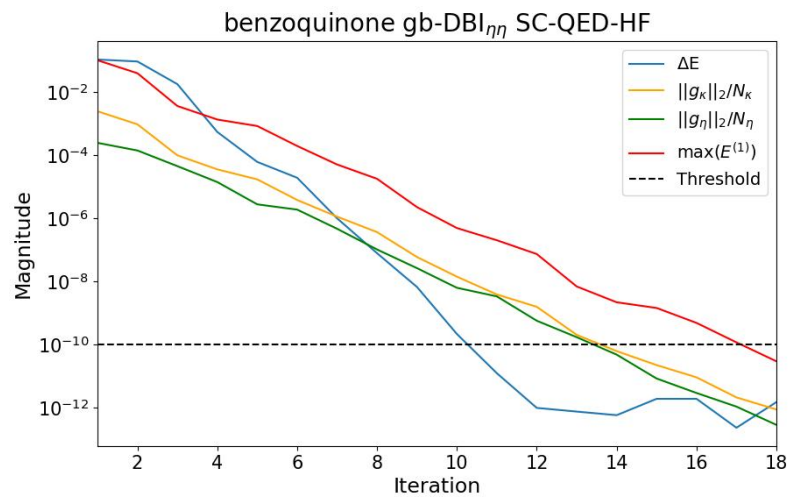
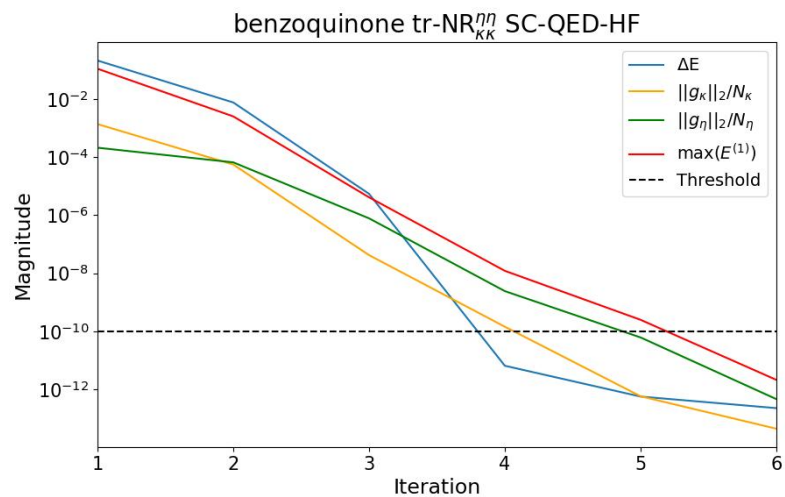
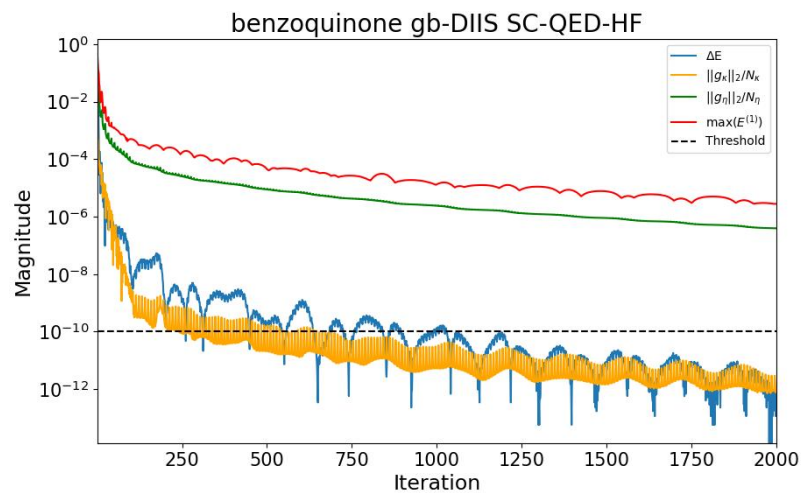


Figure S4: benzoquinone convergence comparison

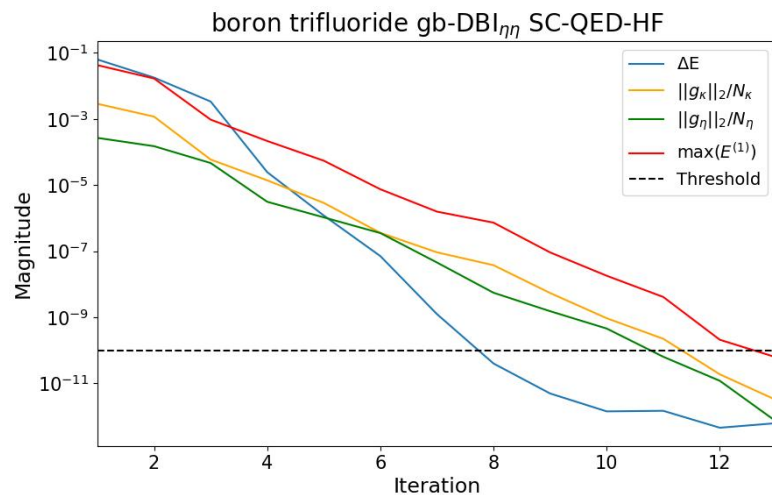
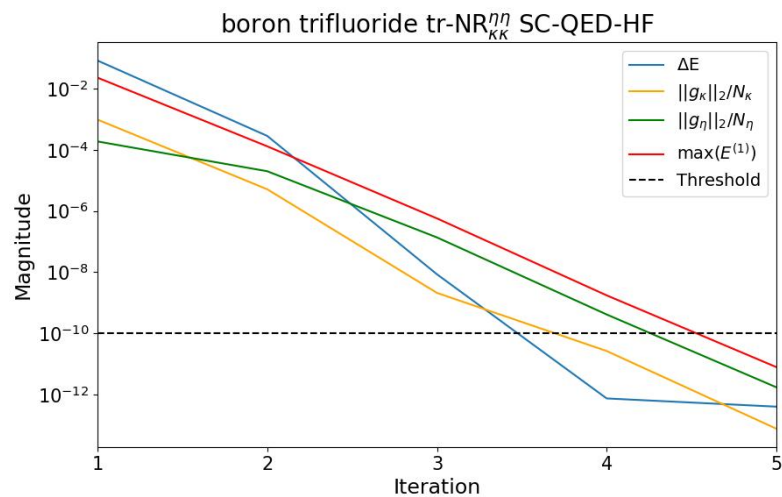
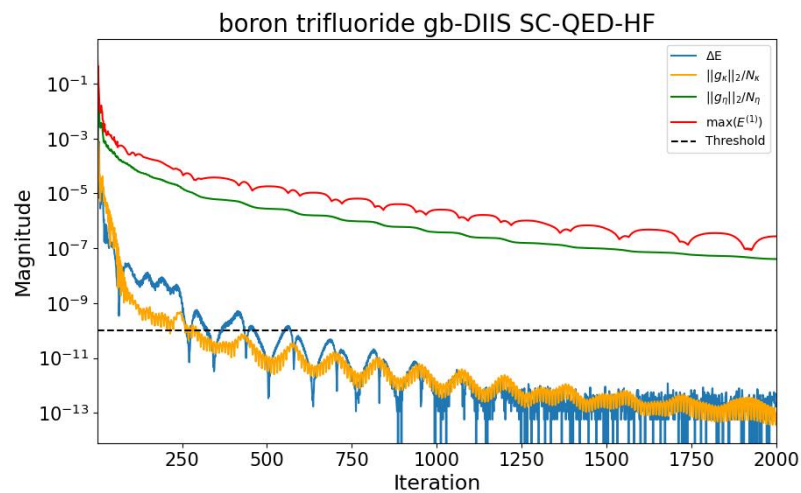


Figure S5: boron trifluoride convergence comparison

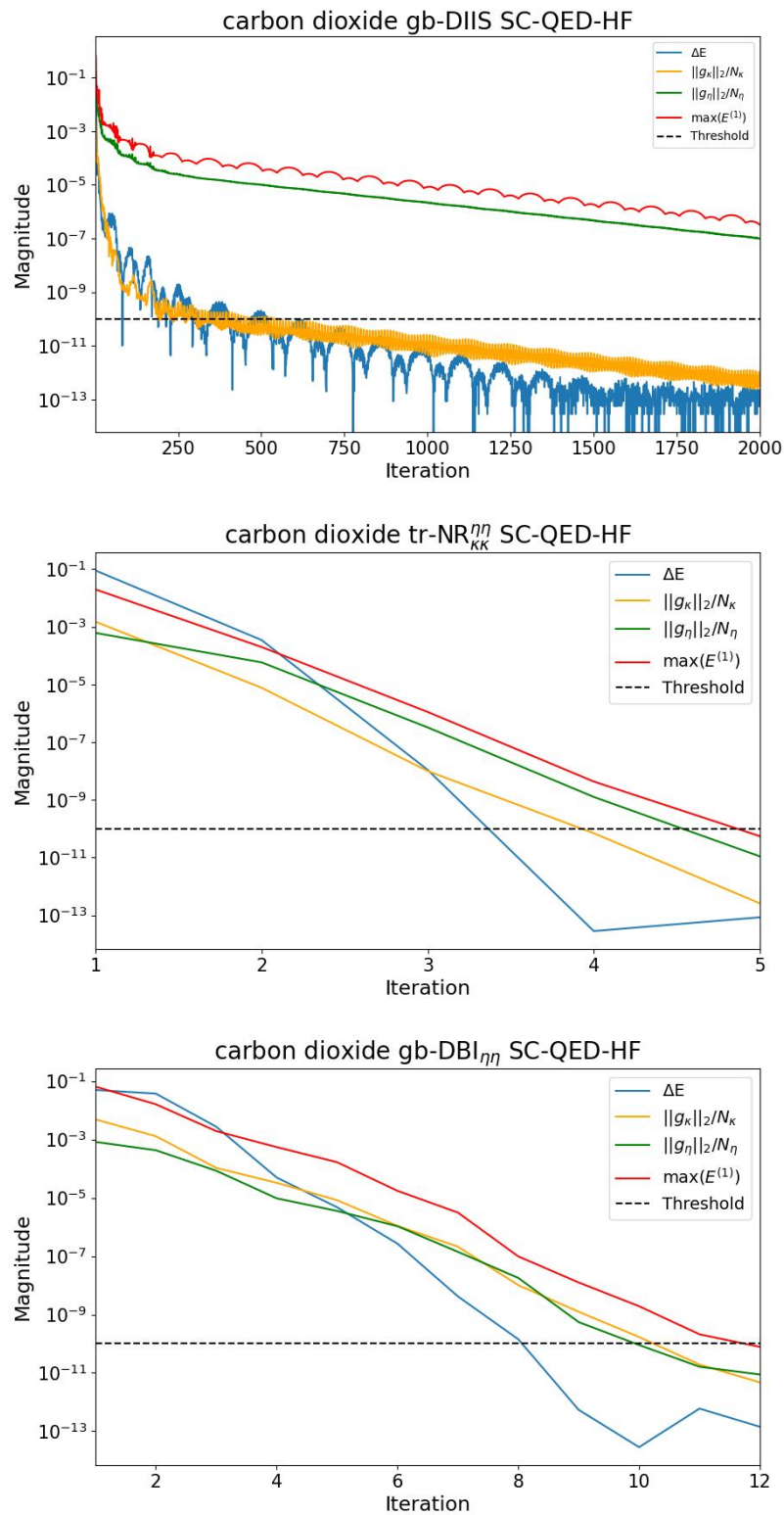


Figure S6: carbon dioxide convergence comparison

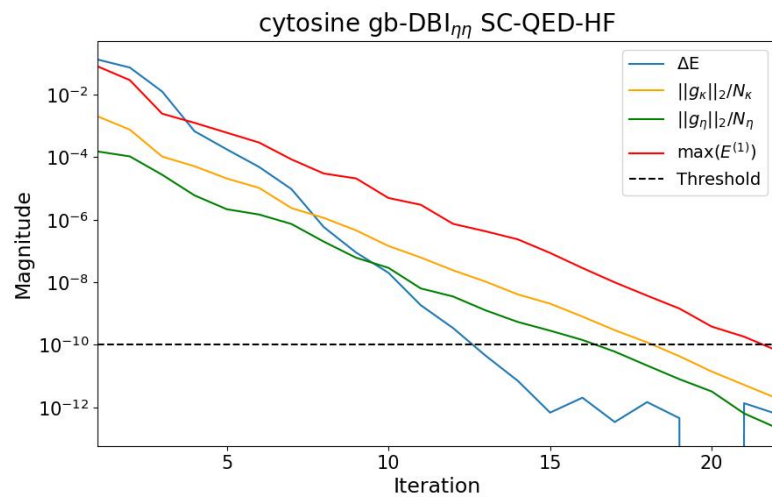
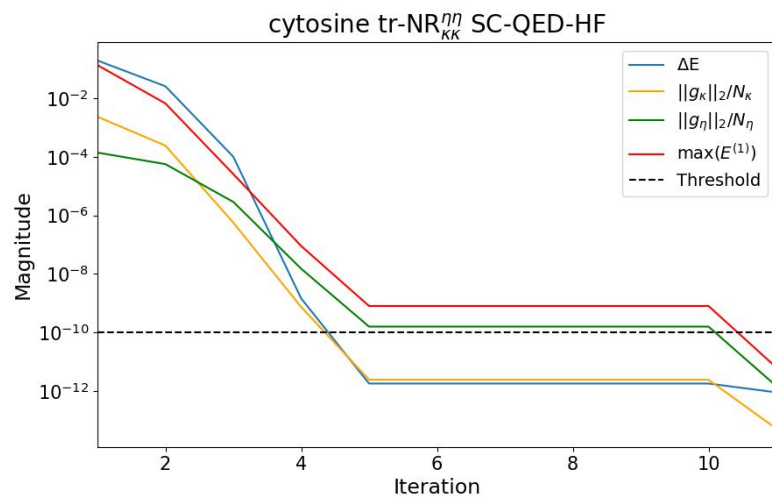
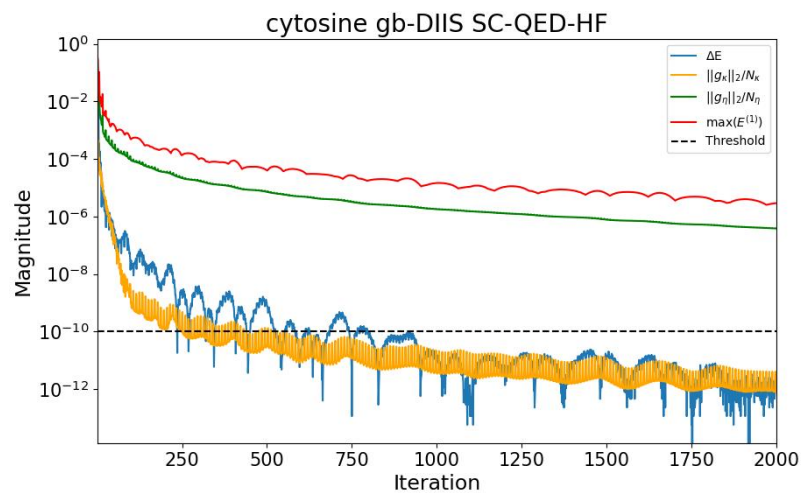


Figure S7: cytosine convergence comparison

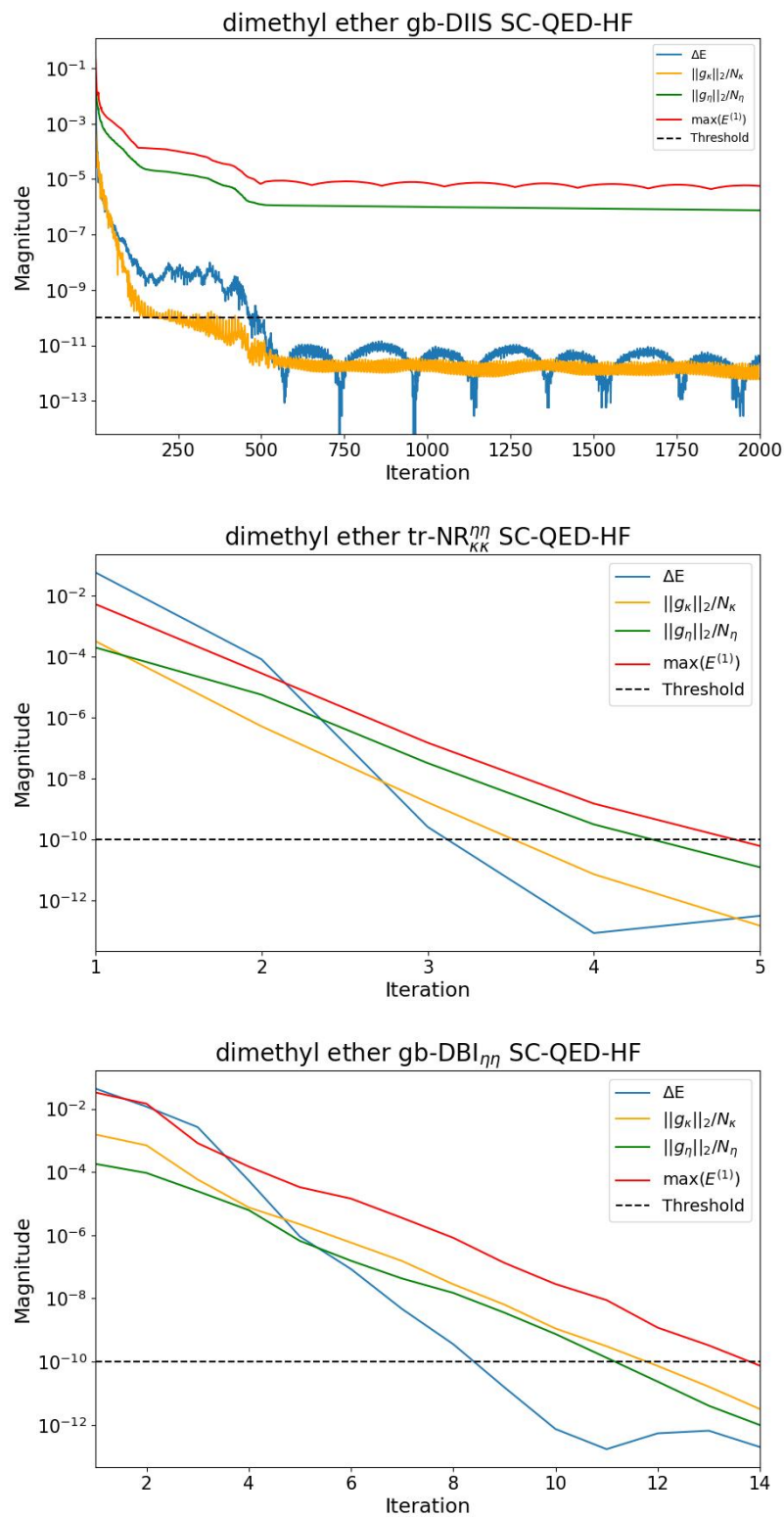


Figure S8: dimethyl ether convergence comparison

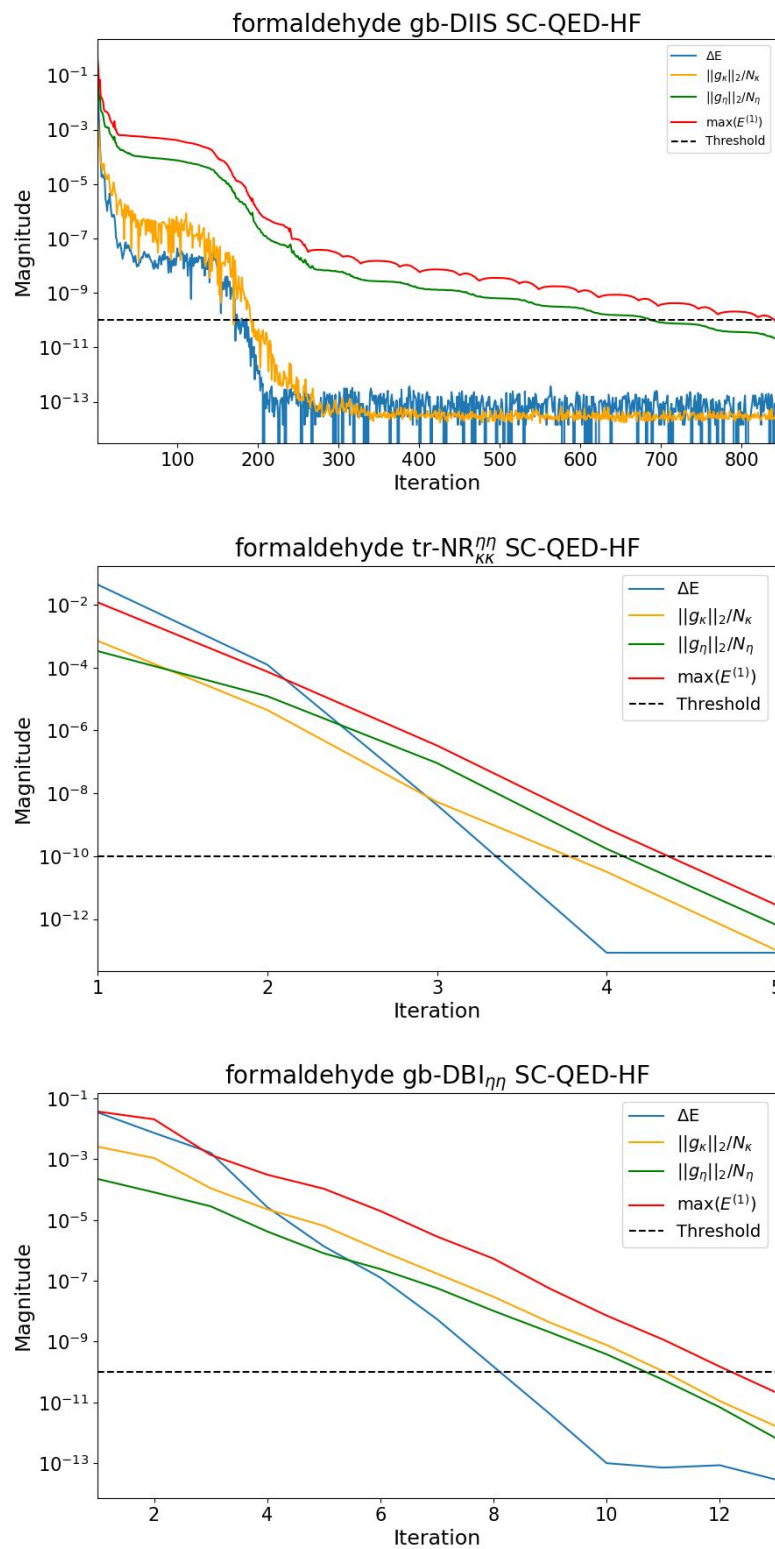


Figure S9: formaldehyde convergence comparison

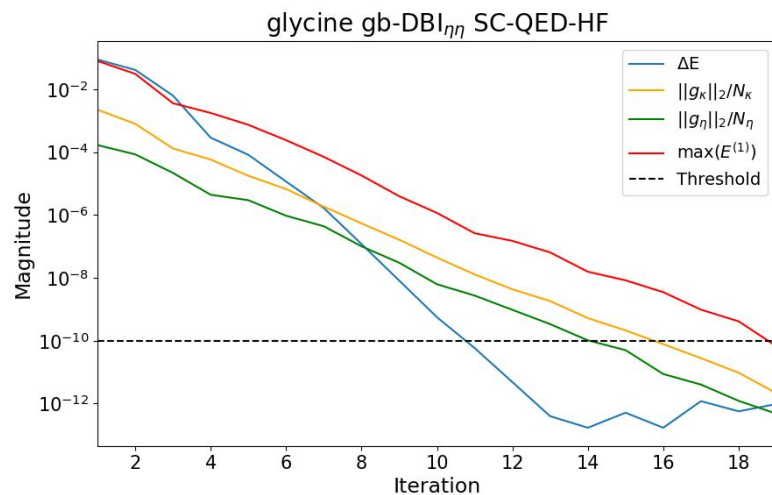
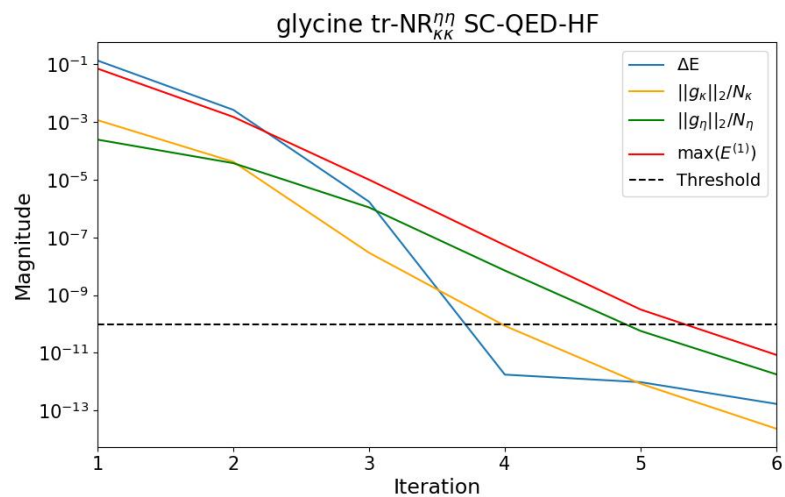
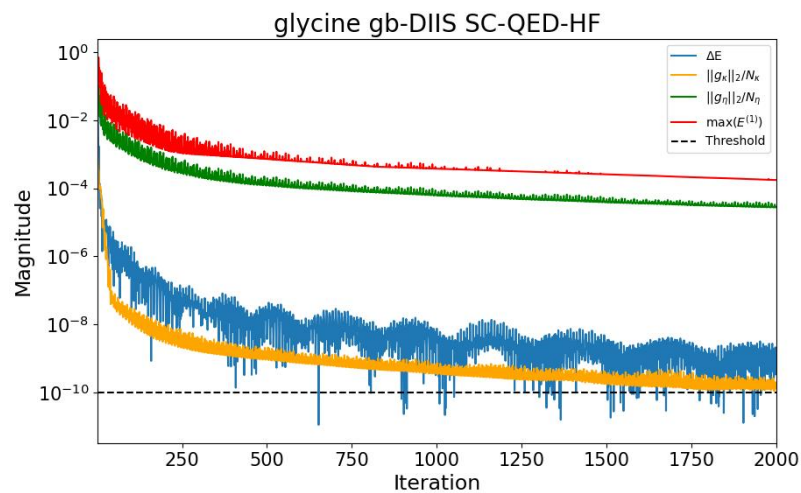


Figure S10: glycine convergence comparison

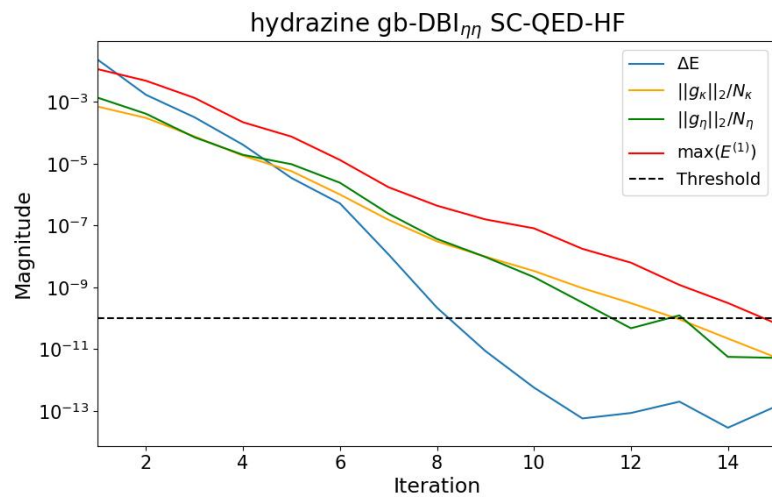
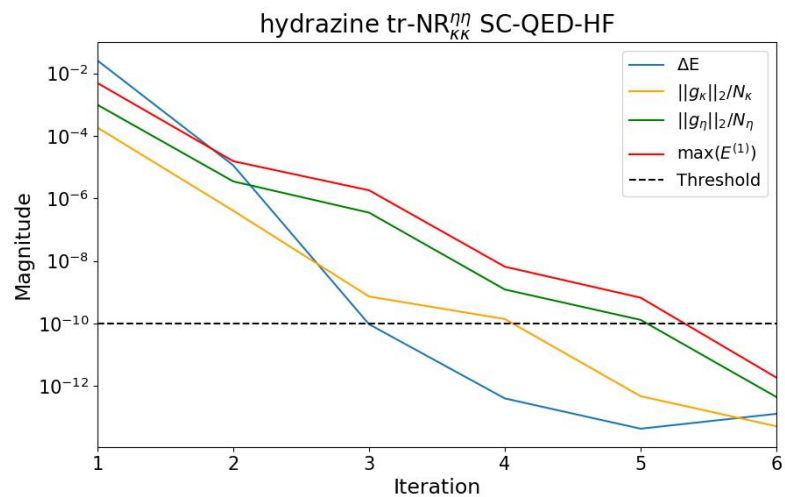
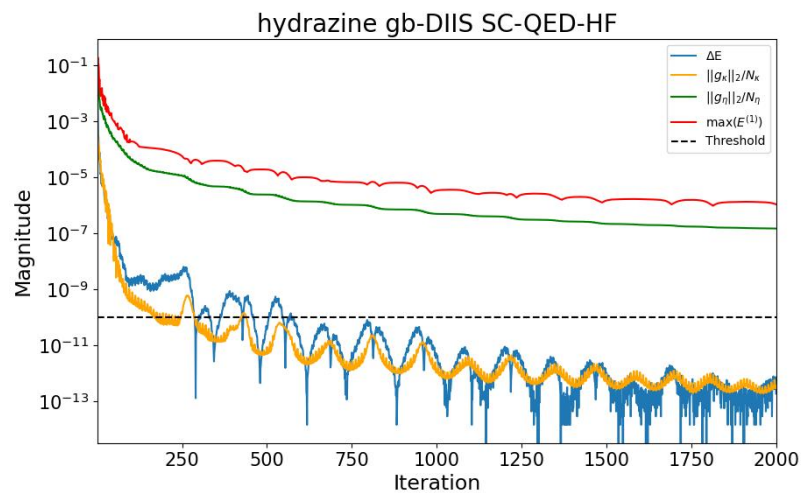


Figure S11: hydrazine convergence comparison

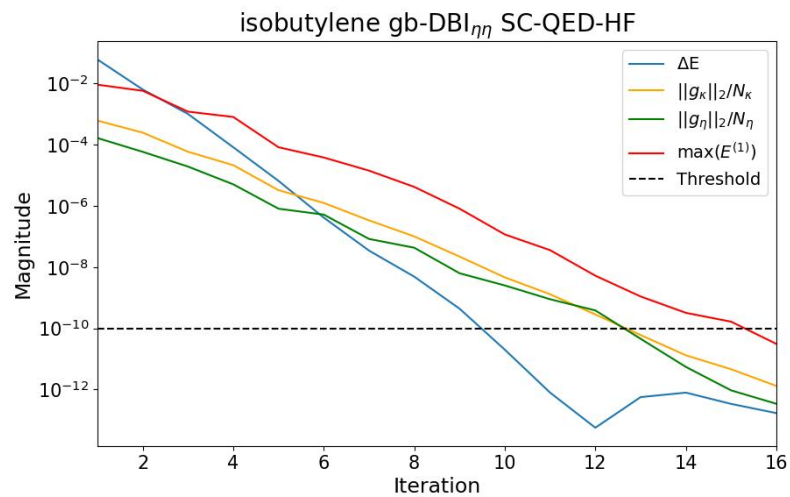
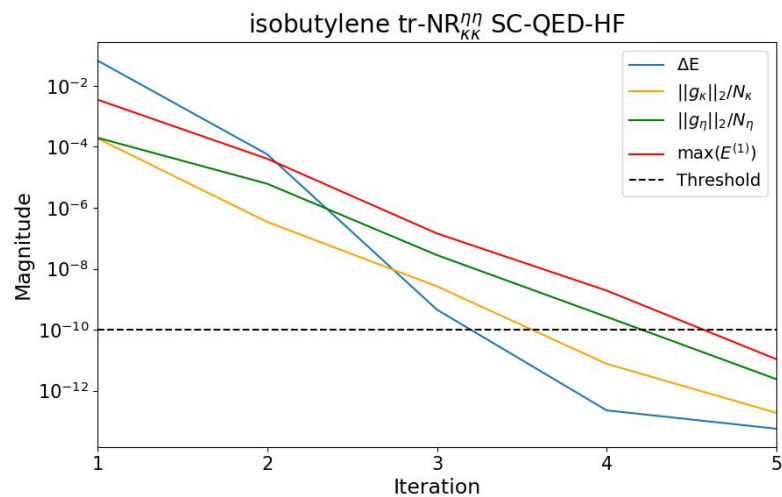
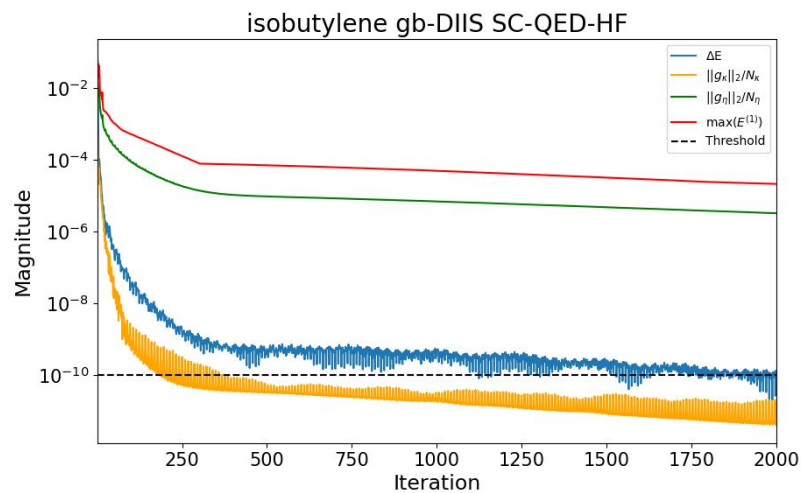


Figure S12: isobutylene convergence comparison

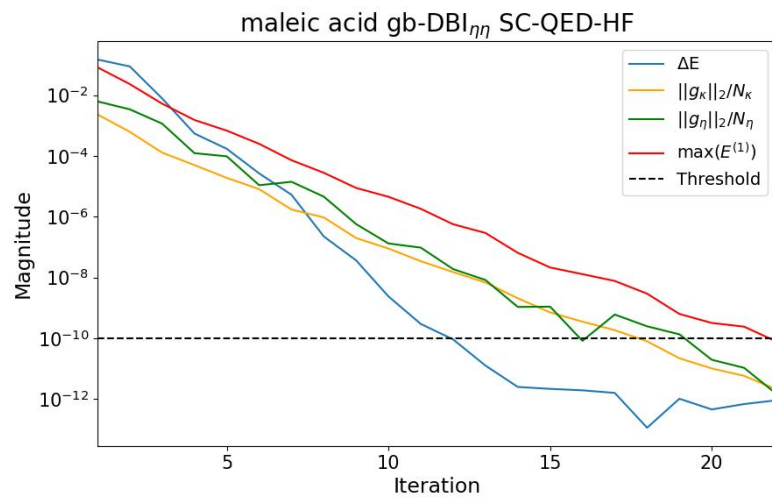
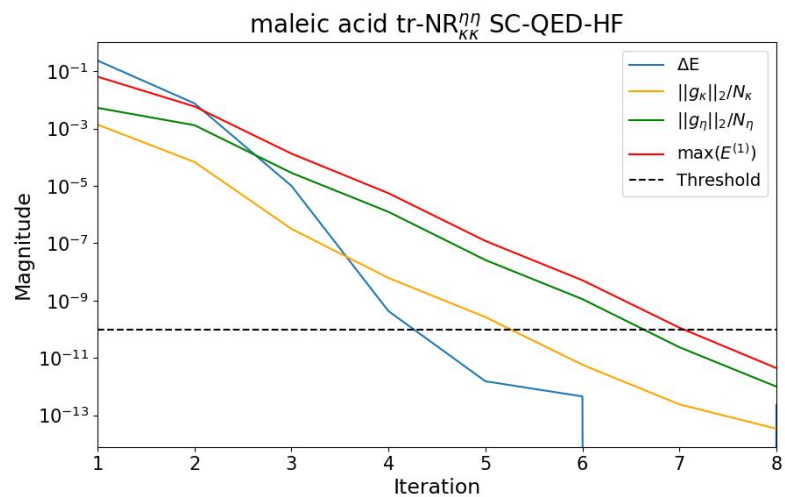
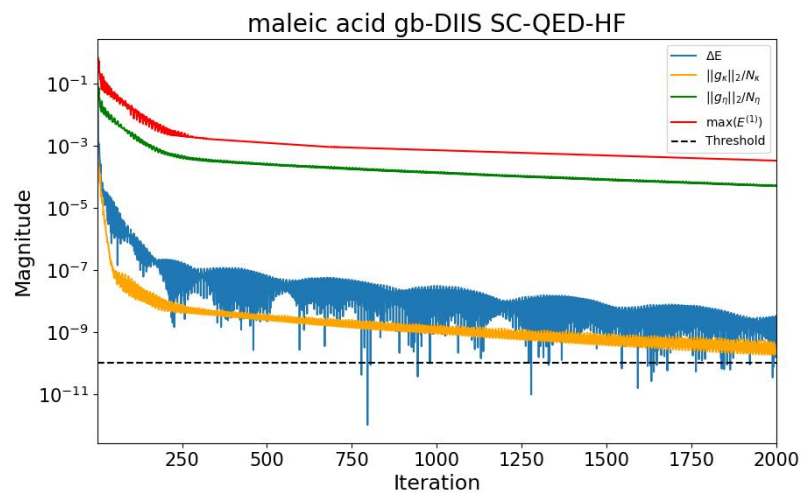


Figure S13: maleic acid convergence comparison

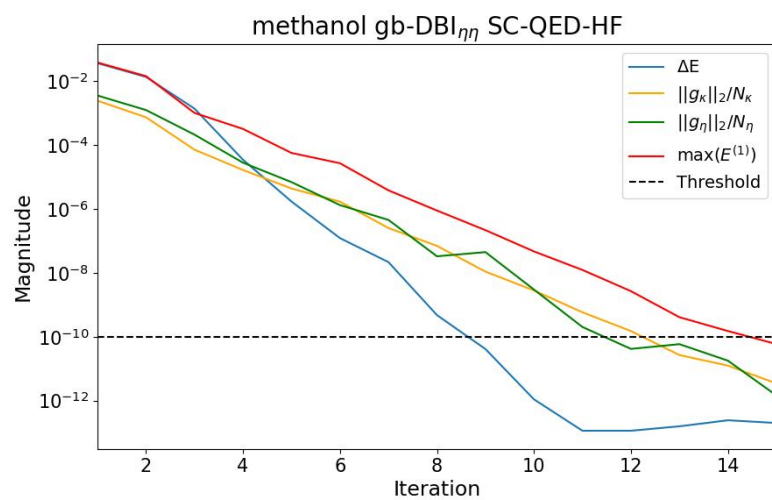
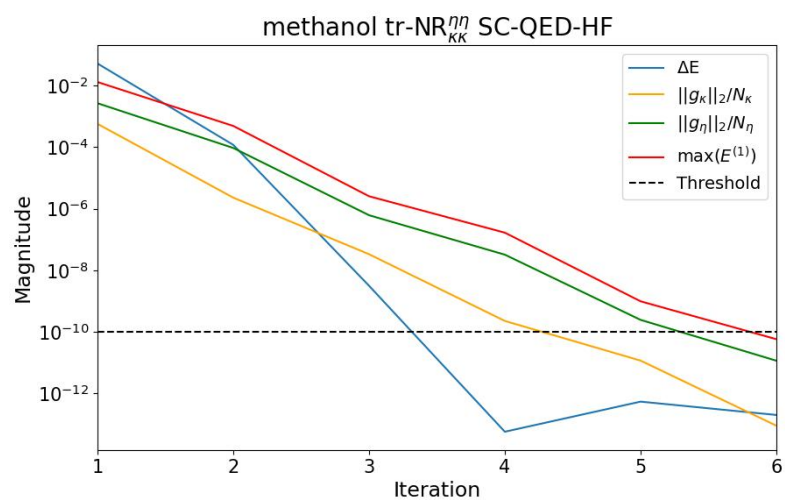
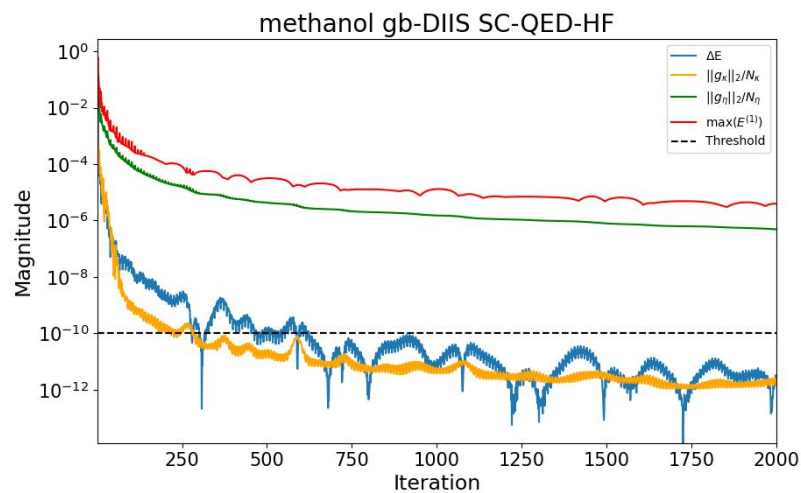


Figure S14: methanol convergence comparison

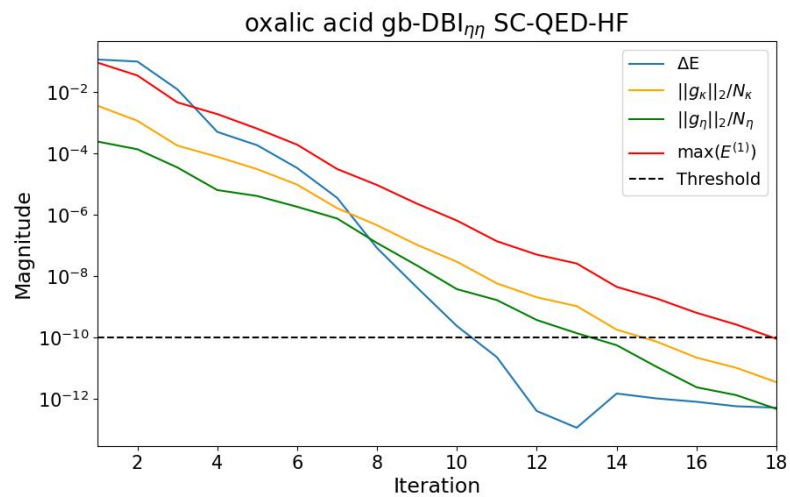
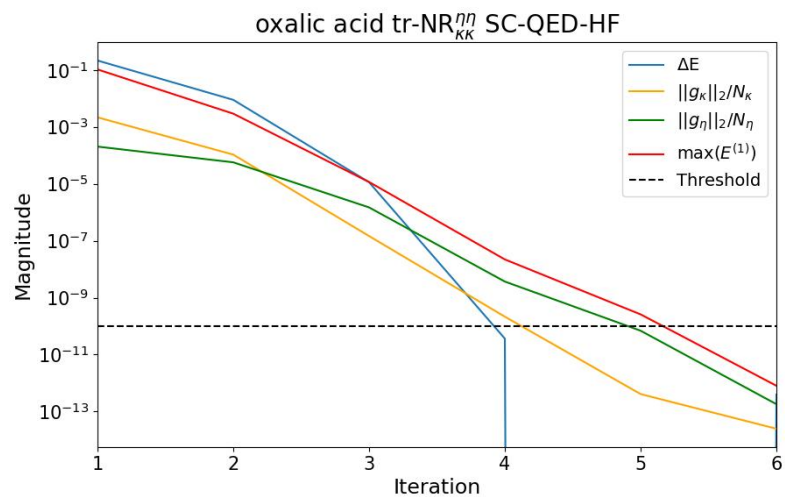
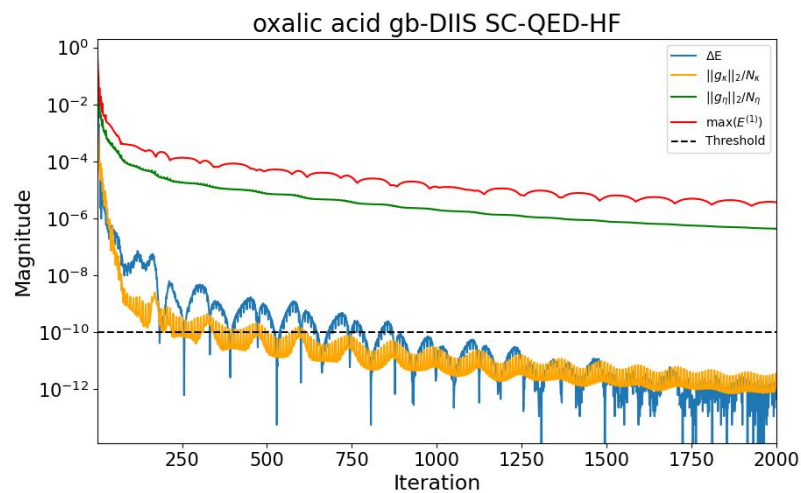


Figure S15: oxalic acid convergence comparison

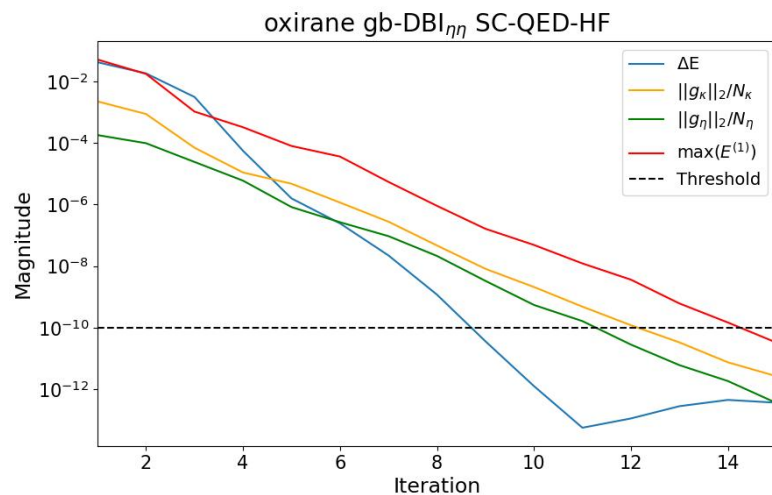
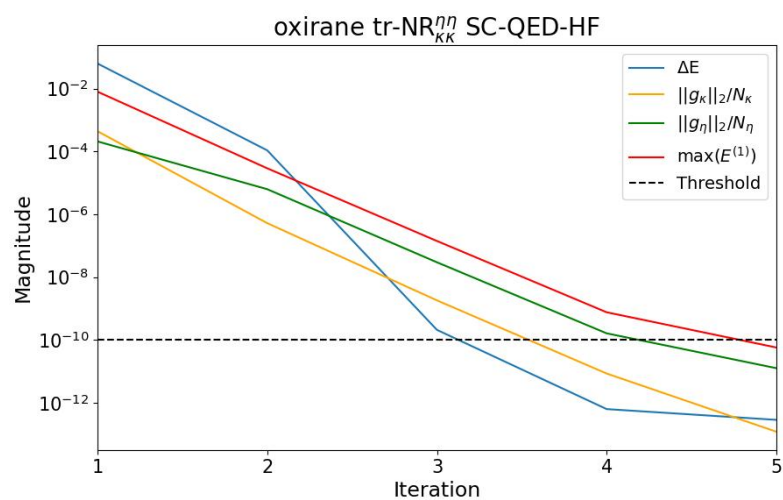
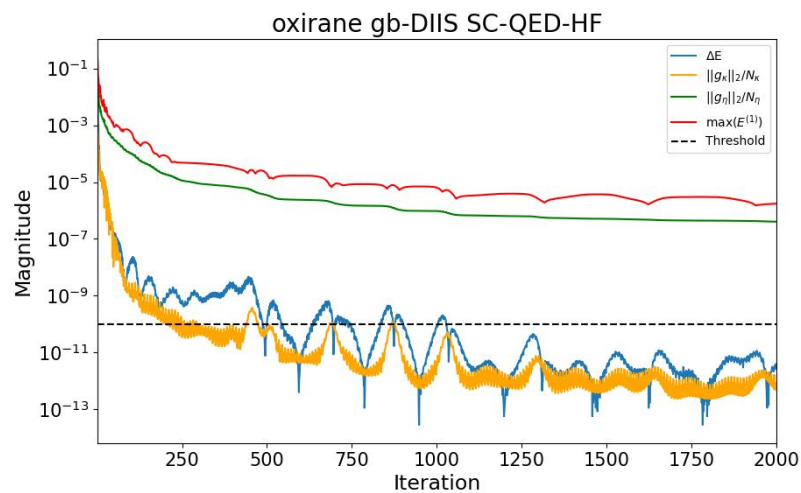


Figure S16: oxirane convergence comparison

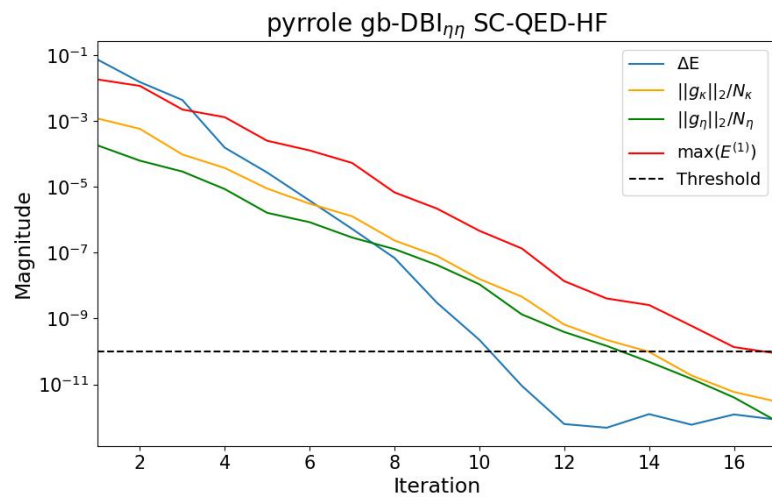
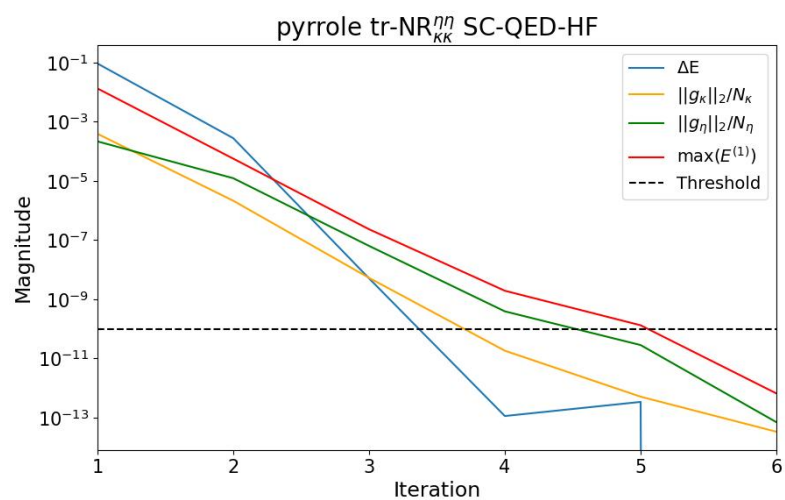
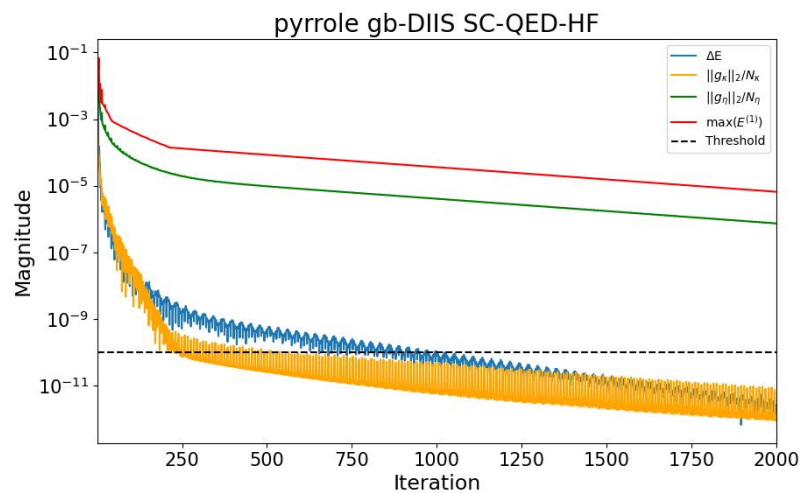


Figure S17: pyrrole convergence comparison

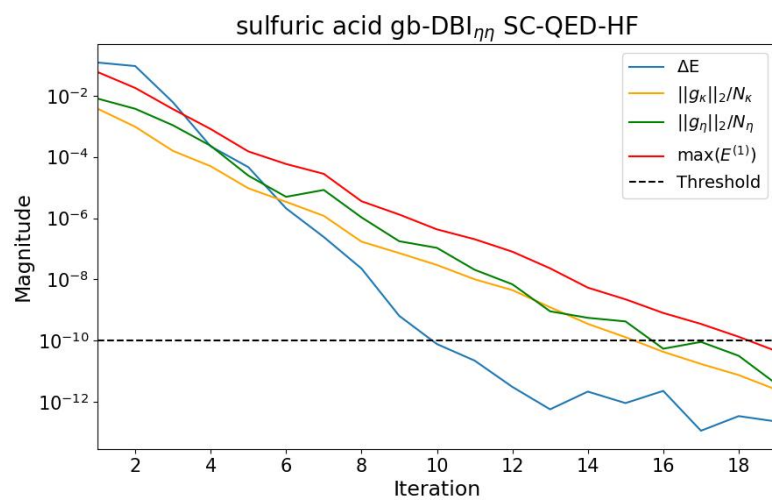
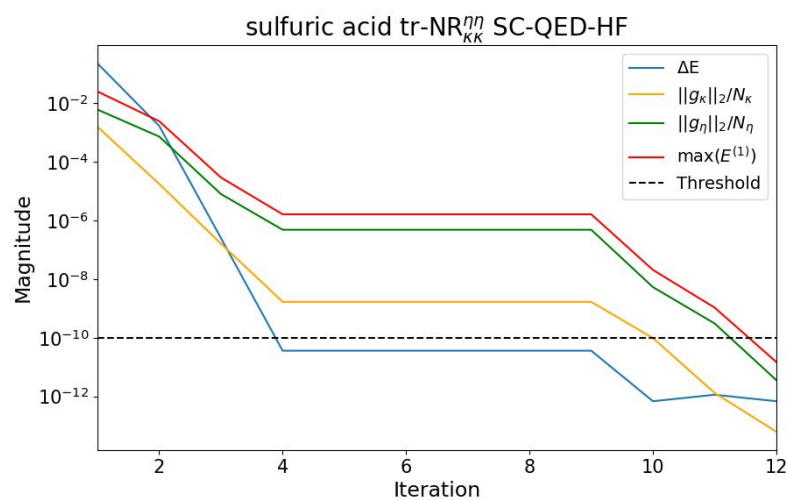
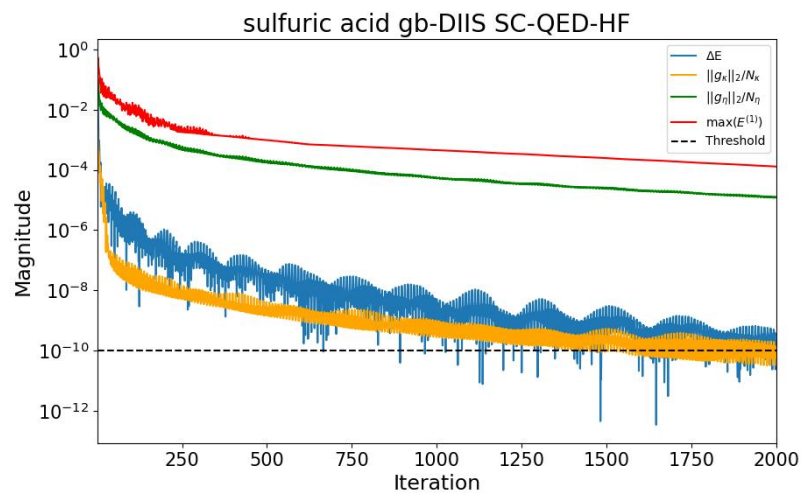


Figure S18: sulfuric acid convergence comparison

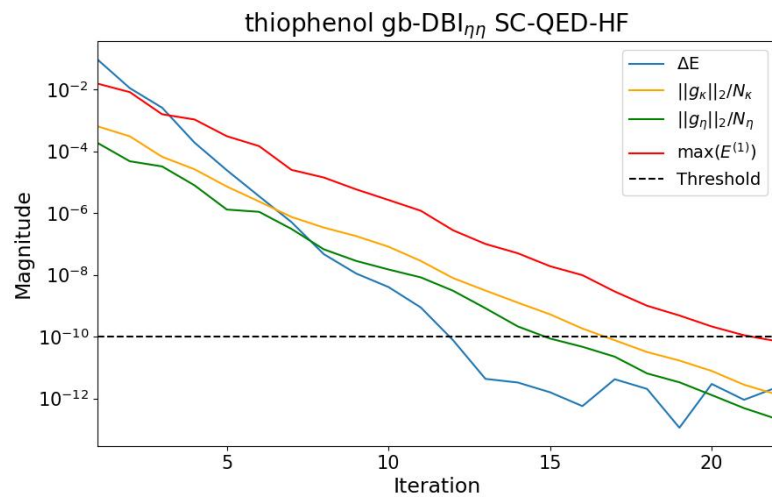
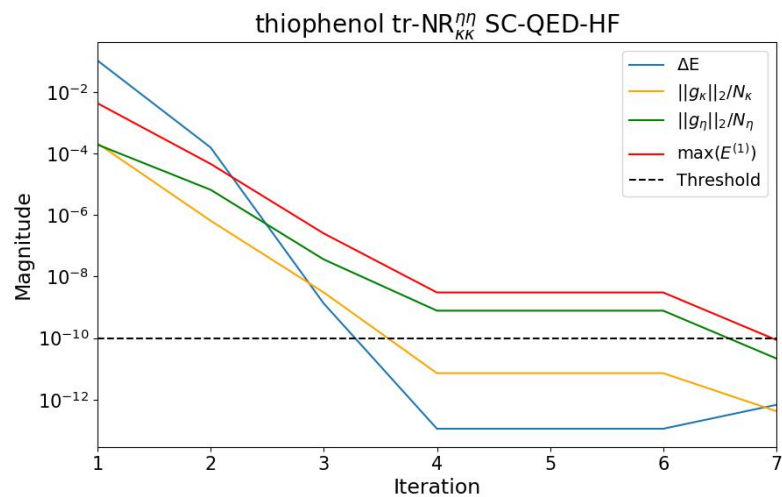
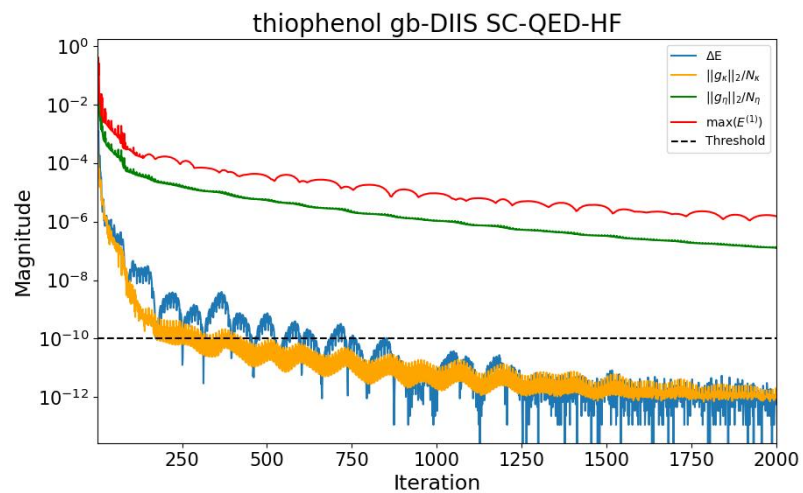


Figure S19: thiophenol convergence comparison

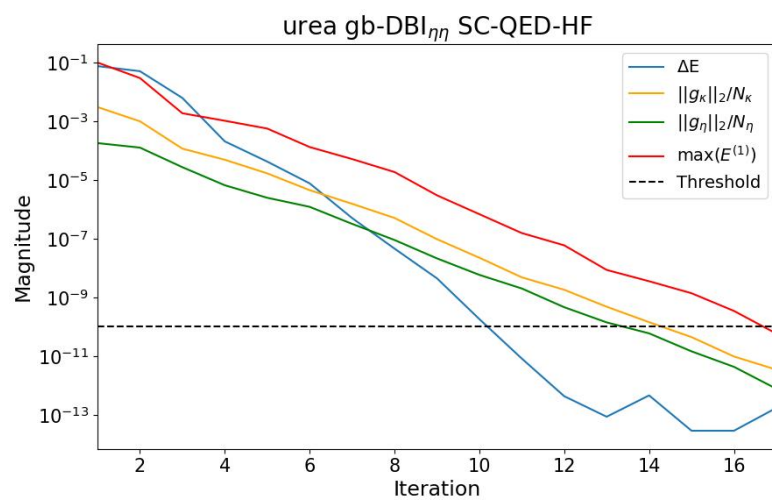
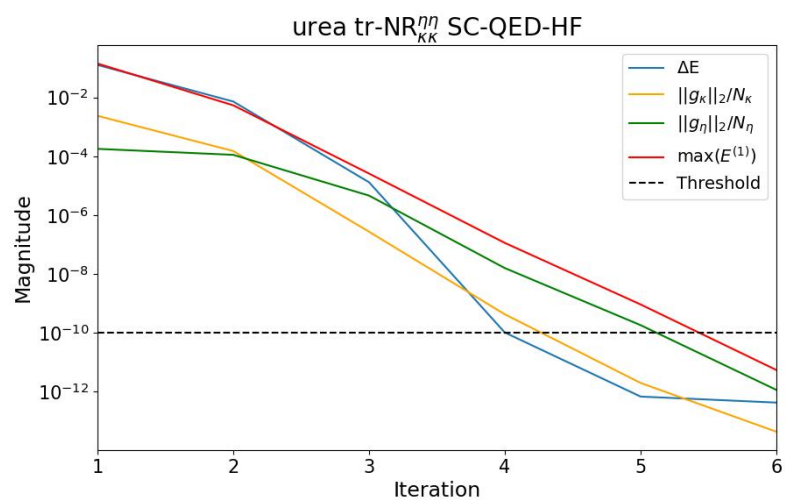
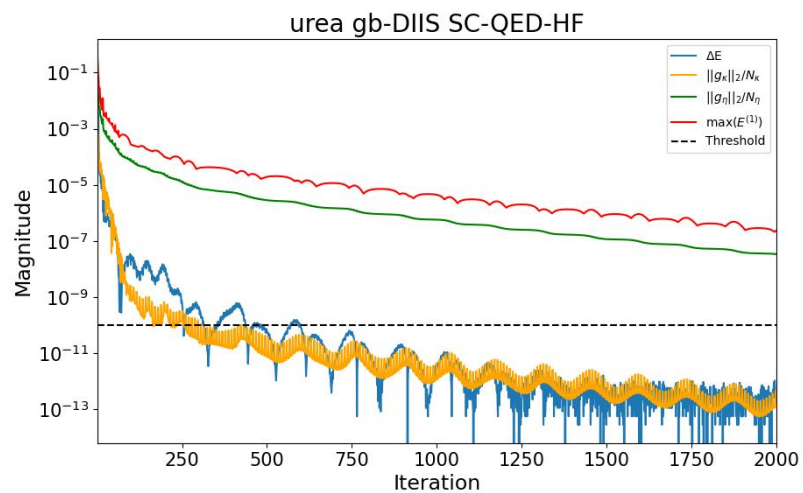


Figure S20: urea convergence comparison

S6 Hessian blocks analysis

The heat map representations of the κ - κ and η - η Hessian blocks are reported. The η - η Hessian blocks turn to be highly non-diagonal.

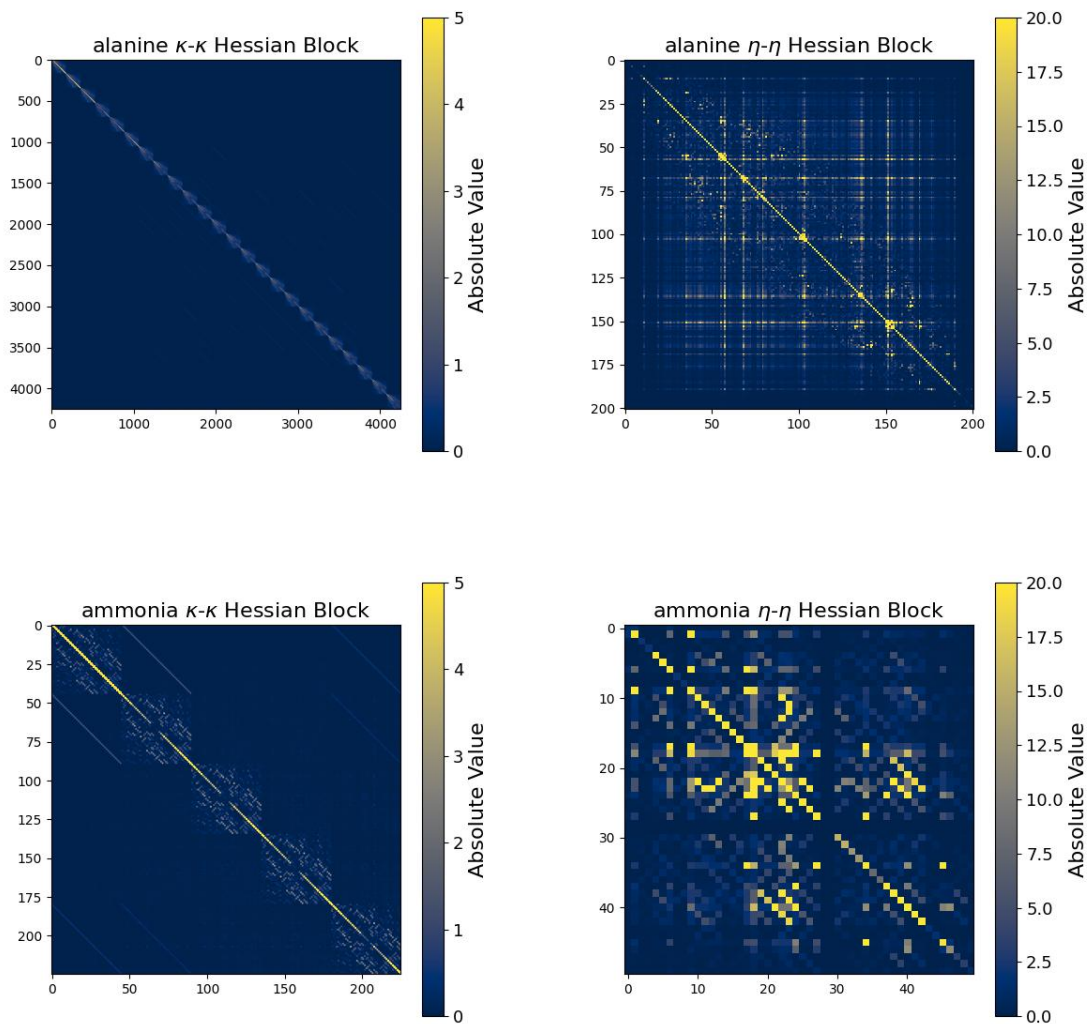


Figure S21: κ - κ and η - η Hessian heat map representations (part 1)

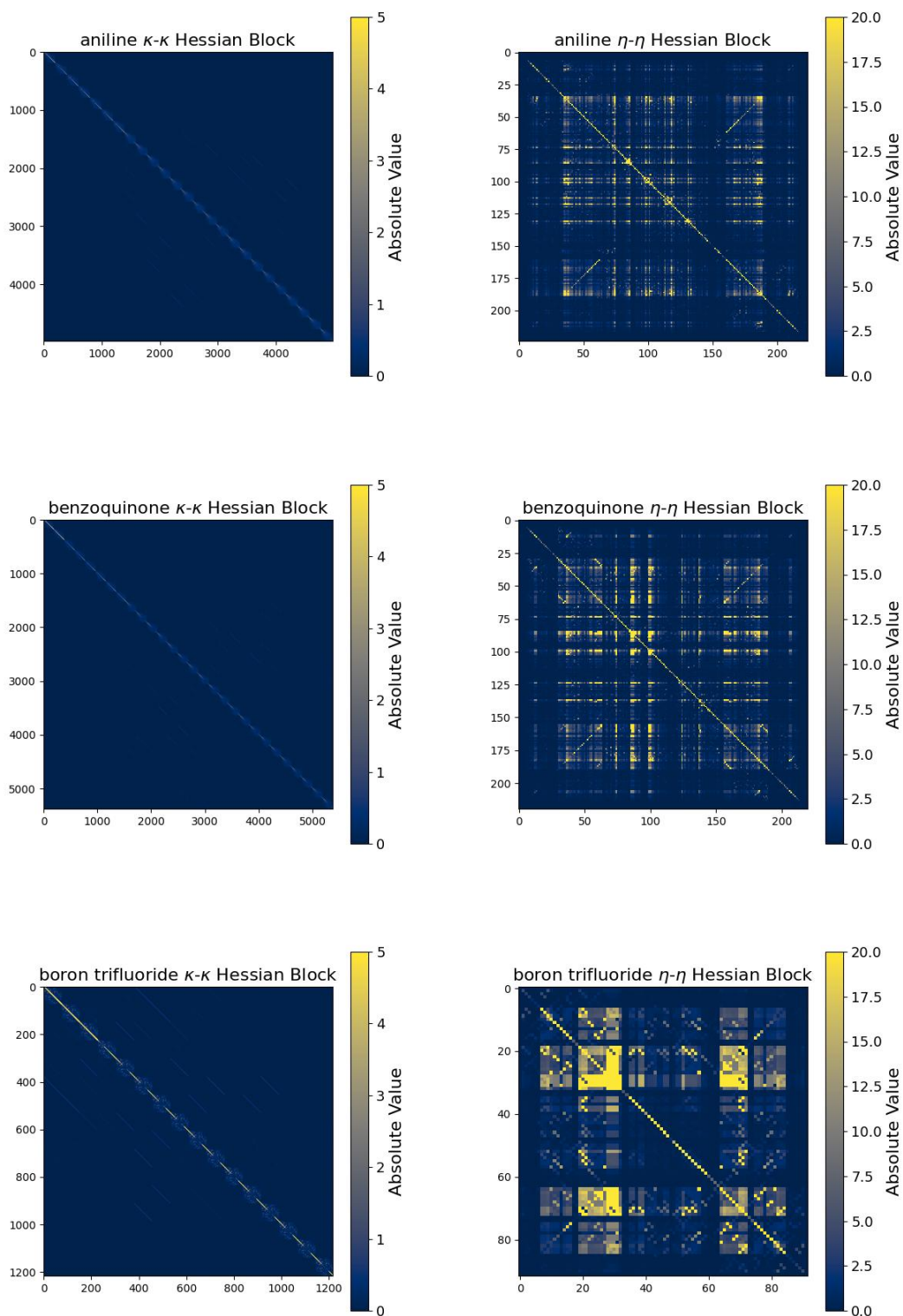


Figure S22: κ - κ and η - η Hessian heat map representations (part 2)

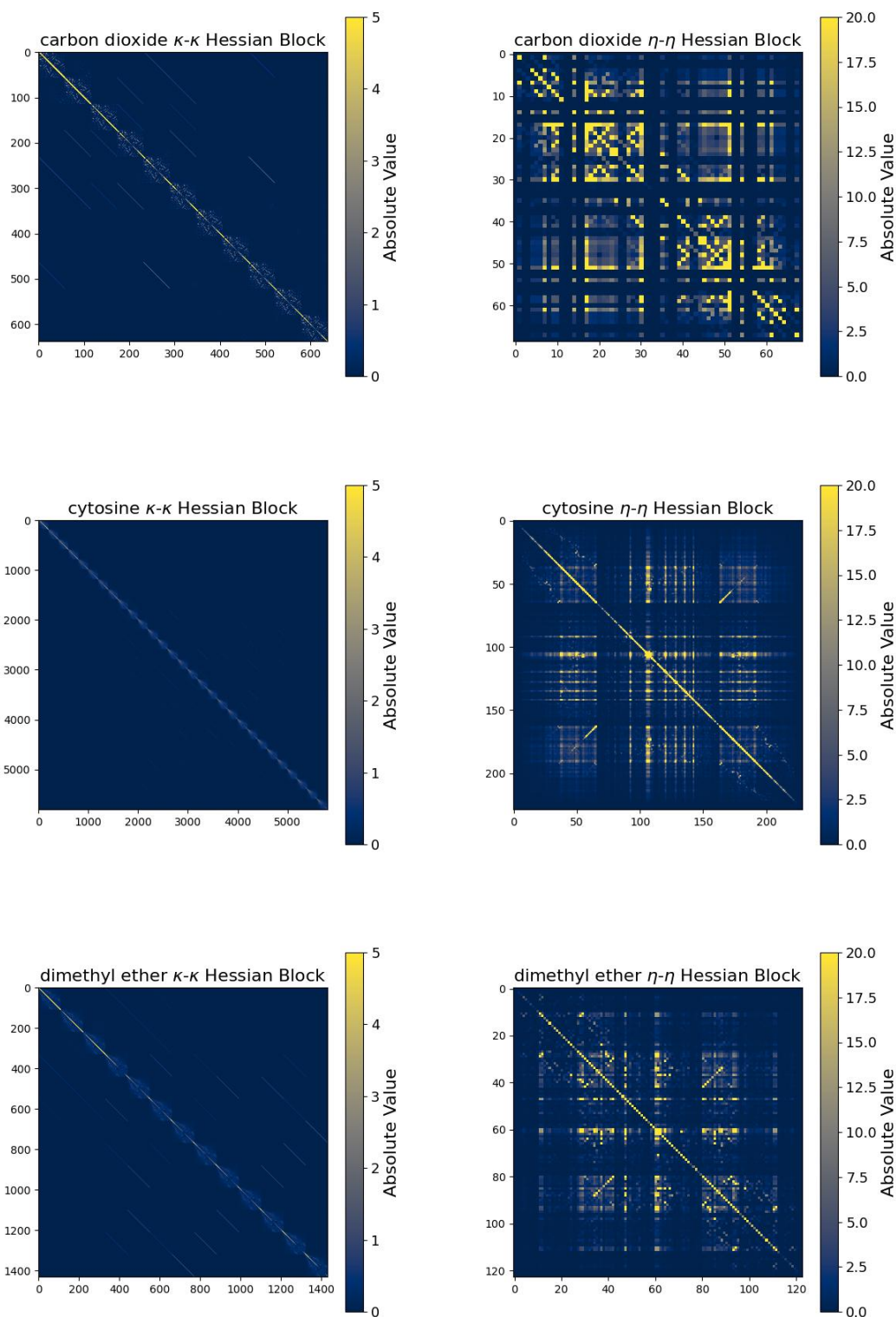


Figure S23: $\kappa\text{-}\kappa$ and $\eta\text{-}\eta$ Hessien heat map representations (part 3)

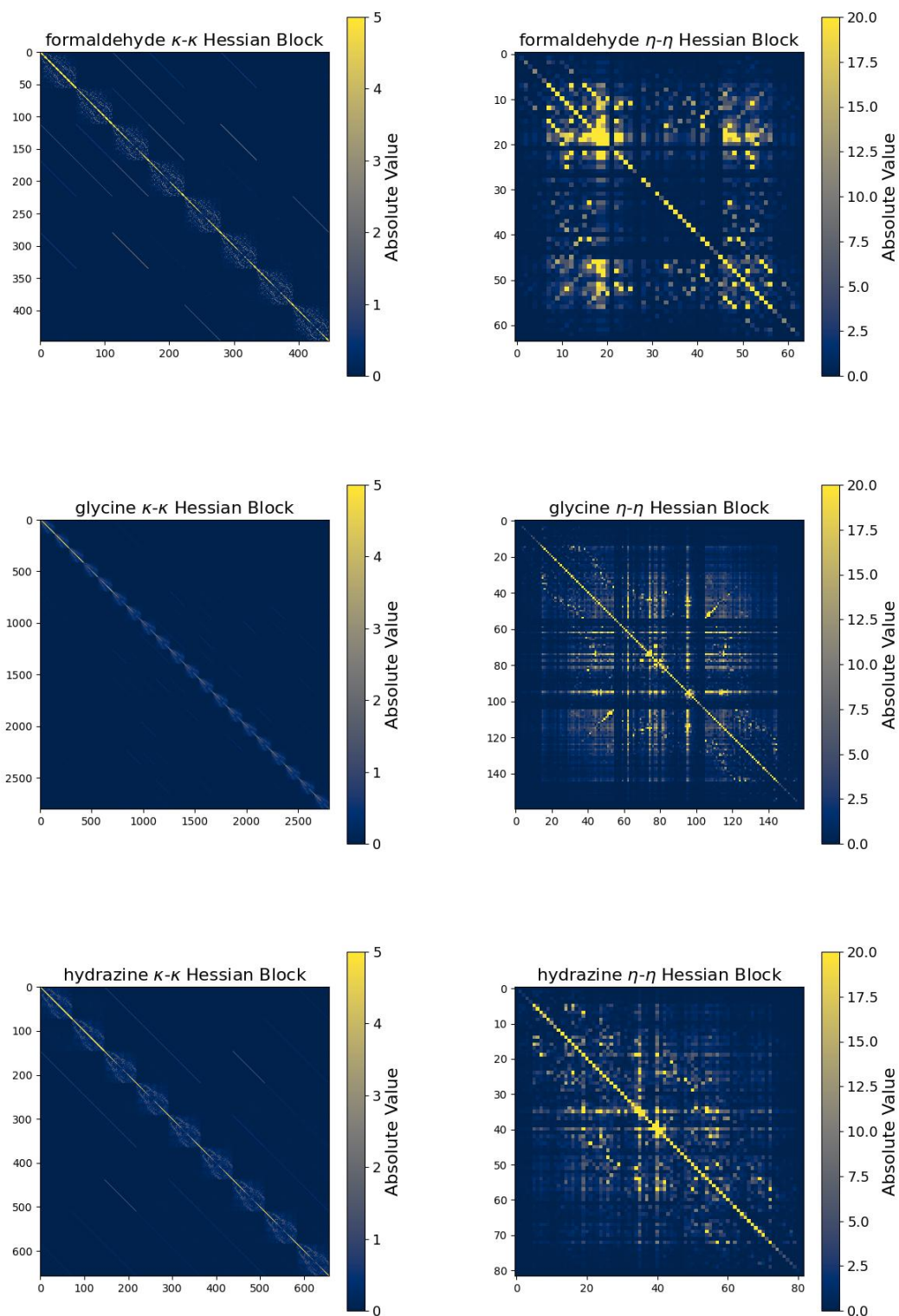


Figure S24: $\kappa\text{-}\kappa$ and $\eta\text{-}\eta$ Hessien heat map representations (part 4)

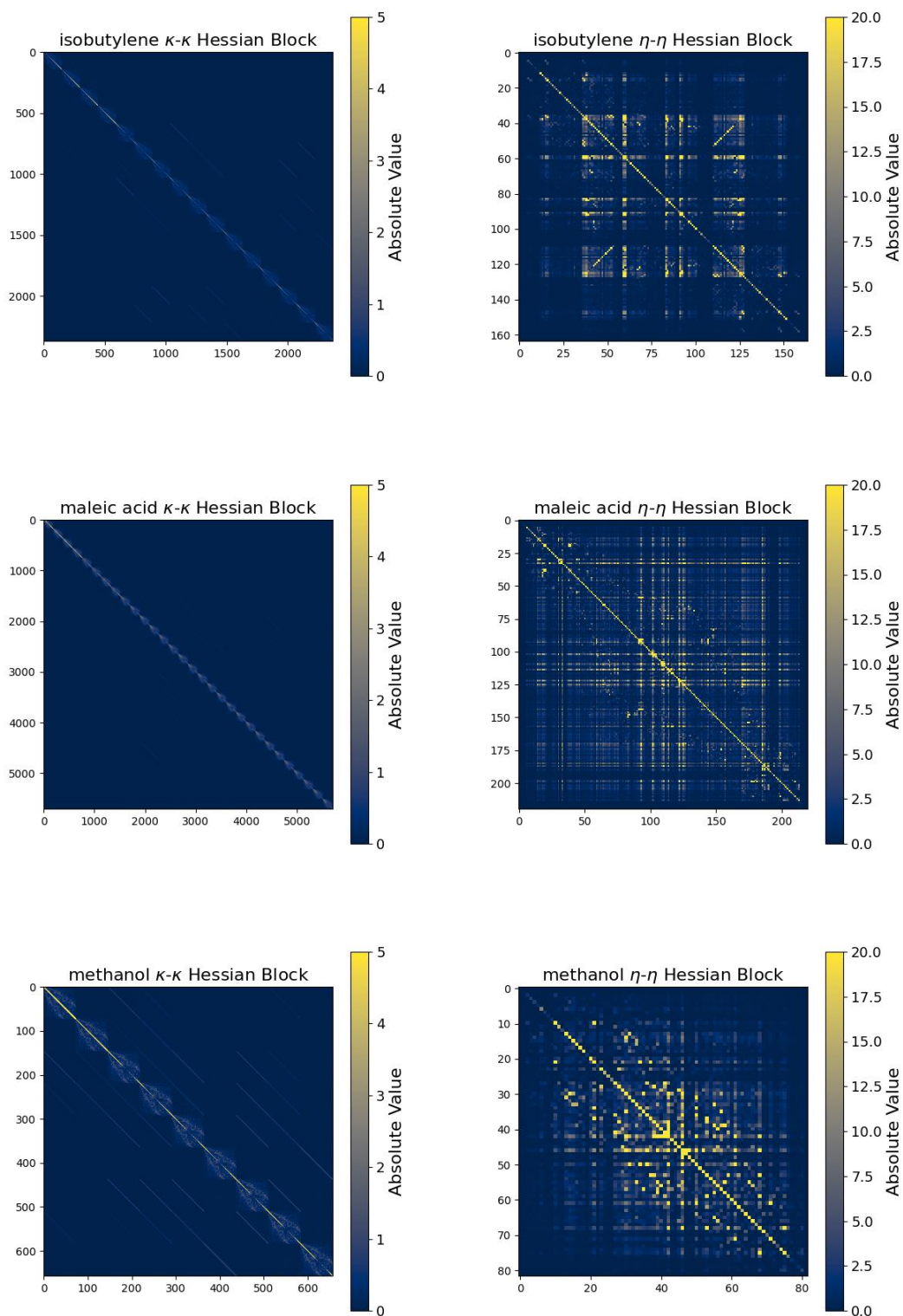


Figure S25: $\kappa\text{-}\kappa$ and $\eta\text{-}\eta$ Hessien heat map representations (part 5)

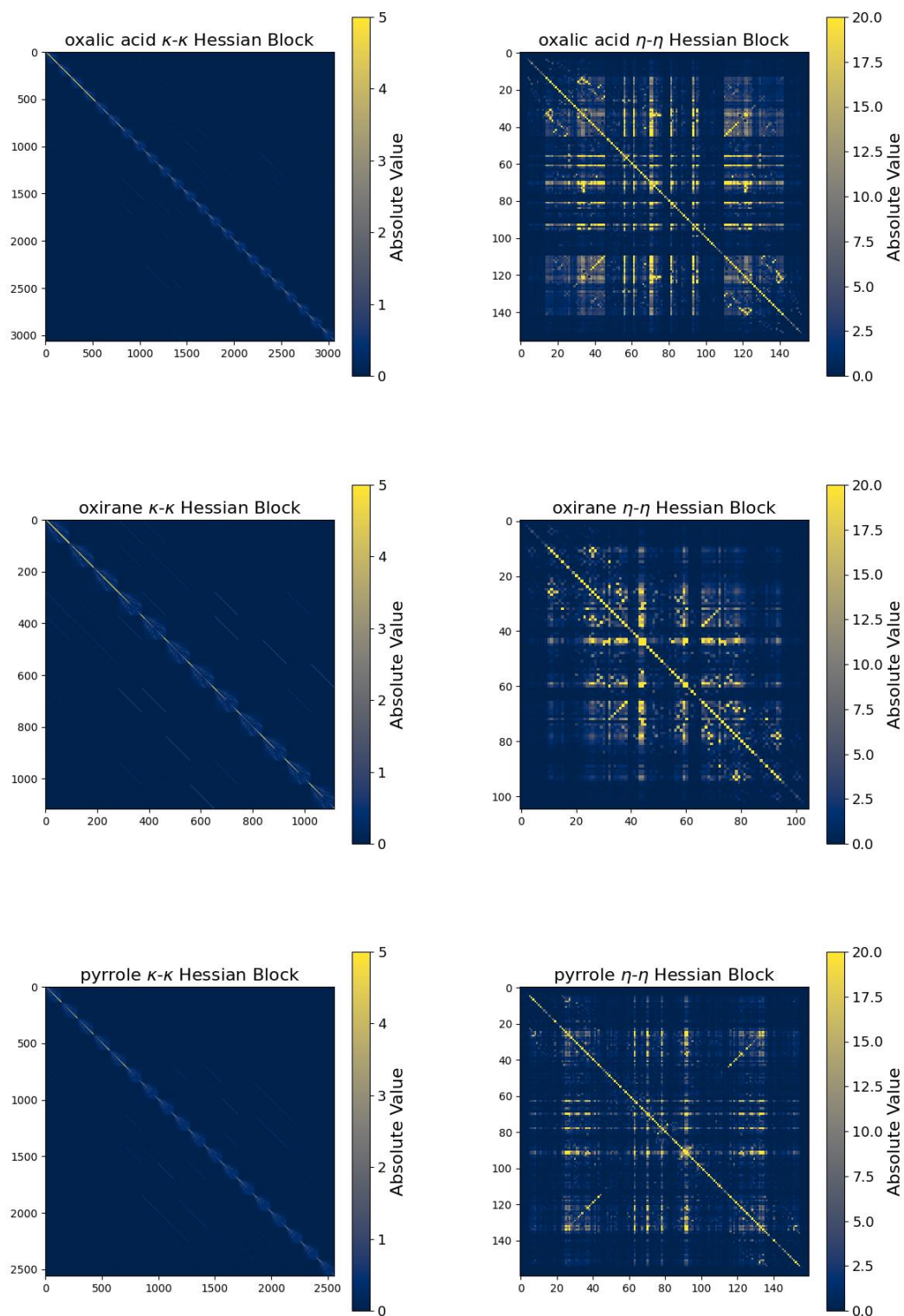


Figure S26: $\kappa\text{-}\kappa$ and $\eta\text{-}\eta$ Hessien heat map representations (part 6)

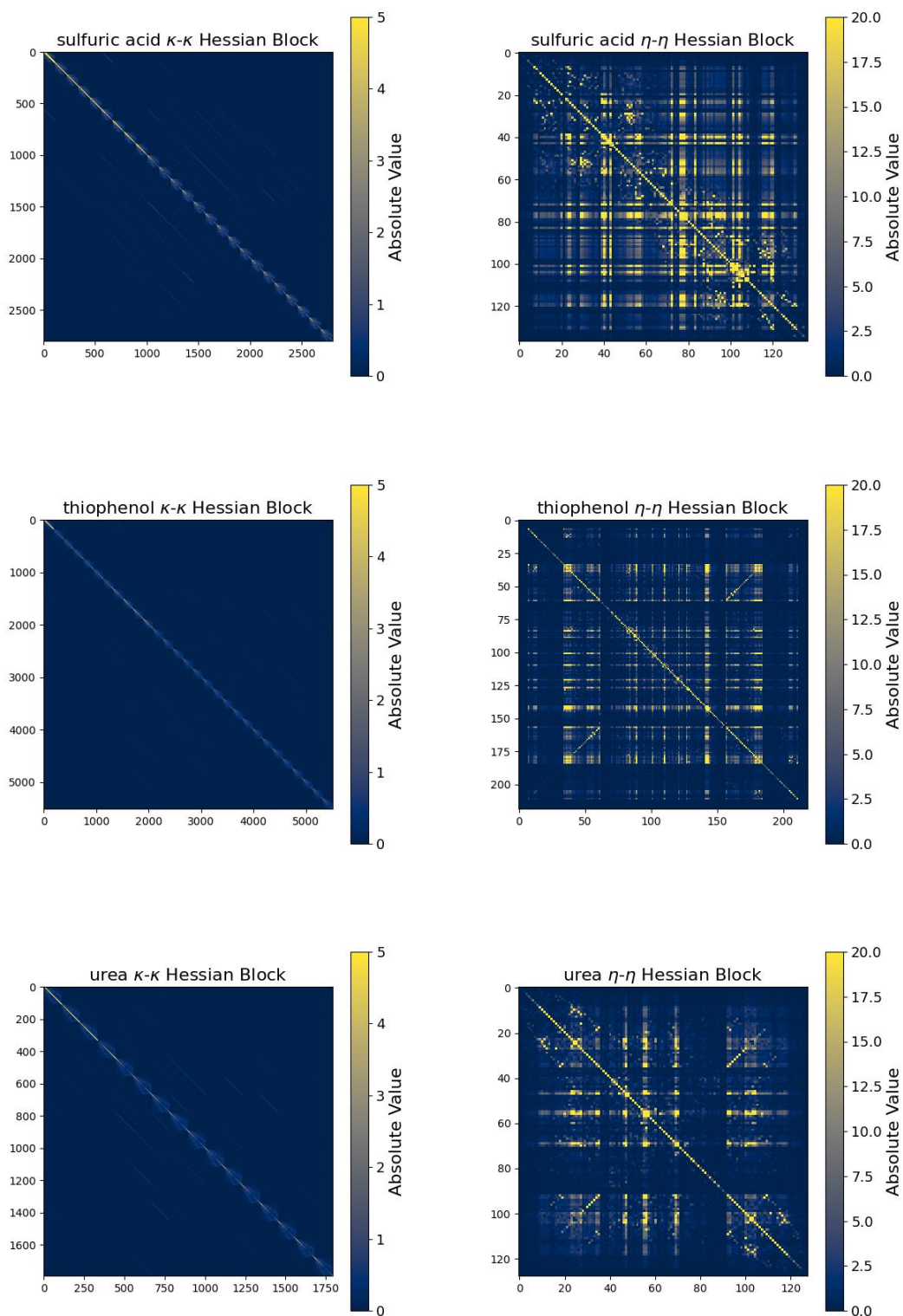


Figure S27: $\kappa\text{-}\kappa$ and $\eta\text{-}\eta$ Hessien heat map representations (part 7)

S7 Non-necessety of the mixed bloks

Table S1: Wall time comparison between the tr-NR with and without considering the mixed blocks.

Molecule	tr-NR $\overset{m}{\kappa\kappa}$	full tr-NR	Molecule	tr-NR $\overset{m}{\kappa\kappa}$	full tr-NR
alanine	22.0 m	178 m	hydrazine	26.8 s	2.07 m
ammonia	5.91 s	40.1 s	isobutylene	6.37 s	54.1 m
aniline	23.7 m	238 m	maleic acid	36.2 m	300 m
benzoquinone	25.1 m	203 m	methanol	31.2 s	2.53 m
boron trifluoride	69.1 s	6.38 m	oxalic acid	5.37 m	37.8 m
carbon dioxide	20.2 s	1.95 m	oxirane	83.3 s	7.65 m
cytosine	47.8 m	268 m	pyrrole	5.23 m	35.5 m
dimethyl ether	2.09 m	12.4 m	sulfuric acid	8.76 m	70.6 m
formaldehyde	10.2 s	51.6 s	thiophenol	26.0 m	193 m
glycine	6.94 m	46.5 m	urea	2.68 m	17.3 m

Considering the mixed parameters blocks significantly increase the computational time.

S8 Fullerene HOMO-1 and LUMO+1 reshapings

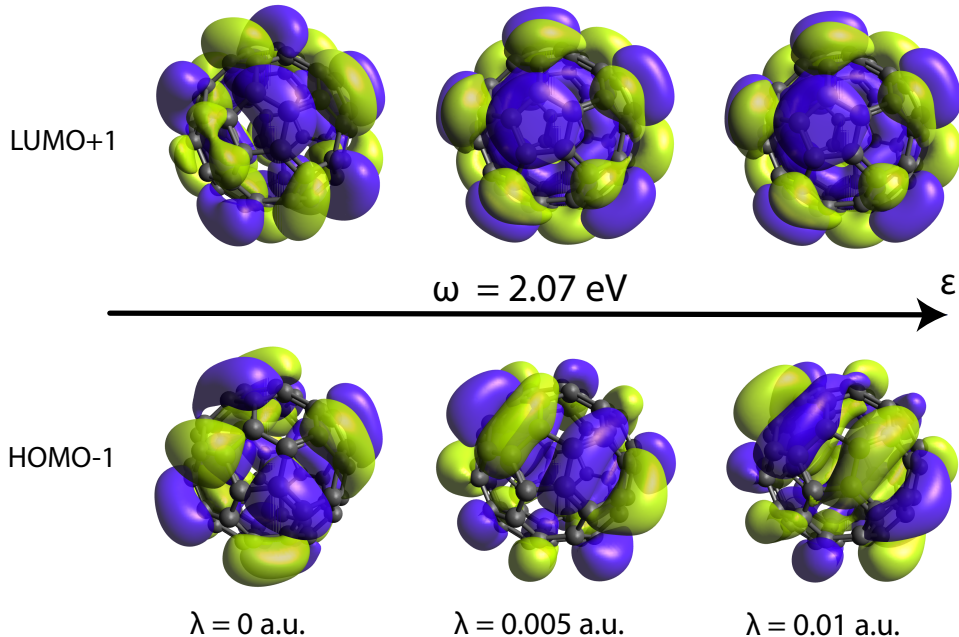


Figure S28: C₆₀ HOMO-1 and LUMO+1 at various couplings and frequency $\omega = 2.07$ eV.

S9 Molecular geometries

S9.1 Benchmark molecules

Table S2: alanine

Atom	x / Å	y / Å	z / Å
O	1.50753958114233	-0.9029374701238	0.52054030256044
O	1.12221682236161	0.88332274641426	-0.78112521053633
N	-1.39540561214278	1.15983356228106	0.30075703084875
C	-0.74512877528783	-0.13676621947484	0.37697192544942
C	-1.36340268958411	-1.24559794663811	-0.50418028806638
C	0.71361012877607	0.03946686293961	-0.02223640526031
H	-0.75284178901618	-0.49045770582094	1.42313486090934
H	-0.83177433524497	-2.20336160316772	-0.38594943757755
H	-2.41677553294187	-1.40412648176633	-0.22104454535856
H	-1.33106130560111	-0.95414217030916	-1.56732063426856
H	-2.40884688413076	1.05498299638853	0.32109140324016
H	-1.14505244036518	1.6143346655389	-0.57924783924883
H	2.40272283203477	-0.75465123626146	0.16840883730841

Table S3: ammonia

Atom	x / Å	y / Å	z / Å
N	3.786477015e-05	1.529907129e-05	0.31539639529544
H	-0.46739972094214	-0.80950919569646	-0.10517015927472
H	-0.46742951902069	0.80951619955967	-0.10517027313719
H	0.93479137519269	-2.23029345e-05	-0.10515596288353

Table S4: aniline

Atom	x / Å	y / Å	z / Å
N	-2.39697479260141	-0.00014792296814	0.00275592032993
C	-1.0214390544481	-2.940659656e-05	0.00120960182057
C	-0.29450905196247	1.21072502088442	0.00079053568694
C	-0.29430055594105	-1.21066037017928	0.00081803715932
C	1.10009392661827	1.20342497869635	7.445541682e-05
C	1.10030178218867	-1.20312019059304	0.00010197259921
C	1.81432545418967	0.00021338511241	-0.00028619441974
H	-0.83629886730104	2.16180798159883	0.00110915183523
H	-0.83592412918912	-2.16183813269173	0.0011582159523
H	1.63659926728504	2.15687311088885	-0.00025432723956
H	1.63696612932574	-2.15647825037689	-0.00020462567067
H	2.90697576154526	0.00031134050761	-0.00090342650369
H	-2.91493638919997	-0.86575876011242	-0.00342178356454
H	-2.91507948050948	0.86537721582959	-0.00344753340211

Table S5: benzoquinone

Atom	x / Å	y / Å	z / Å
O	2.67084480116988	-5.221129452e-05	-0.0001191050417
O	-2.67089532135356	5.476825017e-05	-0.00028364430711
C	1.45178071465234	-2.999141965e-05	-0.00023061377989
C	-1.45183088256141	2.983846744e-05	0.00010175340409
C	-0.67278346054122	-1.26952063023965	-0.00013010974846
C	0.67268214997036	-1.26954701176556	-0.00019078381802
C	-0.67273172117467	1.26954679561817	-0.00012174526235
C	0.67273269375586	1.26951918333657	-0.00018139446467
H	-1.26393891328834	-2.18958008040806	-0.00017620771278
H	-1.2638486088068	2.18963104105478	-0.00016070144168
H	1.263800367527	-2.18963024259184	-0.00026205174719
H	1.26388818065058	2.18957854099213	-0.00024539608023

Table S6: boron trifluoride

Atom	x / Å	y / Å	z / Å
F	-1.14641330751968	-0.66138524600286	-2.500794e-08
F	1.14641332413075	-0.66138527062785	-2.500794e-08
F	-1.307361e-08	1.32290139350453	-2.498917e-08
B	-3.53746e-09	-0.00013087687382	7.500505e-08

Table S7: carbon dioxide

Atom	x / Å	y / Å	z / Å
C	5.81258e-09	-6.54397e-09	-1.039e-11
O	-2.90629e-09	3.27198e-09	1.16764877610542
O	-2.90629e-09	3.27198e-09	-1.16764877609503

Table S8: cytosine

Atom	x / Å	y / Å	z / Å
O	2.2134	1.1188	0.0001
N	-0.0595	0.9816	0.0001
N	-2.4422	0.9214	0.0001
N	1.2935	-0.9744	0.0000
C	-1.2406	0.2676	-0.0001
C	-1.1643	-1.0726	-0.0002
C	1.2088	0.4056	-0.0003
C	0.1908	-1.6478	0.0003
H	-0.1331	1.9946	0.0003
H	-2.0223	-1.7317	-0.0003
H	0.2351	-2.7487	0.0005
H	-3.3089	0.3984	0.0003
H	-2.4533	1.9332	0.0006

Table S9: dimethyl ether

Atom	x / Å	y / Å	z / Å
O	3.66128307e-06	0.51112290643144	-2.999968447e-05
C	1.17081361331246	-0.25673130886892	4.14728915e-06
C	-1.17079227694214	-0.25675265797246	-2.880408448e-05
H	1.24481186848303	-0.90869784880785	0.89651386167065
H	2.02852882602686	0.43241084109005	-1.03905564e-06
H	1.24483537822226	-0.90874145526379	-0.89647192938793
H	-1.24480567073375	-0.90871761620846	0.89648095516092
H	-1.24477566004411	-0.90876709802071	-0.89650515291614
H	-2.02851973960768	0.43237423762069	-6.203899206e-05

Table S10: formaldehyde

Atom	x / Å	y / Å	z / Å
O	2.0	-0.56	0.0
C	2.866	-0.06	0.0
H	3.403	-0.37	0.0
H	2.866	0.56	0.0

Table S11: glycine

Atom	x / Å	y / Å	z / Å
O	-1.64635674767162	0.69666778713316	-0.00334182128516
O	-0.61190647304033	-1.29751144451648	-0.00897361260389
N	1.95564054620037	-0.04998330502742	-0.00367325674711
C	0.73525913452538	0.72177975311312	0.00189850557701
C	-0.55335072638898	-0.09291280869991	-0.00419744441106
H	0.70062978735425	1.40127983531095	-0.86870516782063
H	0.70016139540602	1.38698180960039	0.88351855270123
H	1.97062545610749	-0.66416637873456	-0.81911636975786
H	1.96877634739106	-0.67848116135667	0.80085392619531
H	-2.42217871988366	0.10934591317741	-0.00676331184784

Table S12: hydrazine

Atom	x / Å	y / Å	z / Å
N	0.70860837953212	-0.03218959337804	-0.07356202980306
N	-0.7084990570299	-0.08023395228274	0.00283009152726
H	1.08800520911457	-0.32912410869742	0.82528846910161
H	1.09050966707597	-0.66641587032257	-0.78161491031548
H	-1.09054315549919	-0.99313749504662	-0.26207577244996
H	-1.08808104319356	0.6014010197274	-0.65396584806037

Table S13: isobutylene

Atom	x / Å	y / Å	z / Å
C	4.980472053e-05	-0.07528002952911	-7.654786715e-05
C	-1.27649632620912	0.72800835536229	-6.10075971e-05
C	1.27595031191592	0.72902672039391	-6.100321455e-05
C	0.00057799931762	-1.41577573781627	-0.00010916141183
H	-1.32792121764212	1.38901358275792	0.88429815741164
H	-1.32793614774829	1.38901964206031	-0.88441514151027
H	-2.16939711761342	0.08521717189449	-5.6654597e-05
H	1.32686005517176	1.39008316379982	-0.88441271879614
H	1.32684804165912	1.39007187625966	0.88429949699484
H	2.16936630029022	0.08695536543351	-5.972399418e-05
H	0.93396788960593	-1.9870598645323	-0.00012320228475
H	-0.93236959346814	-1.98778024608422	-0.00012249313352

Table S14: maleic acid

Atom	x / Å	y / Å	z / Å
O	1.66960729814715	-0.47043385601196	1.17854048038806
O	-2.79148310658494	-0.07256962639802	0.14873966666856
O	2.24098824521042	-0.20776764721045	-0.98150571517622
O	-0.9206553384183	-1.30340927363636	-0.04484066412311
C	0.56470300783914	1.21380268483585	-0.07098532165556
C	-0.76973998734556	1.09199943133127	-0.06507145354673
C	1.56078543804338	0.08980239955934	-0.03325034521337
C	-1.45876225140215	-0.22258974015487	0.0138443063211
H	1.01195465085034	2.20777110624459	-0.18202154486465
H	-1.40673456465497	1.97647897218841	-0.13906296708194
H	2.31646347928954	-1.1943174239794	1.09822378593623
H	-3.17212687097405	-0.96716702676839	0.18558977234764

Table S15: methanol

Atom	x / Å	y / Å	z / Å
H	0.7399715323734	-1.38235366551991	-0.33023236437175
O	0.62611968268962	-1.02887478951203	-1.22132136661531
C	0.036585032519	0.24528547286065	-1.11848590460926
H	0.67769368224915	0.9831542858221	-0.59457107143463
H	-0.9488144908505	0.23292209565651	-0.60894466780252
H	-0.12645543898066	0.61996660069268	-2.14134462516651

Table S16: oxalic acid

Atom	x / Å	y / Å	z / Å
O	1.27882218548722	-1.20774224846163	1.482722825e-05
O	-1.27882232783038	1.20776691042176	-2.13683262e-06
O	1.41293623399688	1.04139328928934	-7.9240558e-06
O	-1.41293612949503	-1.04136743034375	-0.00010073019257
C	0.77071305382101	0.02685660029597	8.002118598e-05
C	-0.77071311085077	-0.026831202192	0.00011364806898
H	2.24781230406452	-1.11679771160483	-6.04933413e-05
H	-2.24781220919346	1.11682179259513	-0.00013721206092

Table S17: oxirane

Atom	x / Å	y / Å	z / Å
O	-0.00058471720591	0.78395285441668	-4.322031081e-05
C	0.73516659848268	-0.42950894787735	1.21501162e-06
C	-0.73446927475546	-0.43063271496722	1.23329293e-06
H	1.27950649278931	-0.65953884020187	0.92676766588479
H	1.27950876432482	-0.65960557437501	-0.92674731378622
H	-1.27846504260857	-0.66156675999871	-0.92674308556764
H	-1.27846282102687	-0.66150001699653	0.92676350547533

Table S18: pyrrole

Atom	x / Å	y / Å	z / Å
N	0.0032	-1.158	-0.0002
C	-1.1187	-0.3708	0.0002
C	1.1207	-0.3648	0.0001
C	-0.711	0.9448	-0.0002
C	0.7058	0.9487	0.0
H	0.006	-2.1687	-0.0003
H	-2.1038	-0.8157	0.0003
H	2.1083	-0.8041	0.0002
H	-1.3638	1.8064	-0.0003
H	1.3538	1.8139	0.0

Table S19: sulfuric acid

Atom	x / Å	y / Å	z / Å
S	-5.625152911e-05	3.206172935e-05	0.00233411221782
O	1.26952591394871	-0.01615530145921	1.04809977400958
O	-1.27215920339628	0.01948359622497	1.0449629206123
O	-0.02221283777656	1.29786308832917	-0.67132745181754
O	0.02372057611632	-1.29991717076664	-0.66716375198493
H	1.46506005138462	0.91826666614824	1.25259148394876
H	-1.4676782487477	-0.91427294020588	1.25250291301401

Table S20: thiophenol

Atom	x / Å	y / Å	z / Å
S	-2.72866564544314	-0.04663050980193	-0.0013273473747
C	-0.94869923052328	0.02285092621988	-0.00079969870173
C	-0.22744247421651	1.22799267170112	-0.00065877989291
C	-0.24761404088989	-1.19558962937262	-0.00034597420843
C	1.16982352700033	1.20991880782021	-0.00010353014917
C	1.14858243982194	-1.20271352793089	0.00027091857853
C	1.86626857728308	-0.00217394824555	0.00038737331671
H	-0.75635975989472	2.18487618929624	-0.00096157150485
H	-0.79731648561778	-2.14092480415403	-0.00051166162546
H	1.71665630536956	2.15695347197674	-2.666117455e-05
H	1.67911777011471	-2.15894015335134	0.00063478709336
H	2.95923625025082	-0.01148087864139	0.0008602545019
H	-2.94218723325511	1.28806138448354	-0.0028181088587

Table S21: urea

Atom	x / Å	y / Å	z / Å
O	-1.25559968098163	-0.00081369063439	1.583804951e-05
N	0.70496806919806	-1.16029577309685	0.0004114573546
N	0.70344025576134	1.16124801359111	0.00016757054398
C	-0.03727089884835	-1.051746228e-05	0.00015841205984
H	1.71480091460371	-1.18903947966413	-0.00043723162763
H	0.19204822255911	-2.03078766413551	-0.00019274388568
H	0.18937808019146	2.03106585740785	-0.00016546686953
H	1.7132350375163	1.1913332539942	0.00014216437491

S9.2 Large molecular systems

Table S22: fullerene (C₆₀)

Atom	x / Å	y / Å	z / Å	Atom	x / Å	y / Å	z / Å
C	3.2742	-1.4297	-0.062	C	1.104	0.9078	-3.275
C	3.5714	-0.0192	-0.085	C	0.6762	2.9475	-1.9021
C	3.3119	0.7909	1.0789	C	0.266	3.5283	0.493
C	2.7182	-2.0292	1.1233	C	-0.6344	2.5573	2.4125
C	2.7702	-1.799	-1.3612	C	-0.6207	1.3752	3.2375
C	3.2507	0.4831	-1.3992	C	-1.1802	-3.3171	0.6015
C	2.7332	2.1042	0.93	C	-1.5988	-2.0068	2.487
C	2.7559	0.1913	2.2642	C	-1.104	-0.9078	3.275
C	1.6574	-2.9989	1.0111	C	-1.819	-2.3154	-2.0245
C	2.4586	-1.2192	2.2872	C	-0.612	-0.6637	-3.4559
C	1.7093	-2.7687	-1.4734	C	-0.3141	0.748	-3.4792
C	2.7559	-0.6159	-2.1872	C	-0.742	2.7877	-2.1063
C	2.6725	1.7952	-1.5485	C	-1.1533	3.3682	0.2881
C	1.819	2.3154	2.0245	C	-1.7093	2.7687	1.4734
C	2.4129	2.6056	-0.3832	C	-1.6822	0.4043	3.1256
C	1.8327	1.1333	2.8495	C	-2.4129	-2.6056	0.3832
C	1.1533	-3.3682	-0.2881	C	-2.6725	-1.7952	1.5485
C	0.742	-2.7877	2.1063	C	-2.7332	-2.1042	-0.93
C	1.2367	-1.6887	2.8943	C	-1.8327	-1.1333	-2.8495
C	0.6344	-2.5573	-2.4125	C	-1.2367	1.6887	-2.8943
C	1.6822	-0.4043	-3.1256	C	-1.6574	2.9989	-1.0111
C	1.5988	2.0068	-2.487	C	-2.7702	1.799	1.3612
C	0.5863	3.027	1.8062	C	-2.7559	0.6159	2.1872
C	1.1802	3.3171	-0.6015	C	-3.2507	-0.4831	1.3992
C	0.612	0.6637	3.4559	C	-3.3119	-0.7909	-1.0789
C	-0.266	-3.5283	-0.493	C	-2.7559	-0.1913	-2.2642
C	-0.6762	-2.9475	1.9021	C	-2.4586	1.2192	-2.2872
C	0.3141	-0.748	3.4792	C	-2.7182	2.0292	-1.1233
C	-0.5863	-3.027	-1.8062	C	-3.2742	1.4297	0.06200
C	0.6207	-1.3752	-3.2375	C	-3.5714	0.0192	0.08500

Table S23: heme group + proximal histidine + oxygen (part 1)

Atom	x / Å	y / Å	z / Å	Atom	x / Å	y / Å	z / Å
C	0.949	-0.672	2.746	C	-5.064	0.527	2.188
C	3.001	-0.026	-0.864	Fe	0.000	0.000	0.000
C	-0.728	1.063	-2.683	N	1.323	-0.382	1.472
C	-2.887	0.191	0.819	N	1.683	0.205	-1.128
C	2.112	-0.964	3.564	N	-1.139	0.720	-1.413
C	3.854	0.323	-1.985	N	-1.582	-0.078	1.101
C	-1.861	1.466	-3.502	O	0.230	1.577	0.449
C	-3.701	-0.049	1.964	O	3.715	-3.147	7.419
C	3.175	-0.898	2.724	O	-4.964	-0.317	6.611
C	3.043	0.761	-3.001	O	-0.080	2.755	0.461
C	-2.984	1.359	-2.742	O	1.625	-3.510	6.985
C	-2.897	-0.431	2.951	O	-3.229	0.602	7.548
C	2.670	-0.576	1.449	C	-3.434	-6.471	-2.220
C	1.702	0.668	-2.443	C	-2.458	-5.739	-1.297
C	-2.539	0.890	-1.465	C	-1.476	-4.938	-2.117
C	-1.553	-0.434	2.442	C	-1.085	-2.512	-1.284
C	2.046	-1.695	4.893	C	0.646	-2.838	0.073
C	3.279	0.897	-4.500	C	-0.775	-3.834	-1.314
C	-4.398	1.734	-3.083	N	-1.678	-6.660	-0.420
C	-3.357	-0.622	4.368	N	0.293	-4.064	-0.458
C	2.937	-2.893	5.152	N	-0.206	-1.875	-0.439
C	4.540	0.931	-5.105	O	-4.517	-5.941	-2.435
C	-4.759	3.038	-3.338	H	1.037	-2.032	5.009
C	-3.371	0.660	5.191	H	2.409	-0.967	5.588
C	2.763	-3.227	6.631	H	2.768	0.070	-4.948
C	-3.900	0.294	6.560	H	2.956	1.904	-4.660
C	-0.396	-0.670	3.217	H	-5.117	0.995	-3.127
C	3.470	-0.472	0.347	H	-2.701	-1.321	4.844
C	0.587	1.044	-3.154	H	-4.367	-0.972	4.322
C	-3.377	0.641	-0.417	H	3.958	-2.651	4.942
C	4.644	-0.985	2.991	H	2.675	-3.721	4.527
C	5.317	-0.011	-1.992	H	5.001	-0.031	-5.024
C	-1.804	1.605	-4.990	H	5.151	1.661	-4.616

Table S24: heme group + proximal histidine + oxygen (part 2)

Atom	x / Å	y / Å	z / Å
H	4.433	1.189	-6.138
H	-4.050	3.787	-3.297
H	-5.738	3.266	-3.570
H	-4.009	1.386	4.731
H	-2.391	1.084	5.259
H	-0.538	-0.859	4.221
H	4.464	-0.738	0.427
H	0.736	1.341	-4.131
H	-4.392	0.787	-0.536
H	5.180	-0.890	2.070
H	4.870	-1.930	3.439
H	4.933	-0.197	3.655
H	5.757	0.332	-2.905
H	5.441	-1.071	-1.912
H	5.796	0.468	-1.164
H	-2.761	1.912	-5.357
H	-1.540	0.664	-5.426
H	-1.070	2.338	-5.252
H	-5.514	0.756	1.245
H	-4.982	1.421	2.770
H	-5.670	-0.184	2.710
H	4.569	-2.927	7.102
H	-2.424	1.069	7.440
H	-3.056	-5.108	-0.673
H	-0.732	-5.604	-2.501
H	-2.030	-4.460	-2.898
H	-1.100	-7.271	-0.997
H	-2.320	-7.225	0.136
H	0.717	-4.932	-0.266
H	1.416	-2.669	0.739
H	-1.852	-2.061	-1.807
O	-3.255	-7.537	-2.712
H	-2.747	-8.355	-2.711