

Topological Perspectives on Optimal Multimodal Embedding Spaces

Abdul Aziz Ahamed Bahrudeen
Computer Science specialized in AI & Robotics Graduate,
Riyadh, Saudi Arabia
bb.abdulaziz@icloud.com

A.B Abdul Rahim
Independent Researcher,
Riyadh, Saudi Arabia
bb.abdulrahim@gmail.com

Abstract—Recent strides in multimodal model development have ignited a paradigm shift in the realm of text-to-image generation [1]–[4]. Among these advancements, CLIP stands out as a remarkable achievement—a sophisticated autoencoder adept at encoding both textual and visual information within a unified latent space. This paper delves into a comparative analysis between CLIP and its recent counterpart, CLOOB.

To unravel the intricate distinctions within the embedding spaces crafted by these models, we employ topological data analysis. Our approach encompasses a comprehensive examination of the modality gap drivers, the clustering structures existing across both high and low dimensions, and the pivotal role that dimension collapse plays in shaping their respective embedding spaces. Empirical experiments substantiate the implications of our analyses on downstream performance across various contextual scenarios.

Through this investigation, we aim to shed light on the nuanced intricacies that underlie the comparative efficacy of CLIP and CLOOB, offering insights into their respective strengths and weaknesses, and providing a foundation for further refinement and advancement in multimodal model research.

Index Terms—Contrastive learning; Multimodal models; Transformers; Topological data analysis

I. INTRODUCTION

In recent years, the landscape of deep learning has witnessed a surge in the prominence of multimodal models. Pioneering contributions such as OpenAI’s CLIP [5] and DALL-E [1] have catalyzed an extensive exploration into the domain of text-to-image generative models [2]–[4], visual question-answering [6], [7], grounded natural language processing [8], and various other arenas. Predominantly, the focus of this body of work revolves around the utilization of joint embedding algorithms, exemplified by CLIP, to establish an economical and efficacious cross-modality link among inherently unimodal components. Consequently, a profound comprehension of the capabilities and constraints inherent in these joint embedding models extends beyond their immediate domain, impacting a myriad of multimodal models.

Despite the widespread success, fundamental inquiries concerning the architecture and operational intricacies of these joint embedding models persist unexplored. This paper undertakes a topological analysis of the embedding space in two paradigmatic models: CLIP [5] and CLOOB [9]. Employing methodologies derived from topological data analysis (TDA), we discern, visualize, and synthesize the structural

underpinnings of the acquired representations in both models. Intriguingly, our findings reveal that the embeddings of text and images in CLIP are more aptly characterized as separate yet aligned embeddings, rather than truly joint embeddings. Conversely, CLOOB’s embeddings align more closely with the conceptualization of a joint embedding space. We further delve into measuring dimensionality collapse, complementing and extending the theoretical scrutiny undertaken by Furst et al. [9] on the implications of this phenomenon.

However, it is imperative to underscore that the apparent predilection towards joint embeddings in CLOOB does not inherently signify a superior suitability for multimodal modeling. Our empirical experiments unveil a nuanced interplay between the topological structure of the embedding space and the ensuing model performance in downstream tasks. This intricate dynamic underscores the need for a holistic understanding of the interrelationships between model architecture, embedding space characteristics, and pragmatic utility in real-world applications.

A. Related Work

Contrastive learning has garnered significant attention within the computer vision community [10]–[13], experiencing a surge in popularity over the past year, particularly with the advent of CLIP and its variants [14]–[17], which have achieved notable success in producing multimodal embeddings. While numerous studies have delved into the theoretical foundations of these models [18]–[20], providing formalized frameworks and performance guarantees for downstream tasks, a prevailing limitation lies in the predominant focus on a singular modality.

In a recent contribution, Furst et al. [9] examined modal collapse in the context of the CLIP InfoNCE objective, proposing a novel InfoLOOB objective and introducing the CLOOB model. Their findings indicated reduced collapse in CLOOB when combined with Hopfield retrieval networks. Addressing a parallel concern, Jing et al. [21] conducted an analysis of modal collapse within a contrastive embedding space. Their empirical results, substantiated by theoretical insights, demonstrated that collapse can manifest due to extensive data augmentation and implicit regularization within encoding networks.

Diverging from the contrastive paradigm, non-contrastive methods have been explored by Tian et al. [22], who at-

tribute success to the alignment of eigenspaces in networks, mitigating the risk of collapse. Examples of such methods include Grill et al. [23] and Chen et al. [24], which adopt a self-supervised approach but deviate from the contrastive framework.

In a notable parallel effort, Liang et al. [25] draw attention to the "modality gap" existing between text and image embeddings in CLIP models, as discussed in Section III. Their analysis posits that this gap arises from a combination of random initialization and the learning objective. They argue that if a modality gap is inherent in the underlying data used for training, models akin to CLIP struggle to surmount it. In contrast, our investigation reveals that CLOOB effectively circumvents this modality gap, particularly for samples resembling its training data.

The growing significance of topological data analysis tools in comprehending properties of high-dimensional data embeddings is noteworthy [26]–[29]. Our work capitalizes on the UMAP algorithm [30] and HDBSCAN clustering [31], both pivotal in analyzing large image or language models. While we are not the first to employ these techniques in this context, prior endeavors [32], [33] have demonstrated their utility in unraveling the intricacies of BERT embeddings and enhancing the explainability of text-to-image models in affective computing, respectively.

B. Our Contribution

This paper undertakes an exhaustive examination, both theoretically and empirically, of the nuanced trade-offs associated with the utilization of CLIP and CLOOB, delving into both theoretical underpinnings and practical implications. Our principal contributions are articulated as follows:

- 1) We unveil a noteworthy insight indicating that CLOOB exhibits a capacity to mitigate its inherent modality gap, albeit to a certain extent. This phenomenon is traced back to the influence of the infoLOOB objective, representing a substantial advancement in our understanding of multimodal embeddings.
- 2) Through compelling demonstrations, we establish that the significance of local effective dimension surpasses that of global effective dimension when engaging in discourse about the expressivity of joint embedding algorithms. This discernment offers a refined perspective on the intricacies of multimodal model architectures.
- 3) We substantiate the robustness of our theoretical analysis by leveraging it to formulate concrete predictions concerning downstream performance. This not only enhances the interpretability of our findings but also contributes to the pragmatic utility of the theoretical framework in real-world applications.

Furthermore, we posit that the novel tools introduced from the realm of topological data analysis, applied to the study of multimodal embedding spaces, hold substantial promise for future researchers in this burgeoning domain. The incorporation of these analytical tools enriches the methodological repertoire available for investigating the intricate structures inherent in

multimodal data representations, thus fostering advancements in the broader field of multimodal model research.

II. BACKGROUND

A. CLIP

CLIP, as introduced by Radford et al. [5], employs contrastive learning techniques to facilitate the acquisition of a multimodal embedding space through the computation of embeddings for text and images using modality-specific encoders. The foundational learning mechanism within CLIP involves the utilization of the InfoNCE loss function. Specifically, for each sample pair $(x_i, y_i) \in \mathcal{B}$ indexed by $i \in I$, the corresponding loss is defined by the following mathematical expression:

$$\text{infoNCE}(x_i, y_i) = \ln \frac{e^{\tau \langle x_i, y_i \rangle}}{\sum_{j \in I} e^{\tau \langle x_i, y_j \rangle}} + \ln \frac{e^{\tau \langle x_i, y_i \rangle}}{\sum_{j \in I} e^{\tau \langle x_j, y_i \rangle}}$$

where $\langle \cdot, \cdot \rangle$ is the inner product.

In our experimental investigations, particular emphasis is placed on the OpenCLIP ViT-B/16 variant, as documented by Ilharco et al. [34], and trained on the LAION-400M dataset. It is noteworthy that comparable outcomes were observed when utilizing OpenAI CLIP parameters trained on the proprietary dataset disclosed by Radford et al. [5]. However, it is imperative to acknowledge that the closed nature of the dataset upon which OpenAI CLIP was trained precludes an assessment of the out-of-distribution characteristics of the datasets scrutinized in this paper.

Additionally, our comparative analysis includes the CLOOB ViT-B/16, also trained on the LAION-400M dataset, thereby ensuring a consistent benchmark for evaluating the performance of the models under consideration. This meticulous choice of model variants and training datasets establishes a robust foundation for drawing meaningful comparisons and insights from our experimental findings.

B. CLOOB

CLOOB [9] is a recently proposed alternative approach to training a CLIP-like model. CLOOB combines the "Leave-One-Out-Upper-Bound" (here referred to as InfoLOOB) [35] with Modern Hopfield Networks [36], which the authors claim together produces more robust and more semantically meaningful embedding spaces.

InfoLOOB was introduced to reduce the effects of saturation in InfoNCE when (x_i, y_i) are highly similar, as measured by the inner product. It achieves this by *leaving out* the term $e^{\tau \langle x_j, y_j \rangle}$ from the denominators in the sums above.

Modern Hopfield Networks [36] learn to store patterns in an Self-Attention-inspired associative array. In CLOOB [9], the image and text embeddings produced by the encoders are passed through Hopfield Layers, before being contrasted using the infoLOOB loss.

C. Models and Datasets Evaluated

This paper undertakes an investigation encompassing two cohorts of models, namely CLIP and CLOOB. The principal focus pertains to variants of CLIP and CLOOB endowed with the ViT-B/16 architecture and trained on the LAION-400M dataset [37] by Ilharco et al. [34] and Furst et al. [9] respectively. The rationale for this choice lies in the exemplary performance exhibited by these models, rendering them amongst the most proficient publicly accessible iterations of CLIP and CLOOB at the time of this manuscript’s composition. Additionally, to meticulously dissect the influences stemming from architectural and loss function disparities, our exploration extends to four models formulated by Furst et al. [9]. These models, based on ResNet50 architectures, encompass all permutations of [infoNCE, infoLOOB] loss functions and [Modern Hopfield Networks, No Modern Hopfield Networks] architectures. While comparatively smaller and generally less performant than their LAION-400M counterparts, these models facilitate the isolation of the effects attributable to InfoLOOB utilization, distinct from the impact of employing Modern Hopfield Networks.

Given the pronounced interest in the purported out-of-distribution and zero-shot capabilities inherent in models like CLIP and CLOOB, our scrutiny extends to two primary datasets: LAION and MS COCO. Following the initial release, LAION subsequently disclosed an augmented dataset comprising 2 billion (text, image) pairs, originating from the same sample but withheld from public release until now. To establish an in-distribution test set, we filter out LAION-400M embeddings from this dataset, employing deduplication techniques. For our out-of-distribution test set, we resort to the MS COCO training dataset. To substantiate its out-of-distribution status, we meticulously examined the 500 most similar images and texts according to CLIP in LAION-400M. This scrutiny revealed only one instance of image repetition and no recurrence of textual content. Moreover, in fig. 1, we present a visualization of the cosine similarity distribution concerning these retrieved samples, illustrating that values for MS COCO are consistently lower than those for the LAION subset. It is noteworthy that, notwithstanding the meticulous filtering to preclude any overlap with LAION-400M, the LAION subset remains more in-distribution for LAION-400M than MS COCO.

III. SEPARABILITY OF MODALITIES

CLIP and CLOOB are commonly characterized as multi-modal encoders purportedly coalescing text and images within a unified latent space. However, our scrutiny reveals a nuanced reality; they, in fact, embed text and images into *distinct yet coordinated* embedding spaces. This discernment becomes evident through the discernible separation between text and image embeddings, marked by a pronounced gap in spatial alignment within the CLIP model. Notably, CLIP embeddings display a near-perfect linearity in separability by modality, as illustrated in Table I, which presents accuracy, precision, and recall metrics derived from a soft-margin support vector

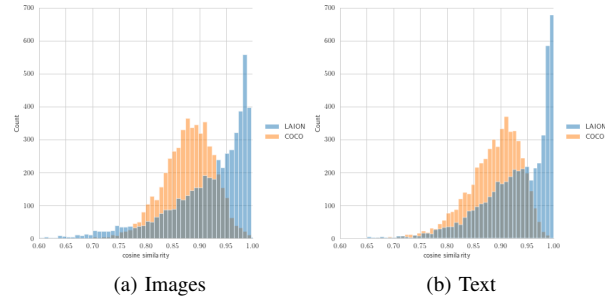


Fig. 1: Distribution of cosine similarity between datasets used in our analysis and the closest sample in the training dataset for all the models evaluated (LAION-400M)

machine [38] applied to modality-based embedding segregation. This nuanced understanding challenges the conventional notion of a unified latent space, shedding light on the intricate nature of multimodal embedding mechanisms.

| Dataset | Model | Accuracy | Precision | Recall |
|---------|-------|----------|-----------|--------|
| LAION | CLIP | 99.9% | 99.8% | 99.9% |
| | CLOOB | 75.2% | 73.2% | 80.2% |
| COCO | CLIP | 100% | 100% | 100% |
| | CLOOB | 99.6% | 99.6% | 99.6% |

TABLE I: Accuracy, precision, and recall for a linear classifier separating CLIP and CLOOB embeddings trained on LAION and evaluated on LAION and MS COCO.

Table I evokes considerable intrigue for several discernible reasons, with particular emphasis on the notable performance exhibited by CLOOB concerning LAION and MS COCO datasets. Conventionally, one anticipates algorithms to yield superior representations within their training distribution compared to instances beyond this distribution. However, this anticipated in-distribution advantage does not manifest conspicuously in the present scenario. Our conjecture posits that, instead of manifesting a pronounced out-of-distribution (OOD) performance enhancement, the CLOOB model appears to be directed towards discerning signals beyond the modalities themselves.

Intriguingly, while CLOOB demonstrates a degree of success in this endeavor within the in-distribution context of LAION, this performance seems to be inherently superficial. This characteristic becomes particularly evident when scrutinizing its behavior on out-of-distribution data, such as MS COCO. In this instance, the modalities become nearly perfectly separable, implying that the model may be focusing on a distinct signal that transcends the inherent modalities. A corollary observation is discernible when inspecting the principal components, where the top two components for CLIP suffice to achieve a remarkable 98% separation between image and text embeddings. In stark contrast, the corresponding top two components for CLOOB do not exhibit a comparable proficiency in modality separation. This nuanced

analysis underscores the intricate nature of CLOOB’s learning dynamics and prompts further exploration into the model’s interpretability and underlying mechanisms.

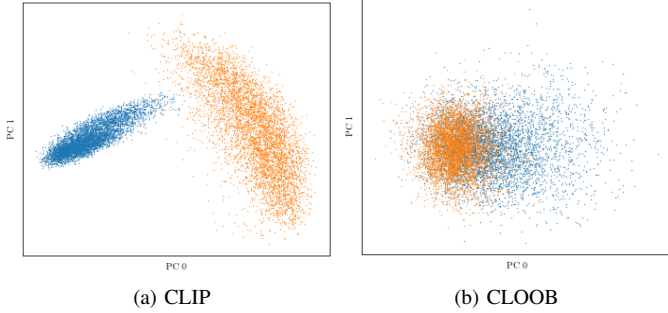


Fig. 2: Two principle components are sufficient to separate CLIP embeddings by modality.

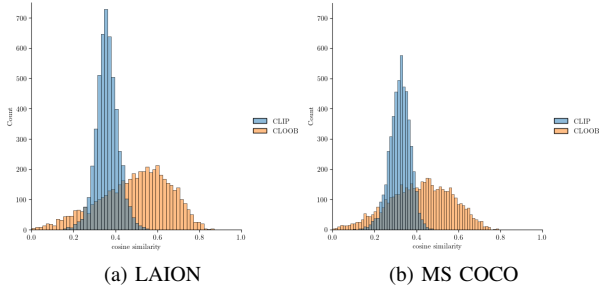


Fig. 3: Distribution of cosine similarities between the embeddings for the two modalities for CLIP and CLOOB on LAION and MS COCO. According to human raters, CLOOB embedding similarity is correlated with semantic similarity but CLIP embedding similarity is not.

A. Modality is the Dominant Signal for CLIP but not CLOOB

Previously, we employed Principal Component Analysis (PCA) to discern that a substantial portion of the signal in CLIP emanates from modalities. However, the projection of a 512-dimensional embedding space into two dimensions imposes inherent limitations on the depth of information gleaned. To delve further into this phenomenon, we turn to Uniform Manifold Approximation and Projection (UMAP) [30]. UMAP serves as a method for the reduction of dimensionality in high-dimensional data to a lower (typically 2-3) dimensional space, facilitating the visual exploration of complex data structures. The technique is rooted in the construction of a soft k-neighbors graph, which is subsequently embedded into lower dimensions. Employing a force-directed graph layout, UMAP preserves within-cluster distances while deliberately sacrificing global structure in the resulting low-dimensional space. This intentional sacrifice enhances the preservation of local structure—often the most critical type of structure in manifold analysis.

In our exploration of multi-modal embeddings, we opt to concatenate the embeddings of the two modalities. Subsequently, UMAP is employed to reduce this combined representation to two dimensions. The choice of the Haversine metric as the output metric for UMAP is deliberate, as it facilitates embedding onto a sphere. This is particularly pertinent since normalized CLIP and CLOOB embeddings exist on a hypersphere and are compared using cosine distance metrics. This methodological approach ensures a comprehensive and faithful representation of the intricate relationships within the multimodal embedding space, aligning with the underlying geometric properties of the data.




Fig. 4: UMAP of the first 5000 LAION-2B-en text and image embeddings computed with CLIP vs CLOOB. Modalities are color-coded

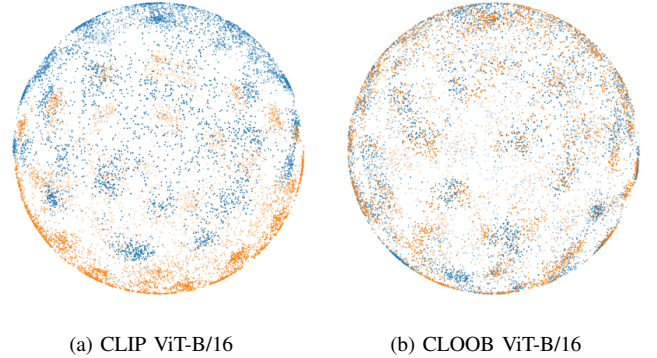


Fig. 5: UMAP of the first 5000 MS COCO text and image embeddings computed with CLOOB vs CLIP. Modalities are color-coded

Figures 4 and 5 illustrate a distinctive separation phenomenon observed in CLIP ViT-B/16, where the two modalities manifest as distinct clusters. Conversely, in the case of CLOOB ViT-B/16, a notable interweaving of modalities is discerned. This phenomenon is explicated by the UMAP algorithm, which forms clusters based on neighbor selection probability proportional to the relative distance to the nearest neighbor for any given item. Consequently, in the UMAP k-neighbors graph, the relative distances between items within

the clusters are observed to be less than those between the distinct modal clusters. This empirical observation sheds light on the inherent structural differences in the multimodal embedding spaces of CLIP and CLOOB.

This leads to a potential interpretation of Figures 4 and 5 as:

- 1) Within the CLIP multimodal embedding space, image embeddings are likely to be closer to other image embeddings rather than their corresponding text embedding, and vice-versa for text-embeddings
- 2) Within the CLOOB multimodal embedding space, image embeddings are likely to be close their text embedding, as well as other image embeddings (and vice-versa for text embeddings).

We confirm this hypothesis by looking at the distribution of distances between (text, image) pairs in both embedding spaces, shown projected into a plane in fig. 6 for readability.

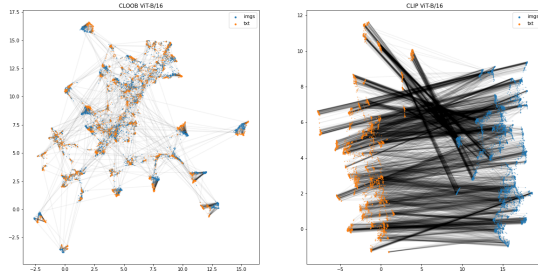


Fig. 6: Planar projection of CLIP and CLOOB embeddings, with paired text and images connected by a line. All lines shown are of the same thickness.

B. Explaining CLOOB’s Modality Gap

Concurrent investigations into modality gaps, as presented by Liang et al. [25], assert the inherent challenge faced by models akin to CLIP in overcoming such gaps. This raises a pertinent question: what distinctive features set CLOOB apart, rendering it distinct from CLIP? To address this query, we turn our attention to more compact models that selectively ablate the architectural and loss function disparities between CLIP and CLOOB.

As illustrated in Figure 7, the utilization of InfoLOOB without employing the Modern Hopfield Network still appears to diminish the separation between modalities, while the integration of Modern Hopfield Networks with InfoNCE seemingly sustains a discernible separation. This observation is further corroborated by the distribution of cosine similarities, as depicted in Figure 8. This meticulous ablation analysis offers valuable insights into the nuanced impact of architectural and loss function variations, shedding light on the factors contributing to the distinctive performance of CLOOB in relation to CLIP.

Having discerned the nearly linear separation inherent in CLIP and CLOOB embeddings, a compelling inquiry arises

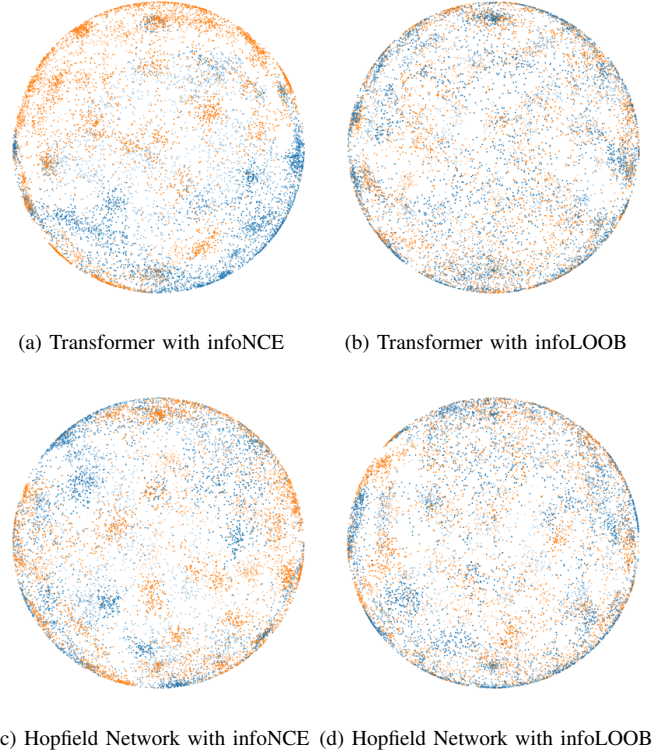


Fig. 7: UMAP of the first 5000 MS COCO text and image embeddings using ResNet50 architecture

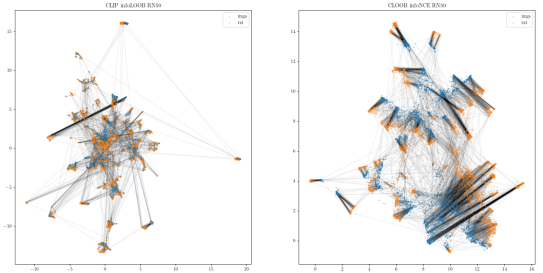


Fig. 8: Planar projection of CLIP with InfoLOOB (left) and CLOOB with InfoNCE (right) embeddings, with paired text and images connected by a line. All lines shown are of the same thickness.

concerning the impact of such separability on their respective performances. Although the intuitive presumption might posit that the presence of separable modalities inherently signifies a detriment, our investigation reveals a nuanced and intricate landscape.

In numerous practical applications of multimodal embedding models, their primary utility lies in serving as the cross-modality intermediary that establishes connections between otherwise unimodal models [2], [3], [6], [39]. In such contexts, the crux lies in ensuring that, for each latent representation of

text (or image), the nearest latent representations of images (or text) exhibit akin semantic content. This paradigm underscores the intricate interplay between separability and the pragmatic utility of multimodal models in diverse applications.

It is noteworthy that the analyses presented in this section remain resilient to undue influence from potential artifacts arising due to disparate algorithms employed for text and image encoding. While the plausible hypothesis of such effects exists, we systematically refute them through an examination of CARP [40], a CLIP-based model adept at aligning narratives with free-form textual critiques. CARP employs a BERT-style encoder [41] for both the narrative and the critique, yet it still demonstrates a linear separation accuracy of 98.9%, adeptly classifying embeddings as either narrative or critique. This empirical validation fortifies the robustness of our observations regarding the separability of multimodal embeddings, affirming their applicability across varying encoding algorithms.

IV. DIMENSIONALITY AND MODAL COLLAPSE

As delineated in antecedent research [21], an insightful approach to assessing the effective dimensionality of embeddings involves an examination of the singular values within their covariance matrices. The work by Furst et al. [9] asserts the preservation of global dimensionality, with preceding investigations primarily focusing on the singular values of the entire embedding space. This is achieved through the measurement of singular values derived from the covariance matrix of embeddings, typically extracted from either a validation or training dataset.

When the extrinsic dimensionality significantly deviates from the ambient space, as exemplified in the context of CLIP where the hidden dimension is 512, manifestations of modal collapse ensue. Collapse manifests in either of two predominant forms: complete collapse or dimensional collapse.

In instances of complete collapse, the covariance matrix approaches the identity matrix closely, signifying that all but a scant few components are deemed irrelevant to the model. Conversely, dimensional collapse occurs when the model fails to saturate the entire hidden space, utilizing only a fraction of the dimensions afforded by the ambient space. Both these forms of collapse are perceptible in Figure 9.

Most contemporary image embedding models experience some amount of dimensional collapse, as we can see in fig. 10. Notice how the CLOOB embedding space near zeros out long before we reach the dimensionality of the ambient embedding space. For these experiments we utilize equivalently sized CLIP and CLOOB models- in particular ViT-B/16 and the text encoder scaled accordingly.

CLOOB experiences strong dimensional collapse around dimension 400, in comparison to its ambient embedding space of 512. By comparison, CLIP fully utilizes its 512 dimension embedding space.

A. Local Dimension

Furst et al. [9] have established that CLOOB possesses a higher *global* extrinsic dimension compared to CLIP. However,

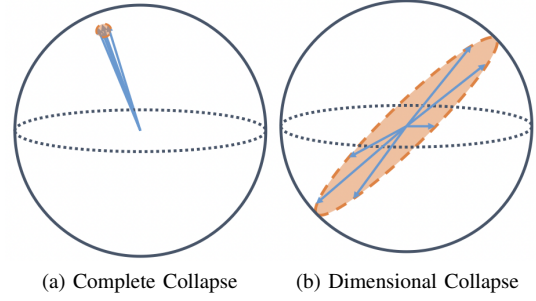


Fig. 9: The first diagram shows an example of complete collapse and the second diagram shows an example of dimensional collapse. Dotted orange lines refer to embedding data normalized to the surface of a hypersphere. Both of these diagrams are taken from prior work. [21]

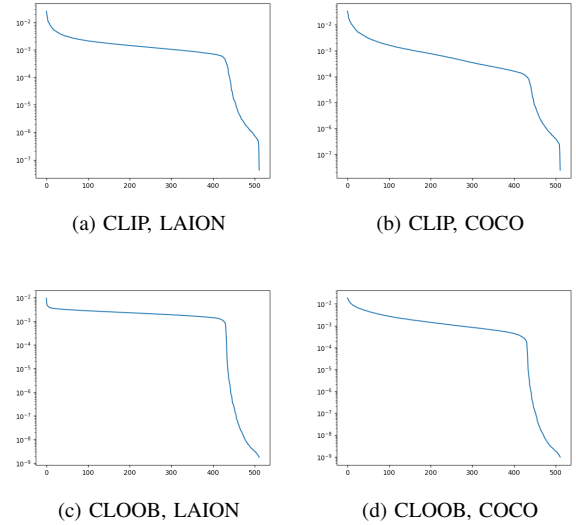


Fig. 10: Examples of dimensional collapse of image embeddings. The Y axis is the log of the respective singular value and the X axis is the index of the singular value. SVs are sorted from largest to smallest.

our preceding analysis has illuminated that CLOOB exhibits substantial clustering tendencies. In cases where these clusters deviate from the overarching global dimensionality, the reliance on global dimension as a metric may prove misleading.

An examination of CLOOB embeddings within the LAION context, with specific attention to text embeddings as depicted in fig. 14, promptly substantiates this conjecture. Notably, the intrinsic dimensionality of CLOOB on LAION emerges as significantly lower than both the ambient dimensionality and the extrinsic dimensionality, as elucidated in fig. 11.

In contrast, despite CLOOB boasting a higher effective dimension than CLIP, an intriguing observation is made regarding CLIP's intrinsic dimensionality. Remarkably, the intrinsic dimensionality of CLIP distinctly mirrors its extrin-

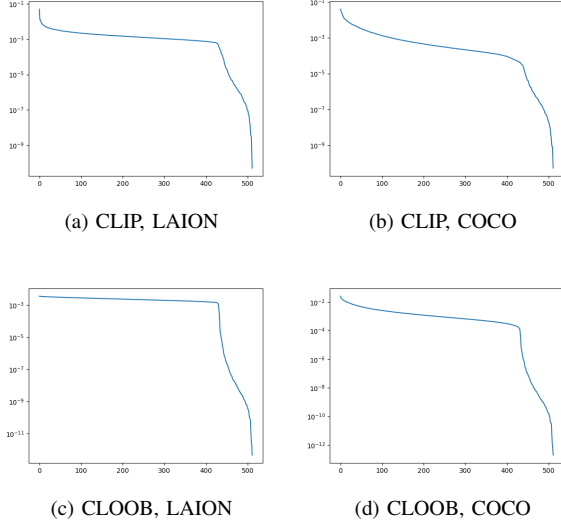


Fig. 11: Examples of dimensional collapse of text embeddings.

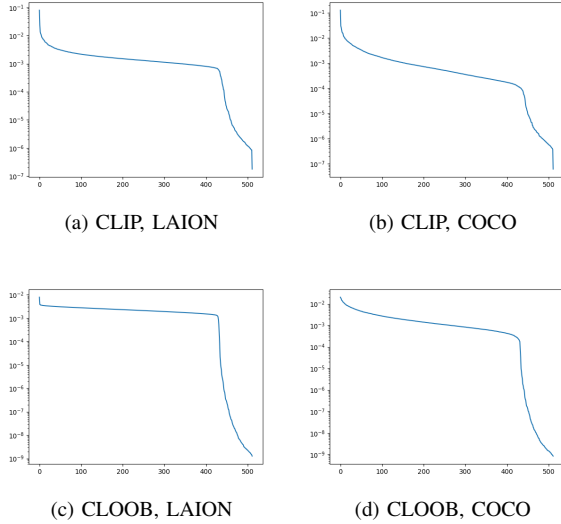


Fig. 12: Examples of dimensional collapse of both image and text embeddings.

sic dimensionality, presenting a notable departure from the observed behavior in CLOOB.

Conjecture 1. *CLIP- and CLOOB-guided models will generate more diverse images and exhibit less mode collapse when generating images that are in clusters with higher local dimension than when generating images that are in clusters with lower local dimension*

Conjecture 2. *CLOOB-guided models will generate more diverse images and exhibit less mode collapse than CLIP-guided models.*

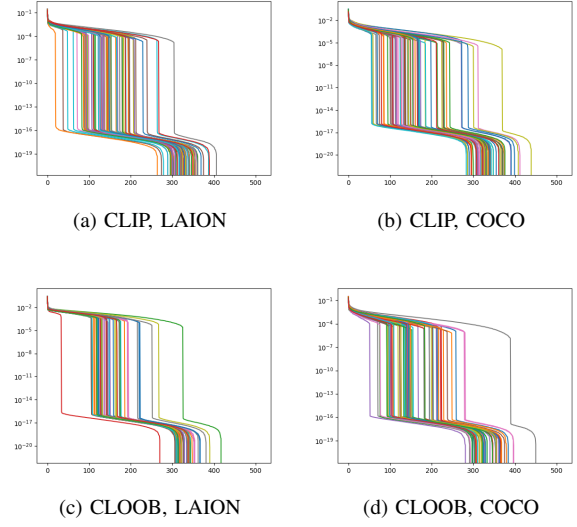


Fig. 13: Dimension collapse per cluster. Shown in this diagram is image embeddings. Similar to above the Y axis is the log of the singular value and the X axis is its index.

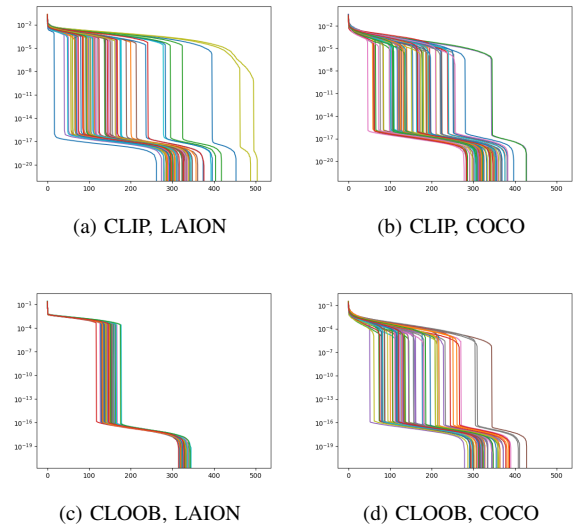


Fig. 14: Dimension collapse per cluster. Shown in this diagram is text embeddings.

V. DOWNSTREAM IMPACTS

Beyond their inherent theoretical significance, the aforementioned analyses exert tangible influence on the efficacy of these models across an array of pertinent tasks. This assertion is substantiated through the presentation of three empirical experiments, wherein we illustrate how the antecedent theoretical scrutiny lends itself to deriving actionable insights with real-world implications. It is imperative to underscore that all prognostications in this section were formulated exclusively *on the basis of the mathematical analysis alone*, antecedent to any downstream empirical examination. This distinctive approach not only underscores the empirical validity of our theoretical framework but also distinguishes this level of experimental validation as a rare occurrence within the landscape of machine learning research.

Prediction 1. *Despite the fact that CLOOB outperforms CLIP at within-modality Retrieval (fig. 3) and exhibits a smaller modality gap, CLIP will outperform CLOOB at cross-modality retrieval due to the stronger alignment between (text, image) pairs.*

To substantiate Prediction 1, we employ the metric of cross-modal retrieval, wherein we endeavour to retrieve, via kNN, the text embedding corresponding to a given image embedding and vice versa for the image embedding corresponding to a text embedding. Retrieval accuracy is assessed through both Top-5 and Top-1 accuracy metrics applied to the retrieved embeddings. The empirical findings, as delineated in table II, indicate superior performance by CLIP compared to CLOOB. Additionally, it is noteworthy that the overall retrieval performance is comparatively lower on MS COCO in contrast to LAION.

| Task | Dataset | Model | Accuracy 5 | Accuracy 1 |
|---------------|---------|-------|------------|------------|
| Text to Image | LAION | CLIP | 99.1% | 95.0% |
| | | CLOOB | 95.6% | 89.1% |
| | COCO | CLIP | 63.5% | 37.1% |
| | | CLOOB | 54.0% | 29.6% |
| Image to Text | LAION | CLIP | 98.9% | 95.0% |
| | | CLOOB | 95.3% | 87.6% |
| | COCO | CLIP | 65.3% | 38.7% |
| | | CLOOB | 56.8% | 31.0% |

TABLE II: Accuracy, precision, and recall for multimodal retrieval @5 with CLIP and CLOOB.

Prediction 2. *We predict that CLIP and CLOOB’s performance at multimodal retrieval is heavily influenced by the local dimension of the particular clusters that true target lies in, and that there is no correlation between global dimension and multimodal retrieval.*

To substantiate our observations regarding intrinsic dimensionality, we postulate a robust correlation between the Top-1 retrieval accuracy within a cluster—signifying the classification accuracy of each point within a cluster against its

complementary modality—and the area under the curve of the singular value plot corresponding to that cluster.

As delineated in Figure 15, a discernible correlation not only emerges between the area under the curve and the top-1 retrieval accuracy but also persists consistently across models. Our correlation coefficient, observed in LAION, remains akin for both CLOOB and CLIP, exhibiting dissimilarity from the coefficient observed in COCO. This consistent pattern, observed across divergent models with disparate global dimensions, serves to underscore the pivotal role played by local dimension in delineating the characteristics of joint embedding algorithms.

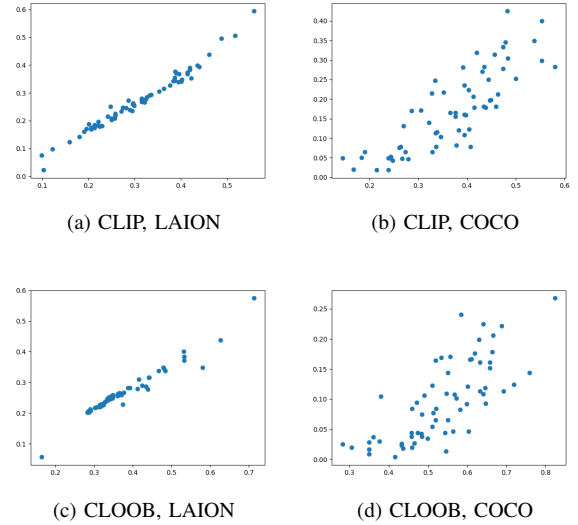


Fig. 15: Per cluster area under the curve for the intrinsic dimension plot against Top-1 retrieval accuracy. Notice the strong correlation and predictive powers of intrinsic dimensionality.

VI. CONCLUSIONS

This paper employs topological data analysis as a methodological lens to investigate the intricate embedding spaces inherent in CLIP and CLOOB. While affirming the strides achieved through algorithmic enhancements to address the modality gap [25], our findings underscore that rectifying the modality gap does not universally guarantee enhanced performance across all pertinent tasks. Our inquiry extends into the realm of joint encoders, contributing a pioneering analysis of local dimension. Notably, our study establishes that local dimension serves as a more robust predictor of performance than its global counterpart. The robustness of our theoretical framework is further substantiated through accurate predictions of experimental outcomes with tangible real-world implications.

REFERENCES

- [1] A. Ramesh, M. Pavlov, G. Goh, S. Gray, C. Voss, A. Radford, M. Chen, and I. Sutskever, “Zero-shot text-to-image generation,” in *Proceedings*

- of the 38th International Conference on Machine Learning, ser. Proceedings of Machine Learning Research, M. Meila and T. Zhang, Eds., vol. 139. PMLR, Jul. 18–24 2021, pp. 8821–8831. [Online]. Available: <https://proceedings.mlr.press/v139/ramesh21a.html>
- [2] K. Crowson, S. Biderman, D. Kornis, D. Stander, E. Hallahan, L. Castricato, and E. Raff, “VQGAN-CLIP: Open domain image generation and editing with natural language guidance,” 2022. [Online]. Available: <https://arxiv.org/abs/2204.08583>
 - [3] A. Nichol, P. Dhariwal, A. Ramesh, P. Shyam, P. Mishkin, B. McGrew, I. Sutskever, and M. Chen, “GLIDE: Towards photorealistic image generation and editing with text-guided diffusion models,” 2021. [Online]. Available: <https://arxiv.org/abs/2112.10741>
 - [4] C. Saharia, W. Chan, S. Saxena, L. Li, J. Whang, E. L. Denton, S. K. S. Ghasemipour, B. K. Ayan, S. S. Mahdavi, R. G. Lopes, T. Salimans, J. Ho, D. Fleet, and M. Norouzi, “Photorealistic text-to-image diffusion models with deep language understanding,” 2022. [Online]. Available: <https://arxiv.org/abs/2205.11487>
 - [5] A. Radford, J. W. Kim, C. Hallacy, A. Ramesh, G. Goh, S. Agarwal, G. Sastry, A. Askell, P. Mishkin, J. Clark, G. Krueger, and I. Sutskever, “Learning transferable visual models from natural language supervision,” in *Proceedings of the 38th International Conference on Machine Learning*, ser. Proceedings of Machine Learning Research, M. Meila and T. Zhang, Eds., vol. 139. PMLR, Jul. 18–24 2021, pp. 8748–8763. [Online]. Available: <https://proceedings.mlr.press/v139/radford21a.html>
 - [6] C. Eichenberg, S. Black, S. Weinbach, L. Parcalabescu, and A. Frank, “MAGMA – Multimodal augmentation of generative models through adapter-based finetuning,” 2021. [Online]. Available: <https://arxiv.org/abs/2112.05253>
 - [7] J.-B. Alayrac, J. Donahue, P. Luc, A. Miech, I. Barr, Y. Hasson, K. Lenc, A. Mensch, K. Millican, M. Reynolds *et al.*, “Flamingo: a visual language model for few-shot learning,” *arXiv preprint arXiv:2204.14198*, 2022.
 - [8] R. Patel and E. Pavlick, “Mapping language models to grounded conceptual spaces,” in *International Conference on Learning Representations*, 2021.
 - [9] A. Fürst, E. Rumetshofer, J. Lehner, V. Tran, F. Tang, H. Ramsauer, D. Kreil, M. Kopp, G. Klambauer, A. Bitto-Nemling, and S. Hochreiter, “CLOOB: Modern Hopfield networks with InfoLOOB outperform CLIP,” 2021. [Online]. Available: <https://arxiv.org/abs/2110.11316>
 - [10] T. Chen, S. Kornblith, M. Norouzi, and G. Hinton, “A simple framework for contrastive learning of visual representations,” 2020. [Online]. Available: <https://arxiv.org/abs/2002.05709>
 - [11] K. He, X. Zhang, S. Ren, and J. Sun, “Deep residual learning for image recognition,” 2015. [Online]. Available: <https://arxiv.org/abs/1512.03385>
 - [12] J. Li, D. Li, C. Xiong, and S. Hoi, “BLIP: Bootstrapping language-image pre-training for unified vision-language understanding and generation,” 2022. [Online]. Available: <https://arxiv.org/abs/2201.12086>
 - [13] X. Zhai, X. Wang, B. Mustafa, A. Steiner, D. Keysers, A. Kolesnikov, and L. Beyer, “LiT: Zero-shot transfer with locked-image text tuning,” in *Proceedings of the IEEE/CVF Conference on Computer Vision and Pattern Recognition*, 2022, pp. 18 123–18 133.
 - [14] Y. Zhang, H. Jiang, Y. Miura, C. D. Manning, and C. Langlotz, “Contrastive learning of medical visual representations from paired images and text,” *ArXiv*, vol. abs/2010.00747, 2020.
 - [15] H. Xu, G. Ghosh, P.-Y. Huang, D. Okhonko, A. Aghajanyan, and F. M. L. Z. C. Feichtenhofer, “Videoclip: Contrastive pre-training for zero-shot video-text understanding,” *ArXiv*, vol. abs/2109.14084, 2021.
 - [16] J. Li, R. R. Selvaraju, A. D. Gtmare, S. R. Joty, C. Xiong, and S. C. H. Hoi, “Align before fuse: Vision and language representation learning with momentum distillation,” in *NeurIPS*, 2021.
 - [17] C. Jia, Y. Yang, Y. Xia, Y.-T. Chen, Z. Parekh, H. Pham, Q. V. Le, Y.-H. Sung, Z. Li, and T. Duerig, “Scaling up visual and vision-language representation learning with noisy text supervision,” in *ICML*, 2021.
 - [18] N. Saunshi, O. Plevrakis, S. Arora, M. Khodak, and H. Khandeparkar, “A theoretical analysis of contrastive unsupervised representation learning,” in *Proceedings of the 36th International Conference on Machine Learning*, ser. Proceedings of Machine Learning Research, K. Chaudhuri and R. Salakhutdinov, Eds., vol. 97. PMLR, 09–15 Jun 2019, pp. 5628–5637. [Online]. Available: <https://proceedings.mlr.press/v97/saunshi19a.html>
 - [19] N. Saunshi, J. T. Ash, S. Goel, D. K. Misra, C. Zhang, S. Arora, S. M. Kakade, and A. Krishnamurthy, “Understanding contrastive learning requires incorporating inductive biases,” 2022. [Online]. Available: <https://arxiv.org/abs/2202.14037>
 - [20] Y. Wang, Q. Zhang, Y. Wang, J. Yang, and Z. Lin, “Chaos is a ladder: A new theoretical understanding of contrastive learning via augmentation overlap,” 2022. [Online]. Available: <https://arxiv.org/abs/2203.13457>
 - [21] L. Jing, P. Vincent, Y. LeCun, and Y. Tian, “Understanding dimensional collapse in contrastive self-supervised learning,” 2021. [Online]. Available: <https://arxiv.org/abs/2110.09348>
 - [22] Y. Tian, X. Chen, and S. Ganguli, “Understanding self-supervised learning dynamics without contrastive pairs,” 2021. [Online]. Available: <https://arxiv.org/abs/2102.06810>
 - [23] J.-B. Grill, F. Strub, F. Altché, C. Tallec, P. H. Richemond, E. Buchatskaya, C. Doersch, B. A. Pires, Z. D. Guo, M. G. Azar, B. Piot, K. Kavukcuoglu, R. Munos, and M. Valko, “Bootstrap your own latent: A new approach to self-supervised learning,” 2020. [Online]. Available: <https://arxiv.org/abs/2006.07733>
 - [24] X. Chen and K. He, “Exploring simple siamese representation learning,” 2021 *IEEE/CVF Conference on Computer Vision and Pattern Recognition (CVPR)*, pp. 15 745–15 753, 2021.
 - [25] W. Liang, Y. Zhang, Y. Kwon, S. Yeung, and J. Zou, “Mind the gap: Understanding the modality gap in multi-modal contrastive representation learning,” 2022. [Online]. Available: <https://arxiv.org/abs/2203.02053>
 - [26] D. Goldfarb, “Understanding deep neural networks using topological data analysis,” 2018. [Online]. Available: <https://arxiv.org/abs/1811.00852>
 - [27] I. Knyazeva and O. Talalaeva, “Topological data analysis approach for weighted networks embedding,” in *Networks in the Global World V*, A. Antonyuk and N. Basov, Eds. Cham: Springer International Publishing, 2021, pp. 81–100.
 - [28] S. Watanabe and H. Yamana, “Topological measurement of deep neural networks using persistent homology,” *Annals of Mathematics and Artificial Intelligence*, vol. 90, pp. 75–92, 2020.
 - [29] N. Elyasi and M. H. Moghadam, “An introduction to a new text classification and visualization for natural language processing using topological data analysis,” 2019. [Online]. Available: <https://arxiv.org/abs/1906.01726>
 - [30] L. McInnes, J. Healy, and J. Melville, “UMAP: Uniform manifold approximation and projection for dimension reduction,” 2018. [Online]. Available: <https://arxiv.org/abs/1802.03426>
 - [31] C. Malzer and M. Baum, “A hybrid approach to hierarchical density-based cluster selection,” 2019. [Online]. Available: <https://arxiv.org/abs/1911.02282>
 - [32] L. Kushnareva, D. Cherniavskii, V. Mikhailov, E. Artemova, S. Barannikov, A. Bernstein, I. Piontkovskaya, D. Piontkovski, and E. Burnaev, “Artificial text detection via examining the topology of attention maps,” 2021. [Online]. Available: <https://arxiv.org/abs/2109.04825>
 - [33] H. Elhaddadi, S. J. Canavan, and P. J. Rosen, “AffectiveTDA: Using topological data analysis to improve analysis and explainability in affective computing,” *IEEE Transactions on Visualization and Computer Graphics*, vol. 28, pp. 769–779, 2022.
 - [34] G. Ilharco, M. Wortsman, R. Wightman, C. Gordon, N. Carlini, R. Taori, A. Dave, V. Shankar, H. Namkoong, J. Miller, H. Hajishirzi, A. Farhadi, and L. Schmidt, “OpenCLIP,” Jul. 2021. [Online]. Available: <https://doi.org/10.5281/zenodo.5143773>
 - [35] B. Poole, S. Ozair, A. Van Den Oord, A. Alemi, and G. Tucker, “On variational bounds of mutual information,” in *Proceedings of the 36th International Conference on Machine Learning*, ser. Proceedings of Machine Learning Research, K. Chaudhuri and R. Salakhutdinov, Eds., vol. 97. PMLR, 09–15 Jun 2019, pp. 5171–5180. [Online]. Available: <https://proceedings.mlr.press/v97/poole19a.html>
 - [36] H. Ramsauer, B. Schäffl, J. Lehner, P. Seidl, M. Widrich, L. Gruber, M. Holzleitner, T. Adler, D. Kreil, M. K. Kopp, G. Klambauer, J. Brandstetter, and S. Hochreiter, “Hopfield networks is all you need,” in *International Conference on Learning Representations*, 2021. [Online]. Available: <https://openreview.net/forum?id=tL89RnzHicd>
 - [37] C. Schuhmann, R. Vencu, R. Beaumont, R. Kaczmarczyk, C. Mullis, A. Katta, T. Coombes, J. Jitsev, and A. Komatsuzaki, “LAION-400M: Open dataset of CLIP-filtered 400 million image-text pairs,” 2021. [Online]. Available: <https://arxiv.org/abs/2111.02114>
 - [38] C. Cortes and V. Vapnik, “Support-vector networks,” *Machine learning*, vol. 20, no. 3, pp. 273–297, 1995.

- [39] Y. Zhou, R. Zhang, C. Chen, C. Li, C. Tensmeyer, T. Yu, J. Gu, J. Xu, and T. Sun, "LAFITE: Towards language-free training for text-to-image generation," 2021. [Online]. Available: <https://arxiv.org/abs/2111.13792>
- [40] S. Matiana, J. Smith, R. Teehan, L. Castricato, S. Biderman, L. Gao, and S. Frazier, "Cut the carp: Fishing for zero-shot story evaluation," *arXiv preprint arXiv:2110.03111*, 2021.
- [41] J. D. M.-W. C. Kenton and L. K. Toutanova, "Bert: Pre-training of deep bidirectional transformers for language understanding," in *Proceedings of NAACL-HLT*, 2019, pp. 4171–4186.

APPENDIX

A. Ablations across hyperparameters

Our experiments with UMAP are potentially confounded by arbitrary choices made by UMAP in how to lay out the lower dimensional embedding. Here we plot a range of hyperparameter choices for UMAP, showing that the observed separation and clustering appears to hold for most parameter choices, with increasing `min_dist` and `n_neighbors` blurring out the observed structure.

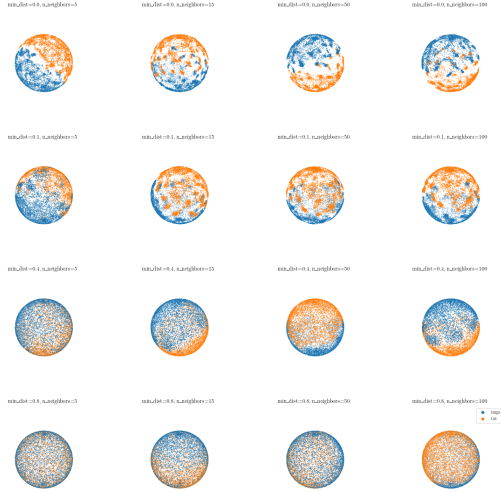


Fig. 16: CLIP ViT-B/16




Fig. 17: CLOOB ViT-B/16