

Neural Semantic Parsing with Extremely Rich Symbolic Meaning Representations

Xiao Zhang
University of Groningen
Center for Language and Cognition
xiao.zhang@rug.nl

Gosse Bouma
University of Groningen
Center for Language and Cognition
g.bouma@rug.nl

Johan Bos
University of Groningen
Center for Language and Cognition
johan.bos@rug.nl

Current open-domain neural semantics parsers show impressive performance. However, closer inspection of the symbolic meaning representations they produce reveals significant weaknesses: sometimes they tend to merely copy character sequences from the source text to form symbolic concepts, defaulting to the most frequent word sense based in the training distribution. By leveraging the hierarchical structure of a lexical ontology, we introduce a novel compositional symbolic representation for concepts based on their position in the taxonomical hierarchy. This representation provides richer semantic information and enhances interpretability. We introduce a neural "taxonomical" semantic parser to utilize this new representation system of predicates, and compare it with a standard neural semantic parser trained on the traditional meaning representation format, employing a novel challenge set and evaluation metric for evaluation. Our experimental findings demonstrate that the taxonomical model, trained on much richer and complex meaning representations, is slightly subordinate in performance to the traditional model using the standard metrics for evaluation, but outperforms it when dealing with out-of-vocabulary concepts. This finding is encouraging for research in computational semantics that aims to combine data-driven distributional meanings with knowledge-based symbolic representations.

1. Introduction

The task of formal semantic parsing is to map natural language expressions (words, sentences and texts) to unambiguous interpretable formal meaning representations. The components of these meaning representations can be divided into two parts: the domain-independent logical symbols (such as negation \neg , conjunction \wedge , disjunction \vee , equality $=$, and the quantifiers \exists , \forall), and the non-logical symbols (the concepts and relations between them—the predicates), possibly tailored to a specific domain. It is the latter component that forms the focus of this article, as we see several shortcomings in the way predicates are represented in mainstream computational semantics, since this is usually done by combining a lemma, part-of-speech tag and sense number. This representation of concepts is not only language-specific, but also doesn't exploit the power of pre-trained language models used in neural approaches, currently the state of

the art in semantic parsing (Bai, Chen, and Zhang 2022; Martínez Lorenzo, Maru, and Navigli 2022; Wang et al. 2023).

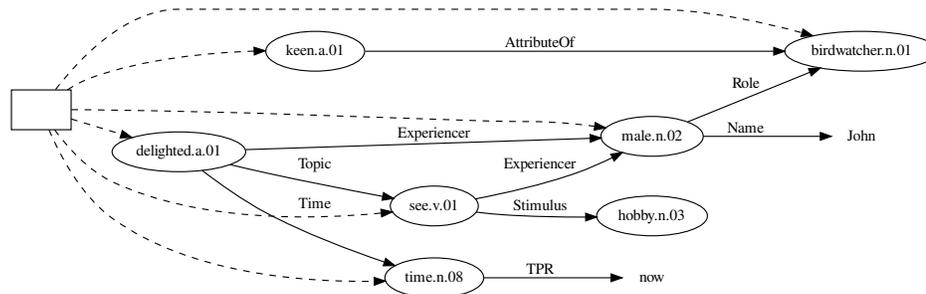


Figure 1

Graphical display of a meaning representation for the sentence *John, a keen birdwatcher, was delighted to see a hobby* in the style of the Parallel Meaning Bank. Oval nodes represent concepts, boxed nodes introduce contexts, and labeled edges denote thematic roles or semantic relations.

Let us elaborate on this a bit further to make our point clear. Figure 1 shows a meaning representation in the form of a directed acyclic graph, as is common in currently used frameworks in computational semantics (Allen, Swift, and de Beaumont 2008; Banarescu et al. 2013; Oepen et al. 2020a; Abzianidze, Bos, and Oepen 2020; Bos 2023). The nodes represent concepts that are symbolized by the lemmas of the content words (nouns, verbs, adjectives, adverbs) that triggered them. As content words are often polysemous, they are usually disambiguated using one of the standard lexical ontologies, including WordNet (Fellbaum 1998), OntoNotes (Hovy et al. 2006), VerbNet (Bonial et al. 2011) and BabelNet (Navigli and Ponzetto 2012). This can be done by adding a part-of-speech sign and sense number suffix to the symbol, and is mainstream practice across a wide spectrum of semantic formalisms, such as AMR (Banarescu et al. 2013), BMR (Martínez Lorenzo, Maru, and Navigli 2022), DRS (Bos et al. 2017), PTG (Hajič et al. 2012), EDS (Oepen and Lønning 2006). However, the (interrelated) problems that we observe with this approach are the following:

- The same concept can be expressed in various ways (synonyms in the same language, or with different lemma’s in different languages). Yet, they are usually represented with different predicate symbols;
- The predicate symbols possess minimal or no inherent semantic structure. This makes it impossible to determine how they are related to other predicates without access to external knowledge bases;
- The predicate symbols are essentially atomic. Yet, a neural network’s tokenizer will typically break down the symbols into meaningless sequences of characters to reduce the size of its vocabulary.

The first problem can be illustrated with a simple example. Consider the English synonyms *car* and *automobile*. In most current approaches, their concepts would be represented with different predicate symbols (e.g., *car.n.01* and *automobile.n.01*, following WordNet), even though they share the same lexical meaning. For non-English lexical-

izations for this concept, for instance Italian *macchina* or French *voiture*, one could opt to use English-based predicate symbols (as is done by Abzianidze et al. (2017) or use a multi-lingual lexical ontology (Tedeschi and Navigli 2022), but these solutions are not language-neutral.

The second problem has risen more to the foreground with the rise of distributional semantics to capture word meanings. While certain predicate symbols exhibit an accidental internal structure that provides additional insight about them (e.g., *black-bird.n.01* is a kind of *bird.n.01*), for most symbols, it is not possible to determine, without external resources, that *dog.n.01* is closely related to and compatible with *animal.n.01* or *puppy.n.01*. This is in stark contrast with semantics based on embeddings where meanings are represented by large vectors based on their contextual occurrences in corpora (Mikolov, Yih, and Zweig 2013). Some attempts have already been made to close the gap between semantic networks and semantic spaces (Rothe and Schütze 2015; Saedi et al. 2018; Scarlini, Pasini, and Navigli 2020; Lees et al. 2020).

The third problem is perhaps more of a theoretical issue, with the desire to use a clean and sound methodology for composing meanings. From an engineering point of view, what happens under the hood of a semantic parser isn't that important as long as it produces satisfactory accuracy scores. However, a clear disadvantage is that predicted concepts are not guaranteed to exist in the external knowledge base (e.g., WordNet).

These three issues were not particularly pressing in the past or considered problematic, perhaps mainly because word sense disambiguation was seen as a separate task in the sequential symbolic pipeline of traditional semantic parsing. However, the advent of neural methods in semantic processing has magnified these concerns. Neural networks, due to their statistical nature, are confined to their training data distribution, and are therefore struggling in understanding and generating out-of-distribution concepts (Groschwitz et al. 2023). Additionally, neural networks tend to find typographical correspondences between the input words and output concepts (Edman 2024), thereby copying from the input which, we argue, artificially inflates parsing performance scores. Nevertheless, we believe that pre-trained language models possess the capability to comprehend the semantics of unseen words and concepts within context, but the current representations used in semantic parsing form an obstacle to exploit it.

Let us illustrate this issue with the following scenario. Consider a neural semantic parser trained on a corpus that pairs English sentences with meanings that encode concepts in the standard symbolic format based on a lemma and a sense number. We give this parser the sentence in Figure 1 about birdwatcher John who spotted a hobby, a rare type of falcon. Assume that the word *hobby* is not in the training data at all. It is very likely that this kind of parser would associate the word *hobby* with the incorrect concept *hobby.n.01*, the "spare-time activity" sense, because it learned how to lemmatize from other examples and the suffix "n.01" appears to be the most frequent noun sense. By chance, the parser could produce the correct concept *hobby.n.03* (the bird sense), maybe because the suffix "n.03" is often associated with lemmas that end in "by". In our view, we don't want to develop semantic parsers that make a *wild guess* for unknown concepts. Instead, we would like to develop semantic parsers that make an *educated guess*: perhaps it could come up with a concept that it has seen during training, e.g., *bird.n.01* or even *falcon.n.01* that appears in a similar context as the sentence it tries to parse. Our aim is to combine pre-trained language models with symbolic meaning representations. One possibility to achieve this is to combine semantic parsing with word sense disambiguation based on sense embeddings but this approach requires extensive resources and is not language neutral. Instead, we present a way to develop such a semantic parser by making use of taxonomical encodings.

2. Taxonomical Encodings

In this article we radically deviate from the view of representing non-logical symbols based on lemmas, part-of-speech tags and sense numbers. Instead we introduce a way to encode concepts and relations with internally structured blocks of meaning based on external lexical ontologies or taxonomies. These predicate symbols are not directly interpretable for human beings as they do not correspond to units of language. For instance, the taxonomical encodings for *cat* and *dog* share a common prefix that tells us that both are of the category *mammal*. The encodings for adjectives like *good* and *bad* will be very similar, with the only difference indicating that they are antonyms. The idea, illustrated in Figure 2, draws inspiration from research in image classification (Mukherjee, Garg, and Roy 2021; Bertinetto et al. 2020).

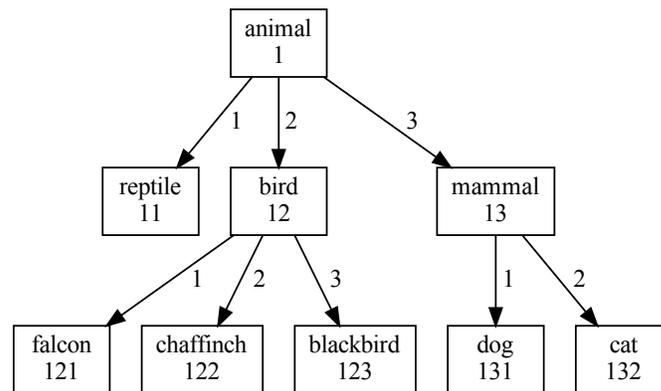


Figure 2

Simple illustration of a taxonomical encoding. Each box denotes a concept within a typical ontological ISA-hierarchy. The longer the encoding, the more specific its concepts is.

Our research questions are the following. First of all, how can we take existing lexical ontologies as a starting point to encode symbols for concepts (nouns, verbs, adjectives, adverbs) in a compositional way? Secondly, are current neural models actually capable of learning these abstract symbols that have no direct connection with any surface form of language, without reducing parsing performance too much? And finally, do taxonomical encodings of concepts give the semantic parser the ability to make sense of out-of-distribution concepts by assigning a meaning that is compatible with or close to the ground truth, rather than producing a symbol based on the lemma of the word and hoping for the best. In other words, can the parser make an *educated guess* based on distributional meaning rather than on superficial features when it encounters word meanings that it has never seen before, taking advantage of pre-trained language models?

Our work’s primary contribution lies in presenting a taxonomy-based approach to meaning representation, which is very distinct from prior methods. Accordingly, we connect symbolic and neural techniques in a semantic parsing system. It is *symbolic* because the semantic parser generates interpretable and transparent meaning represen-

tations. It is *neural* because it harnesses the power of distributional meaning models and neural networks to enhance robustness in unexpected circumstances. A direct consequence of our new approach to semantic parsing is that current evaluation methods, that are based on graph matching, are not sufficient for our purposes, as comparing concepts will be beyond simple string matching and needs to be based and implemented using semantic rather than syntactic similarity. Hence, to assess the capabilities to deal with out-of-vocabulary concepts, we have developed a new challenge test and new semantic evaluation tools. Our experiments reveal that our new representation-based parser performs comparably to the original representation in standard tests but excels in predicting unknown concepts on challenge sets.

3. Background and Related Work

3.1 Semantic Parsing

Early approaches to semantic parsing were mostly based on rule-based systems with compositional semantics defined on top of a syntactic structure obtained by a parser (Woods 1973; Hendrix et al. 1977; Templeton and Burger 1983). The development of syntactic treebanks contributed to the creation of robust statistical syntactic parsers, thereby facilitating semantic parsing with broad coverage (Bos et al. 2004). The emergence of neural methodologies and the availability of extensive semantically annotated datasets (Bos et al. 2017; Banarescu et al. 2013; Abzianidze et al. 2017) marked a shift in semantic parsing techniques, diminishing the emphasis on syntactic analysis (van Noord and Bos 2017). The introduction of pre-trained language models within the sequence-to-sequence framework led to further enhancements in parsing accuracy (Samuel and Straka 2020; Shou and Lin 2021; Lee et al. 2021, 2022; Bai, Chen, and Zhang 2022; Martínez Lorenzo, Maru, and Navigli 2022; Wang et al. 2023).

Various meaning representations have been the target for semantic parsing (Oepen et al. 2020b). Dominating in the field is semantic parsing for Abstract Meaning Representation, AMR, facilitated by the large supply of annotated data and the simplicity of its meaning structures. In this work we focus on DRS, a richer meaning representation, a semantic formalism that drew substantial interest in computational semantics (Bos et al. 2004; Evang and Bos 2016; van Noord et al. 2018b; van Noord, Toral, and Bos 2019; Evang 2019; Liu, Cohen, and Lapata 2019; van Noord, Toral, and Bos 2020; Wang et al. 2021; Poelman, van Noord, and Bos 2022; Wang et al. 2023).

3.2 Evaluating Semantic Parsing

A common way of evaluating semantic parsing is to compare parser output with a gold standard using graph overlap (Allen, Swift, and de Beaumont 2008; Cai and Knight 2013; van Noord et al. 2018a). A well-known implementation is *Smatch*, *Semantic Match*, that measures the structural similarity by mapping graphs into triples and determining the maximum amount of triples that are shared by two semantic graphs, computed by taking the harmonic mean of precision and recall of matching triples (Cai and Knight 2013). *Smatch* is mostly used to assess AMR parsing, but not exclusively, and Poelman, van Noord, and Bos (2022) adopt it for DRS parsing. The original *Smatch* implements matching of semantic material without further nuances, so several variations and extensions of *Smatch* have been proposed and developed to enhance semantic evaluation.

Cai and Lam (2019) argue that more weight should be given to triples that form the core of the meaning expressed by a semantic graph. They propose a variant of *Smatch*

that based root-distance by reducing the significance of triple matches that are further away from the root of the graph (Cai and Lam 2019). In the meaning representations of our choice, DRS, there is no designated root, so we cannot adopt this variant of Smatch straightaway. Although we think the idea of giving more importance to triples that form the core of the meaning expressed by a text is interesting, we believe more research is required to establish what exactly constitutes this and we therefore will consider this outside the scope of this article.

Opitz, Parcalabescu, and Frank (2020) argue that the "hard" matching of Smatch is not always justified and propose S^2 Match, *Soft Similarity Match*, by implementing a graded semantic match of concepts with the help of a distance function that computes a number between 0 and 1. The distance function can be anything that fulfills its purpose. Opitz, Parcalabescu, and Frank (2020) showcase their idea using GloVe embeddings to get a similarity score between lemmas. Wein and Schneider (2022) propose LaBSE embeddings (Feng et al. 2022) to compute the similarity between two concepts in different languages for cross-lingual comparison of meaning representations. However, these choices of distance functions ignore scenarios where different concepts are expressed by the same lemma. We embrace the use of S^2 Match in our work but will replace the distance function by an operation that measures the ontological distance between two concepts or relations.

3.3 WordNet

We make heavy use of the lexical ontology WordNet, a handcrafted electronic dictionary (Fellbaum 1998). In WordNet, words are organized around *synsets*, i.e., sets of words that have similar meanings. A synset consists of one or more words; an ambiguous word (a word with more than one *sense*) is placed into several synsets, one for each distinct meaning. Synsets are connected to each other by several semantic relations (see below). Each synset has a unique identifier, a 9-digit number based on the byte offset in the WordNet database, where the first number identifies the part of speech.

The original WordNet was designed for English (Fellbaum 1998). Subsequent efforts have been undertaken to establish WordNets for various languages and to develop multilingual lexical resources (Navigli and Ponzetto 2012; Vossen 1998; Bond and Foster 2013), or to include WordNet into a formal ontology (Gangemi et al. 2003) and to integrate it with Wikipedia (Suchanek, Kasneci, and Weikum 2008; Speer, Chin, and Havasi 2017).

Only parts of speech of content words are included in WordNet: nouns (n), verbs (v), adjectives (a), and adverbs (r). There are several ways to refer to a specific synset: by using the unique identifier, or more commonly, by a combination of lemma, part of speech, and sense number of one of its members. For instance, the English noun *hobby* is placed into three synsets in Princeton's WordNet for English: the first sense, *hobby.n.01*, is glossed as "an auxiliary activity", and two of its other synset members are *pursuit.n.03* and *avocation.n.01*; *hobby.n.02* denotes the sense of plaything for children, and *hobby.n.03* refers to the bird of prey with the scientific name *Falco subbuteo*.

The power of WordNet manifests itself by the relations between synsets that it offers. The hypernym and hyponym relations connect generic with specific synsets. For instance, the direct hypernym of *hobby.n.03* is *falcon.n.01*. Synsets that share the same hypernym are called co-hyponyms. For example, *hobby.n.03* and *peregrine.n.01* are co-hyponyms, as they are both falcons. Verbs are similarly organised in WordNet, but the term *troponym* is used instead of hyponym to indicate a more fine-grained sense of a verb. For instance, *falcon.v.01* is a troponym of *hunt.v.01*. Some verbs are related to other

verbs via the *entailment* relation, e.g., *oversleep.v.01* entails *sleep.v.01*, and some verbs have derivationally related forms corresponding to nouns, e.g., *hunt.v.01* is related to *hunt.n.08*.

Adjectives and adverbs are quite differently inserted into WordNet than nouns and verbs are. Adjectives are arranged by falling into one of the categories of *head* and *satellite*, the former playing a more pivotal role, and the latter a specialisation of a certain adjective. For some adjectives, there exists the *antonym* relation between synsets of head adjectives, indicating opposite meanings. For instance, *good.a.01* and *bad.a.01* are antonyms, with satellites *cracking.a.01*, *superb.a.02*, among others, for the former, and *awful.a.01* and *terrible.a.02* (among many others) for the latter. Some adjectives are connected to attribute nouns, e.g., *fast.a.01* has the attribute synset *speed.n.02*. Adjectives are also connected to their derivationally related forms of verbs and nouns. Some adverbs are connected to adjective by the *pertainym* relation, e.g., *quickly.r.01* is a pertainym of *quick.a.01*. However, there are several adverbs that have no connection with other synsets in WordNet.

The structure of WordNet triggered various proposals to calculate some kind of similarity score between two concepts: the Wu-Palmer similarity (Wu and Palmer 1994), the Resnik similarity (Resnik 1995) and the Leacock & Chodorow similarity (Leacock and Chodorow 1998). In our work, we employ the Wu-Palmer method to compute the conceptual distance between synsets, because it is the simplest of the three and suffices for our purposes. It calculates the distance of two synsets by computing the ratio of the depth of their least common subsumer (LCS, e.g., the first hypernym they share) and the depths of the two synsets, as shown in Equation 1.

$$\text{WPS} = 2 * \frac{\text{depth}(\text{LCS}(s_1, s_2))}{\text{depth}(s_1) + \text{depth}(s_2)} \quad (1)$$

For instance, the WPS of the first and third (semantically unrelated) senses of the noun *hobby* is low: $\text{WPS}(\text{hobby.n.01}, \text{hobby.n.03})=0.087$, whereas the similarity between *hobby* (the bird) and *falcon* is high: $\text{WPS}(\text{falcon.n.01}, \text{hobby.n.03})=0.963$. Note that the similarity metrics mentioned are grounded in WordNet’s taxonomy and typically are most appropriate for noun comparisons, and less so for other parts of speech. In Section 4, we delve into the distinct taxonomies of verbs, adjectives, and adverbs in WordNet. These structural differences lead to inaccuracies in measuring concept similarity for non-noun categories using the existing WordNet taxonomy. To address this issue, we calculate the similarity using the taxonomy encodings described in Section 4 instead of using original WordNet taxonomy. It should also be highlighted that cosine similarity is commonly employed for assessing the similarity between two vectors, which could also be applied to our encodings discussed in Section 2. However, this method is less preferred because it would assign equal weight to every element within the vector, thereby overlooking the inherent hierarchical structure of encodings.

3.4 Non-logical Symbols, Concepts, and Word Senses

Symbolic meaning representations consists of the logical and non-logical parts. The non-logical symbols, the predicates and relations, define the concepts in the domain of interest. Here we assume an open-domain approach where nouns, verbs, adjectives

and adverbs are mapped to predicates taken from an ontology, proper names¹ and numbers are mapped to literals, and prepositions and implicit arguments are mapped to an inventory of roles and relations.

In NLP, distinct formats for non-logical symbols have been adopted, ranging from words, lemmas, a combination of a lemma and a sense number, to entries in a lexical ontology. In AMR, predicate symbols are typically derived from PropBank framesets (Kingsbury and Palmer 2002), formatted either as lemma-sense and are restricted to verbs. Nouns in AMR are simply represented by their lemmas, and not subject to further disambiguation. In DRS in the style of the Parallel Meaning Bank (Abzianidze et al. 2017, PMB) predicates for noun, verbs, adjectives and adverbs follow the corresponding WordNet synsets and adheres strictly to the lemma-pos-sense format (Figure 1).

Hence, one important subtask of semantic parsing is Word Sense Disambiguation (WSD), the process of identifying the appropriate meaning of a word within its context. Traditionally, this is approached as a classification task with the goal of selecting the correct sense from a set of predefined sense inventories (Bevilacqua et al. 2021). In contrast, the task of concept prediction in semantic parsing is treating WSD as a generative task. Here, semantic parsers are expected to generate the correct word sense without given the inventories of senses. This presents a significant challenge, as it is considered currently “impossible” to accurately generate word senses without external knowledge sources, particularly when the word senses have not been encountered in the training data (Groschwitz et al. 2023).

The treatment of the WSD task by neural networks can essentially be viewed as a computation involving the comparison of sense embeddings. This involves computing the embedding of a word within its context and contrasting this with the neural encoding listed in the sense inventory. In the case of semantic parsing, the sense number system acts as an instrument for sense prediction. However, numbering senses is fairly arbitrary, only constrained by the tendency that senses encountered frequently in corpora get assigned a low sense number. Consequently, for concepts not encountered in the training data, predicting whether a word corresponds to sense number 3, 4 or 5 holds no distinguishable difference: the best strategy to use for a WSD component would be choosing a low sense number, like 1 or 2. A new representation for concepts presented in Section 4 addresses this issue by refraining from using sense numbers and instead incorporating taxonomical information in concept representation.

Using *sense embeddings* is perhaps an alternative. Various approaches have been introduced to generate the sense embeddings: AutoExtend (Rothe and Schütze 2015) derives synset and lexeme embeddings from word embeddings, and SensEmbBERT (Scarlina, Pasini, and Navigli 2020) employs the word2vec algorithm (Mikolov et al. 2013) for training on a sense-annotated corpus. There are two potential approaches to incorporate sense embeddings, but each has its own limitations. The first method involves replacing the model and tokenizer’s embeddings with pre-trained sense embeddings to provide the model with a basic understanding of WordNet senses. However, this method faces two drawbacks: the pre-trained sense embeddings are independently trained, leading to compatibility issues, such as mismatched dimensions (300 dimensions for AutoExtend and 2048 for SensEmbBERT, which do not align with the 768 dimensions of the T5-base model and 1024 dimensions of the T5-large). The second problem is that this method

1 Named entity linking and grounding is an important part of semantic processing, but is outside the scope of this article and not relevant for meeting our research objectives.

would drastically increase the size of tokenizer’s dictionary, considering that WordNet has more than 100,000 senses.

Another approach is to use the embeddings in the same way as our proposed encodings. However, the substantial dimensionality of embeddings, represented by floating-point numbers, means that explicitly merging them into representations of meaning would significantly increase the representation length. Although compressing their dimensions and transforming the numbers into integers could serve as a potential solution, this approach would result in a huge information loss. Additionally, the interpretability of the resulted embeddings is substantially lower compared to our proposed symbolic encodings, and is relying on annotated corpora available only for a few languages.

3.5 Discourse Representation Structures

In order to run our experiments we need a reasonably-sized annotated corpus of sentences and their meaning representations. Several such annotated corpora are available for AMR, Abstract Meaning Representation (Banarescu et al. 2013), and the majority of current semantic parsing methods are developed using AMR dataset. However, for our purposes, we are not able to make use of these linguistic resources because only part of the non-logical symbols (predicates) are disambiguated in AMR, as we outlined in the previous section).

Instead, we will work with a variant of Discourse Representation Structure (DRS), the meaning representation proposed in Discourse Representation Theory (Kamp and Reyle 1993). The Parallel Meaning Bank (PMB) offers a large corpus of sentences paired with DRSs with concepts represented by WordNet synsets and a neo-Davidsonian event semantics with VerbNet-inspired thematic roles.

x_1	x_2	x_3	s_1	s_2	e_1	x_4
male.n.02(x_1)	Name(x_1 , "John")					
keen.a.01(s_1)	AttributeOf(s_1, x_3)					
person.n.01(x_2)	$x_2 = x_1$ Role(x_2, x_3)					
birdwatcher.n.01(x_3)						
delighted.a.01(s_2)	Experiencer(s_2, x_1) Topic(s_2, e_1)					
see.v.01(e_1)	Experiencer(e_1, x_1) Stimulus(e_1, x_4)					
hobby.n.03(x_4)						

```
male.n.02 Name "John"
keen.a.01 AttributeOf +2
person.n.01 EQU -2 Role +1
birdwatcher.n.01
delighted.a.01 Experiencer -3 Topic +1
see.v.01 Experiencer -1 Stimulus +1
hobby.n.03
```

Figure 3

Discourse Representation Structure for a sentence shown in box format (left) and sequence notation (right). The corresponding graph for this DRS is shown in Figure 1.

The formal language of DRS consists of discourse referents, and DRS conditions. DRS conditions are predicates applied to discourse referents, relations between discourse referents or literals, or comparison statements (i.e., equality, approximately, temporal precedence, see Appendix). DRSs are recursive data structures; complex DRSs can be constructed to express negation, conjunction, and discourse relations.

An example DRS in box format, the equivalent for the meaning representation graph in Figure 1, is shown on the left in Figure 3. However, in our experiments in Section 6, we will use neither of these formats when training our semantic parsing models. Instead, we will use the sequence notation for DRS where variables are replaced by De Bruijnian indices (Bos 2023). The sequence notation is a convenient way for training neural semantic parsers that are based on seq2seq architectures, because there are

variables names and a minimal amount of punctuation symbols. Our running example in sequence notation is shown on the right in Figure 3.

4. Encoding Concepts and Relations

There are four parts of speech in WordNet, all with a different ontological organisation. Therefore, we describe for each category how we compute its taxonomical encodings. These encodings will be our new way to represent concepts in a formal meaning representation and used to improve semantic parsing. We use Princeton WordNet version 3.0 (Fellbaum 1998), compatible with the Parallel Meaning Bank.

4.1 Nouns

For the encoding of nouns we will make use of the WordNet hyponym-hypernym relation between synsets. Each noun synset has one or more hypernyms, except *entity.n.01*, which therefore represents the most general synset. For noun synsets with more than one synset (i.e., indicating multiple inheritance) we consider just one of the possible hypernyms.

This procedure maps all the noun synsets to one large isa-hierarchy with the top node *entity.n.01*. Given a synset within this obtained hierarchy, we give each direct hyponym-hypernym edge a label (a single ASCII character, excluding the zero "0"), ensuring that the labels for each co-hyponyms are all distinct². Once we have done this for each edge, we can read off a unique sequence of labels for each synset. The maximum length of this sequence is the maximum depth of hyponym-hypernym links in WordNet. We pad encodings with trailing zeroes in order to give each synset encoding the same length³. The number of different labels that we need corresponds to the maximum of co-hyponyms for a synset in WordNet.

Table 1 gives a snapshot of how this labeling works. The resulting taxonomical code gives us a symbolic representation that groups similar concepts (i.e., synsets) together based on their internal structure. The more labels that they share from left-to-right in the encoding, the more they have in common. The more zeroes an encoding has, the more general its synsets is. To distinguish noun synsets from other parts of speech, we attach the prefix "n" to the encoding.

4.2 Verbs

For verb synsets we follow essentially the same procedure as for nouns presented in the previous section making use of the troponym and entailment relations available in WordNet. However, the hierarchy of verbs is much flatter than that of nouns, resulting in too many top nodes (synsets without hypernym). For verb synsets without a hypernym, we create edges to noun synset to which they are derivationally related, as shown in Table 2. For noun synsets inserted in this way, we expand the hierarchy as we did for nouns. To distinguish verb concepts from noun-derived concepts, we attach the prefix "v" to it.

² In cases where concepts exhibit multiple inheritances, we choose the first hypernym path.

³ Initial experiments comparing with padded and non-padded encodings reveal that models with padding outperform those without. We also experimented with pruning the encodings, removing nodes in the hierarchy that are non-branching and do not appear in the data. But this idea also yielded worse results.

Table 1

Snapshot of generated taxonomy encodings for a group of related noun synsets. Synonyms receive the same encodings, hyponyms get encodings that are more specific (less zeroes).

WordNet synset member	WordNet ID	Taxonomical encoding
entity.n.01	100001740	n1000000000000000000000
food.n.01	100021265	n1233100000000000000000
beverage.n.01	107881800	n1233110000000000000000
drink.n.03	107881800	n1233110000000000000000
alcoholic_drink.n.01	107884567	n1233111000000000000000
alcohol.n.01	107884567	n1233111000000000000000
brew.n.01	107886572	n1233111100000000000000
beer.n.01	107886849	n1233111110000000000000
booze.n.01	107901587	n1233111200000000000000
brandy.n.01	107903208	n1233111210000000000000

Table 2

Snapshot of generated taxonomy encodings that link verb synsets to a noun synset.

WordNet synset member	WordNet Id	Taxonomical encoding
change_of_integrity.n.01	100376063	n1111211500000000000000
separation.n.09	100383606	n1111211510000000000000
removal.n.01	100391599	n1111211511000000000000
get_riid_of.v.01	202224055	v1111211511100000000000
throw_away.v.01	202222318	v1111211511110000000000
abandon.v.01	202228031	v1111211511111000000000
dump.v.02	202224945	v1111211511120000000000

4.3 Adjectives and Adverbs

For adjective synsets we create a hierarchical link between satellites and their heads. The head adjectives will be related to noun synsets using derivationally related verb or noun synsets or attribute nouns. To distinguish the adjective encodings, we attach the prefix "a" to it. Antonyms receive the same encodings but are decorated with a positive or negative suffix⁴. WordNet doesn't provide information whether an antonym is positive or negative, so we use a simple heuristic to check the prefix of the adjective's lemma (im-, non-, un-), see van Son Chantal, van Miltenburg, and Morante (2016); Blanco and Moldovan (2010). Adverbs are linked to adjectives via the pertainym relation and receive the same encoding but with the prefix "r".

⁴ When calculating the Wu-Palmer similarity between adjectives/adverbs, this suffix is moved to the end of the last non-zero character.

Table 3

Snapshot of generated taxonomy encodings that link adjective and adverb synsets to a noun synset. Encodings for adjectives and adverbs have an additional suffix encoding polarity.

WordNet synset member	WordNet Id	Taxonomical encoding
speed.n.02	105058140	n1133931000000000000000
fast.a.01	300976508	a1133931100000000000000+
fast.r.01	400086000	r1133931100000000000000+
lazy.a.01	300981304	a1133931121000000000000-
slow.a.01	300980527	a1133931120000000000000-
slowly.r.01	400161630	r1133931120000000000000-
quick.a.01	300979366	a1133931130000000000000+
haste.n.01	105060189	n1133931300000000000000
abruptness.n.03	105060476	n1133931310000000000000
sudden.a.01	301143279	a1133931311000000000000
all_of_a_sudden.r.02	400061677	r1133931311000000000000
suddenly.r.01	400061677	r1133931311000000000000

4.4 Roles, Operators and Discourse Relations

The meaning representations that we employ follow a neo-Davidsonian way of representing events (Parsons 1990), where events are related to their participants by a close set of thematic roles, i.e., Agent, Theme, Patient, Result, and so on. The inventory of roles is an extension of the hierarchical set proposed in VerbNet (Bonial et al. 2011), extended with roles used in the Parallel Meaning Bank. The elaboration of the complete taxonomy of these roles is meticulously outlined in Appendix B. There are also roles to connect non-event entities, for instance those appearing in genitive constructions or noun compounds. Some thematic roles are paired with their inverse roles, for instance, *Sub* and *SubOf*. To clearly distinguish between these roles, we employ distinct prefixes: ‘t’ denotes a thematic role, whereas ‘i’ signifies an inverse role.

We also convert each Discourse Relation and operator into distinct mathematical symbols, as shown in Appendix C. In contrast to roles, these two logical components lack a taxonomy structure, therefore their encoding is straightforward, involving a direct mapping to single-byte symbols.

4.5 Semantic Graph with Taxonomical Encodings

Following the encoding process, we can transform the semantic graph into a graph encoded with the WordNet Identifier and WordNet taxonomical encoding, as illustrated in the graphs in Appendix A. The sequential representations of meanings, which are used for training in Section 6, are illustrated in Table 4.

5. Developing Taxonomy-based Semantic Tools

Several new tools are required to work with the taxonomical encoding of concepts that we proposed in the previous section. First of all, we need to revise the existing way of measuring semantic parsing performance. We will do so by replacing the well-known

5.2 Creating a Challenge Set for Out-of-Distribution Concepts

One of our research objectives is to make a model that is able to come up with a reasonable interpretation of a concept that it has never encountered during training. The Parallel Meaning Bank offers training, development, and test sets, all featuring similar distributions (Figure 4). The PMB data indicates that concepts are frequently with the first word sense. This is not very surprising, because WordNet tends to list the most used senses first for each word.

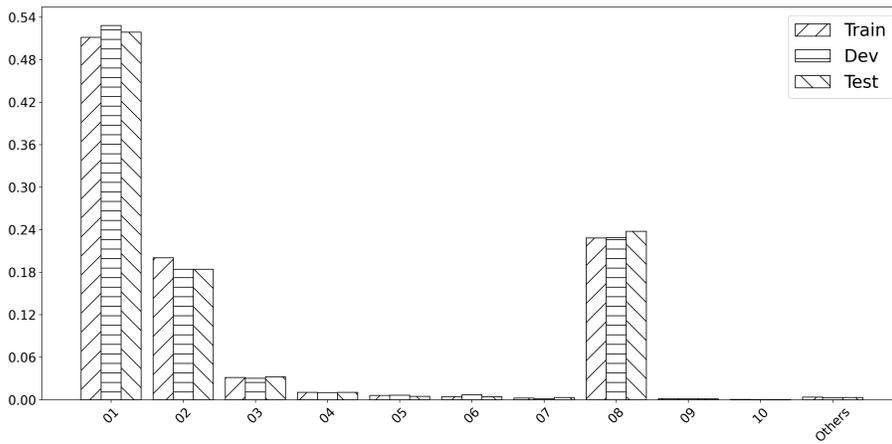


Figure 4

Distribution of word senses in the different data splits of the Parallel Meaning Bank. Note that except sense "01", sense "02" is prominent because every person name incorporates either the *female.n.02* or *male.n.02* and "08" also stands out because every meaning for a tensed clause includes the *time.n.08* concept.

This poses the following problem to meet our research objective. Say we give the model for semantic parsing a sentence with an unknown word (a word that the model hasn't seen during training). The model will likely transform it into a WordNet concept with sense number 1, based on the statistics seen on training. Hence, the chance that the model got it correct is very high. But does such a model demonstrate some kind of semantic understanding? Not really—it just produced a pattern that it has seen many, many times during training.

In this case, we need to evaluate capability of dealing with rare or unseen word senses. We do this by creating a challenge test set consisting of more than a hundred English sentences and their gold standard meaning representations, where each sentence contains one or more words (nouns, verbs, or adjectives) that are not part of the training and development set, or are present in the training set with a different sense. To ensure an insightful evaluation, we make certain that the corresponding meaning for these unknown concepts do not correspond to the first sense. As a source of inspiration we use the glosses and example sentences found in WordNet for a particular word sense, and add enough context to disambiguate the meaning of the word. For instance, in "the moon is waxing", we have the third sense for the verb, resulting in the concept *wax.v.03*, not seen in training (although *wax.v.01* could be part of the training data).

After gathering 129 example sentences containing 103 unknown nouns, 37 unknown verbs and 27 adjectives/adverbs, we conduct manual annotations on these samples to guarantee their gold-standard quality. For sentences that are deficient in

contextual details, we supplement additional context to enhance their significance. In Table 9 in Section 6, we showcase some examples along with the predictions of different parsers.

5.3 Designing a Taxonomy-based Semantic Parsing Architecture

Modern semantic parsing predominantly employs sequence-to-sequence models. In our approach, we retain the sequence-to-sequence architecture but adapt the output to represent a linearized graph of semantic representation encoded with taxonomical encodings. This output representation needs to undergo a process of interpretation (Figure 5). This interpretation is implemented by mapping the taxonomical encodings into concepts and relations of our human-readable dictionary. This dictionary consists of WordNet and the ontology of other symbols including the semantic roles. In other words, what the mapper does is translating each encoding into a traditional format found in the standard meaning representations.

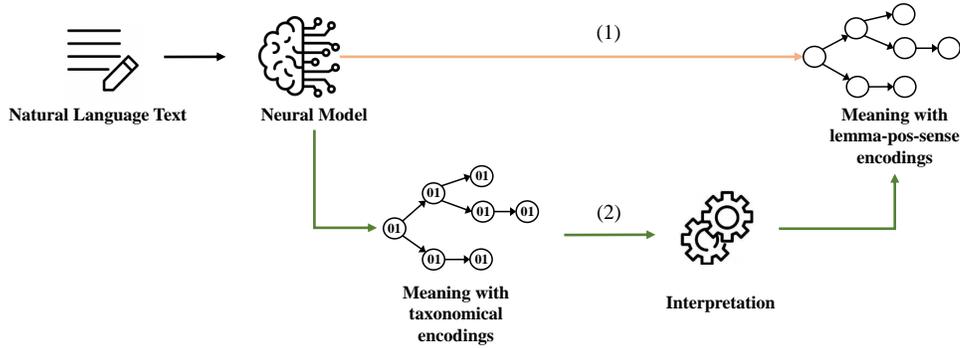


Figure 5

The pipelines for semantic parsing in comparison. Route (1) shows a neural semantic parsing system based on traditional concepts representations. Route (2) illustrates the taxonomy-based parsing system where a mapper interprets the produced symbols.

Let \mathcal{M} be a dictionary that maps taxonomical encodings to unambiguous predicate symbols, much like as shown in Tables 1–4. Let T_n denote a taxonomical sequence meaning representation of length n , where $T_n = (t_1, t_2, \dots, t_n)$. Then the interpretation function \mathcal{I} is defined as follows:

$$\mathcal{I}(T_n) = (I(t_1), I(t_2), \dots, I(t_m), \dots, I(t_n)) \quad (2)$$

$$I(t_m) = \begin{cases} \mathcal{M}(t_m), & \text{if } t_m \in \text{tax-format and } t_m \in \mathcal{M} \\ \mathcal{M}(C(t_m)), & \text{if } t_m \in \text{tax-format and } t_m \notin \mathcal{M} \\ t_m, & \text{otherwise} \end{cases} \quad (3)$$

The function \mathcal{I} denotes the symbolic interpretation process, encapsulating the overall mapping. The function I operates on individual elements within the tax code sequence. If an element t_m strictly follows the tax code format and is listed in the dictionary, it is directly mapped to the corresponding lemma-pos-sense, role, operator or discourse relation format. If it is not part of the dictionary but a valid taxonomical encoding it undergoes computation by the function C . This is a traversal function that

sifts through all tax codes in the mapping to identify the encoding most similar to the input according to the Wu-Palmer similarity.⁵ Elements that are not encoded are regarded as literals and left unchanged.

In our parsing system, taxonomical encodings serve as an intermediate representation, not as the final output. The interpretation component in the pipeline (Figure 5) generates a meaning graph that is readable for humans, encoded with lemma-pos-sense information and the usual labels for roles, operators, and discourse relations format (Table 1). The advantages of taxonomical encodings will be revealed in the following experiment sections.

6. Experiments and Results

We will compare three different representation methods for conceptual predicates: the standard one based on lemma, part of speech and sense number (LPS, henceforth), one based on rather arbitrary WordNet identifiers (WID), and one based on our novel taxonomical encodings (TAX). The data that we use to run our experiments is drawn from the Parallel Meaning Bank. For evaluation we employ both the standard test set to assess the overall semantic parsing accuracy (for English and German) as well as the challenge set dedicated to measure the ability to interpret concepts not part of the training data (for English only).

6.1 Data

For our experiments, we selected the gold-standard English and German data from the Parallel Meaning Bank⁶ as detailed in Table 5. English data is divided into training, development, and test sets following an 8:1:1 split ratio, and German data follows 4:3:3 split ratio to make the development and test sufficiently large for evaluation purposes.

Table 5

Data statistics for two languages in the PMB 5.0.0. Words and Chars represents the average number of words and characters in one sample.

	Train			Development			Test		
	Samples	Words	Chars	Samples	Words	Chars	Samples	Words	Chars
English	9,057	5.6	24.5	1,132	5.4	24.9	1,132	5.2	25.1
German	1,206	5.1	25.7	900	4.8	25.7	900	4.9	25.6

⁵ For WordNet-Identifier encodings, we also apply the same function, but with the similarity by calculating the absolute difference between two identifiers.

⁶ We use the pre-release PMB 5.0.0 available at <https://pmb.let.rug.nl/releases>. We only use gold data for English and German for our experiments. Although the PMB also offers annotated data for other languages, it is of insufficient quantity for effective training. The PMB also provides silver data (partially annotated and verified by experts), but because word senses are not consistently corrected in this part of the data we will not explore it, although in general adding silver data to the training set has been proved to enhance parsing performance (van Noord, Toral, and Bos 2020; Poelman, van Noord, and Bos 2022; Wang et al. 2023).

6.2 Experimental Settings

In our experiments, we utilized the most frequently used seq2seq architecture, specifically leveraging the transformer-based T5 (Raffel et al. 2019) and BART (Lewis et al. 2020), two pre-trained transformer-based architectures. Specifically, we fine-tuned their multilingual variants (because we include both English and German): mT5 (Xue et al. 2021), byT5 (Xue et al. 2022) and mBART (Liu et al. 2020). mT5 builds upon the T5 model with pre-training on multi-languages corpus. byT5 enhances the multilingual approach through byte-level processing, making it especially effective at handling languages with limited data resources. Meanwhile, mBART also leverages multilingual corpus for its pre-training phase and adopts a denoising autoencoder strategy. A noteworthy distinction between these models lies in their tokenization approaches: mT5 and mBART utilize sub-word tokenization, while byT5 employs byte-level tokenization. In our task, whether employing the lemma-pos-sense notation, WordNet identifiers, or taxonomical encodings, each presents a format distinct from those languages which encounter in the pre-training corpus. This divergence challenges the models’ tokenization strategies and their proficiency in processing new language with limited data.

We set the learning rate to $1e - 4$, included a decay rate of 0.1 and set a patience threshold of 5 for early stopping. More details are provided in Appendix D. Given the relatively small size of the German dataset for fine-tuning (1,206 instances for training), we initially train the models on the English data for 3 epochs before fine-tuning them with the German data. Each experiment is ran three times to calculate the average and standard deviation, which are detailed in the results tables.

6.3 Results on Semantic Parsing

The results for semantic parsing for each of the three different meaning representations are presented in Table 6 (English) and Table 7 (German). We show the standard (hard) Smatch score (HSm) for exact semantic matching and the soft Smatch score (SSm) for approximate semantic matching. We also include the rate of ill-formed output (IFR), as the seq2seq architectures that we employ do not guarantee well-formed graph meaning representations (any output that is ill-formed is assigned a score of 0).

Table 6

Semantic parsing results (Hard Smatch, Soft Smatch, Ill-formed Rate) for **English** using three different models: Lemma-Pos-Sense, WordNet-IDs, and taxonomical encodings.

	LPS			WID			TAX		
	HSm	SSm	IFR	HSm	SSm	IFR	HSm	SSm	IFR
mT5	75.4 ±2.6	78.5 ±2.1	8.7 ±0.8	79.3 ±2.5	82.7 ±2.3	3.9 ±0.9	74.0 ±3.2	82.3 ±3.8	3.4 ±0.9
byT5	87.5 ±1.8	89.1 ±2.3	4.7 ±0.4	84.7 ±1.1	86.9 ±1.0	2.7 ±0.5	85.3 ±2.3	90.3 ±2.5	2.0 ±0.6
mBART	81.1 ±1.2	83.7 ±2.2	5.0 ±0.7	83.3 ±0.9	83.9 ±0.5	3.0 ±0.6	81.4 ±3.6	88.4 ±3.6	2.1 ±0.4

The standard Smatch scores are a little bit below earlier reported F-scores on PMB data (Hard Smatch score 94.7 English and 92.0 for German, as reported by Wang et al. (2023)), but they are decent considering that we only train on the gold data part and we don’t employ pre-training. Besides, our research objective is not to reach the highest performance, but rather compare performance of differently structured predicate symbols in meaning representations. The results for German (Table 7) are lower than

those for English. We think this is caused by two factors: there is, compared to English, less typographical correspondence between the input words and output meanings, and there is less training data available for German. Nonetheless, the results for German are in line with those for English.

Let us next compare the performance of the three architectures. Despite the fact that all models are based on the seq2seq and encoder-decoder framework, they exhibit non-consistent performance on these three representations. This is due to the difference in their pre-training objectives and corpora, activation functions, parameter initialization and other aspects (we kindly refer the reader to the original papers of these models, see Section 6.2). For instance, in English, mT5 and mBART, when trained using the WID representation, show superior Hard Smatch score compared to both LPS and TAX. Conversely, LPS get higher Hard Smatch score than WID and TAX using byT5.

Table 7

Semantic parsing results (Hard Smatch, Soft Smatch, Ill-formed Rate) for **German** using three different models: Lemma-Pos-Sense, WordNet-IDs, and taxonomical encodings.

	LPS			WID			TAX		
	HSm	SSm	IFR	HSm	SSm	IFR	HSm	SSm	IFR
mT5	67.5 ±2.2	71.4 ±2.4	15.2 ±1.7	60.8 ±2.3	66.4 ±2.1	13.0 ±1.3	66.3 ±2.4	75.4 ±2.5	6.3 ±1.5
byT5	80.1 ±1.1	83.2 ±1.2	5.4 ±0.6	78.6 ±1.0	83.0 ±1.3	5.8 ±0.8	79.4 ±1.2	85.6 ±1.3	3.0 ±0.7
mBART	74.8 ±2.3	78.7 ±2.5	6.5 ±0.6	62.5 ±2.4	69.2 ±2.3	4.1 ±0.7	76.3 ±2.1	84.8 ±1.1	1.7 ±0.7

The byT5 model achieved the highest Smatch scores among for all settings and both languages. We believe that the tokenization strategy of byT5 is the main reason for its good performance. This is in line with the findings of van Noord, Toral, and Bos (2020), who suggest that DRS parsing benefits from the character-level tokenization. Giving a concrete example, mT5’s sub-word tokenizer segments *hobby.n.03*, 101612476, and *n1222212113423100000000* into disjointed chunks like *[hobby, ., n, .03]*, *[10, 1612, 476]*, and *[n, 1222, 2121, 1342, 31, 00000000]*, respectively. In contrast, byT5’s byte-level tokenizer processes the same inputs into *[h, o, b, b, y, ., ., n, ., ., 0, 3]*, *[1, 0, 1, 6, 1, 2, 4, 7, 6]*, and *[n, 1, 2, 2, 2, 1, 2, 1, 1, 3, 4, 2, 3, 1, 0, 0, 0, 0, 0, 0, 0]*, offering a more meaningful and robust segmentation. This distinction is particularly crucial for taxonomical encodings, where each character represents a specific layer within the taxonomy.

In the rest of this discussion we will focus on byT5 given its superior performance. Let us delve into the comparison of the three semantic representations, based on ByT5’s performance. Based on the Hard Smatch scores, LPS emerged as the top performer, achieving scores of 80.1 for English and 78.3 for German. WID and TAX perform similarly: both are slightly lower than LPS. This result aligns with our expectations considering the LPS model’s tendency to copy the lemma while typically assigning a sense number of 01 to each concept.⁷ As illustrated in Section 5.2, it is common for concepts to carry the sense number 01, and LPS clearly benefits from this.

However, the situation changes when we turn to look at the results of approximate semantic matching, where the TAX-parser demonstrates better performance (90.3 for English and 85.6 for German). The Soft Smatch score improved by a minimum of 5 points over Hard Smatch, reaching a peak increase of 8.7 for English and 9.1 for German. Conversely, while the Soft Smatch scores for both LPS and WID saw a modest rise,

⁷ The tendency for byT5 to copy information from the input to output is illustrated in Appendix E.

both the magnitude of their increases and final Soft Smatch scores fell short when compared to the TAX-parser. In this case, the larger increase demonstrates that TAX is doing something interesting that LPS and WID are not capable of. In Section 6.4 we will perform a deeper analysis of this behaviour.

Considering the ill-formed rate we can observe that there are two main causes for ill-formed outputs. One is that the index points to a non-existent concept, and the other is that the generated graph is cyclic. We found that both the WID-parser and TAX-parser have significantly reduced the frequency of index-related prediction errors, which in case reduce the IFR for both English and German. These errors typically stem from the model’s limited understanding of the generated graph structure. The low IFR can be seen as the evidence that proposed uniform representation using encodings enhances the seq2seq model’s comprehension of semantic graph structures.

6.4 Results on Unknown Concept Identification

Although the overall results for semantic parsing already favor our newly proposed taxonomical encodings (TAX), we also want to show that TAX is making fewer absurd predictions than its alternatives, LPS and WID. In Section 5.2 we presented a challenge test set for semantic parsing that contains out-of-distribution concepts. There are two ways to look at the results of the three different approaches on this stress test: globally, using Smatch scores; or locally, looking in detail on how the three approaches react on unknown concepts. The global results in terms of Hard Smatch and Soft Smatch metrics remain in line with the results of the standard tests of the previous section: for ByT5, the LPS-parser scores the highest Hard Smatch (77.0) while the TAX-parser scores the highest Soft Smatch (80.1).

Table 8

Results on unknown concept identification for nouns, verbs, and adjectives, comparing meaning representations based on the standard lemma-pos-sense notation (LPS), WordNet identifiers (WID), with taxonomical encodings (TAX).

Category	Number	LPS	WID	TAX
noun	103	0.395	0.483	0.510
verb	37	0.328	0.357	0.393
adjective & adverb	27	0.503	0.373	0.374

For a more fine-grained analysis we looked at how the three approaches dealt with the unknown concepts. For each example sentence in the challenge test set we identified the unknown concepts and paired them with the prediction of the corresponding concepts in the output meaning representation. This was done via an automatic alignment of concepts followed by human verification and correction when needed. Then we applied the Wu-Palmer similarity to each concept pair (gold vs. predicted). The results of identifying these unknown concepts are presented in Table 8.

As Table 8 shows, none of the three approaches performs very well. Recall that achieving a perfect score on this task is highly unlikely — only by chance a parser might pick the correct word sense. Hence, all three parsers are expected to make mistakes, but there are important differences in the severity of these mistakes (Table 9).

The taxonomical encodings (TAX) show the best performance for unknown noun and verb concepts. The standard notation following the lemma-pos-sense (LPS) con-

vention yields mediocre results because the parser will in most cases default to the most frequent (first or second) sense following the sense distribution in the training data (Table 9). The WID (WordNet IDs) parser performs surprisingly well, so the identifiers exhibit some systematic grouping that we are not aware of. Unknown verb concepts seem harder to predict, perhaps because they show less hierarchical structure in WordNet than nouns.

The LPS model makes the best predictions for adjectives and adverbs. This can probably be attributed to two factors. Firstly, there is even less hierarchical structure in WordNet for adjectives and adverbs, and the Wu-Palmer measure that we use for similarity is not optimal for adjectives and adverbs, as it doesn't take polarity into account in a principled way.⁸ Secondly, the training set includes only a modest number of adjectives (2,665) and adverbs (609), limiting the model to effectively learn the taxonomical information inside the encodings. In contrast, with adequate data for nouns (33,675) and verbs (8,097), the model significantly benefits from taxonomical information.

Table 9

Some instances of the challenge set with words with out-of-vocabulary concepts in bold face, and the concepts predicted by the lemma-pos-sense parser (LPS) and the taxonomical encoding parser (TAX). In brackets the Wu-Palmer similarity score between gold and prediction.

Input Text	Gold	LPS prediction	TAX prediction
... went birdwatching. She saw ... a hobby .	n.03	hobby.n.01 (0.09)	big_cat.n.01 (0.67)
The thrush 's song filled the forest with ...	n.03	thrush.n.01 (0.17)	pigeon.n.01 (0.79)
The soldier was shot in the calf .	n.02	calf.n.01 (0.20)	arm.n.01 (0.57)
He wore a sling for his broken arm.	n.02	sling.n.01 (0.20)	suit.n.01 (0.67)
Jennifer cooked the bass in a large steamer .	n.02	steamer.n.01 (0.20)	microwave.n.02 (0.48)
... mayor proposed extensive cuts in the city ...	n.19	cut.n.01 (0.24)	removal.n.01 (0.73)
Tiger Woods aced the 16th hole.	v.03	ace.v.02 (0.25)	penetrate.v.01 (0.18)
... musician was playing a ... fugue ...	n.03	fugue.n.01 (0.25)	harp.n.01 (0.20)
He shuffled the cards.	v.02	shuffle.v.01 (0.25)	rip.v.01 (0.80)
The moon is waxing .	v.03	wax.v.01 (0.25)	wake_up.v.02 (0.76)
The elephant's trunk is an extended nose.	n.05	trunk.n.02 (0.26)	nose.n.01 (0.91)
The stripper in the club did a strip for us.	n.03	stripper.n.01 (0.27)	sailor.n.01 (0.73)
She dressed the salad.	v.10	dress.v.01 (0.29)	chew.v.01 (0.24)
The woman wore a short black mantle .	n.08	mantle.n.02 (0.36)	kimono.n.01 (0.78)
He has a very dry sense of humor.	a.02	dry.a.01 (0.38)	weak.a.01 (0.20)
The escaped convict took to the hills.	v.27	take.v.09 (0.45)	run.v.01 (0.78)
A tiny wren was hiding in the shrubs.	n.02	wren.n.01 (0.54)	pen.n.05 (0.81)
David was armed with a sling .	n.04	sling.n.02 (0.59)	bow.n.02 (0.67)
Hungarian is a challenging language with ...	n.02	hungarian.n.02 (1.00)	italian.n.02 (0.54)
... was playing a ... fugue on the grand .	n.02	grand.n.02 (1.00)	scene.n.01 (0.40)
They played Scrabble in the living room.	n.02	scrabble.n.02 (1.00)	chess.n.02 (0.82)

As Table 9 illustrates⁹, the LPS model is extremely good at transforming word forms to a lemma and a high frequency sense number, but this strategy does not fare well on the challenge set. In fact, it makes severe mistakes, predicting *thrush* (the infection) instead of *thrush* (the bird), or *Micky Mantle* (the baseball player) rather than *mantle* (the

⁸ To give an idea of the complexity of defining similarity of adjectives, consider the comparison of long.a.01 (temporal), long.a.02 (spatial) with short.a.01 (temporal). In a way, long.a.01 and long.a.02 are similar in polarity, but dissimilar in dimension. From a different perspective, long.a.01 and short.a.01 are similar in dimension, but dissimilar in polarity. It is hard to catch this into one single similarity score.

⁹ The results of the entire challenge set are shown in Appendix F.

garment). However, there were several cases where the LPS-parser had a "lucky strike", when it picked the second sense for a lemma which happened to be correct. A case in point is *Hungarian* (the language), where the LPS picked the second sense, perhaps because most languages in WordNet happen to be assigned the second sense (the first sense is usually the inhabitant of a country).

Most interestingly, in analogy with recent approaches to image classification (Mukherjee, Garg, and Roy 2021; Bertinetto et al. 2020), the TAX-parser "makes the best mistakes", as it often predicted concepts similar to the unknowns. Table 9 shows some intriguing examples, e.g., *microwave* (the kitchen appliance sense) instead of *steamer* (the cooking utensil sense), or *arm* (human limb) instead of *calf* (part of a human leg). It makes mistakes, but less drastic than the mistakes made by the LPS-parser, because it will attempt to find a concept that is close in meaning (exploiting the contextual understanding of the pre-trained language model) rather than copying a lemma from the textual input to output meaning, as the LPS-parser seems to be doing.

7. Conclusion and Future Work

We showed that by take an existing lexical ontology, WordNet, we are able to generate hierarchical compositional encodings for predicate symbols for nouns, verbs, adjectives, and adverbs. We complemented these with encodings for semantic roles, relations, and operators. The resulting meaning representations are completely language-neutral (apart from literals, like proper names and numbers, obviously). These extremely rich conceptual representations are still "parseable" for neural models. For English and German, parsing performance is a little bit lower than the standard lemma-pos-sense notation under Hard Smatch (exact semantic matching), which we attribute to the input-output copying capabilities (translation) of the neural models. However, the advantage of taxonomical encodings is evidenced by a higher Soft Smatch score (approximate semantic matching) and a superior identification of out-of-distribution concepts.

We believe that these results are encouraging and a promising way to combine distributional semantics with formal semantics. We hope that the approach presented in this paper is inspirational for future work on neural-symbolic semantic processing. We envision potential both on the neural and the symbolic side.

On the neural side, one interesting direction to explore is incorporating large language models, such as BLOOM, Mistral, and Llama2. Another potential focal point is to investigate modifications of the loss function aimed at enhancing the models' understanding of taxonomical information in the encodings, where weights are assigned to characters based on their positions. We initiated pilot studies along these ideas but they did not show promising results yet, so we need to investigate why this isn't working as expected. Also, alternative ways of hierarchical machine learning are worthy of exploration.

On the symbolic side, there is a lot of space to further explore the taxonomical encodings. The current encodings are complex, and perhaps there are ways to reduce the number of layers, or different ways of incorporating verbs and adjectives. Ontology other than WordNet can be explored, different representations of concepts (perhaps pictograms), and better methods for measuring similarity, in particular that of adjectives and adverbs.

Appendix A: Meaning representations in LPS, WID and TAX

We show here the three different types of meaning representations used in our experiments. We do this for the text “John, a keen birdwatcher, was delighted to see a hobby.” in graph format for readability. In the experiments we use the sequence notation.

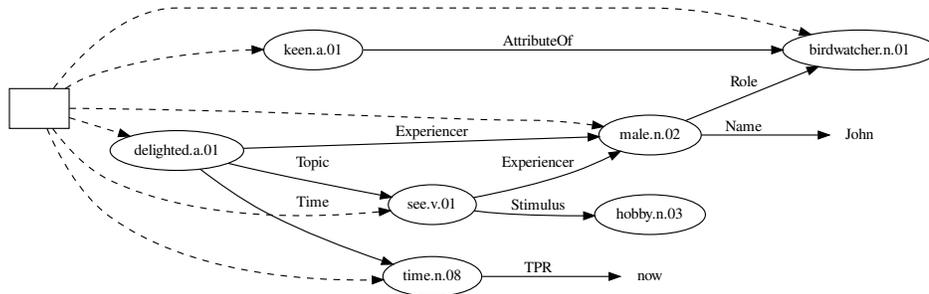


Figure 1
Meaning graph using the lemma-pos-sense (LPS) notation to encode concepts.

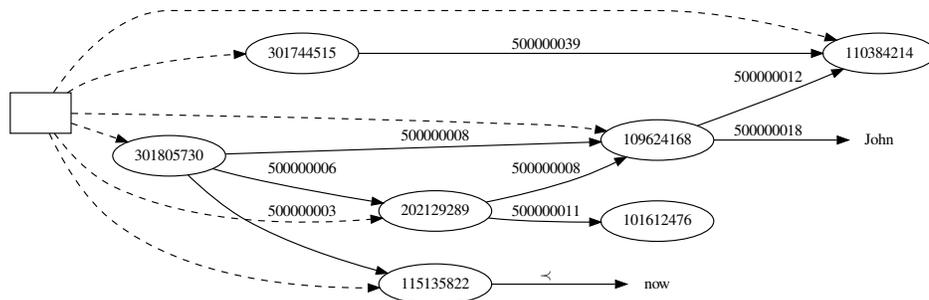


Figure 2
Meaning graph based on unique identifiers (WID). The identifiers for synsets are taken from WordNet. The identifiers for roles are assigned by us.

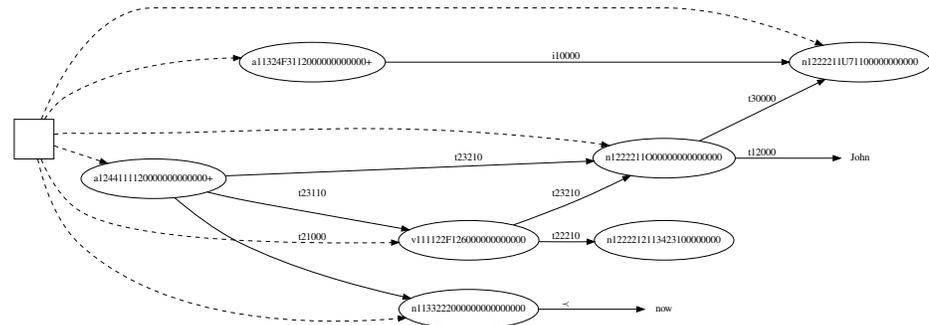


Figure 3
Meaning graph with taxonomical encodings for concepts and roles (TAX).

Appendix B: Taxonomy of Roles used in the Parallel Meaning Bank

Figure 1 shows the hierarchy of roles and relations as used in the Parallel Meaning Bank. This hierarchy is an extension of the one proposed for VerbNet (Bonial et al. 2011).

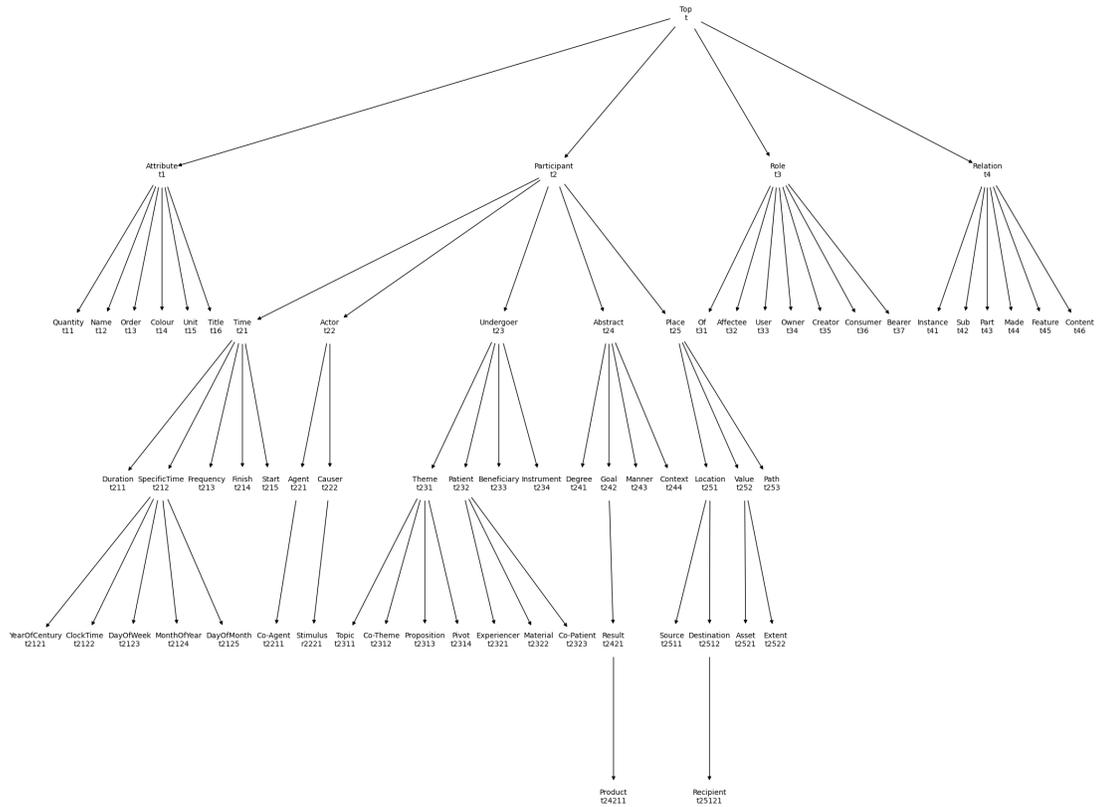


Figure 1
Complete hierarchy of semantic roles used in the semantic parsing experiments. Each role name is shown with the taxonomical encoding.

Appendix C: Taxonomy encodings of Operators and Discourse Relations.

The identifier and character encoding of operators and discourse relations in Table 1 and Table 2.

Table 1

Taxonomy encodings of Operators. Differently from the previous table, the id mentioned here is not the WordNet identifier, but rather one that we have assigned manually.

Operator	Identifier	Char code	Meaning
TPR	700000001	⋖	temporal precedes (before)
TSU	700000002	⋗	temporal succeeds (after)
TIN	700000003	⊂	temporal inclusion
TCT	700000004	⊃	temporal contains
TAB	700000005	⊋	temporal abut
LES	700000006	<	less than
LEQ	700000007	≤	less or equal than
TOP	700000008	⊥	not more than
MOR	700000010	>	greater than
EQU	700000011	=	equal
ANA	700000012	≡	anaphoric link
APX	700000013	≈	approximately equal
NEQ	700000014	≠	not equal
SXP	700000015	≫	spatially behind
SXN	700000016	≪	spatially before
SZN	700000017	⋚	spatially under
SZP	700000018	⋛	spatially above

Table 2

Taxonomy encodings of Discourse Relations.

Relation	Identifier	Char code
ALTERNATION	600000001	∨
ATTRIBUTION	600000002	@
CONDITION	600000003	→
CONSEQUENCE	600000004	⇒
CONTINUATION	600000005	↔
CONTRAST	600000006	/
EXPLANATION	600000007	∞
NECESSITY	600000008	□
NEGATION	600000009	¬
POSSIBILITY	600000010	◇
PRECONDITION	600000011	←
RESULT	600000012	∑
SOURCE	600000013	↶
CONJUNCTION	600000014	∧
ELABORATION	600000015	⊃
COMMENTARY	600000016	†

Appendix D: Experimental Settings

To facilitate reproduction, we detail the important hyperparameters employed. For the WID and TAX encodings, we adopt a larger patience and decay rate, allowing ample time for convergence. This decision stems from experimental observations indicating that these novel (to the models) representations exhibit a slower convergence rate compared to LPS. We test using hierarchical loss, which give higher weight to the characters on the left within each word, but the initial experiments didn't show any improvements.

Table 1
Hyperparameters for training different representations.

	Learning Rate	Epoch	Patience	Decay Rate	Optimizer	Loss Function
LPS	1e-4	50	10	0.1	AdamW	Cross Entropy
WID	1e-4	50	15	0.2	AdamW	Cross Entropy
TAX	1e-4	50	15	0.2	AdamW	Cross Entropy

Appendix E: Interpreting Misspellings

In order to assess the ability of models to deal with misspellings we created a test suite of English sentences paired with meaning representations where each sentence contained a commonly misspelled content word, i.e., *acceptable*, *humourous*, *enterpreneur*. The results, shown in Table 1, demonstrate that the traditional lemma-pos-sense notation fails to identify wrongly spelled content words caused by its tendency to copy character sequences from input words to output lemmas.

Table 1
Results on misspelled content words by computing concept identification scores for the three different models: lemma-pos-sense (LPS), WordNet identifiers (WID), and taxonomical encodings (TAX).

Category	Number	LPS	WID	TAX
noun	16	0.105	0.441	0.563
verb	10	0.149	0.648	0.593
adjective	16	0.000	0.415	0.510

Appendix F: Concept Identification Results

Table 1

All instances of the challenge set with words with out-of-vocabulary concepts, and the concepts predicted by the lemma-pos-sense parser (LPS), WordNet identifier (WID) and the taxonomical encoding parser (TAX). In brackets the Wu-Palmer similarity score between gold and prediction.

Gold	LPS	WID	TAX
extract.n.02	extract.n.01 (0.24)	speech.n.01 (0.35)	history.n.02 (0.47)
cruiser.n.03	cruiser.n.01 (0.36)	dancer.n.01 (0.40)	ship.n.01 (0.85)
warbler.n.02	warbler.n.02 (1.00)	fictional_animal.n.01 (0.70)	tower.n.01 (0.45)
rag.n.03	rag.n.01 (0.14)	song.n.01 (0.75)	pot.n.01 (0.20)
harrier.n.03	harrier.n.01 (0.46)	tiger.n.02 (0.67)	shed.n.01 (0.42)
hobby.n.03	hobby.n.01 (0.11)	luggage.n.01 (0.40)	lobby.n.01 (0.40)
stool.n.02	stool.n.01 (0.59)	stadium.n.01 (0.35)	tooth.n.01 (0.30)
eagle.n.02	eagle.n.01 (0.19)	eagle.n.01 (0.19)	eagle.n.01 (0.19)
wallflower.n.03	wallflower.n.01 (0.52)	vegetarian.n.01 (0.70)	comedian.n.01 (0.73)
beetle.n.02	beelte.n.02 (0.00)	bed.n.01 (0.61)	shed.n.01 (0.55)
stake.n.05	stake.n.01 (0.13)	storage_space.n.01 (0.55)	hull.n.06 (0.57)
hungarian.n.02	hungarian.n.02 (1.00)	german.n.02 (0.57)	Sanskrit.n.01 (0.57)
pen.n.02	pen.n.01 (0.60)	pen.n.01 (0.60)	pen.n.01 (0.60)
pen.n.05	pen.n.01 (0.42)	pen.n.01 (0.42)	pen.n.01 (0.42)
gondola.n.02	gondola.n.01 (0.57)	gun.n.01 (0.58)	bottle.n.01 (0.61)
bug.n.03	bug.n.02 (0.19)	coop.n.02 (0.52)	disease.n.01 (0.17)
investigation.n.02	investigation.n.01 (0.33)	practice.n.04 (0.78)	wrongdoing.n.02 (0.82)
thrush.n.03	thrush.n.01 (0.17)	lemur.n.01 (0.71)	hypocrite.n.01 (0.54)
song.n.04	song.n.01 (0.53)	song.n.01 (0.53)	song.n.01 (0.53)
admiral.n.02	admiral.n.01 (0.48)	aunt.n.01 (0.54)	crocodilian_reptile.n.01 (0.57)
flower.n.02	flower.n.01 (0.45)	flower.n.01 (0.45)	flower.n.01 (0.45)
bloom.n.02	bloom.n.01 (0.33)	blood.n.01 (0.33)	blood.n.01 (0.33)
wren.n.02	wren.n.01 (0.57)	grass.n.01 (0.56)	swan.n.01 (0.85)
bed.n.03	ocean_bed.n.01 (0.00)	picture.n.02 (0.47)	beach.n.01 (0.77)
impression.n.04	impression.n.01 (0.38)	tear.n.01 (0.38)	smell.n.01 (0.33)
tripper.n.04	tripper.n.01 (0.40)	tv_set.n.01 (0.61)	elevator.n.01 (0.76)
reel.n.05	reel.n.02 (0.12)	ranch.n.01 (0.17)	bike.n.02 (0.16)
course.n.07	course.n.01 (0.12)	candy.n.01 (0.78)	cup.n.02 (0.27)
mantle.n.08	mantle.n.02 (0.00)	(0.00)	scarf.n.01 (0.82)
joint.n.06	joint.n.01 (0.32)	jet.n.01 (0.23)	joint.n.01 (0.32)
net.n.05	net.n.02 (0.70)	napkin.n.01 (0.55)	net.n.02 (0.70)
rally.n.05	rally.n.02 (0.47)	initiation.n.01 (0.59)	race.n.02 (0.62)
adder.n.03	adder.n.01 (0.38)	back_door.n.03 (0.37)	astronaut.n.01 (0.56)
key.n.04	key.n.03 (0.13)	key.n.01 (0.22)	key.n.01 (0.22)
harrier.n.02	hard_coat.n.01 (0.00)	dog.n.01 (0.91)	joiner.n.01 (0.47)
drive.n.10	drive.n.01 (0.12)	dress.n.01 (0.63)	engine.n.01 (0.80)
fugue.n.03	fugue.n.01 (0.29)	music.n.01 (0.57)	tune.n.01 (0.53)
grand.n.02	grand.n.02 (1.00)	guitar.n.01 (0.78)	restaurant.n.01 (0.57)
application.n.04	application.n.01 (0.30)	comic_book.n.01 (0.17)	application_form.n.01 (0.50)
bag.n.03	bag.n.01 (0.70)	bag.n.01 (0.70)	bag.n.01 (0.70)
cover.n.09	cover.n.01 (0.62)	schoolroom.n.01 (0.57)	mask.n.04 (0.60)
pain.n.04	pain.n.01 (0.20)	pain.n.01 (0.20)	pain.n.01 (0.20)
stripper.n.03	stripper.n.01 (0.29)	wizard.n.02 (0.76)	passenger.n.01 (0.76)
strip.n.06	strip.n.02 (0.21)	trip.n.01 (0.50)	trip.n.01 (0.50)
substance.n.04	substance.n.01 (0.67)	object.n.04 (0.36)	drug.n.01 (0.60)
ray.n.07	ray.n.01 (0.21)	hedgehog.n.02 (0.69)	sand.n.01 (0.25)
increase.n.05	increase.n.01 (0.15)	eye_blink.n.01 (0.21)	rate.n.02 (0.30)
cut.n.19	cut.n.01 (0.27)	art.n.02 (0.60)	trip.n.01 (0.70)
antenna.n.03	antennae.n.01 (0.00)	airline.n.02 (0.20)	skeletal_muscle.n.01 (0.63)
entrance.n.03	entrance.n.02 (0.29)	laugh.n.01 (0.38)	landing.n.04 (0.89)

Gold	LPS	WID	TAX
operation.n.05	operation.n.01 (0.31)	war.n.01 (0.71)	job.n.02 (0.78)
service.n.15	service.n.01 (0.74)	sewing_machine.n.01 (0.18)	service.n.01 (0.74)
whisker.n.02	whisker.n.01 (0.10)	cat.n.01 (0.25)	mouse.n.01 (0.26)
attack.n.07	attack.n.03 (0.21)	cold.n.01 (0.27)	attack.n.07 (1.00)
appearance.n.04	appearance.n.01 (0.43)	negotiation.n.01 (0.38)	athletic_game.n.01 (0.44)
sub.n.02	sub.n.01 (0.29)	stuff.n.02 (0.40)	dagger.n.01 (0.52)
dock.n.03	dock.n.01 (0.44)	dog.n.01 (0.40)	dog.n.01 (0.40)
touch.n.10	touch.n.01 (0.47)	view.n.02 (0.53)	improvement.n.01 (0.44)
weight.n.07	weight.n.01 (0.43)	kilo.n.01 (0.75)	value.n.02 (0.43)
pan.n.03	scale_pan.n.01 (0.00)	sweater.n.01 (0.63)	tumbler.n.02 (0.84)
labor.n.02	labor.n.02 (1.00)	behavior.n.01 (0.82)	job.n.01 (0.82)
unit.n.03	offensive_unit.n.01 (0.00)	college.n.02 (0.75)	school.n.01 (0.75)
period.n.07	period.n.01 (0.33)	time.n.08 (0.33)	time.n.03 (0.35)
top.n.10	top.n.01 (0.47)	toe.n.01 (0.30)	roof.n.01 (0.74)
top.n.09	top.n.02 (0.42)	top.n.02 (0.42)	frontier.n.02 (0.47)
carton.n.02	carton.n.01 (0.13)	calculator.n.02 (0.70)	ax.n.01 (0.61)
trunk.n.05	trunk.n.02 (0.26)	hat.n.01 (0.27)	(0.53)
organ.n.03	organ_onstage.n.01 (0.00)	company.n.01 (0.21)	piano.n.01 (0.82)
cape.n.02	cape.n.02 (1.00)	calculator.n.02 (0.55)	wash.n.07 (0.82)
song.n.05	song.n.01 (0.33)	college.n.02 (0.32)	(0.27)
heat.n.06	heat.n.02 (0.38)	hour.n.01 (0.40)	heat.n.02 (0.38)
mouth.n.04	mouth.n.01 (0.35)	middle.n.01 (0.57)	frontier.n.02 (0.53)
calf.n.02	calf.n.01 (0.42)	calculator.n.02 (0.29)	face.n.01 (0.63)
chemistry.n.03	chemistry.n.01 (0.35)	chemistry.n.01 (0.35)	natural_science.n.01 (0.38)
crown.n.07	crown.n.01 (0.14)	bus_stop.n.01 (0.59)	haunt.n.01 (0.62)
mole.n.03	mole.n.02 (0.22)	bread.n.01 (0.40)	cup.n.01 (0.26)
almond.n.02	almond.n.02 (1.00)	sugar.n.01 (0.24)	entity.n.01 (0.25)
bass.n.04	bass.n.02 (0.12)	pretzel.n.01 (0.63)	sandglass.n.01 (0.29)
steamer.n.02	steamer.n.01 (0.24)	spoon.n.01 (0.52)	pistol.n.01 (0.56)
lock.n.02	lock.n.01 (0.48)	shit.n.01 (0.30)	screw.n.04 (0.48)
ace.n.06	ace.n.08 (0.00)	extraterrestrial.n.01 (0.32)	(0.00)
slide.n.03	slide.n.03 (1.00)	soccer_ball.n.01 (0.20)	sunglasses.n.01 (0.19)
slip.n.11	slip.n.01 (0.11)	sock.n.01 (0.73)	wash.n.07 (0.86)
scrabble.n.02	scrabble.n.02 (1.00)	rugby.n.01 (0.56)	board_game.n.01 (0.86)
decoy.n.02	decoy.n.01 (0.52)	fly.n.01 (0.45)	mosquito.n.01 (0.45)
jay.n.02	jay.n.01 (0.50)	hedgehog.n.02 (0.69)	dolphin.n.02 (0.62)
hole.n.03	hole.n.02 (0.29)	hole.n.02 (0.29)	shore.n.01 (0.33)
hawker.n.02	hawker.n.01 (0.55)	hunter.n.01 (0.96)	guest.n.01 (0.70)
merlin.n.02	merlin.n.01 (0.11)	match.n.01 (0.40)	bat.n.01 (0.71)
rocket.n.03	rocket.n.01 (0.48)	rayon.n.01 (0.53)	spoon.n.01 (0.45)
move.n.05	move.n.01 (0.63)	movie.n.01 (0.59)	assignment.n.05 (0.74)
barrel.n.02	barrel.n.02 (1.00)	basket.n.01 (0.84)	balcony.n.02 (0.67)
function.n.07	function.n.01 (0.38)	baseball_club.n.01 (0.30)	job.n.02 (0.30)
string.n.05	string.n.01 (0.22)	page.n.01 (0.21)	lock.n.01 (0.20)
green.n.06	green.n.02 (0.53)	tomb.n.01 (0.56)	grey.n.05 (0.21)
surge.n.03	surge.n.01 (0.15)	person.n.01 (0.24)	person.n.01 (0.24)
wave.n.06	wave.n.01 (0.21)	quantity.n.01 (0.27)	marker.n.02 (0.22)
sling.n.04	sling.n.02 (0.59)	soccer_ball.n.01 (0.64)	club.n.03 (0.67)
sling.n.05	sling.n.01 (0.20)	sock.n.01 (0.64)	canopy.n.03 (0.67)
china.n.02	china.n.02 (1.00)	continent.n.01 (0.42)	orange_juice.n.01 (0.29)
slug.n.07	slug.n.01 (0.32)	goose.n.01 (0.59)	mosquito.n.01 (0.72)
growth.n.04	growth.n.01 (0.29)	fruit.n.01 (0.24)	flower.n.01 (0.21)
bullfinch.n.02	bullfinch.n.01 (0.57)	metatherian.n.01 (0.74)	chicken.n.02 (0.76)

Table 2
All instances of the challenge set with verbs with out-of-vocabulary concepts.

Gold	LPS	WID	TAX
drive.v.08	drive.v.01 (0.40)	drive.v.01 (0.40)	drive.v.01 (0.40)
house.v.02	house.v.01 (0.00)	(0.00)	(0.00)
run.v.22	run.v.01 (0.15)	run.v.01 (0.15)	run.v.01 (0.15)
release.v.05	release.v.02 (0.27)	step_out.v.01 (0.20)	throw.v.03 (0.19)
serve.v.15	serve.v.07 (0.25)	serve.v.06 (0.50)	give.v.24 (0.50)
run.v.19	run.v.07 (0.24)	work.v.04 (0.24)	pass.v.14 (0.18)
recognize.v.08	recognize.v.01 (0.29)	remind.v.01 (0.17)	draw_up.v.04 (0.14)
describe.v.02	describe.v.01 (0.17)	kvetch.v.01 (0.29)	mislead.v.02 (0.91)
give.v.19	give.v.03 (0.50)	give.v.03 (0.50)	give.v.01 (0.13)
balloon.v.02	balloon.v.02 (1.00)	(0.00)	bathe.v.01 (0.21)
dress.v.10	dress.v.01 (0.29)	overcook.v.01 (0.26)	chew.v.01 (0.24)
ace.v.03	ace.v.02 (0.29)	improve.v.01 (0.18)	penetrate.v.01 (0.18)
poach.v.02	poach.v.01 (0.18)	catch.v.04 (0.18)	pour.v.01 (0.18)
hawk.v.02	hawk.v.01 (0.44)	sign.v.05 (0.29)	meow.v.01 (0.19)
shuffle.v.02	shuffle.v.01 (0.20)	braid.v.03 (0.17)	rip.v.01 (0.80)
bust.v.02	bust.v.01 (0.33)	push.v.01 (0.46)	block.v.01 (0.44)
check.v.19	check.v.01 (0.19)	recognize.v.04 (0.30)	draw_up.v.04 (0.30)
plug.v.04	plug.v.05 (0.25)	bewitch.v.01 (0.33)	search.v.01 (0.35)
ring.v.06	ring.v.01 (0.13)	wave.v.01 (0.18)	write.v.07 (0.42)
bark.v.03	bark.v.04 (0.17)	(0.00)	decapitate.v.01 (0.59)
refresh.v.02	refresh.v.01 (0.40)	leak.v.04 (0.26)	relax.v.01 (0.18)
take.v.27	take.v.09 (0.45)	take.v.09 (0.45)	run.v.01 (0.78)
draw.v.07	draw.v.06 (0.48)	draw.v.06 (0.48)	draw.v.13 (0.92)
order.v.05	order.v.02 (0.71)	order.v.02 (0.71)	dial.v.02 (0.56)
cram.v.03	cram.v.02 (0.15)	demolish.v.03 (0.62)	call.v.05 (0.12)
cram.v.02	cram.v.01 (0.20)	tear.v.01 (0.83)	slice.v.03 (0.80)
challenge.v.02	challenge.v.01 (0.15)	pick_up.v.02 (0.36)	elect.v.01 (0.47)
moderate.v.03	moderate.v.03 (1.00)	clear.v.24 (0.46)	grow.v.02 (0.17)
book.v.03	book.v.02 (0.14)	marry.v.01 (0.55)	allow.v.04 (0.14)
solicit.v.03	solicit.v.02 (0.25)	spy.v.02 (0.40)	sentence.v.01 (0.46)
hobble.v.03	hobble.v.01 (0.25)	brush.v.01 (0.11)	trap.v.04 (0.16)
wax.v.03	wax.v.01 (0.40)	shine.v.02 (0.19)	wake_up.v.02 (0.76)
breach.v.02	breach.v.01 (0.22)	leave.v.05 (0.18)	execute.v.03 (0.67)
swan.v.03	swan.v.01 (0.25)	send.v.01 (0.70)	swim.v.01 (0.45)

Table 3

All instances of the challenge set with adjectives and adverbs with out-of-vocabulary concepts.

Gold	LPS	WID	TAX
calm.a.02	calm.a.01 (0.16)	(0.00)	(0.00)
rare.a.03	rare.a.01 (0.42)	capable.a.05 (0.42)	large.a.01 (0.67)
firmly.r.02	firmly.r.02 (1.00)	all_of_a_sudden.r.01 (0.33)	comfortably.r.02 (0.47)
sturdy.a.03	sturdy.a.02 (0.50)	dirty.a.01 (0.47)	dirty.a.01 (0.47)
short.a.02	short.a.02 (1.00)	short.a.02 (1.00)	short.a.02 (1.00)
muscular.a.02	muscular.a.01 (0.00)	(0.00)	creative.a.01 (0.22)
hard.a.03	(0.00)	(0.00)	jacket.n.01 (0.00)
grand.a.08	grand.a.01 (0.50)	huge.a.01 (0.17)	huge.a.01 (0.17)
extended.a.03	extended.a.01 (0.50)	long.a.02 (0.93)	long.a.01 (0.38)
gently.r.02	gently.r.01 (0.32)	in_public.r.01 (0.47)	(0.50)
dry.a.02	dry.a.01 (0.38)	surprised.a.01 (0.33)	weak.a.01 (0.40)
broken.a.07	broken.a.03 (0.50)	international.a.01 (0.44)	right.a.02 (0.53)
special.a.04	special.a.01 (0.00)	(0.00)	bad.a.01 (0.18)
vicious.a.02	vicious.a.02 (1.00)	fishy.a.02 (0.43)	suspicious.a.01 (0.47)
rugged.a.03	rugged.a.01 (0.59)	dirty.a.01 (0.42)	upper.a.01 (0.16)
rather.r.04	rather.r.02 (0.86)	rather.r.04 (1.00)	rather.r.04 (1.00)
sleazy.a.02	sleazy.a.01 (0.50)	overweight.a.01 (0.53)	greasy.a.02 (0.42)
immature.a.05	immature.a.01 (0.50)	tense.a.01 (0.20)	impenetrable.a.01 (0.57)
plummy.a.03	(0.00)	(0.00)	(0.00)
fairly.r.03	fairly.r.02 (0.50)	quickly.r.02 (0.50)	seriously.r.01 (0.50)
unfledged.a.02	unfledged.a.01 (0.50)	nuts.a.01 (0.17)	wounded.a.01 (0.22)
furious.a.02	furious.a.02 (1.00)	angry.a.01 (0.96)	scared.a.01 (0.45)
uncontrollable.a.03	uncontrollable.a.01 (0.50)	dirty.a.01 (0.27)	unemployed.a.01 (0.52)
smart.a.05	smart.a.01 (0.35)	long.a.01 (0.62)	slow.a.03 (0.33)
horny.a.02	horny.a.01 (0.50)	wild.a.02 (0.17)	ridiculous.a.02 (0.17)
kafkaesque.a.02	(0.00)	(0.00)	armed.a.01 (0.20)
vivid.a.03	vivid.a.02 (0.50)	tired_of.a.01 (0.20)	excruciating.a.01 (0.42)

References

- Abzianidze, Lasha, Johannes Bjerva, Kilian Evang, Hessel Haagsma, Rik van Noord, Pierre Ludmann, Duc-Duy Nguyen, and Johan Bos. 2017. The Parallel Meaning Bank: Towards a multilingual corpus of translations annotated with compositional meaning representations. In *Proceedings of the 15th Conference of the European Chapter of the Association for Computational Linguistics: Volume 2, Short Papers*, pages 242–247, Association for Computational Linguistics, Valencia, Spain.
- Abzianidze, Lasha, Johan Bos, and Stephan Oepen. 2020. Drs at mrp 2020: Dressing up discourse representation structures as graphs. In *Proceedings of the CoNLL 2020 Shared Task: Cross-Framework Meaning Representation Parsing*, pages 23–32.
- Allen, James F., Mary Swift, and Will de Beaumont. 2008. Deep semantic analysis of text. In *Semantics in Text Processing. STEP 2008 Conference Proceedings*, pages 343–354, College Publications.
- Bai, Xuefeng, Yulong Chen, and Yue Zhang. 2022. Graph pre-training for AMR parsing and generation. In *Proceedings of the 60th Annual Meeting of the Association for Computational Linguistics (Volume 1: Long Papers)*, pages 6001–6015, Association for Computational Linguistics, Dublin, Ireland.
- Banarescu, Laura, Claire Bonial, Shu Cai, Madalina Georgescu, Kira Griffitt, Ulf Hermjakob, Kevin Knight, Philipp Koehn, Martha Palmer, and Nathan Schneider. 2013. Abstract Meaning Representation for sembanking. In *Proceedings of the 7th Linguistic Annotation Workshop and Interoperability with Discourse*, pages 178–186, Association for Computational Linguistics, Sofia, Bulgaria.
- Bertinetto, L., R. Mueller, K. Tertikas, S. Samangooei, and N.A. Lord. 2020. Making better mistakes: Leveraging class hierarchies with deep networks. In *2020 IEEE/CVF Conference on Computer Vision and Pattern Recognition (CVPR)*, pages 12503–12512, IEEE Computer Society, Los Alamitos, CA, USA.
- Bevilacqua, Michele, Tommaso Pasini, Alessandro Raganato, and Roberto Navigli. 2021. Recent trends in word sense disambiguation: A survey. In *Proceedings of the Thirtieth International Joint Conference on Artificial Intelligence, IJCAI-21*, pages 4330–4338, International Joint Conferences on Artificial Intelligence Organization. Survey Track.
- Blanco, Eduardo and Dan Moldovan. 2010. Automatic discovery of manner relations and its applications. In *Proceedings of the 2010 Conference on Empirical Methods in Natural Language Processing*, pages 315–324, Association for Computational Linguistics, Cambridge, MA.
- Bond, Francis and Ryan Foster. 2013. Linking and extending an open multilingual wordnet. In *Proceedings of the 51st Annual Meeting of the Association for Computational Linguistics (Volume 1: Long Papers)*, pages 1352–1362.
- Bonial, C., W. Corvey, M. Palmer, V.V. Petukhova, and H.C. Bunt. 2011. A hierarchical unification of lirics and verbnet semantic roles. In *Proceedings IEEE-ICSC 2011 Workshop on Semantic Annotation for Computational Linguistic Resources*, pages 1–7, Stanford University.
- Bos, Johan. 2023. The sequence notation: Catching complex meanings in simple graphs. In *Proceedings of the 15th International Conference on Computational Semantics (IWCS 2023)*, pages 1–14, Nancy, France.
- Bos, Johan, Valerio Basile, Kilian Evang, Noortje Venhuizen, and Johannes Bjerva. 2017. The groningen meaning bank. In Nancy Ide and James Pustejovsky, editors, *Handbook of Linguistic Annotation*, volume 2. Springer, pages 463–496.
- Bos, Johan, Stephen Clark, Mark Steedman, James R. Curran, and Julia Hockenmaier. 2004. Wide-coverage semantic representations from a CCG parser. In *COLING 2004: Proceedings of the 20th International Conference on Computational Linguistics*, pages 1240–1246, COLING, Geneva, Switzerland.
- Cai, Deng and Wai Lam. 2019. Core semantic first: A top-down approach for AMR parsing. In *Proceedings of the 2019 Conference on Empirical Methods in Natural Language Processing and the 9th International Joint Conference on Natural Language Processing (EMNLP-IJCNLP)*, pages 3799–3809, Association for Computational Linguistics, Hong Kong, China.
- Cai, Shu and Kevin Knight. 2013. Smatch: an evaluation metric for semantic feature structures. In *Proceedings of the 51st Annual Meeting of the Association for Computational Linguistics (Volume 2: Short Papers)*, pages 748–752, Association for Computational Linguistics, Sofia, Bulgaria.

- Edman, Lukas. 2024. *The Little Data That Could: Making the Most of Low-Resource Natural Language Processing*. Ph.D. thesis, University of Groningen.
- Evang, Kilian. 2019. Transition-based DRS parsing using stack-LSTMs. In *Proceedings of the IWCS Shared Task on Semantic Parsing*, Association for Computational Linguistics, Gothenburg, Sweden.
- Evang, Kilian and Johan Bos. 2016. Cross-lingual learning of an open-domain semantic parser. In *Proceedings of COLING 2016, the 26th International Conference on Computational Linguistics: Technical Papers*, pages 579–588, The COLING 2016 Organizing Committee, Osaka, Japan.
- Fellbaum, Christiane, editor. 1998. *WordNet: An Electronic Lexical Database*. Language, Speech, and Communication. MIT Press, Cambridge, MA.
- Feng, Fangxiaoyu, Yinfei Yang, Daniel Cer, Naveen Arivazhagan, and Wei Wang. 2022. Language-agnostic BERT sentence embedding. In *Proceedings of the 60th Annual Meeting of the Association for Computational Linguistics (Volume 1: Long Papers)*, pages 878–891, Association for Computational Linguistics, Dublin, Ireland.
- Gangemi, Aldo, Nicola Guarino, Claudio Masolo, and Alessandro Oltramari. 2003. Sweetening wordnet with dolce. *AI Magazine*, 24(3):13–24.
- Groschwitz, Jonas, Shay Cohen, Lucia Donatelli, and Meaghan Fowlie. 2023. AMR parsing is far from solved: GrAPES, the granular AMR parsing evaluation suite. In *Proceedings of the 2023 Conference on Empirical Methods in Natural Language Processing*, pages 10728–10752, Association for Computational Linguistics, Singapore.
- Hajič, Jan, Eva Hajičová, Jarmila Panevová, Petr Sgall, Ondřej Bojar, Silvie Cinková, Eva Fučíková, Marie Mikulová, Petr Pajas, Jan Popelka, Jiří Semecký, Jana Šindlerová, Jan Štěpánek, Josef Toman, Zdeňka Urešová, and Zdeněk Žabokrtský. 2012. Announcing Prague Czech-English Dependency Treebank 2.0. In *Proceedings of the Eighth International Conference on Language Resources and Evaluation (LREC'12)*, pages 3153–3160, European Language Resources Association (ELRA), Istanbul, Turkey.
- Hendrix, Gary G., Earl D. Sacerdoti, Daniel Sagalowicz, and Jonathan Slocum. 1977. Developing a natural language interface to complex data. In *TODS*.
- Hovy, Eduard, Mitchell Marcus, Martha Palmer, Lance Ramshaw, and Ralph Weischedel. 2006. OntoNotes: The 90% solution. In *Proceedings of the Human Language Technology Conference of the NAACL, Companion Volume: Short Papers*, pages 57–60, Association for Computational Linguistics, New York City, USA.
- Kamp, H. and U. Reyle. 1993. *From Discourse to Logic: Introduction to Modeltheoretic Semantics of Natural Language, Formal Logic and Discourse Representation Theory*. Number pt. 2 in *Developments in Cardiovascular Medicine*. Kluwer Academic.
- Kingsbury, Paul and Martha Palmer. 2002. From TreeBank to PropBank. In *Proceedings of the Third International Conference on Language Resources and Evaluation (LREC'02)*, European Language Resources Association (ELRA), Las Palmas, Canary Islands - Spain.
- Leacock, Claudia and Martin Chodorow. 1998. Combining local context and wordnet similarity for word sense identification.
- Lee, Young-Suk, Ramón Astudillo, Hoang Thanh Lam, Tahira Naseem, Radu Florian, and Salim Roukos. 2022. Maximum Bayes Smatch ensemble distillation for AMR parsing. In *Proceedings of the 2022 Conference of the North American Chapter of the Association for Computational Linguistics: Human Language Technologies*, pages 5379–5392, Association for Computational Linguistics, Seattle, United States.
- Lee, Young-Suk, Ramón Fernández Astudillo, Thanh Hoang, Tahira Naseem, Radu Florian, and Salim Roukos. 2021. Maximum bayes smatch ensemble distillation for amr parsing. In *North American Chapter of the Association for Computational Linguistics*.
- Lees, Alyssa, Chris Welty, Shubin Zhao, Jacek Korycki, and Sara Mc Carthy. 2020. Embedding semantic taxonomies. In *Proceedings of the 28th International Conference on Computational Linguistics*, pages 1279–1291, International Committee on Computational Linguistics, Barcelona, Spain (Online).
- Lewis, Mike, Yinhan Liu, Naman Goyal, Marjan Ghazvininejad, Abdelrahman Mohamed, Omer Levy, Veselin Stoyanov, and Luke Zettlemoyer. 2020. BART: Denoising sequence-to-sequence pre-training for natural language generation, translation, and

- comprehension. In *Proceedings of the 58th Annual Meeting of the Association for Computational Linguistics*, pages 7871–7880, Association for Computational Linguistics, Online.
- Liu, Jiangming, Shay B. Cohen, and Mirella Lapata. 2019. Discourse representation structure parsing with recurrent neural networks and the transformer model. In *Proceedings of the IWCS Shared Task on Semantic Parsing*, Association for Computational Linguistics, Gothenburg, Sweden.
- Liu, Yinhan, Jiatao Gu, Naman Goyal, Xian Li, Sergey Edunov, Marjan Ghazvininejad, Mike Lewis, and Luke Zettlemoyer. 2020. Multilingual denoising pre-training for neural machine translation. *Transactions of the Association for Computational Linguistics*, 8:726–742.
- Martínez Lorenzo, Abelardo Carlos, Marco Maru, and Roberto Navigli. 2022. Fully-Semantic Parsing and Generation: the BabelNet Meaning Representation. In *Proceedings of the 60th Annual Meeting of the Association for Computational Linguistics (Volume 1: Long Papers)*, pages 1727–1741, Association for Computational Linguistics, Dublin, Ireland.
- Mikolov, Tomas, Ilya Sutskever, Kai Chen, Greg S Corrado, and Jeff Dean. 2013. Distributed representations of words and phrases and their compositionality. In *Advances in Neural Information Processing Systems*, volume 26, Curran Associates, Inc.
- Mikolov, Tomas, Wen-tau Yih, and Geoffrey Zweig. 2013. Linguistic regularities in continuous space word representations. In *Proceedings of the 2013 Conference of the North American Chapter of the Association for Computational Linguistics: Human Language Technologies*, pages 746–751, Association for Computational Linguistics, Atlanta, Georgia.
- Mukherjee, Amitangshu, Isha Garg, and Kaushik Roy. 2021. Encoding hierarchical information in neural networks helps in subpopulation shift. *CoRR*, abs/2112.10844.
- Navigli, Roberto and Simone Ponzetto. 2012. Babelnet: The automatic construction, evaluation and application of a wide-coverage multilingual semantic network. *Artificial Intelligence*, 193:217–250.
- van Noord, Rik, Lasha Abzianidze, Hessel Haagsma, and Johan Bos. 2018a. Evaluating scoped meaning representations. In *Proceedings of the Eleventh International Conference on Language Resources and Evaluation (LREC 2018)*, European Language Resources Association (ELRA), Miyazaki, Japan.
- van Noord, Rik, Lasha Abzianidze, Antonio Toral, and Johan Bos. 2018b. Exploring neural methods for parsing discourse representation structures. *Transactions of the Association for Computational Linguistics*, 6:619–633.
- van Noord, Rik and Johan Bos. 2017. Neural semantic parsing by character-based translation: Experiments with abstract meaning representations. *Computational Linguistics in the Netherlands Journal*, 7:93–108.
- van Noord, Rik, Antonio Toral, and Johan Bos. 2019. Linguistic information in neural semantic parsing with multiple encoders. In *Proceedings of the 13th International Conference on Computational Semantics - Short Papers*, pages 24–31, Association for Computational Linguistics, Gothenburg, Sweden.
- van Noord, Rik, Antonio Toral, and Johan Bos. 2020. Character-level representations improve DRS-based semantic parsing even in the age of BERT. In *Proceedings of the 2020 Conference on Empirical Methods in Natural Language Processing (EMNLP)*, pages 4587–4603, Association for Computational Linguistics, Online.
- Oepen, Stephan, Omri Abend, Lasha Abzianidze, Johan Bos, Jan Hajič, Daniel Hershcovich, Bin Li, Tim O’Gorman, Nianwen Xue, and Daniel Zeman. 2020a. MRP 2020: The second shared task on cross-framework and cross-lingual meaning representation parsing. In *Proceedings of the CoNLL 2020 Shared Task: Cross-Framework Meaning Representation Parsing*, pages 1–22, Association for Computational Linguistics, Online.
- Oepen, Stephan, Omri Abend, Lasha Abzianidze, Johan Bos, Jan Hajič, Daniel Hershcovich, Bin Li, Tim O’Gorman, Nianwen Xue, and Daniel Zeman, editors. 2020b. *Proceedings of the CoNLL 2020 Shared Task: Cross-Framework Meaning Representation Parsing*. Association for Computational Linguistics, Online.
- Oepen, Stephan and Jan Tore Lønning. 2006. Discriminant-based MRS banking. In *Proceedings of the Fifth International Conference on Language Resources and Evaluation (LREC’06)*, European Language Resources Association (ELRA), Genoa, Italy.

- Opitz, Juri, Letitia Parcalabescu, and Anette Frank. 2020. AMR Similarity Metrics from Principles. *Transactions of the Association for Computational Linguistics*, 8:522–538.
- Parsons, Terence. 1990. *Events in the Semantics of English: A Study in Subatomic Semantics*. MIT Press.
- Poelman, Wessel, Rik van Noord, and Johan Bos. 2022. Transparent semantic parsing with Universal Dependencies using graph transformations. In *Proceedings of the 29th International Conference on Computational Linguistics*, pages 4186–4192, International Committee on Computational Linguistics, Gyeongju, Republic of Korea.
- Raffel, Colin, Noam M. Shazeer, Adam Roberts, Katherine Lee, Sharan Narang, Michael Matena, Yanqi Zhou, Wei Li, and Peter J. Liu. 2019. Exploring the limits of transfer learning with a unified text-to-text transformer. *J. Mach. Learn. Res.*, 21:140:1–140:67.
- Resnik, Philip. 1995. Using information content to evaluate semantic similarity in a taxonomy. In *International Joint Conference on Artificial Intelligence*.
- Rothe, Sascha and Hinrich Schütze. 2015. AutoExtend: Extending word embeddings to embeddings for synsets and lexemes. In *Proceedings of the 53rd Annual Meeting of the Association for Computational Linguistics and the 7th International Joint Conference on Natural Language Processing (Volume 1: Long Papers)*, pages 1793–1803, Association for Computational Linguistics, Beijing, China.
- Saedi, Chakaveh, António Branco, João António Rodrigues, and João Silva. 2018. WordNet embeddings. In *Proceedings of the Third Workshop on Representation Learning for NLP*, pages 122–131, Association for Computational Linguistics, Melbourne, Australia.
- Samuel, David and Milan Straka. 2020. ÚFAL at MRP 2020: Permutation-invariant semantic parsing in PERIN. In *Proceedings of the CoNLL 2020 Shared Task: Cross-Framework Meaning Representation Parsing*, pages 53–64, Association for Computational Linguistics, Online.
- Scarlini, Bianca, Tommaso Pasini, and Roberto Navigli. 2020. SenseBERT: Context-enhanced sense embeddings for multilingual word sense disambiguation. In *AAAI Conference on Artificial Intelligence*.
- Shou, Ziyi and Fangzhen Lin. 2021. Incorporating EDS graph for AMR parsing. In *Proceedings of *SEM 2021: The Tenth Joint Conference on Lexical and Computational Semantics*, pages 202–211, Association for Computational Linguistics, Online.
- van Son Chantal, Emiel van Miltenburg, and Roser Morante. 2016. Building a dictionary of affixal negations. In *Proceedings of the Workshop on Extra-Propositional Aspects of Meaning in Computational Linguistics (ExProM)*, pages 49–56, The COLING 2016 Organizing Committee, Osaka, Japan.
- Speer, Robyn, Joshua Chin, and Catherine Havasi. 2017. Conceptnet 5.5: an open multilingual graph of general knowledge. In *Proceedings of the Thirty-First AAAI Conference on Artificial Intelligence, AAAI'17*, page 4444–4451, AAAI Press.
- Suchanek, Fabian M., Gjergji Kasneci, and Gerhard Weikum. 2008. Yago: A large ontology from wikipedia and wordnet. *Journal of Web Semantics*, 6(3):203–217. World Wide Web Conference 2007 Semantic Web Track.
- Tedeschi, Simone and Roberto Navigli. 2022. MultiNERD: A multilingual, multi-genre and fine-grained dataset for named entity recognition (and disambiguation). In *Findings of the Association for Computational Linguistics: NAACL 2022*, pages 801–812, Association for Computational Linguistics, Seattle, United States.
- Templeton, Marjorie and John Burger. 1983. Problems in natural-language interface to DBMS with examples from EUFID. In *First Conference on Applied Natural Language Processing*, pages 3–16, Association for Computational Linguistics, Santa Monica, California, USA.
- Vossen, Piek. 1998. Introduction to eurowordnet. *Computers and the Humanities*, 32:73–89.
- Wang, Chunliu, Huiyuan Lai, Malvina Nissim, and Johan Bos. 2023. Pre-trained language-meaning models for multilingual parsing and generation. In *Findings of the Association for Computational Linguistics: ACL 2023*, pages 5586–5600, Association for Computational Linguistics, Toronto, Canada.
- Wang, Chunliu, Rik van Noord, Arianna Bisazza, and Johan Bos. 2021. Input representations for parsing discourse representation structures: Comparing English with Chinese. In *Proceedings of the 59th Annual Meeting of the Association for Computational Linguistics and the 11th International Joint Conference on Natural Language Processing (Volume 2: Short Papers)*, pages 767–775, Association for Computational Linguistics, Online.

- Wein, Shira and Nathan Schneider. 2022. Accounting for language effect in the evaluation of cross-lingual AMR parsers. In *Proceedings of the 29th International Conference on Computational Linguistics*, pages 3824–3834, International Committee on Computational Linguistics, Gyeongju, Republic of Korea.
- Woods, William A. 1973. Progress in natural language understanding: an application to lunar geology. In *Proceedings of the June 4-8, 1973, national computer conference and exposition*, pages 441–450.
- Wu, Zhibiao and Martha Palmer. 1994. Verb semantics and lexical selection. *CoRR*, abs/cmp-lg/9406033.
- Xue, Linting, Aditya Barua, Noah Constant, Rami Al-Rfou, Sharan Narang, Mihir Kale, Adam Roberts, and Colin Raffel. 2022. ByT5: Towards a token-free future with pre-trained byte-to-byte models. *Transactions of the Association for Computational Linguistics*, 10:291–306.
- Xue, Linting, Noah Constant, Adam Roberts, Mihir Kale, Rami Al-Rfou, Aditya Siddhant, Aditya Barua, and Colin Raffel. 2021. mT5: A massively multilingual pre-trained text-to-text transformer. In *Proceedings of the 2021 Conference of the North American Chapter of the Association for Computational Linguistics: Human Language Technologies*, pages 483–498, Association for Computational Linguistics, Online.