

# STC-ViT: Spatio Temporal Continuous Vision Transformer for Medium-range Global Weather Forecasting

**Hira Saleem**

H.SALEEM@UNSW.EDU.AU

*Department of Computer Science and Engineering  
University of New South Wales  
Kensington NSW 2052, Australia*

**Flora Salim**

FLORA.SALIM@UNSW.EDU.AU

*Department of Computer Science and Engineering  
University of New South Wales  
Kensington NSW 2052, Australia*

**Cormac Purcell**

CORMAC.PURCELL@UNSW.EDU.AU

*Department of Computer Science and Engineering  
University of New South Wales  
Kensington NSW 2052, Australia*

**Editor:** My editor

## Abstract

Operational Numerical Weather Prediction (NWP) system relies on computationally expensive physics-based models. Recently, transformer models have shown remarkable potential in weather forecasting achieving state-of-the-art results. However, traditional transformers discretize spatio-temporal dimensions, limiting their ability to model continuous dynamical weather processes. Moreover, their reliance on increased depth to capture complex dependencies results in higher computational cost and parameter redundancy. We address these issues with **STC-ViT**, a Spatio-Temporal Continuous Vision Transformer for weather forecasting. STC-ViT integrates a Fourier Neural Operator (FNO) for global spatial operators with a transformer-parameterized Neural ODE for continuous-time dynamics, yielding a space-time continuous model of weather forecasting. Our proposed method achieves competitive forecasting performance even with a shallow, single-layer transformer encoder mitigating the reliance on deeper networks. STC-ViT generates complete forecast trajectories with an inference speed of only 0.125 seconds and achieves strong medium-range forecasting skill on 1.5° WeatherBench 2 as compared to state-of-the-art data-driven and NWP models trained on higher-resolution data, with substantially lower data and compute costs. We also provide detailed empirical analysis on model's performance with respect to denser time grids, higher-accuracy ODE solvers, and deeper transformer stacks.

**Keywords:** weather forecasting, vision transformer, neural ODE, fourier neural operator, continuous-time

## 1 Introduction

Weather forecasting can be formulated as a continuous spatio-temporal forecasting problem in which atmospheric state variables such as temperature, pressure, humidity, and wind evolve together across both space and time typically expressed as time-dependent partial

differential equations (PDEs) Couairon et al. (2024). Operational weather forecasting systems solve these PDEs relying on physics based Numerical Weather Prediction (NWP) models which require high computational resources Palmer et al. (2005); Andersson (2022). Recent works have shown that using deep learning models as surrogates to model complex multi-scale spatio-temporal phenomena can lead to training-efficient models Gupta and Brandstetter (2022). Vision Transformer by Dosovitskiy et al. (2020) has emerged one of such models (Lessig et al., 2023; Nguyen et al., 2023b).

However, transformers in weather forecasting often exhibit structural limitations. Traditional ViT architectures process input data by dividing it into distinct patches and discrete time intervals, posing significant challenge in learning the continuous evolution inherent in atmospheric dynamics Fonseca et al. (2023). Because, the standard encoder-decoder transformers operate in a discrete-time, they are typically trained separately for each lead time or rely on multi-head outputs that still require the network to implicitly learn distinct temporal dynamics for each horizon which leads to parameter duplication.

Moreover, Transformers generally require very deep architectures with large attention stacks to capture multi-scale spatiotemporal processes, since attention mechanisms do not naturally encode the smooth, continuous evolution governed by physical dynamics. This depth amplifies training cost, memory footprint, and sensitivity to data sparsity. As a result, traditional Transformers struggle to model the continuous, long-horizon, behavior characteristic of weather fields without substantial architectural engineering or horizon-specific training regimes.

In this work, we address the issue of **non-continuity** and **the reliance on high-depth encoder stacks** in Vision Transformer (ViT) models. We build upon the core ideas of temporal continuity introduced by Neural Ordinary Differential Equation (NODE) Chen et al. (2018), spatial continuity by Fourier Neural Operator (FNO) Li et al. (2020) and ViT (Dosovitskiy et al., 2020). We propose STC-ViT which leverages the continuous learning paradigm to effectively learn the complex spatio-temporal changes even from weather data recorded at coarser resolution. This approach alleviates the need for excessively deep transformer stacks by modeling dynamics in continuous time, reducing architectural depth without sacrificing spatiotemporal expressiveness. The idea is to parameterize transformer depth as a continuous-time flow by modeling the block as a time-conditioned vector field and integrating tokens with an ODE solver. The continuous-depth dynamics are integrated for each sample and merged with patch-level spectral context by projecting band-limited FNO features and spherical-harmonic encoding onto the patch grid. This fusion equips each ViT token with globally informed spectral structure and smooth continuous-time evolution, producing coherent spatiotemporal representations across the embedding space. This results in stronger long-range coherence alongside temporal continuity and coordinate awareness.

We show that with these architectural modifications, shallow ViTs are as powerful as some of the deeper and temporally continuous weather forecasting models. STC-ViT with depth 1 trained on  $5.625^\circ$  resolution data outperforms deterministic ViT with depth 8 and Neural ODE based architectures. Additionally, STC-ViT trained on  $1.5^\circ$  performs competitively with state-of-the-art models while operating under lower data volumes, compute overhead, training and inference times as shown in Section 7. Finally, we present a comprehensive capacity-performance analysis, showing that forecast skill improves with higher-

accuracy ODE solvers, and deeper transformer blocks. In summary, our contributions are as follows:

1. We propose a novel way to model weather as a continuous spatio-temporal flow, treating the Transformer encoder as a time-conditioned vector field and integrating tokens with an ODE solver to realize continuous depth with explicit accuracy/latency control.
2. We introduce a spectral branch that pairs FNO with a spherical-harmonic encoder to produce band-limited, topology-aware global features improving cross-patch coherence.
3. We perform extensive experiments on both WeatherBench and WeatherBench 2 to show the competitive performance of STC-ViT against state-of-the-art forecasting models.

## 2 Related Work

### 2.1 Numerical Weather Prediction

Integrated Forecasting System (IFS) ECMWF (2023) is the operational NWP based weather forecasting system coupling a spectral-transform dynamical core with a suite of physics parametrizations to solve the full three-dimensional, time-dependent equations of fluid motion, thermodynamics, moisture and radiation on a rotating sphere. IFS runs at horizontal resolutions which generates forecasts at a high resolution of 1km. IFS combines data assimilation and earth system model to generate accurate forecasts using high computing super computers. In contrast, data-driven methodologies have now outperformed NWP models with much less computational complexities.

### 2.2 Data-driven Weather Forecasting

WeatherBench by Rasp et al. (2020) provides a benchmark platform to evaluate data-driven systems for effective development of weather forecasting models. Current state-of-the-art data-driven forecasting models are mostly based on Graph Neural Networks (GNNs) and Transformers. Keisler (2022) implemented a message passing GNN based forecasting model which was further extended by GraphCast Lam et al. (2023) which used multi-mesh GNN to achieve state-of-the-art results. FourCastNet (FCN) Kurth et al. (2023) used Fourier Neural Operator (FNO) with a ViT backbone and was reported to be 80,000 times faster than NWP models. FourCastNetV3 Bonev et al. (2025), a probabilistic version of FCN is shown to be more stable and accurate than its deterministic counterpart.

Several more transformer based models emerged including Pangu-Weather Bi et al. (2023). Pangu-Weather uses a large-scale vision transformer (ViT)-based structure capable of capturing both spatial patterns and temporal evolution through attention mechanisms. It outperformed several traditional NWP models on medium-range weather prediction benchmarks indicating that transformer architectures can achieve high accuracy without explicit physics constraints, purely driven by data. ClimaX Nguyen et al. (2023a) presented as a foundational model excels in its ability to integrate various sources of climatological data

seamlessly, including heterogeneous observational inputs and multi-modal datasets. Additionally, FengWu Chen et al. (2023a), FuXi Chen et al. (2023b), Stormer Nguyen et al. (2023b) and ArchesWeather Couairon et al. (2024) all showcased remarkable capabilities by effectively modeling long-range spatiotemporal dependencies and leveraging innovative attention mechanisms, positional embeddings, hierarchical architectures, and adaptive resolutions, they have consistently demonstrated remarkable capabilities in both short- and medium-range forecasting.

While being highly accurate and showcasing remarkable scaling capabilities, these models are discrete space-time models and do not account for the continuous dynamics of weather system. Verma et al. (2023) proposed ClimODE which used Neural ODE to incorporate a continuous-time process that models weather evolution and advection, enabling it to capture the dynamics of weather transport across the globe effectively. However it currently yields less precise forecast results compared to state-of-the-art models, offering significant potential for further enhancements. Further, Kochkov et al. (2023) proposed Neural GCM, which integrates a differentiable solver with neural networks resulting in physically consistent models.

### 3 Background

#### 3.1 Neural ODE

Neural ODEs are the continuous time models which learn the evolution of a system over time using Ordinary Differential Equations (ODE) Chen et al. (2018). The key idea behind Neural ODE is to model the derivative of the hidden state using a neural network. Consider a hidden state  $h(t)$  at time  $t$ . In a traditional neural network, the transformation from one layer to the next could be considered as moving from time  $t$  to  $t + 1$ . In Neural ODEs, instead of discrete steps, the change in  $h(t)$  over time is defined by an ordinary differential equation parameterized by a neural network:

$$\frac{dh(t)}{dt} = f(h(t), t, \theta) \quad (1)$$

where  $\frac{dh(t)}{dt}$  is the derivative of the hidden state with respect to time,  $f$  is a neural network with parameters  $\theta$  and  $t$  is the time variable, allowing the dynamics of  $h(t)$  to change with time. Neural ODEs are considered as a continuous depth version of ResNets. Consider a ResNet with layers updating the hidden state as:

$$h_{t+1} = h_t + f(h_t, \theta_t) \quad (2)$$

In the limit, as the number of layers goes to infinity and the updates become infinitesimally small, this equation resembles the Euler method for numerical ODE solving, where:

$$h(t + \Delta t) = h(t) + \Delta t \cdot f(h(t), t, \theta) \quad (3)$$

Reducing  $\Delta t$  to an infinitesimally small value transforms the discrete updates into a continuous model described by the ODE given earlier. To compute the output of a Neural ODE, integration is used as a backpropagation technique. This is done using numerical

ODE solvers, such as Euler, Runge-Kutta, or more sophisticated adaptive methods, which can efficiently handle the potentially complex dynamics encoded by  $f$ .

### 3.2 Spectral Branches

**Fourier Neural Operator (FNO):** FNOs learn mappings between function spaces by operating in the Fourier domain Li et al. (2020). For an input field  $u: \mathbb{T}^d \rightarrow \mathbb{R}^C$  one layer computes

$$v(x) = W_0 u(x) + \mathcal{F}^{-1}(R(k) \hat{u}(k) \mathbf{1}_{\|k\| \leq K})(x). \quad (4)$$

$\hat{u}(k) = \mathcal{F}[u]$ ,  $R(k)$  are learned mode-wise matrices,  $K$  is a bandlimit and  $W_0$  is a pointwise mixer. This realizes a learned Fourier multiplier resulting in global mixing with  $O(N \log N)$  Fast Fourier Transform (FFT) cost, producing a band-limited, spatially continuous field. It leads to efficient capture of large-scale modes and a natural prior for smooth geophysical fields.

**Spherical Harmonics (SH):** On the sphere  $S^2$ , fields expand in spherical harmonics  $Y_{\ell m}$  Dai and Xu (2013)

$$\begin{aligned} a_{\ell m} &= \int_{S^2} u(\Omega) \overline{Y_{\ell m}(\Omega)} d\Omega, \\ v(\Omega) &= W_0 u(\Omega) + \sum_{\ell=0}^L \sum_{m=-\ell}^{\ell} Y_{\ell m}(\Omega) R_{\ell} a_{\ell m}. \end{aligned} \quad (5)$$

A learned, degree-wise spectral filter  $R_{\ell}$  with bandlimit  $L$  yields a topology-aware, continuous global representation with no dateline seam or polar distortion. SH provides a coordinate-invariant positional basis and clean control of spectral content. In weather forecasting, SH/SFNO matches spherical geometry, stabilizes long rollouts, and enables physics-aligned regularization directly in coefficient space.

## 4 Continuous-Depth Spectral-Token Encoder for Global Weather Forecasting

### 4.1 Problem Statement

We formulate weather forecasting as a spatio-temporal continuous problem, modeling atmospheric fields as functions on the sphere that evolve in continuous time rather than as discrete step-to-step maps. Given an initial multivariate atmospheric state (initial condition)  $x_0 \in \mathbb{R}^{B \times C_{\text{in}} \times H \times W}$  on the sphere where  $B$  is the batch size,  $C_{\text{in}}$  is the number of input (weather) variables,  $H \times W$  is the latitude-longitude grid, we learn continuous-time latent evolution that advances a tokenized representation of the atmospheric state via a Transformer-parameterized ODE while retaining the spherical topology through harmonic positional encoding and injecting global spectral context via a truncated Fourier layer.

### 4.2 Spherical Harmonic as Positional Encoder

We use spherical harmonics as a topology-aware positional encoding at the level of patch centers. Let the input grid have height  $H$  and width  $W$ , and let the patch size be  $p$ .

The number of non-overlapping patches is  $N_p = (H/p)(W/p)$ . We construct patch-center latitudes  $\{\theta_i\}_{i=1}^{H/p} \subset [-\frac{\pi}{2}, \frac{\pi}{2}]$  and longitudes  $\{\phi_j\}_{j=1}^{W/p} \subset [0, 2\pi)$  over the padded grid and select the centers with stride  $p$ , their tensor-product yields the  $N_p$  spherical coordinates  $\{(\theta_n, \phi_n)\}_{n=1}^{N_p}$ . Given a bandlimit  $L \in \mathbb{N}$ , we consider all degrees and orders  $(\ell, m)$  with  $0 \leq \ell \leq L$  and  $-\ell \leq m \leq \ell$ . For each patch center with latitude-longitude  $(\theta_n, \phi_n)$ , we evaluate spherical harmonics using colatitude  $\vartheta_n = \frac{\pi}{2} - \theta_n \in (0, \pi)$  and azimuth  $\phi_n \in [0, 2\pi)$ :

$$Y_{\ell m}(\vartheta, \phi) = N_{\ell m} P_{\ell}^{|m|}(\cos \vartheta) e^{im\phi},$$

where  $P_{\ell}^{|m|}$  are the associated Legendre functions and  $N_{\ell m}$  is the standard normalization. For each patch  $n$  and pair  $(\ell, m)$ , we form real-valued features by taking real and imaginary parts,

$$S_{n,(\ell,m,\text{Re})} = \Re\{Y_{\ell m}(\vartheta_n, \phi_n)\}, \quad S_{n,(\ell,m,\text{Im})} = \Im\{Y_{\ell m}(\vartheta_n, \phi_n)\},$$

and stack these across all  $(\ell, m)$  to obtain the positional matrix

$$S \in \mathbb{R}^{N_p \times 2M}, \quad M = \sum_{\ell=0}^L (2\ell + 1).$$

A linear projection maps  $S$  to the embedding dimension  $D$ , followed by normalization, yielding the spherical-harmonic positional tokens given in Equation 6. These tokens depend on patch locations on the sphere and results in a smooth, topology-aware positional basis that anchors the data-dependent features.

$$T_{\text{SH}} = \text{LN}(S W_{\text{SH}}) \in \mathbb{R}^{N_p \times D}, \quad W_{\text{SH}} \in \mathbb{R}^{(2M) \times D}. \quad (6)$$

### 4.3 Fourier Spectral Layer

We apply a single, band-limited Fourier layer that mixes the input globally in the frequency domain.

**Frequency projection.** Given the input field

$$x_0 \in \mathbb{R}^{B \times C_{\text{in}} \times H \times W},$$

we take a 2-D Fourier transform along the last two (spatial) axes to obtain

$$\hat{x}_0 = \mathcal{F}[x_0] \in \mathbb{C}^{B \times C_{\text{in}} \times H \times (W/2+1)}.$$

Here  $B$  is batch size,  $C_{\text{in}}$  the number of input variables, and  $(H, W)$  the latitude-longitude grid. The hat denotes complex Fourier coefficients. Because  $x_0$  is real-valued, only the non-redundant half-spectrum is kept along longitude.

**Low-frequency truncation and learned mixing.** We keep a spectral window of low/mid frequencies of size  $(M_h, M_w)$  and set all other modes to zero. This hard band-limit suppresses high-frequency noise and stabilizes training. Inside this block, each frequency  $(i, j)$  is transformed *mode-wise*. The input channels are linearly mixed into  $D$  output channels

using learned real/imaginary multipliers  $W^{\text{re}}, W^{\text{im}} \in \mathbb{R}^{D \times C_{\text{in}} \times M_h \times M_w}$ . Concretely, for batch index  $b$ , output channel  $o$ , and mode  $(i, j)$ , we form the complex output coefficient

$$\hat{y}_{b,o,i,j} = \sum_{c=1}^{C_{\text{in}}} \left( \hat{x}_{b,c,i,j}^{\text{re}} + i \hat{x}_{b,c,i,j}^{\text{im}} \right) \left( W_{o,c,i,j}^{\text{re}} + i W_{o,c,i,j}^{\text{im}} \right),$$

where  $\hat{x}^{\text{re}}, \hat{x}^{\text{im}}$  are the real/imag parts of the input spectrum. (Equivalently, the real and imaginary parts follow the standard complex multiply, the imaginary equation is omitted here for brevity.) This yields the band-limited, learned spectrum  $\hat{y}$  used in the inverse transform. Indices:  $b$  (batch),  $c$  (input channel),  $o$  (output channel  $1 \leq o \leq D$ ), and  $(i, j)$  (frequency mode with  $0 \leq i < M_h, 0 \leq j < M_w$ ). Invert fourier transform is applied to obtain a band-limited spatial feature map as shown in Equation 7.

$$\phi_{\text{FNO}} = \mathcal{F}^{-1}[\hat{y}] \in \mathbb{R}^{B \times D \times H \times W}. \quad (7)$$

We average  $\phi_{\text{FNO}}$  over each non-overlapping  $p \times p$  patch  $\Omega_n$  to align with patch tokens.

$$T_{\text{FNO}}[b, n, :] = \frac{1}{p^2} \sum_{(u,v) \in \Omega_n} \phi_{\text{FNO}}[b, :, u, v] \in \mathbb{R}^D, \quad n = 1, \dots, N_p, \quad (8)$$

stacking to  $T_{\text{FNO}} \in \mathbb{R}^{B \times N_p \times D}$ , where  $N_p = (H/p)(W/p)$  is the number of patches and  $D$  is the embedding dimension. The resulting  $T_{\text{FNO}}$  given in Equation 8 provides each token with a summary of long-range, low-frequency content, which complements location-aware spherical positional codes and improves the stability and consistency of subsequent continuous-time token dynamics.

#### 4.4 Continuous Transformer Encoder

**Fusion and initial condition.** The resulting tokens from each encoder are concatenated together to form latent initial condition for our transformer parameterised NODE given by Equation 9.

$$z(0) = T_{\text{disc}} + T_{\text{FNO}} + T_{\text{SH}} \in \mathbb{R}^{B \times N_p \times D} \quad (9)$$

where  $T_{\text{disc}}$  are data-dependent patch tokens from the ViT stem with variable encoding and aggregation as proposed in ClimaX Nguyen et al. (2023a)),  $T_{\text{FNO}}$  are Fourier-pooled tokens, and  $T_{\text{SH}}$  are spherical-harmonic positional tokens. Here  $B$  is batch size,  $N_p$  the number of patches, and  $D$  the embedding dimension.

**Sinusoidal temporal embeddings.** We encode time  $t$  as a  $D$ -dimensional sinusoidal vector given in Equation 10.

$$e(t) = (\sin(\omega_0 t), \cos(\omega_0 t), \dots, \sin(\omega_{K-1} t), \cos(\omega_{K-1} t)) \in \mathbb{R}^D \quad (10)$$

which provides a smooth, multi-scale embedding across temporal scales. This conditioning is shared across all patches at the same  $t$  and varies smoothly as  $t$  changes, enabling interpolation across lead times.

**Time-conditioned vector field.** We treat the fused token sequence  $z(0)$  given in Equation 9 as the *initial state* of a Neural ODE. Temporal embeddings  $e(t) \in \mathbb{R}^D$  are added uniformly across all patches to make the tokens time-conditioned. The resulting time-conditioned evolution is

$$\frac{dz(t)}{dt} = f_\theta(z(t) + e(t), t), \quad z(0) = T_{\text{disc}} + T_{\text{FNO}} + T_{\text{SH}}, \quad (11)$$

Rather than treating attention as a discrete sequence operator, we reinterpret it as a learnable vector field evolving over a latent spatiotemporal manifold. We instantiate  $f_\theta$  as a time-aware Transformer dynamical operator, designed to learn expressive latent flow fields over spatiotemporal embeddings. Each Transformer block within  $f_\theta$  performs multi-head self-attention for global context propagation through query-key-value projections and adaptive mixing, a position-wise feed-forward transformation that captures nonlinear local feature refinements, and residual and normalization pathways to stabilize integration across time.

The time embedding  $e(t)$  injects continuous-time awareness into both the attention and feed-forward computations, ensuring that every operation within the model is explicitly conditioned on the temporal coordinate. Formally, the transformation is given by Equation 12.

$$f_\theta \mapsto \text{LN}(\text{FFN}(\text{Attn}(\text{LN}(z(0)))) \quad f_\theta \rightarrow \mathbb{R}^{B \times N_p \times D} \quad (12)$$

The trajectory  $z(t)$  is then obtained by integrating this ODE over the requested lead times  $t_{1:T}$  as shown in Equation 13. This results in a latent trajectory  $z(t_\ell) \in \mathbb{R}^{B \times N_p \times D}$  at each lead which is subsequently decoded to the latitude-longitude grid.

$$\{z(t_\ell)\}_{\ell=1}^T = \text{odeint}(f_\theta, z(0), \{0, t_1, \dots, t_T\}) \quad (13)$$

**Decoding to the physical grid.** For each lead  $t_\ell$ , we reshape tokens to a patch grid and interpolate back to the full spatial resolution before a per-pixel head:

$$\begin{aligned} z(t_\ell) &\xrightarrow{\text{reshape}} z_g(t_\ell) \in \mathbb{R}^{B \times D \times (H_p/p) \times (W/p)} \\ &\xrightarrow{\text{upsample}} \tilde{z}(t_\ell) \in \mathbb{R}^{B \times D \times H_p \times W} \\ &\xrightarrow{\text{head}} \hat{x}_{t_\ell} \in \mathbb{R}^{B \times C_{\text{out}} \times H_p \times W}. \end{aligned} \quad (14)$$

We reconstruct forecasts on the physical grid by first interpolating the latent patch grid to the target latitude-longitude resolution using a smooth bilinear mapping defined by the given coordinate arrays. The resulting per-location latent vectors (dimension (D)) are then mapped to the required prognostic variables by a lightweight MLP predictor.

The additive fusion produces an initial latent  $z(0)$  that already combines (i) data-dependent patch content, (ii) global, band-limited spectral context, and (iii) topology-aware spherical location. The ODE then provides a *continuous-depth* evolution of these tokens, controlled by the solver and time grid, while the decoder cleanly maps each latent state back onto the physical latitude-longitude grid at the requested lead times. The complete architectural pipeline of STC-ViT is given in Figure 1.



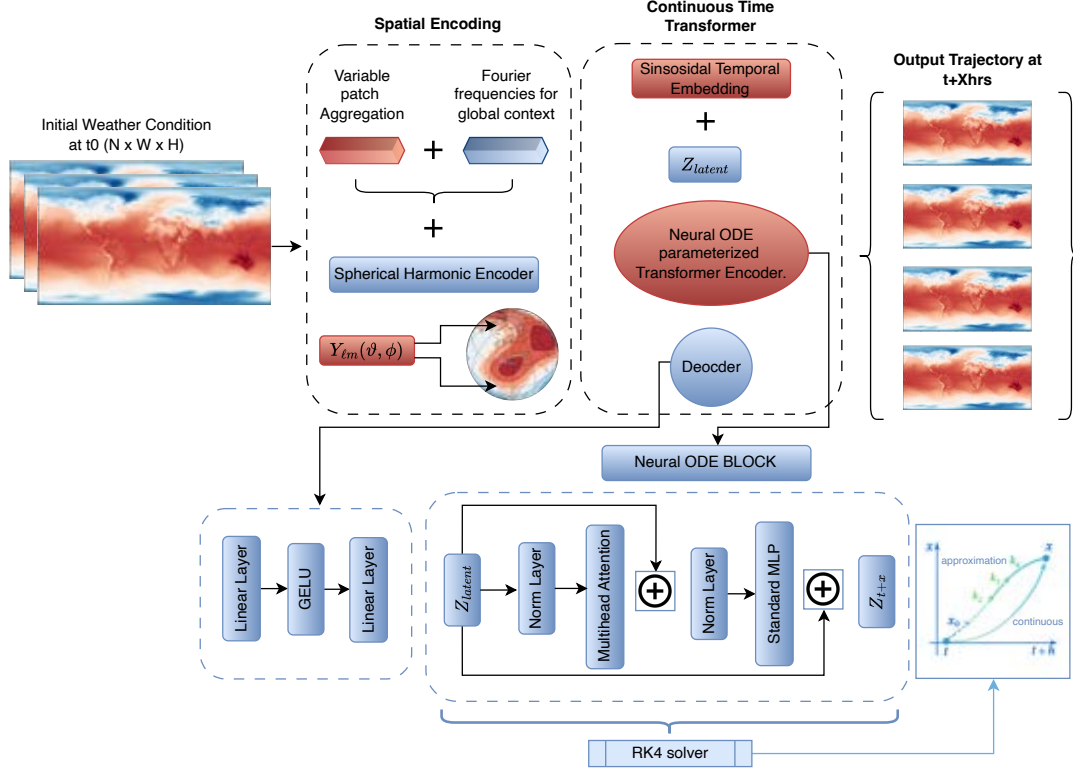


Figure 1: Complete architectural pipeline of STC-ViT

## 5 Experiments and Results

### 5.1 Dataset

We train STC-ViT on ERA5 dataset (Hersbach et al., 2018, 2020) provided by the European Center for Medium-Range Weather Forecasting (ECMWF). We compare STC-ViT against several weather forecasting models by training it at two different resolutions of  $5.625^\circ$  ( $32 \times 64$  grid points) provided by WeatherBench (Rasp et al., 2020) and  $1.5^\circ$  ( $121 \times 240$  grid points) provided by WeatherBench2 (Rasp et al., 2024). All training details and hyperparameters are given in Section 8.

### 5.2 Evaluation Metrics

We used Root Mean Square Error (RMSE) (15) and Anomaly Correlation Coefficient (ACC) (16) metrics to evaluate our model’s predictions.

$$RMSE = \frac{1}{N} \sum_{k=1}^N \sqrt{\frac{1}{H \times W} \sum_{i=1}^H \sum_{j=1}^W L(i) (\hat{X}_{k,i,j} - X_{k,i,j})^2} \quad (15)$$

where  $H \times W$  is the spatial resolution of the weather input and  $N$  is the number of total samples used for training or testing.  $L(i)$  is used to account for non-uniformity in grid cells.

$$ACC = \frac{\sum_{k,i,j} \hat{X}'_{k,i,j} X'_{k,i,j}}{\sqrt{\sum_{k,i,j} L(i) \hat{X}'_{k,i,j}^2 \sum_{k,i,j} L(i) X'^2_{k,i,j}}} \quad (16)$$

Where  $\hat{X}' = \hat{X}' - C$  and  $X' = X' - C$  and  $C$  is the temporal mean of the entire test set  $C = \frac{1}{N} \sum_k X$

### 5.3 WeatherBench

We train STC-ViT on hourly data from 1979-2015 for training, 2016 for validation and 2017-2018 for testing phase. We compare STC-ViT with ClimaX, and ClimODE on ERA5 dataset at  $5.625^\circ$  resolution provided by WeatherBench (Rasp et al., 2020). To ensure fairness, we retrained ClimaX with depth 8 from scratch without any pre-training. ClimODE and STC-ViT are both trained on 'euler' solver and STC-ViT with depth 1.

STC-ViT outperforms non-pretrained ClimaX (with depth 8) and continuous-time ClimODE at all lead times which shows that adding global context in local patch driven transformer architecture along with continuous depth parameterization of encoder derives improved feature extraction by mapping the changes occurring between successive time steps leading to improved prediction scores. The RMSE and ACC results are shown in Table 1. The visual results are shown in section 9.

### 5.4 WeatherBench2

To keep training consistent with WeatherBench 2, we utilize the training data from 1979 to 2018, validation data from 2019, and test data from 2020 year. We train STC-ViT on hourly data for following variables: T2m, u10 and v10 wind components and mean sea-level pressure (MSLP) along with five atmospheric variables: geopotential height (Z), temperature (T), U and V wind components, and specific humidity (Q). These atmospheric variables are considered at 13 pressure levels: 50, 100, 150, 200, 250, 300, 400, 500, 600, 700, 850, 925, 1000 hPa. We also compare our results with both versions of IFS Andersson (2022), IFS-HRES which is state-of-the-art forecasting model at high resolution of  $0.1^\circ$ . We also compare STC-ViT against GraphCast and PanguWeather which are trained at a higher resolution of  $0.25^\circ$ .

STC-ViT shows competitive performance and outperforms IF-HRES, PanguWeather and GraphCast at lead times greater than 7 days particularly for temperature variables. Note that this performance comes with STC-ViT trained with transformer depth equal to 1 only with inference speed of 0.125 seconds. Our scaling analysis in section 5.5 shows that increasing transformer depth to 8 sees a substantial increase in performance of STC-ViT.

We observe that although STC-ViT demonstrates consistent forecasting skill at medium-range lead times, it under performs at shorter lead times. This discrepancy is due to the coarse temporal resolution of its trajectory generation scheme. Specifically, training on sparse lead-time grids hinder the model's ability to capture fine-scale temporal dependencies and nonlinear interactions that evolve continuously over time. We show in our scaling analysis study that when the model is trained on denser temporal grids, it exhibits improved

Table 1: RMSE and ACC results of  $STC_{5.6}$  compared against ClimODE (ODE based) and Climax (non-pretrained) trained on ERA5 at  $5.625^\circ$  resolution

Variable	Lead Time (hrs.)	RMSE (Lower is better)			ACC (Higher is better)		
		STC-ViT	ClimODE	Climax	STC-ViT	ClimODE	Climax
z500 ( $m^2\backslash s^2$ )	12	<b>129.89</b>	142.44	203.9	<b>0.99</b>	0.98	0.98
	18	<b>151.07</b>	183.73	236.36	<b>0.99</b>	0.98	0.97
	24	<b>166.85</b>	222.99	263.83	<b>0.99</b>	0.97	0.96
	36	<b>221.96</b>	309.68	343.15	<b>0.97</b>	0.95	0.94
	72	<b>403.53</b>	518.01	590.77	<b>0.92</b>	0.88	0.80
	144	<b>714.24</b>	813.6	828.9	<b>0.71</b>	0.61	0.60
u10 ( $m\backslash s$ )	12	<b>1.43</b>	1.75	1.55	<b>0.94</b>	0.90	0.92
	18	<b>1.54</b>	1.93	1.82	<b>0.93</b>	0.88	0.90
	24	<b>1.66</b>	2.12	2.04	<b>0.91</b>	0.85	0.87
	36	<b>1.96</b>	2.49	2.51	<b>0.88</b>	0.79	0.79
	72	<b>2.83</b>	3.29	3.45	<b>0.73</b>	0.66	0.55
	144	<b>3.98</b>	4.12	4.14	<b>0.43</b>	0.35	0.36
v10 ( $m\backslash s$ )	12	<b>1.47</b>	1.81	1.57	<b>0.93</b>	0.89	0.92
	18	<b>1.57</b>	1.97	1.83	<b>0.92</b>	0.88	0.90
	24	<b>1.69</b>	2.16	2.48	<b>0.91</b>	0.85	0.87
	36	<b>1.99</b>	2.54	2.52	<b>0.88</b>	0.78	0.79
	72	<b>2.88</b>	3.35	3.53	<b>0.73</b>	0.63	0.52
	144	<b>4.10</b>	4.34	4.45	<b>0.38</b>	0.32	0.29
T2m (K)	12	<b>1.44</b>	2.93	1.76	<b>0.96</b>	0.82	0.94
	18	<b>1.46</b>	2.15	1.89	<b>0.96</b>	0.91	0.93
	24	<b>1.45</b>	2.05	1.82	<b>0.96</b>	0.92	0.93
	36	<b>1.61</b>	2.71	2.36	<b>0.95</b>	0.83	0.89
	72	<b>1.87</b>	2.85	2.63	<b>0.93</b>	0.80	0.86
	144	<b>2.52</b>	3.37	3.28	<b>0.87</b>	0.78	0.83
T850 (K)	12	<b>1.28</b>	1.38	1.52	<b>0.96</b>	0.95	0.95
	18	<b>1.34</b>	1.52	1.68	<b>0.96</b>	0.95	0.94
	24	<b>1.40</b>	1.70	1.79	<b>0.96</b>	0.93	0.93
	36	<b>1.56</b>	2.07	2.08	<b>0.95</b>	0.90	0.90
	72	<b>2.10</b>	2.72	2.85	<b>0.90</b>	0.85	0.81
	144	<b>3.16</b>	3.72	3.95	<b>0.77</b>	0.77	0.70

generalization and smoother temporal consistency, indicating that the continuous-depth formulation effectively captures short-range temporal transitions as well.

We believe that STC-ViT could also benefit from high resolution training and richer embedding space and denser time grids which we will explore in future. The ACC and RMSE results are shown in Figure 2.

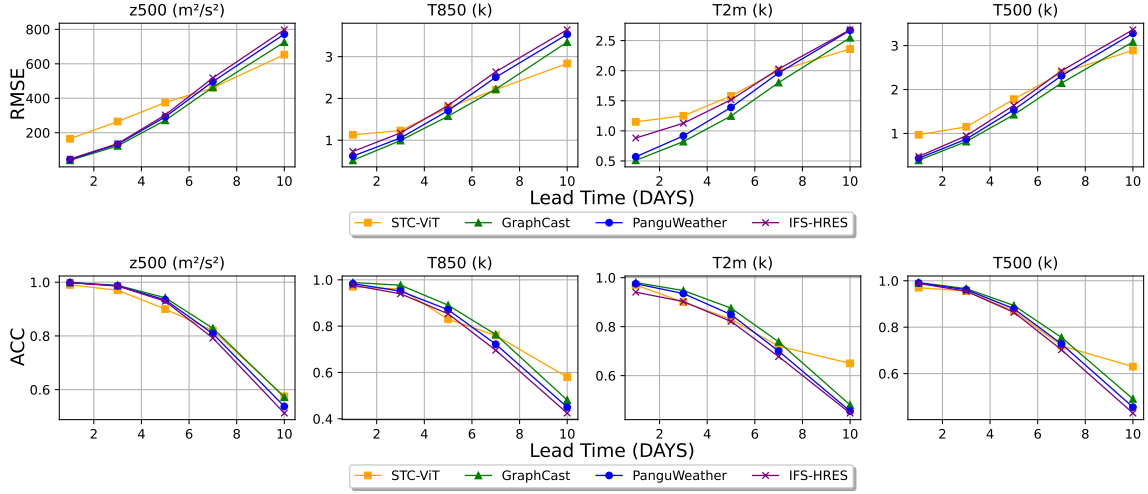


Figure 2: RMSE and ACC comparison of STC-ViT trained at  $1.5^\circ$  with GraphCast, Pangu Weather at  $0.25^\circ$  and IFS-HRES at  $0.1^\circ$  resolution data for lead times ranging from 1 to 10 days

### 5.5 Scaling Analysis

We conducted extensive scaling experiments to evaluate the sensitivity of our model’s forecasting skill to numerical integration schemes, model depth, and temporal grids. First, we compared the performance of the Euler integrator and the Runge–Kutta 4 (RK4) solver for temporal integration within the Neural ODE block. The higher-order RK4 method improved the model’s forecasting accuracy by 5.37%, indicating that more precise numerical integration enhances the stability of temporal dynamics and gradient propagation. Next, we analyzed the effect of transformer depth by comparing configurations with depth-1 and depth-8 encoder–decoder layers. Increasing depth significantly improved representational capacity and long-range dependency modeling, yielding a 20% increase in overall forecasting performance. Finally, we compared the sparse vs denser time grid performance. The model trained on denser time grids perform considerably well as compared to trained sparse time grid which leads to accuracy vs training time trade-off. The results of scaling analysis are shown in Figure 3.

### 5.6 Ablation Studies

We performed three ablation studies to highlight the importance of each component of STC-ViT. All studies were performed on WeatherBench data of resolution  $5.625^\circ$ . The RMSE results of ablation studies are shown in Figure 4

**Vanilla Vision Transformer:** We trained a basic ViT architecture with depth 1 on ERA5 dataset. Compared with STC-ViT, ViT severely under performs for prediction accuracy showing the superiority of continuous models in weather forecasting systems.

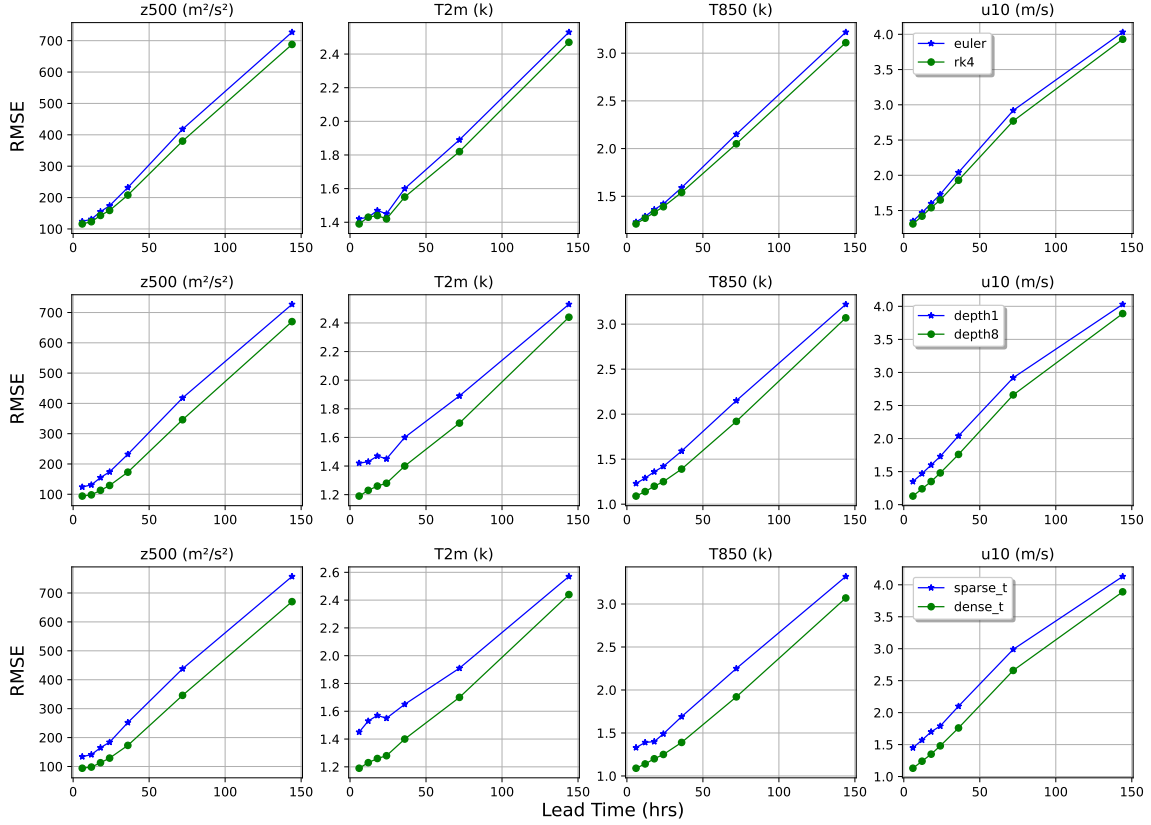


Figure 3: Scaling analysis shows STC-ViT consistently improves as we employ denser time-grids, higher accuracy order adaptive solvers and increase transformer depth.

**FNO Head:** For this study, we trained the model by adding fno head to learn the global context in addition to the local patch context. The performance improved as compared to Vanilla ViT, highlighting the importance of fno which learns global spatial interactions by operating in the Fourier domain, where each mode captures information across the entire field.

**Neural ODE parameterized by a Transformer Encoder:** Finally, we replaced the discrete transformer encoder with a continuous parameterized neural ode which improves the performance by a margin emphasizing the efficiency of continuous-time representations for modeling long-range dependencies and smooth spatiotemporal dynamics.

## 6 Conclusion and Future Work

In this paper, we present STC-ViT, a novel technique designed to capture continuous dynamics of weather data. STC-ViT achieves competitive results in weather forecasting which shows that vision transformers can model continuous nature of spatio-temporal dynamic systems with careful parameterizations.

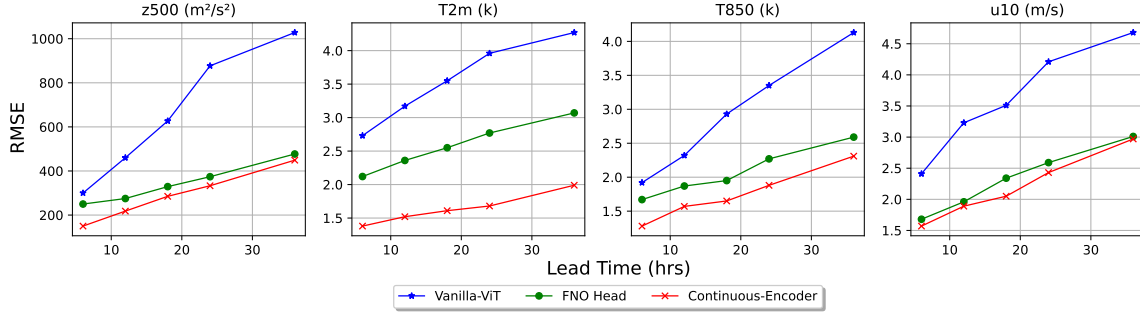


Figure 4: Ablation studies showing how adding each component to the network improves the performance of STC-ViT. The vanilla-vit with depth shows the worst performance, highlighting the major drawback of transformer architectures

While STC-ViT performs competitively with state-of-the-art data-driven weather forecasting models, it is important to address its limitations in weather forecasting systems. STC-ViT is inherently based on transformer architecture which has a limitation of having higher training times when scaled to higher resolutions. Further the deterministic nature of our approach does not account for uncertainties which can produce unrealistic results. Extending STC-ViT to a probabilistic model can be addressed in future works.

It is also important here to address the biases resulting from training on one dataset. The ERA5 dataset, while a robust and widely used weather dataset also has inherent limitations. Potential biases in data-sparse regions, challenges in representing local phenomena, and inconsistencies in observational continuity may impact model generalisability. To address this, future work will explore: data augmentation to synthetically increase dataset diversity. Integration with Diverse Datasets, such as regional or event-specific datasets, to mitigate geographical and climatic biases. Also, scaling STC-ViT to better accommodate the multi-modal high resolution training and evaluation presents an opportunity as future research. Finally, addressing the black-box problem of STC-ViT can shed light on model learning insights which is equally important for climate science community.

## 7 Pathway to Impact

Our research contributes to addressing climate change by focusing on modeling the continuous dynamics of weather climate modeling through a continuous shallow Transformer-based architecture. Unlike conventional deep, discrete transformer models requiring per-lead-time training, the proposed continuous-depth formulation captures long-range spatio-temporal dependencies within a unified, low-parameter ODE framework. The environmental benefits of compute-efficient forecasting systems are significant. Lowering the carbon footprint of computational processes contributes to global efforts in combating climate change. By integrating ML to improve accuracy while optimizing computational efficiency, we can create a sustainable and inclusive approach to weather forecasting that serves the global community more effectively. The training and inference times are shown in table 2. Additionally, training STC-ViT at higher resolution on more diverse datasets and focusing on high resolution

regional forecasts as a future work can directly contribute to enhanced climate resilience, enabling societies to better anticipate and adapt to extreme weather events such as hurricanes, droughts, and floods. Further, extending the study to cater for longer lead times of few months and seasonal can help in disaster preparedness, as timely and precise forecasts allow governments and organizations to implement early warning systems, plan evacuations, and allocate resources effectively, thereby mitigating loss of life and property.

Table 2: Run-Time comparison against several data-driven weather forecasting models

Model	Parameters	Training Time	Inference Time	Train Device
PanguWeather	256M	64 days	$\approx 14$ seconds	192 NVIDIA Tesla-V100 GPUs
GraphCast	37M	4 weeks	<60 seconds	32 TPUs
ViT (ClimaX-non pretrained)	107M	2 days	$\approx 1$ min	8 V100
STC-ViT (5.625/1.5 degree)	26.2M/156M	2days/15days	31ms/125ms	8 V100/4 H200

## 8 Training Details:

We consider weather forecasting as a continuous spatio temporal forecasting problem i.e initial weather condition at  $t_0$  of shape  $N \times H \times W$  at time  $t$  is fed to the model which outputs a continuous trajectory of  $T' \times N' \times H' \times W'$  where  $T'$  is future time step trajectory,  $N'$  is predicted weather variables and  $H' \times W'$  is lat-lon grid. The complete training hyperparameters of the model are given in the in table 3.

Table 3: Hyperparameters of STC-ViT

Hyperparameters	Meaning	Value
p	patch size	2
heads	number of attention heads	16
depth	number of transformer layers	1
dimension	hidden dimensions	1024
dropout	dropout rate	0.1
lr	learning rate	5e-5
batch_size	batch Size	8 for 5.625°, 2 for 1.5°
$\beta_1, \beta_2$	decay Rate of AdamW optimizer	0.9, 0.999
optim	optimizer	AdamW
fno_modes	number of fourier coefficients	(8, 8) for 5.625°, (30, 30) for 1.5°
$\ell_{max}$	number of harmonic frequency bands	8 for 5.625°, 30 for 1.5°
norm	data normalization	z_score
epochs	total training epochs	150 for 5.625°, 50 for 1.5°

## 8.1 Software and Hardware Requirements

We use PyTorch Paszke et al. (2019), Pytorch Lightning Falcon (2019), torchdiffeq Chen et al. (2018), and xarray Hoyer and Hamman (2017) to implement our model. We use 4 NVIDIA H200 devices for training STC-ViT at  $1.5^\circ$  and 4 NVIDIA Tesla Volta V100-SXM2-32GB for the training at resolution of  $5.625^\circ$ .

## 9 Qualitative results

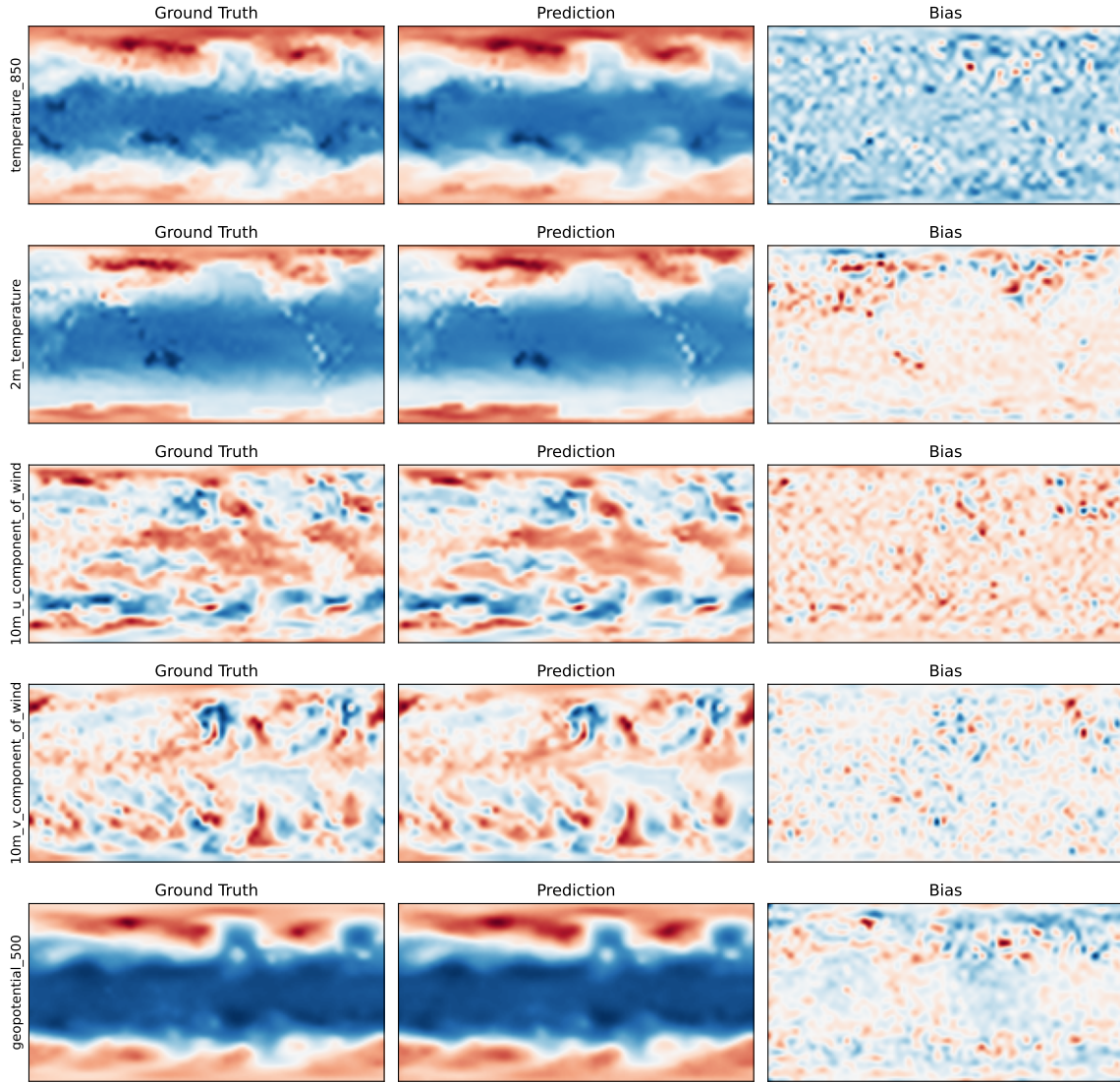


Figure 5: 6hr forecast results of STC-ViT



# STC-ViT

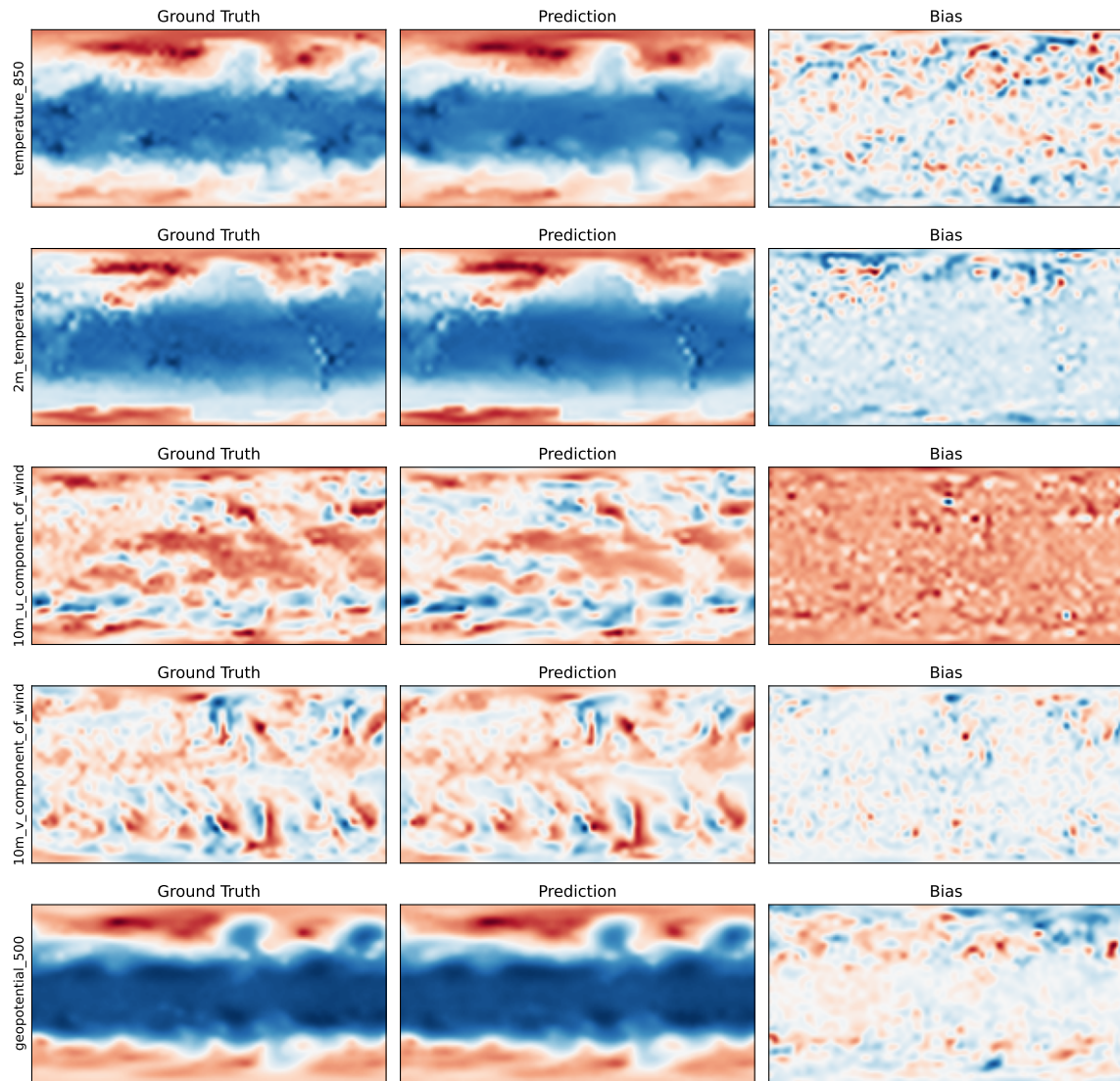


Figure 6: 1 day forecast results of STC-ViT

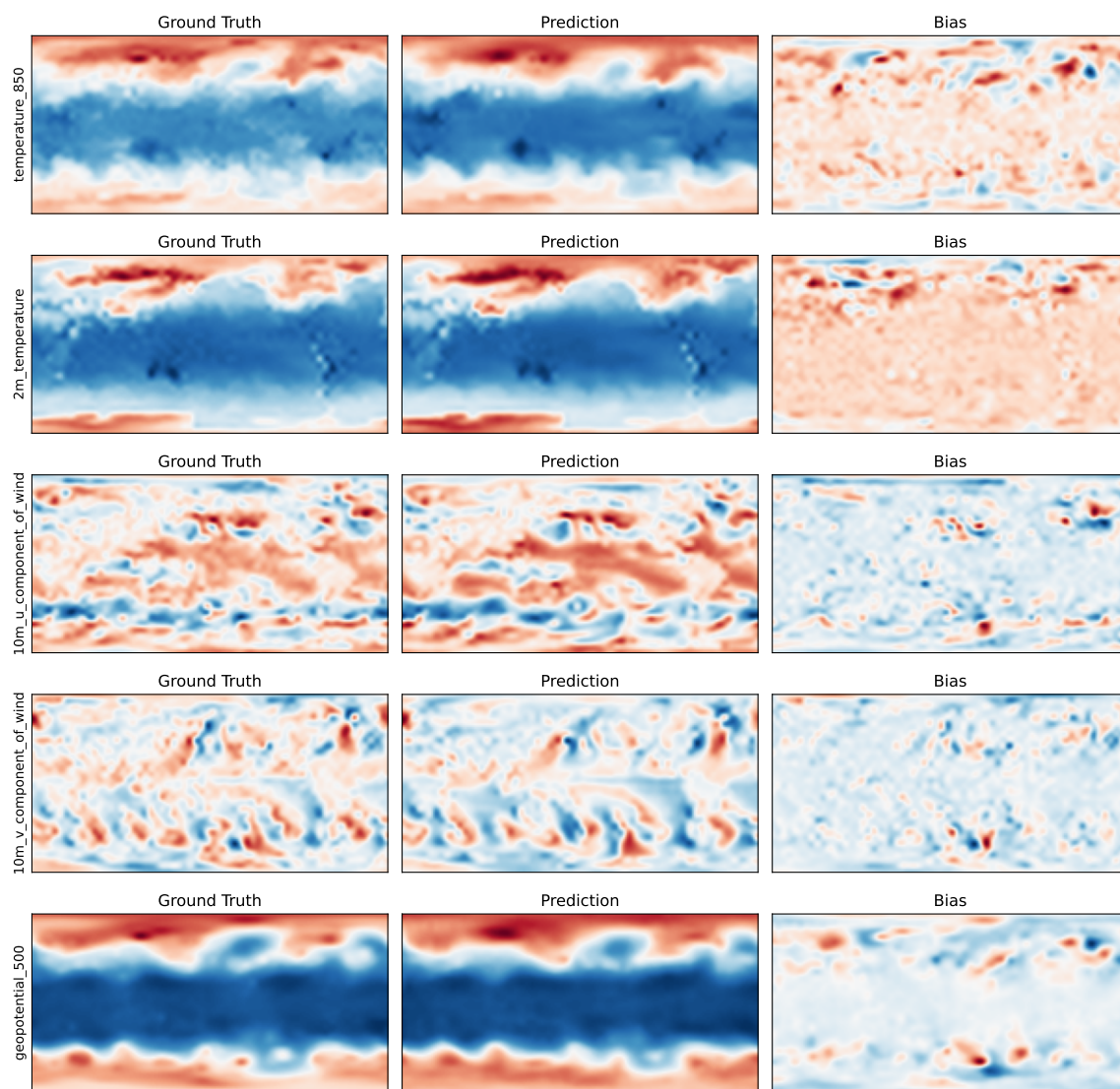


Figure 7: 3 day forecast results of STC-ViT

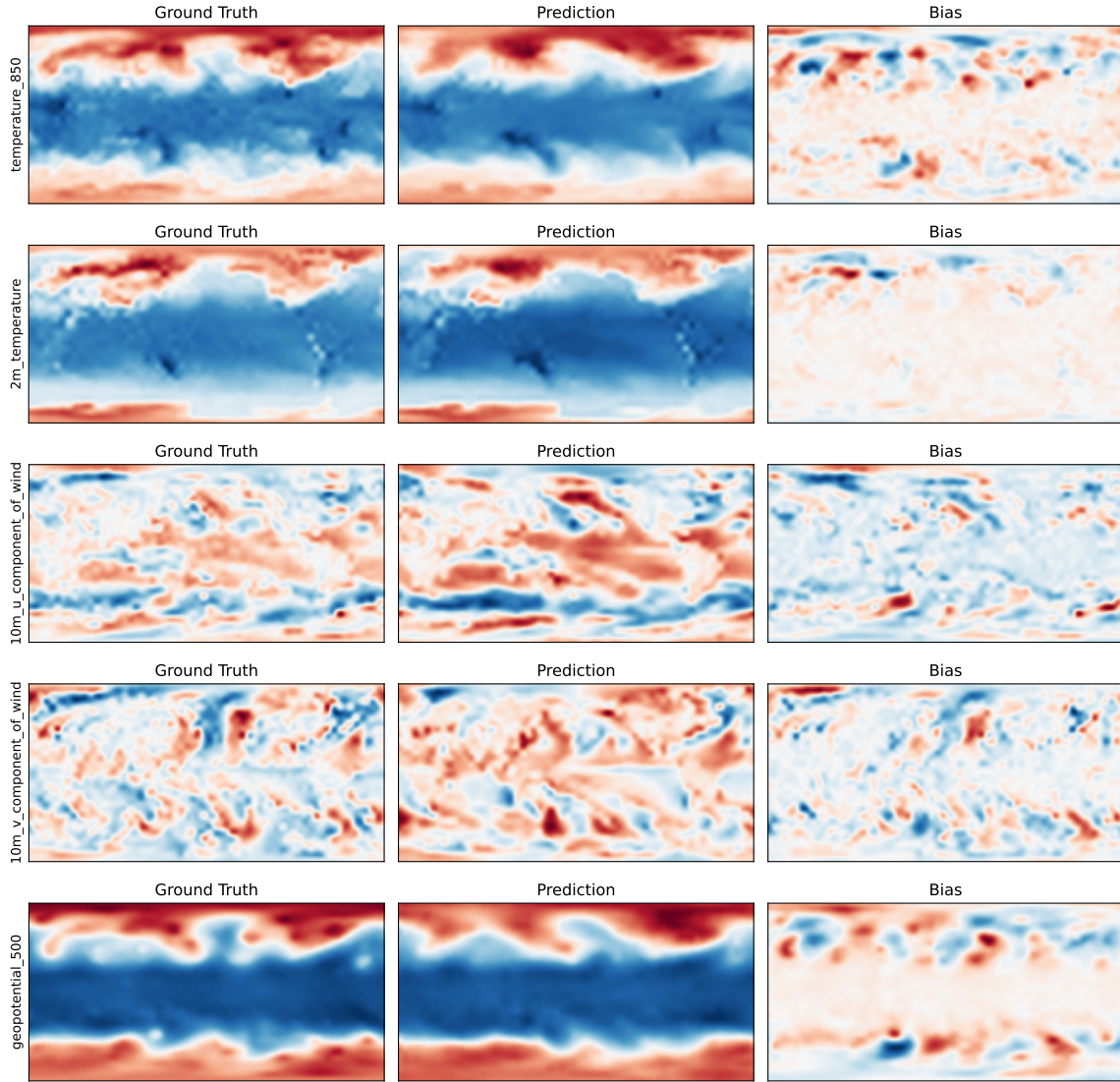


Figure 8: 6 day forecast results of STC-ViT

## Acknowledgments and Disclosure of Funding

This work was supported by SmartSAT Cooperative Research Center (project number P3-31s). We would like to acknowledge SHARON AI for providing us high-performance NVIDIA H200 GPUs which enabled the development and training of STC-ViT. We would also like to acknowledge National Computational Infrastructure (NCI) (DOI: 10.26190/PMN5-7J50), a high performance computing center for providing us with the GPU resources and data collection specifically high resolution weather data (ERA5) which enabled us to perform this research.

## References

- Erik Andersson. Medium-range forecasts. 2022.
- Kaifeng Bi, Lingxi Xie, Hengheng Zhang, Xin Chen, Xiaotao Gu, and Qi Tian. Accurate medium-range global weather forecasting with 3d neural networks. *Nature*, pages 1–6, 2023.
- Boris Bonev, Thorsten Kurth, Ankur Mahesh, Mauro Bisson, Jean Kossaifi, Karthik Kashinath, Anima Anandkumar, William D Collins, Michael S Pritchard, and Alexander Keller. Fourcastnet 3: A geometric approach to probabilistic machine-learning weather forecasting at scale. *arXiv preprint arXiv:2507.12144*, 2025.
- Kang Chen, Tao Han, Junchao Gong, Lei Bai, Fenghua Ling, Jing-Jia Luo, Xi Chen, Leiming Ma, Tianning Zhang, Rui Su, et al. Fengwu: Pushing the skillful global medium-range weather forecast beyond 10 days lead. *arXiv preprint arXiv:2304.02948*, 2023a.
- Lei Chen, Xiaohui Zhong, Feng Zhang, Yuan Cheng, Yinghui Xu, Yuan Qi, and Hao Li. Fuxi: a cascade machine learning forecasting system for 15-day global weather forecast. *npj Climate and Atmospheric Science*, 6(1):190, 2023b.
- Ricky TQ Chen, Yulia Rubanova, Jesse Bettencourt, and David K Duvenaud. Neural ordinary differential equations. *Advances in neural information processing systems*, 31, 2018.
- Guillaume Couairon, Christian Lessig, Anastase Charantonis, and Claire Monteleoni. Arch-weather: An efficient ai weather forecasting model at 1.5 {deg} resolution. *arXiv preprint arXiv:2405.14527*, 2024.
- Feng Dai and Yuan Xu. Spherical harmonics. In *Approximation theory and harmonic analysis on spheres and balls*, pages 1–27. Springer, 2013.
- Alexey Dosovitskiy, Lucas Beyer, Alexander Kolesnikov, Dirk Weissenborn, Xiaohua Zhai, Thomas Unterthiner, Mostafa Dehghani, Matthias Minderer, Georg Heigold, Sylvain Gelly, et al. An image is worth 16x16 words: Transformers for image recognition at scale. *arXiv preprint arXiv:2010.11929*, 2020.
- ECMWF. Ifs documentation cy48r1. ecmwf. 2023.
- William A Falcon. Pytorch lightning. *GitHub*, 3, 2019.
- Antonio H de O Fonseca, Emanuele Zappala, Josue Ortega Caro, and David Van Dijk. Continuous spatiotemporal transformers. *arXiv preprint arXiv:2301.13338*, 2023.
- Jayesh K Gupta and Johannes Brandstetter. Towards multi-spatiotemporal-scale generalized pde modeling. *arXiv preprint arXiv:2209.15616*, 2022.
- H Hersbach, B Bell, P Berrisford, G Biavati, A Horányi, J Muñoz Sabater, J Nicolas, C Peubey, R Radu, I Rozum, et al. Era5 hourly data on single levels from 1959 to present [dataset]. copernicus climate change service (c3s) climate data store (cds), 2018.

- Hans Hersbach, Bill Bell, Paul Berrisford, Shoji Hirahara, András Horányi, Joaquín Muñoz-Sabater, Julien Nicolas, Carole Peubey, Raluca Radu, Dinand Schepers, et al. The era5 global reanalysis. *Quarterly Journal of the Royal Meteorological Society*, 146(730):1999–2049, 2020.
- Stephan Hoyer and Joe Hamman. xarray: Nd labeled arrays and datasets in python. *Journal of Open Research Software*, 5(1):10–10, 2017.
- Ryan Keisler. Forecasting global weather with graph neural networks. *arXiv preprint arXiv:2202.07575*, 2022.
- Dmitrii Kochkov, Janni Yuval, Ian Langmore, Peter Norgaard, Jamie Smith, Griffin Mooers, James Lottes, Stephan Rasp, Peter Düben, Milan Klöwer, et al. Neural general circulation models. *arXiv preprint arXiv:2311.07222*, 2023.
- Thorsten Kurth, Shashank Subramanian, Peter Harrington, Jaideep Pathak, Morteza Mardani, David Hall, Andrea Miele, Karthik Kashinath, and Anima Anandkumar. Fourcastnet: Accelerating global high-resolution weather forecasting using adaptive fourier neural operators. In *Proceedings of the Platform for Advanced Scientific Computing Conference*, pages 1–11, 2023.
- Remi Lam, Alvaro Sanchez-Gonzalez, Matthew Willson, Peter Wyrnsberger, Meire Fortunato, Ferran Alet, Suman Ravuri, Timo Ewalds, Zach Eaton-Rosen, Weihua Hu, et al. Learning skillful medium-range global weather forecasting. *Science*, page eadi2336, 2023.
- Christian Lessig, Ilaria Luise, Bing Gong, Michael Langguth, Scarlet Stadtler, and Martin Schultz. Atmorep: A stochastic model of atmosphere dynamics using large scale representation learning. *arXiv preprint arXiv:2308.13280*, 2023.
- Zongyi Li, Nikola Kovachki, Kamyar Azizzadenesheli, Burigede Liu, Kaushik Bhattacharya, Andrew Stuart, and Anima Anandkumar. Fourier neural operator for parametric partial differential equations. *arXiv preprint arXiv:2010.08895*, 2020.
- Tung Nguyen, Johannes Brandstetter, Ashish Kapoor, Jayesh K Gupta, and Aditya Grover. Climax: A foundation model for weather and climate. *arXiv preprint arXiv:2301.10343*, 2023a.
- Tung Nguyen, Rohan Shah, Hritik Bansal, Troy Arcomano, Sandeep Madireddy, Romit Maulik, Veerabhadra Kotamathi, Ian Foster, and Aditya Grover. Scaling transformer neural networks for skillful and reliable medium-range weather forecasting. *arXiv preprint arXiv:2312.03876*, 2023b.
- TN Palmer, GJ Shutts, R Hagedorn, FJ Doblas-Reyes, Thomas Jung, and M Leutbecher. Representing model uncertainty in weather and climate prediction. *Annu. Rev. Earth Planet. Sci.*, 33:163–193, 2005.
- Adam Paszke, Sam Gross, Francisco Massa, Adam Lerer, James Bradbury, Gregory Chanan, Trevor Killeen, Zeming Lin, Natalia Gimelshein, Luca Antiga, et al. Pytorch: An imperative style, high-performance deep learning library. *Advances in neural information processing systems*, 32, 2019.



- Stephan Rasp, Peter D Dueben, Sebastian Scher, Jonathan A Weyn, Soukayna Mouatadid, and Nils Thuerey. Weatherbench: a benchmark data set for data-driven weather forecasting. *Journal of Advances in Modeling Earth Systems*, 12(11):e2020MS002203, 2020.
- Stephan Rasp, Stephan Hoyer, Alexander Merose, Ian Langmore, Peter Battaglia, Tyler Russell, Alvaro Sanchez-Gonzalez, Vivian Yang, Rob Carver, Shreya Agrawal, et al. Weatherbench 2: A benchmark for the next generation of data-driven global weather models. *Journal of Advances in Modeling Earth Systems*, 16(6):e2023MS004019, 2024.
- Yogesh Verma, Markus Heinonen, and Vikas Garg. Climode: Climate forecasting with physics-informed neural odes. In *The Twelfth International Conference on Learning Representations*, 2023.