Estimating the electrical energy cost of performing arbitrary state preparation using qubits and qudits in integrated photonic circuits

Maria Carolina Volpato^{*} and Pierre-Louis de Assis

Gleb Wataghin Institute of Physics, Universidade Estadual de Campinas (UNICAMP).

(Dated: February 27, 2024)

When using single photons and photonic integrated circuits (PICs) for quantum information processing, quantum states can be encoded using either qubits or qudits. Qudits are more efficient in terms of requiring less photons (in principle, only one) to encode the state, while gubits are more efficient in terms of the number of waveguides used to reach the same dimension d, as qudits need d waveguides in comparison to the $2\log_2 d$ waveguides used by qubits. For dimensions large enough for useful tasks, this would indicate that qubits are clearly the best option, as other resources scale at least polynomially with the number of waveguides in the PIC. The comparison, however, is not so direct. We consider the task of quantum state preparation, which is relevant for variational quantum algorithms, for instance. For n qubits, this task requires the circuit to have a number of Controlled-NOT (CNOT) gates that is exponential in n. Since both implementations suffer from an exponential resource cost, a more detailed evaluation is required. We compare the qubit and qudit approaches in terms of the amount of electrical energy that must be spent, on average, to program a photonic circuit to perform quantum state preparation. We find that if a PIC with a fully reconfigurable array of interferometers is to be used, using qubits requires more energy than using qudits. We show, however, that a circuit with dedicated CNOT blocks has a much smaller energy consumption, remaining viable even at large qubit numbers, where more important bottlenecks come into play, such as the probabilistic nature of the CNOT gates.

I. INTRODUCTION

Since 2001, when the seminal proposal of Knill, Laflamme, and Milburn [1] was published, quantum information processing using photons in the discrete variable paradigm has moved from the optical table to photonic integrated circuits (PICs). This transition accelerated as high-quality lithography equipment and photonic foundry services became available and allowed an increase in device size, complexity and fabrication throughput[2].

In the past decade, progress has been made in both gate- and measurement-based [3, 4] quantum devices for quantum information processing (QIP), quantum state preparation (QSP) and quantum simulation (QS) tasks [5–10], albeit still at a small scale in comparison to the hundreds of qubits now available in other platforms. Similar progress has been made with devices which use continuous-variable and hybrid encodings [11, 12] of quantum information.

At the core of quantum integrated photonic devices lie programmable Mach-Zehnder Interferometers (MZIs). By incorporating two phase modulators, a balanced MZI can act as a tunable beam splitter. This tunability, which is widely used in classical telecommunications, is not only important to allow for reconfigurable circuits, but also to compensate for fabrication imperfections. By concatenating two MZIs it is even possible to build an ideal tunable beam splitter [13], losses notwithstanding. Integrated arrays of interferometers are also being investigated for classical applications such as machine learning and signal processing, which has contributed to the development of tuning algorithms and the exploration of more complex architectures.

In order to begin approaching relevant tasks, circuits will have to implement states with $\mathcal{O}(10^2)$ to $\mathcal{O}(10^3)$ qubits [14]. As the size of the circuits scales up, the energy consumption of the electro-optical modulators (EOMs) used in each MZI becomes a relevant issue [15], even when considering their efficiency superiority over the more commonly used thermal-optical modulators (TOMs). This is the main question which we address in this work.

To perform a quantitative evaluation of the energy consumption of quantum PICs, we constrain our analysis to the task of arbitrary QSP. We have chosen this task for two reasons: first, because it allows for a more general treatment, as opposed to QIP, which would require selecting one or more algorithms for comparison, and second because encoding information on a quantum state is a preliminary task to QIP and is a core task of variational QS algorithms such as variational quantum eigensolvers (VQE) [16].

We investigated the case of path-encoded qubits and qudits. Even though qudits require exponentially more waveguides to implement a state of a given dimension than qubits, we use them as a benchmark. Not only are d-level systems are much simpler to implement and manipulate using integrated photonics than other quantum platforms, but simple decomposition algorithms exist for square meshes of MZIs to implement any arbitrary unitary with a dimension defined by the number of ports of the array [17, 18].

The preparation of an arbitrary multi-qubit quantum state, which amounts to a circuit that implements the

^{*} m202733@dac.unicamp.br

unitary U_n which takes the initial "blank state" $|0\rangle^{\otimes n}$ to the target state $|\psi\rangle = \alpha_1 |0...0\rangle + ... + \alpha_n |1...1\rangle$, defined by *n* complex parameters α_i , requires a number of Controlled-NOT (CNOT) gates which is exponential in the *n* [19]. This threatens the intuitive advantage of qubits over qudits with respect to resource efficiency, and leads to the question of whether a relevant QSP task can be performed without the energy required to program the circuit that implements it being prohibitive.

We show that QSP using qubits can be even more energy intensive than when using qudits if an FPGAlike programmable circuit is used, even when considering state-of-the-art EOMs. We conclude, however, that feasible gate-based QSP in integrated photonic circuits can be achieved using qubits, but must rely on fixed circuits that keep a minimal degree of tunability to compensate for fabrication errors.

II. STANDARD HARDWARE

In order to have a proper basis of comparison between the qubit and qudit QSP, we will consider that both are performed using the same standard hardware, based on a programmable array of Mach-Zehnder Interferometers (MZIs) in a topology proposed by Clements *et al.* [18], illustrated in Fig. 1. Here we consider the hardware as programmable if its configuration can be altered dynamically, resulting in a different output for the same input. This is more similar to the electronic FPGA circuits than to programmable computers in the sense of those which use a von Neumann architecture.

Given the time and costs associated with their design and fabrication, full reconfigurability is an intuitively desirable feature of PICs. We have selected this particular architecture because it can be easily used to implement CNOT gates for qubits, as shown in Sec. III A, and also to directly perform QSP in qudits, as further discussed in Sec. III B. Single-qubit operations can be performed using individual MZIs.

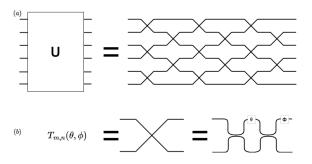


FIG. 1. (a) Universal N-mode multiport interferometer (shown here for n = 6) can be implemented using a mesh of n(n-1)/2 beam splitters demonstrated in [18]; (b) The crossing represents a variable beam splitter described by $T_{m,n}(\theta, \phi)$ matrix, which can be implemented by a MZI consisting in two 50 : 50 directional couplers, followed by a phase shifter at one input port.

We consider that each MZI is programmed using stateof-the-art lithium niobate EOMs [12], so that the energy cost of programming a MZI is given by

$$\Delta U = \frac{C \times \sum V(\phi)^2}{2},\tag{1}$$

where C is the capacitance of the EOM and $V(\phi) = V_{\pi}\phi/\pi$ is the necessary voltage to implement the phase ϕ . We consider these parameters to be $V_{\pi} = 1.4$ V and C = 90 nF.

III. STATE PREPARATION

We have selected arbitrary quantum state preparation (QSP) as the benchmark task with which to compare the energy expenditure of integrated quantum photonic circuits that are design to operate using qubits and qudits. We consider that in both cases quantum information is encoded in the path degree of freedom of photons, and that arbitrary operations on qubits and qudits are implemented via MZIs acting as programmable beam splitters [20]. We focus on QSP because it is a pre-requisite for QIP tasks, since the input state needs to be encoded in a quantum system prior to processing. In both situations, we consider that the task of preparing a state consists of starting from an initial "blank state" input, and reaching the target state through a series of unitary operations on that input.

A. Qubits

To prepare an n-dimensional state using qubits, $2\log_2(n)$ waveguides and $\log_2(n)$ photons are necessary. Moreover, CNOT gates are essential for QSP when considering an initial state $|0\rangle^{\otimes n}$, since the preparation circuit must be able to generate entanglement between all the qubits [21]. We have chosen a separable initial state so as to avoid masking energy costs by assuming a highlyentangled resource whose energetic balance would not be treated in our analysis.

CNOT gates are well known to be non-deterministic in LOQIP, and the most common heralded CNOT gate requires 6 channels. This CNOT gate is represented in Fig. 2, in the manner it was first proposed [22], and in the framework of fully programmable photonic circuits using the Clements topology. This gate has a probability of success of 1/9, but it is self-heralded, which is an important feature for larger circuits, as it reduces the number of ancillary photons required to operate.

Fig. 2(c) shows that the majority of the MZIs in the programmable CNOT component must be to $V = V_{\pi}$, in order to implement the identity operation (being set in the bar state). This is the main contribution to the cost of programming such gates on a universal platform, and to QSP with qubits. Therefore, in order to optimize

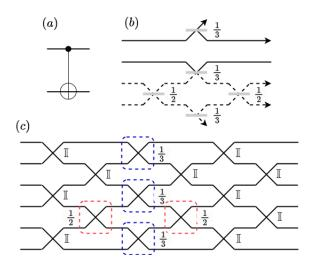


FIG. 2. (a) Representation of a CNOT gate; (b) Optical implementation of a CNOT based on [22], with continuous lines for qubit 1 and dashed lines for qubit 2; (c) CNOT implementation on a 6 path reconfigurable photonic circuit. The red dashed squares indicate MZIs that have to be set to implement a beam splitter with 1/2 reflectivity and the blue squares represent those that have to be set to 1/3 reflectivity.

the energetic cost of operation, we seek to minimize the number of CNOT gates [23] used for QSP.

To prepare an arbitrary state of 2 qubits, a total of 3 CNOTs and 15 single qubit operations (SQO, omitted for clarity) are required [24], as shown in Figure 3.

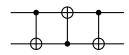


FIG. 3. Circuit representation of a two-qubit state preparation using 3 consecutive CNOT gates.

However, as we scale up the number of qubits, the search for the optimal circuit becomes more complex, leading to the emergence of multiple algorithms geared towards minimizing the count of CNOTs and singlequbit operations [25–27]. Bergholm *et al.* [26] elucidated that there exists an upper bound on the required number of CNOTs for state preparation using exclusively CNOTs and SQO for nearest-neighbor CNOT configurations, which is given by

$$C(n) = \frac{10}{3}2^n + 2n^2 - 12n + \begin{cases} \frac{14}{3}, \text{ n even.} \\ \frac{10}{3}, \text{ n odd.} \end{cases}$$
(2)

The restriction to nearest-neighbor CNOTs arises from the integrated photonic implementation we consider for the standard hardware, where interaction between distant qubits requires waveguide crossings that lead to increased scattering and losses.

$$C_P(n) = \begin{cases} 2^k + \frac{5}{3} + \frac{23}{24} 2^{2k} - \frac{3}{2} 2^{k+1}, \text{ n even,} \\ -2^{k+1} + \frac{5}{3} + \frac{23}{48} 2^{2k} + \frac{23}{48} 2^{2k+2}, \text{ n odd,} \end{cases}$$
(3)

where n is the number of qubits and n = 2k for n even or n = 2k+1 for n odd. Their proposal, however, makes use of long-range CNOTs, and must be adapted in order to satisfy the requirements imposed by integrated photonics. We do so by using the decomposition of a long-range CNOT into a sequence of nearest-neighbor CNOTs proposed in [26], shown in Figure 4.

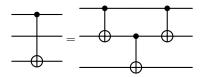


FIG. 4. Representation of the decomposition of a long-range CNOT gate into a sequence of nearest-neighbor CNOTs [26].

The upper bound for the number of CNOTs (only considering nearest-neighbor gates) is given by

$$C_m(n) = \begin{cases} C_P(n) + n, \text{ n even} \\ \\ C_P(n) + n - 1, \text{ n odd} \end{cases}$$
(4)

also considering n as the number of qubits and n = 2k for n even or n = 2k + 1 for n odd. As an example we show in Figure 5 the circuit for 4 qubits using the standard Plesch circuit (a) and our modified version (b), where the decompositions of long-range CNOTs are highlighted in green.

As can be seen in Figure 6, the Bergholm method is more efficient for n = 2 qubits, but as n increases, our adaptation of the Plesch method requires less CNOTs, staying close to the original bound, shoing that the adaptation does not introduce any prohibitive gate overhead.

B. Qudits

Contrary to the case of qubits, it is possible to prepare an arbitrary state of an n-dimensional path-encoded qudit simply by sending a single photon through a programmable interferometer with n input ports and n output ports. These interferometers are composed of a mesh of beam splitters and phase shifters [18, 28], which coincides with the standard hardware chosen for this work. Cybenko [17], and later Clements *et al.* [18], have shown that a unitary matrix can be decomposed in a product of

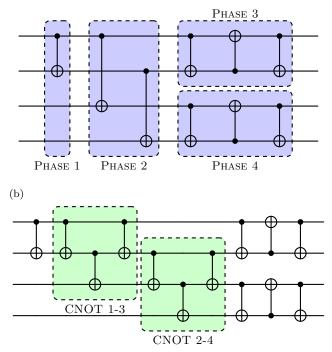


FIG. 5. Gate sequence for preparation of an arbitrary fourqubit state using (a) the Plesch circuit for QSP [27], with the four steps highlighted in blue boxes; (b) a modified Plesch circuit which only uses nearest-neighbor CNOTs, with the CNOT decompositions highlighted in green boxes for clarity.

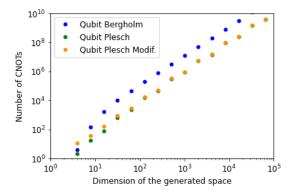


FIG. 6. Comparison of the number of CNOTs Bergholm method for qubits (blue), Plesch method for qubits (green), Modified Plesch method for qubits (yellow)

 $T_{m,n}(\theta, \phi)$ matrices. Each $T_{m,n}$ corresponds to a lossless beam splitter between channels m and n (m = n - 1)with reflectivity $\cos \theta$ $(\theta \in [0, \pi/2])$ and a phase shift ϕ $(\theta \in [0, 2\pi])$ at input m. Using this algorithm any matrix U can be decomposed as

$$U = D\left(\prod_{m,n} T_{m,n}(\theta,\phi)\right)$$
(5)

where D is a diagonal matrix with complex elements with a modulus equal to one on the diagonal and

$$T_{m,n}(\theta,\phi) = \begin{bmatrix} 1 & 0 & \cdots & \cdots & \cdots & 0 \\ 0 & 1 & & & \vdots \\ \vdots & \ddots & & & & \\ & & e^{i\phi}\cos\theta & -\sin\theta & & \vdots \\ \vdots & & & e^{i\phi}\sin\theta & \cos\theta & & \\ & & & \ddots & & \vdots \\ \vdots & & & & 1 & 0 \\ 0 & \cdots & & \cdots & 0 & 1 \end{bmatrix}$$
(6)

With this method it is possible to decompose any unitary matrix U into multiple rotation operations given by θ and ϕ . Based on this approach, we can identify the appropriate unitary matrix that prepares the desired state when starting from $|0\rangle$, which corresponds to sending the photon through the first input waveguide of the interferometer.

IV. EVALUATION OF THE ENERGY COST

The energy consumption for QSP is given by the mean electric energy used to prepare random states using the standard hardware defined in section II. To evaluate the energy cost of preparing qudit states, we generated 10^4 Haar random unitary matrices and calculated the phases required to implement each one. After that we calculated the average energy cost using equation 1. We can see in Fig. 7, in purple, the expected exponential dependence of the energy consumption as we increase the dimension of the state being prepared.

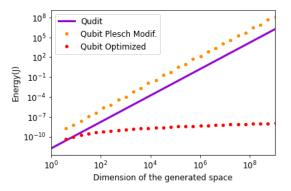


FIG. 7. Energy cost to implement universal state preparation using different decomposition's of states: Clements method for qudits (purple), Modified Plesch method for qubits (yellow) and Modified Plesch method for qubits with dedicated circuit for CNOTs (red).

For qubits, we have used the fact that each CNOT block has a fixed cost, and added the average cost of the SQOs, indicated by the red dots. As indicated by the yellow dots in Fig. 7, performing QSP with qubits using the standard programmable hardware is more costly than QSP for qudits, due to the large number of identity matrices implemented on the circuit. Each identity matrix is approximately 8 times more costly than an average SQO, and a CNOT block uses 10 such matrices.

In Fig. 7, we see that for both situations the use of a fully programmable PIC to perform QSP can lead to prohibitively large energy costs for states with dimensions that are useful for even modest computational tasks, since a 30-qubit state has $d \approx 10^9$ and would require $\approx 100 \text{ MJ}$ to be prepared. If one wished to keep power consumption at a level similar to that of typical laboratory equipment, in the kW range, programming the circuit would require 10^5 s, just under 28 hours. Preparing a 100-qubit state, with $d \approx 10^{30}$, would simply not be feasible.

In order to seek an alternative that keeps gate-based QSP feasible, we turn to a dedicated circuit to implement CNOT gates with a lower energy consumption. If we consider an optimized implementation, where a PIC component is designed specifically to implement the CNOT gate, we can calculate the energy cost of state preparation for our decomposition method taking into account SQO and additional EOMs to perform corrections needed due to typical fabrication errors. This leads to a significant reduction in state preparation costs, as shown in the red dots in the Figure 7, and a dedicated circuit is expected to reach 1 kJ energy consumption when operating on 10¹⁵ qubits.

V. CONCLUSIONS

While fully programmable photonic quantum processors are a topic of intense study in recent years, we have shown in this work that their applicability to realistic situations might be very limited.

We would also like to call back to a point made by Barenco *et al.* [19], that most QSP realizations would not be "computationally interesting, since they will require

- E. Knill, R. Laflamme, and G. J. Milburn, A scheme for efficient quantum computation with linear optics, Nature 409, 46 (2001).
- [2] J. Wang, F. Sciarrino, A. Laing, and M. G. Thompson, Integrated photonic quantum technologies, Nature Photonics 14, 273 (2020).
- [3] R. Raussendorf and H. J. Briegel, A one-way quantum computer, Phys. Rev. Lett. 86, 5188 (2001).
- [4] H. J. Briegel, D. E. Browne, W. Dür, R. Raussendorf, and M. Van den Nest, Measurement-based quantum computation, Nature Physics 5, 19 (2009).

Indeed, this is an even more reasonable assumption if we consider that most QIP applications will involve leveraging the higher efficiency of quantum computers to process classical inputs into classical outputs. In this case, the QSP step which encodes the information to start the QIP would not require a circuit able to prepare entangled states. If one works with a gate-based device, as is the case of our study, entanglement arises during the computation. An evaluation of the energy consumption of different quantum algorithms, however, falls outside the scope of this work.

The need for arbitrary QSP persists, however, for simulations. That is the case for relevant QS tasks, such as determining the energy levels of molecules of interest via variational quantum eigensolver or quantum phase estimation algorithms, which both involve implementing arbitrary unitary operations. For these cases, photonic implementations will require dedicated units, leaving the probabilistic nature of the CNOT gates as the main bottleneck.

VI. DATA AVAILABILITY

Data is available on reasonable request.

VII. ACKNOWLEDGEMENTS

The authors would like to thank Prof. Breno M. G. Teixeira and Prof. Diogo O. Soares-Pinto for the fruitful discussions during the preparation of this manuscript. The authors acknowledge funding from Coordenação de Aperfeiçoamento de Pessoal de Nível Superior - Brasil (CAPES) - Finance Code 001 and by CNPq grants 465469/2014-0 (INCT-IQ) and 409821/2022-5.

- [5] J. C. Matthews, A. Politi, A. Stefanov, and J. L. O'brien, Manipulation of multiphoton entanglement in waveguide quantum circuits, Nature Photonics 3, 346 (2009).
- [6] P. J. Shadbolt, M. R. Verde, A. Peruzzo, A. Politi, A. Laing, M. Lobino, J. C. Matthews, M. G. Thompson, and J. L. O'Brien, Generating, manipulating and measuring entanglement and mixture with a reconfigurable photonic circuit, Nature Photonics 6, 45 (2012).
- [7] Y. Shen, N. C. Harris, S. Skirlo, M. Prabhu, T. Baehr-Jones, M. Hochberg, X. Sun, S. Zhao, H. Larochelle, D. Englund, *et al.*, Deep learning with coherent nanophotonic circuits, Nature Photonics **11**, 441 (2017).

- [8] W. Bogaerts, D. Pérez, J. Capmany, D. A. Miller, J. Poon, D. Englund, F. Morichetti, and A. Melloni, Programmable photonic circuits, Nature 586, 207 (2020).
- [9] P. C. Humphreys, M. Barbieri, A. Datta, and I. A. Walmsley, Quantum enhanced multiple phase estimation, Phys. Rev. Lett. **111**, 070403 (2013).
- [10] Z. Amiri and J. Nötzel, Comparing latency and power consumption: Quantum vs. classical preprocessing, arXiv preprint arXiv:2311.04053 (2023).
- [11] L. S. Madsen, F. Laudenbach, M. F. Askarani, F. Rortais, T. Vincent, J. F. Bulmer, F. M. Miatto, L. Neuhaus, L. G. Helt, M. J. Collins, *et al.*, Quantum computational advantage with a programmable photonic processor, Nature **606**, 75 (2022).
- [12] C. Wang, M. Zhang, X. Chen, M. Bertrand, A. Shams-Ansari, S. Chandrasekhar, P. Winzer, and M. Lončar, Integrated lithium niobate electro-optic modulators operating at cmos-compatible voltages, Nature 562, 101 (2018).
- [13] D. A. B. Miller, Perfect optics with imperfect components, Optica 2, 747 (2015).
- [14] J. Preskill, Quantum Computing in the NISQ era and beyond, Quantum 2, 79 (2018).
- [15] A. Auffèves, Quantum technologies need a quantum energy initiative, PRX Quantum 3, 020101 (2022).
- [16] N. S. Blunt, J. Camps, O. Crawford, R. Izsák, S. Leontica, A. Mirani, A. E. Moylett, S. A. Scivier, C. Sünderhauf, P. Schopf, J. M. Taylor, and N. Holzmann, Perspective on the Current State-of-the-Art of Quantum Computing for Drug Discovery Applications, J. Chem. Theory Comput. 18, 7001 (2022), arXiv:2206.00551.
- [17] G. Cybenko, Reducing quantum computations to elementary unitary operations, Computing in science & engineering 3, 27 (2001).
- [18] W. R. Clements, P. C. Humphreys, B. J. Metcalf, W. S. Kolthammer, and I. A. Walmsley, Optimal design for uni-

versal multiport interferometers, Optica $\mathbf{3}$, 1460 (2016).

- [19] A. Barenco, C. H. Bennett, R. Cleve, D. P. DiVincenzo, N. Margolus, P. Shor, T. Sleator, J. A. Smolin, and H. Weinfurter, Elementary gates for quantum computation, Phys. Rev. A 52, 3457 (1995).
- [20] A. Politi, M. J. Cryan, J. G. Rarity, S. Yu, and J. L. O'brien, Silica-on-silicon waveguide quantum circuits, Science **320**, 646 (2008).
- [21] A. Barenco, C. H. Bennett, R. Cleve, D. P. DiVincenzo, N. Margolus, P. Shor, T. Sleator, J. A. Smolin, and H. Weinfurter, Elementary gates for quantum computation, Phys. Rev. A 52, 3457 (1995).
- [22] J. L. O'Brien, G. J. Pryde, A. G. White, T. C. Ralph, and D. Branning, Demonstration of an all-optical quantum controlled-not gate, Nature 426, 264 (2003).
- [23] D. P. DiVincenzo and J. Smolin, Results on two-bit gate design for quantum computers, in *Proceedings Work-shop on Physics and Computation. PhysComp*'94 (IEEE, 1994) pp. 14–23.
- [24] F. Vatan and C. Williams, Optimal quantum circuits for general two-qubit gates, Phys. Rev. A 69, 032315 (2004).
- [25] V. V. Shende, I. L. Markov, and S. S. Bullock, Minimal universal two-qubit controlled-not-based circuits, Phys. Rev. A 69, 062321 (2004).
- [26] V. Bergholm, J. J. Vartiainen, M. Möttönen, and M. M. Salomaa, Quantum circuits with uniformly controlled one-qubit gates, Phys. Rev. A 71, 052330 (2005).
- [27] M. Plesch and Č. Brukner, Quantum-state preparation with universal gate decompositions, Phys. Rev. A 83, 032302 (2011).
- [28] M. Reck, A. Zeilinger, H. J. Bernstein, and P. Bertani, Experimental realization of any discrete unitary operator, Phys. Rev. Lett. **73**, 58 (1994).