COLE: A Hierarchical Generation Framework for Multi-Layered and Editable Graphic Design

Peidong Jia¹ Chenxuan Li1 Yuhui Yuan^{1,3} Zeyu Liu² Yichao Shen² Bohan Chen² Xingru Chen² Yinglin Zheng² Dong Chen Ji Li Xiaodong Xie Shanghang Zhang **Baining Guo** ¹joint core contribution ²interns at microsoft ³project lead Microsoft Research Asia Peking University https://graphic-design-generation-github-io.vercel.app Blues in the Jenny Wilson RE OUR PUMPKIN FRESH & LOCAL FALL FARMERS MARKET.

Figure 1. Illustrating the multi-layered graphic design images generated by our COLE system (first row, we display the multi-layer image layers at the top-right corner of each design image) and the combination of DALL·E3 background images and COLE system (second row). See the appendix for detailed intention prompts. As shown in the second row, our COLE system skillfully plans design layouts and selects harmonious fonts, colors, sizes, and positions through insightful analysis and reasoning, even with out-of-domain DALL·E3 background images after pre-processing. By default, we do not use DALL·E3 background images in all other results.

Abstract

Graphic design, which has been evolving since the 15th century, plays a crucial role in advertising. The creation of high-quality designs demands design-oriented planning, reasoning, and layer-wise generation. This intricate task involves understanding vague intentions and faithfully generating multi-layered visual elements, including the background, decorations, objects, and fonts, among others. It also requires layout planning for all elements and visual reasoning to generate all visual elements that satisfy visual design principles. Unlike the recent CanvaGPT, which integrates GPT-4 with existing design templates to build a custom GPT, this paper introduces the COLE¹ system—a hierarchical generation framework designed to comprehensively address these challenges. This COLE system can transform a vague intention prompt into a high-quality multi-layered graphic design, while also supporting flexible editing based on user input. Examples of such input might include directives like "design a poster for Hisaishi's concert." The key insight is to dissect the complex task of text-to-design generation into a hierarchy of simpler subtasks, each addressed by specialized models working collaboratively. The results from these models are then consolidated to produce a cohesive final output. Our hierarchical task decomposition can streamline the complex process and significantly enhance generation reliability. Our COLE system comprises multiple fine-tuned Large Language Models (LLMs), Large Multimodal Models (LMMs), and Diffusion Models (DMs), each specifically tailored for designaware layer-wise captioning, layout planning, reasoning, and the task of generating images and text. Furthermore, we construct the DESIGNERINTENTION benchmark to demonstrate the superiority of our COLE system over existing

¹In 1843, Henry Cole introduced the world's first commercial Christmas card [36]. We commemorate his contributions with the COLE system.

methods in generating high-quality graphic designs from user intent. Last, we present a Canva-like multi-layered image editing tool to support flexible editing of the generated multi-layered graphic design images. We perceive our COLE system as an important step towards addressing more complex and multi-layered graphic design generation tasks in the future.

1. Introduction

The recent advancement in the quality of natural image generation has been remarkable, elevating it to the level of professional photography. This leap forward can be attributed to the development of technologies such as Imagen [8], SDXL [26], and DALL·E3 [2]. The pivotal factors contributing to these advancements include the use of powerful Large Language Model (LLM) as a text encoder, the scaling up of training datasets, increased model complexity, the design of advanced sampling strategies, and the enhancement of data quality, among others. We believe that now is the opportune moment to redirect our efforts towards more professional image generation, particularly the graphic design generation considering its pivotal roles in advertising, branding, and marketing.

Graphic design [35], a professional discipline, leverages the power of visual communication to convey targeted messages to specific social groups, with clear objectives. It is a realm that necessitates creativity, innovation, and lateral thinking. Typically, graphic design employs either manual or digital tools to amalgamate text and graphics, thus creating compelling visual narratives. Its primary goal is to structure information, give substance to ideas, and infuse expression and emotion into artifacts that chronicle human experiences. Graphic design often utilizes the artistry of typography, text composition, ornamentation, and imagery to convey thoughts, emotions, and attitudes that transcend the capabilities of language alone. In essence, it demands a high degree of creativity, innovation, and lateral thinking to produce top-tier designs.

The most recent study [17] has empirically shown that the groundbreaking DALL-E3 exhibits impressive capabilities in generating high-quality design images, marked by visually striking graphics and layouts, as illustrated in Figure 2. However, these images are not without their flaws. They continue to confront several critical challenges, such as mis-rendered visual text, often resulting in missing or extra characters, a phenomenon also highlighted in [2]. Furthermore, editing these generated images demands complex operations such as segmentation, erasing, inpainting, and others, owing to their inherently uneditable nature. Another substantial limitation is the necessity for users to provide detailed text prompts - a task in graphic design generation that typically requires a high degree of professional exper-



Figure 2. Illustrating the design images generated by DALL-E3 (augmented with GPT-4), using our DESIGNERINTENTION.




Figure 3. Comparison with DALL·E3 and CanvaGPT based on user study.

tise to develop effective prompts. In contrast to DALL·E3, our COLE system, as demonstrated in Figure 1, is capable of generating multi-layered and editable graphic design images from simple user intentions.

The most recent study [17] has empirically shown that the groundbreaking DALL·E3 exhibits impressive capabilities in generating high-quality design images, marked by visually striking graphics and layouts, as illustrated in Figure 2. However, these images are not without their flaws. They continue to confront several critical challenges, such as mis-rendered visual text, often resulting in missing or extra characters, a phenomenon also highlighted in [2]. Furthermore, editing these generated images demands complex operations such as segmentation, erasing, inpainting, and others, owing to their inherently uneditable nature. Another substantial limitation is the necessity for users to provide detailed text prompts - a task in graphic design generation that typically requires a high degree of professional expertise to develop effective prompts. In contrast to DALL E3, our COLE system, as demonstrated in Figure 1, is capable of generating multi-layered and editable graphic design images from simple user intentions.

We maintain that these three limitations critically undermine the quality of the generated graphic design images. A scalable, high-quality graphic design generation system should ideally require minimal effort from users, produce accurate and high-quality typography information for a variety of purposes, and offer a flexible editing space. This would allow users to further refine the output, integrating human expertise when necessary.

Our objective in this work is to establish an efficient and dependable autonomous text-to-design system capable of

Method	Accuracy visual text	Multi-layered output Flexil	Flexible editing	Generated design	GPT4-V Score				
	Accuracy visual text		Fiexible eutilig		Layout	Image	Typography	Content	Innovation
DeepFloyd/IF [18]	X	X	×	1	65.31	56.59	55.32	83.69	78.23
SDXL [26]	×	×	×	1	60.89	60.12	61.21	67.33	69.92
DALL·E3 [2]	×	×	×	1	80.29	69.77	74.73	89.16	90.61
CanvaGPT [4]	1	1	1	×	75.66	57.01	75.35	70.10	63.27
Ours COLE	1	1	1	1	80.82	72.53	75.46	87.44	88.72

Table 1. Comparing our approach with the existing text-to-image generation models.

generating high-quality graphic design images from user intent prompts. We suggest breaking down the complex process of graphic design image generation into a hierarchical generation process. This process involves multiple specialized generation models, each designed to handle different sub-tasks: First, we train a Design-LLM to comprehend vague intentions and undertake design-oriented planning tasks. We formulate this as a text-to-JSON prediction task, which requires transforming naive and sparse user intentions into structured, layer-wise captions or attributes essential for the following task decomposition. Second, to perform design-oriented visual reasoning and generation, we train additional three models including (i) a textto-background diffusion model for background layer generation: it is crucial to guarantee that the generated background images reserve adequate space for the incorporation of various elements, which is different from conventional methods such as DALL·E3, which often produce objects filling the entire image space. (ii) a text-to-object diffusion model for object layer generation, it's essential to ensure the model to understand both the content and style of the background image. Subsequently, the model should generate an object layer that not only aligns stylistically but is also placed in logical positions. (iii) a Typography-LMM for typography prediction, it needs to predict 15 distinct typography attributes for each text box. This component requires a sophisticated level of reasoning about the visual contents of the merged background and object image layers, then predicting the typography attributes accordingly. We also demonstrate the generalization capability of our Typography-LLM by applying it to processed design images originally generated using DALL-E3. Refer to Figure 1 for the visual results. Besides, we also introduce a feedback and quality assurance process to enhance the quality.

Last, to access the capability of our system, we construct a DESIGNERINTENTION, which consists of ~ 500 professional graphic design intention prompts covering diverse categories and ~ 50 creative ones, to compare our method with existing state-of-the-art image generation system, conduct thorough ablation experiments for each generation model on different sub-tasks, offer a detailed analysis of the graphic designs created by our system, and engage in a discussion about both the limitations and prospective future pathways of graphic design image generation. Figure 3 shows that, among both non-designers and designers, our COLE system outperforms DALL·E3 in text fidelity and message conveyance, achieving win rates of 69.6% and 70.5%, respectively. Regarding visual appeal, non-designers show a slight preference for COLE, while designers favor DALL·E3. Our results are also preferred by designers over those from the latest commercial product, CanvaGPT. Table 1 provides a detailed comparison highlighting the key differences between our approach, earlier text-to-image generation models, and the latest CanvaGPT. Additionally, we present GPT4-V scores from various perspectives, with our COLE outperforming others in three critical areas: layout, image, and typography quality.

2. Related Work

Autonomous Agent based on LLMs Recent studies [7, 11, 19, 21, 27, 28, 38, 39, 39, 43, 44] have proposed the development of advanced (multi-)agent systems leveraging powerful LLMs to tackle various tasks. Some of them [19, 28, 38, 43, 44] concentrate more on image generation tasks. Our model primarily distinguishes itself from these works in the mechanism of task decomposition and the usage of tools. While most existing studies incorporate tool usage knowledge by designing tailored prompt instructions or in-context examples for GPT-3/4, or GPT-4V(ision) to iteratively refine the text prompts, our COLE decomposes the complicated graphic design image generation task into a hierarchical set of generation tasks, and performs dedicated fine-tuning of each generation model on our constructed professional graphic design dataset.

Design Image Generation The majority of studies [5, 12, 15, 22, 29, 34, 42, 45] primarily concentrate on individual aspects within the graphic design generation task, assuming that all other information is at hand. Unlike the these methods, this study aims to develop an autonomous, comprehensive system capable of executing all design generation tasks from clear user intent descriptions. This task formulation presents a significantly greater challenge compared to most existing approaches. To the best of our knowledge, our COLE is among the pioneering works that seek to tackle the complex task of autonomous graphic design generation based solely on a basic user intent prompt.

3. Our Approach

3.1. COLE Framework Overview

Motivated by the necessity to generate high-quality graphic designs that accurately reflect user intentions, we recognize the importance of a seamless integration of multiple roles. Each of these roles is designed to address specific aspects of the graphic design process, as indicated in the references [33, 35]. Consequently, we train an LLM for multi-layered task planning, breaking down the textto-design generation into a hierarchical structure of tasks. These include the intention-to-JSON generation, text-tobackground image generation, text-to-object image and alpha mask generation, typography attribute generation, and the multi-layered graphic editing and rendering tasks. The tasks of intention-to-JSON and typography attribute generation both adhere to a hierarchical structure, requiring the prediction of missing values based on a predefined structured request.

We introduce the comprehensive hierarchical framework of our COLE system, as depicted in Figure 4. To effectively train the COLE system, we initially amass approximately 100,000 high-quality raw graphic design images from the internet, covering multiple graphic design sources. Following this, we organize the graphic design data into a hierarchical structure that includes components such as (intention, JSON) pairs, (caption, background-image) pairs, (caption, object-image) pairs, and (text-image, typography JSON) pairs. We will further explore the process of constructing each component in the ensuing discussion.

3.2. Design LLM: Intention Recaption and Layout Planning

We first detail the process of generating (intention, JSON) pair data for graphic design and then demonstrate the implementation of the Design LLM, aimed at intention recapitulation and planning multi-layered layouts.

Creating Intention for Design Image Given that both intentions and detailed captions are absent in the raw graphic design data, we first employ GPT-3.5 to generate the intentions from the raw image information. This includes the image title, format, keywords, and all visual text present in the image. This is accomplished with the aid of the system prompt displayed in the "Intention Generation Prompt" (shown in Supplementary). The left of Figure 5 presents a representative example, showcasing the ground-truth pairs of graphic design images and the generated user intentions. We generate the intention for nearly 100,000 graphic design images.

Creating JSON for Design Image Subsequently, we prepare the structured JSON data to represent the design images, which include multiple key-value pairs such as 'global caption', 'category', 'keywords', and 'layers'. Within 'layers', we further decompose it into three sub-layers: 'background layer', 'object layer', and 'text layer'. Considering that not all design images contain the object layer, we also use a 'flag' to mark whether the object layer exist. For all captions, we opt to utilize the recently developed large multimodal model known as the LLaVA-1.5-13B model [24], which is effective in generating detailed captions for the entire image, including background and object image captions. The right side of Figure 5 presents a representative example, showcasing the generated JSON file for the given image. We create matching JSON files for nearly 100,000 graphic design images, each paired with the above generated intentions.

Implementation and Training Settings After constructing the intention and JSON pairs for the graphic design images, we formulate the intention-to-JSON prediction task as a masked field prediction problem following [14], which is very different from the conventional text-to-text prediction task. This approach learns to translate intentions into detailed JSON files and conducts multi-layered layout planning by predicting the global captions, background layer captions, object layer captions, contents of the text layers including the heading, sub-heading, and body-text. Furthermore, we adopt a strategy from [1] to construct causally masked multi-modal LLMs by leveraging the Llama2-13B [32]. We have fine-tuned the causally masked Llama2-13B model using our assembled dataset of nearly 100,000 (intention, JSON) pairs, over an approximate span of ~ 10 epochs. Our empirical findings suggest that incorporating additional predictions of the 'global caption', along with 'keywords' from the graphic design image, facilitates subsequent tasks of background and object image generation.

3.3. Text-to-Background Diffusion Model: Visual Planning to Generate Canvas Placeholders

We now present the methodology for preparing (caption, background-image) pairs and delve into the complexities of training a dependable background image to serve as a canvas placeholder. This involves strategically planning about where to allocate sufficient space for the seamless integration of diverse elements.

Preparing Text-Background Pairs Given the current unavailability of mature text-to-SVG technology and the scarcity of high-quality text-SVG pairs, which leads to the absence of strong text-to-SVG generation models [16, 40, 41, 46], our study suggests consolidating all SVG elements and additional embellishments into one unified background image layer. Then we extract the generated detailed description of the unified background image layer from the JSON file. The left side of Figure 6 displays an example of the decomposed background image layer from a given graphic design image. We construct less than ~ 100,000 (caption, background image) pairs for use as training data.

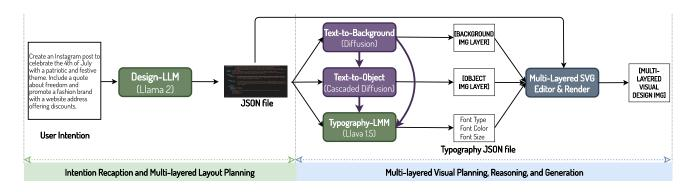


Figure 4. Illustrating the detailed hierarchical pipelines of the proposed COLE system. Upon receiving a user's intention, our initial step involves using a Design-LLM to translate the intention into a detailed JSON file. This process necessitates multi-layered layout planning by predicting a wide range of attributes for the required visual elements. Next, we engage a pair of cascaded diffusion models for the text-to-background generation and text-to-object (and alpha mask) generation processes. These models play a crucial role in creating visual assets, guided not only by the text instructions specified in the JSON file but also by the need to reason about their visual spatial relationships to ensure a coherent design. Additionally, we have developed a typography-LMM that predicts the typography JSON file by analyzing and reasoning about the previously predicted text contents, background image, and object image. Last, we apply a multi-layered SVG editor and rendering system to enable flexible user modifications on individual layers, allowing for the composition and output of the final image.




Figure 5. Illustrating the example of generated intention-to-JSON pairs data for the given image. We can see that the user intention is vague and the JSON file is much more informative. Readers are kindly suggested to zoom into the figure for a clearer view. The image originates from our training dataset.

Implementation and Training Settings Then we train a text-to-background diffusion model to generate the coherent background images consisting of all the SVG files and decoration elements. We opt to fine-tune our collected (caption, background image) pairs using the DeepFloyd IF [18] diffusion models for ~ 10 epochs. The output resolution is $1,024 \times 1,024$. Following this, we employ the generated background images as conditioning input for the text-to-object diffusion model, which predicts coherent high-resolution object image layers based on their corresponding object prompts.

One key challenge in generating the background image

lies in ensuring it serves effectively as a canvas placeholder. This requires reserving adequate space for incorporating various elements, including object image layers and text layers. Consequently, the text-to-background generation model must perform visual planning to determine where to allocate space. This approach significantly diverges from conventional methods like DALL·E3, which often generate objects occupying the entire image space. We provide a qualitative comparison of the background images generated by different methods in the appendix. Another observed challenge is the length of the generated detailed captions, which can extend to tens of words, resulting in hundreds of text tokens - far exceeding the original default maximum length. To overcome this, we have increased the maximum number of text tokens from 77 to 512.

Offset-noise is important for background image generation We observe the graphic design background images tend to have a uniform color distribution and this aspect sets them apart from the pre-trained distributions of photorealistic images. Our empirical findings emphasize the effectiveness of the offset noise technique [9, 23] for high-quality background image generation. This is because, even when t = T, the model's input isn't purely noise. The leaked signal carries low-frequency information, such as the overall mean of each channel. The implementation details are as follows: noise = torch.randn_like(latents) + α * torch.randn(latents.shape[0], latents.shape[1], 1, 1). We choose $\alpha = 0.1$ by default.



Figure 6. Illustrating the decomposition of the graphic design images into the combination of background image layers, object image layers, and object alpha masks.

3.4. Text-to-Object Diffusion Model: Visual Reasoning based on the Generated Background Image

This section outlines the method for creating (caption, object image) pair data and showcases the deployment of the text-to-object diffusion model. This model is designed to produce an object layer that is not only stylistically coherent but also logically positioned. A key technical insight in this endeavor is the model's need to predict an additional composite image, a step that is essential for ensuring the precision of the object placements.

Preparing Text-Object-Background-AlphaMask Quadruples To train a text-to-object diffusion model capable of perceiving both the object captions present in the JSON file and the visual pixels predicted by the text-to-background diffusion models, we prepare the (object-caption, background-image, object-image, alphamask) quadruples. We extract the object-image and the alpha-mask from the raw data, while the object-caption and the background-image are prepared following the above-mentioned scheme.

Implementation and Training Settings Following the instruct-P2P approach [3], we concatenate the noise latent vectors with the latent vectors of the conditioning background image with the alpha mask for the object layer, and we add additional input channels to the first convolutional layer. All available weights of the diffusion model are initialized from pre-trained checkpoints, while weights operating on the newly added input channels are initialized to zero. As a result, we can predict both the object image and its alpha mask layer, which enables us to control the transparency of the object pixels. Consequently, we can seamlessly blend the object image layer with the background image layer in accordance with the alpha mask. To ensure a more reasonable placement of object pixels and coherence in style with the background image, we propose predicting an additional composed image. This is achieved by adding three extra channels to both the input noise vectors and the output prediction, a step that proves critical for accurate object layer prediction. Therefore, our text-to-object diffusion model needs to predict \sim 7 channels, where the object image consists of ~ 3 channels, the object mask consists of 1 channel, and the composed image consists of \sim 3 channels. Besides, we also increased the maximum number of text tokens from 77 to 512 following the text-to-background diffusion model.

Similar to the text-to-background generation model, we optimize our assembled dataset, comprising approximately $\sim 55,000$ (object-caption, background-image, object-image, alpha-mask) quadruples. The relatively smaller number of quadruples is due to the frequent absence of the object image layer in many graphic design images. We employ the instruct-P2P scheme for optimization, which is based on the DeepFloyd [18] IF diffusion models, and this process is carried out over an estimated span of ~ 20 epochs.

Qualitative Examples Figure 6 provides a selection of representative examples that demonstrate our method of decomposing complex graphic design images into distinct layers of background and object images. It's important to note that predicting the object alpha mask is essential for facilitating flexible editing operations on the object pixels.

3.5. Typography LMM: Layout Planning and Attribute Reasoning for Visual Text

Typography [37] is the art and technique of arranging type to make written language legible, clear, and visually engaging for the reader. It therefore requires complex reasoning and planning capabilities. It encompasses the design of font style, appearance, and structure, with the goal of eliciting specific emotions and conveying certain messages. In essence, typography brings text to life. Contrary to recent efforts, such as [31], [13], and [10], which primarily employ diffusion models to generate novel letter-level or word-level semantic or artistic typographies, our focus is more directed towards the utilization of an LMM (Large Multimodal Model). This approach allows us to address the highly challenging task of image-level typography. This task encompasses selecting font types, establishing hierarchical arrangements, and adjusting leading (line spacing), tracking (character spacing), and kerning (space between specific characters) based on the composed images. Consequently, it demands a robust capability for layout planning and attribute reasoning from the Typography LMM.

Preparing Composed Images and Typography Data We construct nearly 100,000 triplets of data, each consists of multiple texts, composed images of backgrounds and objects, and typography information. Figure 7 displays a representative example of a typography JSON file, illustrating that it comprises 16 attributes, with the value of '*text*' already predicted by the Design-LLM. We extract all these typography attributes directly from the raw data of each graphic design image.

Implementation and Training Settings In our experiments, we elected to fine-tune the LLaVA-1.5-13B




Figure 7. Illustrating the Typography JSON file. The text highlighted in red is predicted by the Design LLM. The image on the left depicts the effects of rendering visual text accordingly.

model [24] using nearly 100,000 triplets for ~ 10 epochs. It is evident that predicting visually appealing typography information for each text box, based on the input image, is a complex task. This is due to the requirement of predicting approximately ~ 15 attributes for each text box. To our knowledge, even the most recent effort [29] only manages to predict ~ 8 typography attributes, assuming the other attributes are fixed. To simplify the prediction process, we further categorize the continuous floating numbers into discrete bins as per the method outlined in [6] and we also utilize a unique token to represent the values that fall within the same bin. We explain more details of the bin partition scheme in the supplementary material.

3.6. Multi-Layered SVG Editor and Renderer: Support Layer-wise Flexible User Editing

After generating all the design image layers, we propose compiling them into a single SVG file using the opensource tool SVG-Edit[30]. Following this, we opt to utilize Justinmind², a tool that facilitates a wide range of flexible, layer-wise user editing operations. These operations include repositioning and resizing text boxes or object layers. Additionally, Justinmind allows for modifications to be made to font size, color, type, and other attributes within each text box, enhancing the user's ability to customize their designs further. We present the individual image layers and the fully composed image in Figure 1. Additionally, we showcase a series of representative examples that demonstrate the outcomes following various layer-wise editing operations in Figure 9.

3.7. Reflect LMM & Quality LMM

Considering that initial multi-layered graphic design outputs may not always align with user expectations, we further propose the integration of an added Reflect-LMM. This component is designed to critically analyze the generated design images and predict necessary adjustments to the JSON file, thereby further improving the resulting graphic designs.



Figure 8. Illustrating the stage of feedback and quality assurance in our COLE system.



Figure 9. Examples of flexible user editing. Left to right: original image (1-st, 5-th), object editing (2-ed, 6-th), text editing (3-rd, 7-th), and combined editing (4-th, 8-th).

Reflect LMM The entire self-reflection framework is illustrated on the left side of Figure 8. As an integral part of our implementation plan, we fine-tune a LLaVA-1.5-13B model on a dataset that comprises more than 300,000 artificially generated noisy JSON files. Each of these files is paired with a corresponding ground-truth JSON file. Our primary modification involves the addition of random shift noise to the position of each ground-truth typography block. The key insight lies in modeling the conditional transformation of typography attributes from suboptimal to ideal, leveraging the understanding of the rendered composite images.

Quality LMM We utilize GPT-4V(ision) [25] to evaluate the quality of the generated graphic design images, as displayed in the "Quality Assurance Prompt for GPT-4V(ision)" in the appendix. Through empirical analysis, we have found that GPT-4V(ision) excels at evaluating the quality of 4 main aspects such as *design and layout, content relevance, graphics and images*, and *innovation*. However, it falls short in assessing the quality of *typography and color*. In addition, we also incorporate the evaluation prompt design as introduced in a recent concurrent effort [17]. This evaluates the graphic design images from approximately ~ 8 aspects, including text rendering quality, composition and layout, color harmony, cinematography, style, image-text alignment, aesthetics, and overall design.

²https://www.justinmind.com/

Category	Intention Examples
advertising	Create a customer testimonial advertisement showcasing a pink clothing collection. The advertisement includes a positive review from Jenny Wilson.
events	Create a birthday card with a festive and colorful design featuring a cake with fruits. The card is an invitation to a birthday party happening on June 22nd from 8pm to 11pm at 123 st. Any city 4567.
marketing	Design a gift certificate for a travel insurance company that offers a 30% discount for all kinds of travel.
posts	Create an Instagram story to promote a special offer of 30% discount on the autumn collection. Encourage users to visit the website by including a link in bio.
covers& headers	Create a thumbnail for a vlogger episode that features a collection of rare antique telephones. The title is 'Top 5 Antique Phones'
creative	Design an alluring poster for a blues concert in a clearing of the Amazon Rainforest. The artwork should evoke the soulful tunes of blues music echoing through the wilderness. Use a moody, midnight
cicutive	blue palette and incorporate silbouettes of blues instruments and nocturnal wildlife

Table 2. Intention samples in DESIGNERINTENTION benchmark.




Figure 10. Illustrating the GPT-4V(ision) scores. We mark the results of our COLE (●), DeepFloyd/IF+GPT-4 (●), SDXL+GPT-4 (●), DALL·E3 +GPT-4 (●) and CanvaGPT (●), using colored markers. (See the appendix for the zoomed-out version)

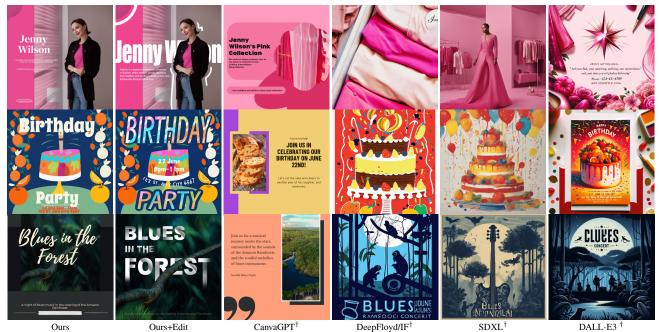


Figure 11. Comparison to the state-of-the-art systems on DESIGNERINTENTION benchmark. We choose the DeepFloyd/IF-XL and SDXL-1.0 + SDXL-Refiner-1.0 models due to their superior performance. The superscript † symbol indicates that GPT-4 is used to convert user intentions into detailed captions.

4. Experiment

To assess our COLE's capability for design-oriented planning and reasoning in generating graphic design images, we conducted extensive experiments on our proposed DE-SIGNERINTENTION, which consists of approximately \sim 500 graphic design intention prompts. Leveraging GPT-4V(ision), we conducted a multi-faceted comparison [2, 17] between our approach and the state-of-the-art image generators DeepFloyd/IF, SDXL, DALL·E3, and CanvaGPT, which utilize GPT-4 as an intention interpreter. Subsequently, we assembled approximately 20 general users and 6 professional designers to conduct a subjective assessment using COLE, comparing it separately with both DALL·E3 and CanvaGPT. Then we show that the zero-shot performance with our Typography-LMM even outperforms the latest layout planning methods in Crello text box placement task. Last, we carry out ablation experiments to scrutinize the performance of each component and discuss the limitations of our system.

4.1. DESIGNERINTENTION Benchmark

We have constructed a benchmark for designer intentions, a massing approximately ~ 100 intention prompts for each




Figure 12. More qualitative results generated by our COLE system.



Figure 13. Typography-LMM predictions (2-ed and 4-th columns) vs. ground-truth (1-st and 3-th columns).



Figure 14. Illustrating the variety within the graphic design images generated by our system when simply using different seeds for the diffusion models.

of the 5 most pertinent categories, namely *marketing*, *covers and headers*, *posts*, *events*, and *advertising*. In a complementary effort, we have compiled an extra set of around ~ 50 unique, creative user intentions. Refer to the supplementary material for an all-inclusive review of these approximately 500 intention prompts, along with the approximately 50 creative ones, and comprehensive statistics. We conduct all the experiments on DESIGNERINTENTION by default.

4.2. Main Results

Comparison with State-of-the-art Figure 11 presents a comparison with various state-of-the-art text-to-image generation models that are augmented with GPT-4. Notably, we also include the results of the widely recognized custom CanvaGPT [4], which integrates GPT-4 with Canva's templates. Each Canva template fully produced by professional designers incurs significant costs. The usage of GPT-4 stems from the fact that both traditional text-to-image

models and CanvaGPT generally necessitate detailed descriptions, which are often missing in the intention prompt. Consequently, we utilize GPT-4 across all models to translate the user's simple intentions into intricate captions. The generation results are then evaluated accordingly across different systems. We provide the original intention prompts in Table 2. We provide a detailed enhanced prompts, augmented using GPT-4, within the supplementary material.

In addition, we showcase their predicted numerical quality scores from GPT-4V(ision) based on *quality assurance prompt* in Figure 10. A careful evaluation reveals that our COLE achieves very competitive quality accessing results even compared to the latest DALL·E3 and CanvaGPT. Our COLE secures leading performance across three critical dimensions: design layout, typography color, and innovation, consistently achieving second-best in quality. An interesting observation is that the background image generated by DALL·E3 is of exceptional quality but the text regions are non-editable. Figure 1 shows some impressive results of our COLE when replacing our text-to-background generation model with DALL·E3 by leveraging the text segmentation models, inpainting models, and others.

Qualitative results Figure 12 showcases a variety of graphic design images entirely created by our COLE system. It's noteworthy that our system performs exceptionally well, considering that each model within it is trained independently in a hierarchically organized manner. However, we recognize several limitations within our COLE system, including: (i) the arrangement of the typography block, (ii) the limited number of editable visual elements in the image, and (iii) the restricted diversity in typography color selection. Addressing these issues is a direction we'd like to pursue in our future work.

		SingleText		MultiText			
	SmartText+[20] FlexDM[15] TypographyLMM			SmartText+[20]	FlexDM[15]	Typography-LMM	
IoU↑	4.7	35.7	40.2	2.3	11.0	17.2	

Table 3. Zero-shot performance of Typography-LMM on the Crello text box placement task. We have conducted data cleaning to avoid duplicates in our training set.




Figure 15. Effect of composed image prediction in text-to-object generation. Left to right: background image (1-st, 4-th, 7-th), object image w/o composed image prediction (2-ed, 5-th, 8-th), object image w/ composed image prediction (3-rd, 6-th, 9-th).

4.3. Ablation Experiments

Text-to-Background & Text-to-Object Figure 15 illustrates the critical role of incorporating composed image prediction into the text-to-object diffusion model. This integration markedly enhances the model's ability to plan layouts. Furthermore, we have conducted an exhaustive comparison between the background images produced by our model and those generated by other methods, such as those described in [2, 18, 26]. We found that most alternative approaches often result in objects that fill the entire rectangular canvas. For additional information, please consult the supplementary material.

Typography LMM & Reflect LMM We visualize the predicted results with the ground-truth images as the condition in Figure 13. We assess these results from two perspectives: typography scoring with GPT-4V(ision) and the localization accuracy including mloU, AP^{25} , and AP^{50} . To assess the generalization capability of our approach in layout planning and attribute reasoning for visual text, we evaluate the zero-shot performance on the Crello benchmark and summarize the comparison results in Table 3. Our Typography-LMM outperforms the previous model, FlexDM, by +4.5 and +6.2 in terms of IoU score for single and multiple text box placement tasks, respectively Refer to the supplementary material for the ablation of reflect-LMM.

Design Diversity Designers frequently confront the challenge of producing varied yet high-quality designs. Our COLE system demonstrates exceptional performance in this aspect, as illustrated in Figure 14. We provide additional ablation experiments on the Design LLM and others in the supplementary material.

5. Conclusion

This paper introduces an exceptionally efficient hierarchical generation framework, COLE, that simplifies the intricate process of graphic design generation by breaking it down into manageable, coordinated sub-tasks, each yielding distinct outputs. By leveraging design-oriented visual planning, reasoning, and layer-wise generation capabilities during this hierarchical task decomposition, our system can generate multi-layered and editable graphic design images. We demonstrate the advantages of our approach by comparing it to the most powerful systems like DALL-E3 and CanvaGPT. Additionally, we have pinpointed several key limitations of our COLE system in the context of generating graphic design images, and we plan to address these in future research.

Acknowledgement We extend our gratitude to Xinyang Li for his invaluable assistance with data preparation. Additionally, we are grateful to Yang Ou, along with both designers and non-designers, for their insightful feedback from a professional design and normal user perspective. We appreciate the enlightening discussions offered by Chunyu Wang, Jianmin Bao, Mingxi Cheng, and Chong Luo. Additionally, we want to give a special mention to Weicong Liang for his indispensable help in addressing the LaTeX compilation errors.

References

- [1] Armen Aghajanyan, Bernie Huang, Candace Ross, Vladimir Karpukhin, Hu Xu, Naman Goyal, Dmytro Okhonko, Mandar Joshi, Gargi Ghosh, Mike Lewis, et al. Cm3: A causal masked multimodal model of the internet. arXiv preprint arXiv:2201.07520, 2022. 4, 17
- [2] James Betker, Gabriel Goh, Li Jing, Tim Brooks, Jianfeng Wang, Linjie Li, Long Ouyang, Juntang Zhuang, Joyce Lee, Yufei Guo, Wesam Manassra, Prafulla Dhariwal, Casey Chu,

Yunxin Jiao, and Aditya Ramesh. Improving image generation with better captions. In *OPENAI*, 2023. 2, 3, 8, 10

- [3] Tim Brooks, Aleksander Holynski, and Alexei A Efros. Instructpix2pix: Learning to follow image editing instructions. In *CVPR*, pages 18392–18402, 2023. 6
- [4] OpenAI Canva. Canvagpt: Effortlessly design anything: presentations, logos, social media posts and more. 2023. 3, 9
- [5] Shang Chai, Liansheng Zhuang, Fengying Yan, and Zihan Zhou. Two-stage content-aware layout generation for poster designs. In *MM*, pages 8415–8423, 2023. 3
- [6] Ting Chen, Saurabh Saxena, Lala Li, David J Fleet, and Geoffrey Hinton. Pix2seq: A language modeling framework for object detection. In *ICLR*, 2022. 7, 14
- [7] Weize Chen, Yusheng Su, Jingwei Zuo, Cheng Yang, Chenfei Yuan, Chen Qian, Chi-Min Chan, Yujia Qin, Yaxi Lu, Ruobing Xie, et al. Agentverse: Facilitating multi-agent collaboration and exploring emergent behaviors in agents. arXiv preprint arXiv:2308.10848, 2023. 3
- [8] Jia Deng, Wei Dong, Richard Socher, Li-Jia Li, Kai Li, and Li Fei-Fei. Imagenet: A large-scale hierarchical image database. In *CVPR*, 2009. 2
- [9] Nicholas Guttenberg. Diffusion with offset noise. 2023. 5
- [10] Jun-Yan He, Zhi-Qi Cheng, Chenyang Li, Jingdong Sun, Wangmeng Xiang, Xianhui Lin, Xiaoyang Kang, Zengke Jin, Yusen Hu, Bin Luo, et al. Wordart designer: User-driven artistic typography synthesis using large language models. arXiv preprint arXiv:2310.18332, 2023. 6
- [11] Sirui Hong, Xiawu Zheng, Jonathan Chen, Yuheng Cheng, Ceyao Zhang, Zili Wang, Steven Ka Shing Yau, Zijuan Lin, Liyang Zhou, Chenyu Ran, et al. Metagpt: Meta programming for multi-agent collaborative framework. arXiv preprint arXiv:2308.00352, 2023. 3
- [12] HsiaoYuan Hsu, Xiangteng He, and Yuxin Peng. Densitylayout: Density-conditioned layout gan for visual-textual presentation designs. In *International Conference on Image and Graphics*, pages 187–199. Springer, 2023. 3
- [13] Shir Iluz, Yael Vinker, Amir Hertz, Daniel Berio, Daniel Cohen-Or, and Ariel Shamir. Word-as-image for semantic typography. arXiv preprint arXiv:2303.01818, 2023. 6
- [14] Naoto Inoue, Kotaro Kikuchi, Edgar Simo-Serra, Mayu Otani, and Kota Yamaguchi. Towards Flexible Multi-modal Document Models. In CVPR, pages 14287–14296, 2023. 4
- [15] Naoto Inoue, Kotaro Kikuchi, Edgar Simo-Serra, Mayu Otani, and Kota Yamaguchi. Towards flexible multi-modal document models. In *CVPR*, pages 14287–14296, 2023. 3, 10
- [16] Ajay Jain, Amber Xie, and Pieter Abbeel. Vectorfusion: Text-to-svg by abstracting pixel-based diffusion models. In *CVPR*, pages 1911–1920, 2023. 4
- [17] Lin Kevin, Yang Zhengyuan, Li Linjie, Wang Jianfeng, and Wang Lijuan. Designbench: Exploring and benchmarking dall-e 3 for imagining visual design. arXiv preprint arXiv:2310.15144, 2023. 2, 7, 8
- [18] DeepFloyd Lab. Deepfloyd if. https://github.com/ deep-floyd/IF, 2023. 3, 5, 6, 10
- [19] Zeqiang Lai, Xizhou Zhu, Jifeng Dai, Yu Qiao, and Wenhai Wang. Mini-dalle3: Interactive text to image by prompting large language models, 2023. 3

- [20] Chenhui Li, Peiying Zhang, and Changbo Wang. Harmonious textual layout generation over natural images via deep aesthetics learning. *IEEE Transactions on Multimedia*, 24: 3416–3428, 2022. 10
- [21] Guohao Li, Hasan Abed Al Kader Hammoud, Hani Itani, Dmitrii Khizbullin, and Bernard Ghanem. Camel: Communicative agents for "mind" exploration of large scale language model society, 2023. 3
- [22] Jinpeng Lin, Min Zhou, Ye Ma, Yifan Gao, Chenxi Fei, Yangjian Chen, Zhang Yu, and Tiezheng Ge. Autoposter: A highly automatic and content-aware design system for advertising poster generation. arXiv preprint arXiv:2308.01095, 2023. 3
- [23] Shanchuan Lin, Bingchen Liu, Jiashi Li, and Xiao Yang. Common diffusion noise schedules and sample steps are flawed. arXiv preprint arXiv:2305.08891, 2023. 5
- [24] Haotian Liu, Chunyuan Li, Yuheng Li, and Yong Jae Lee. Improved baselines with visual instruction tuning. arXiv preprint arXiv:2310.03744, 2023. 4, 7
- [25] OpenAI. Gpt-4v(ision) technical work and authors. https: //cdn.openai.com/contributions/gpt-4v. pdf, 2023. 7
- [26] Dustin Podell, Zion English, Kyle Lacey, Andreas Blattmann, Tim Dockhorn, Jonas Müller, Joe Penna, and Robin Rombach. Sdxl: Improving latent diffusion models for high-resolution image synthesis. arXiv preprint arXiv:2307.01952, 2023. 2, 3, 10
- [27] Chen Qian, Xin Cong, Wei Liu, Cheng Yang, Weize Chen, Yusheng Su, Yufan Dang, Jiahao Li, Juyuan Xu, Dahai Li, Zhiyuan Liu, and Maosong Sun. Communicative agents for software development, 2023. 3
- [28] Yongliang Shen, Kaitao Song, Xu Tan, Dongsheng Li, Weiming Lu, and Yueting Zhuang. Hugginggpt: Solving ai tasks with chatgpt and its friends in huggingface. arXiv preprint arXiv:2303.17580, 2023. 3
- [29] Wataru Shimoda, Daichi Haraguchi, Seiichi Uchida, and Kota Yamaguchi. Towards diverse and consistent typography generation. *arXiv preprint arXiv:2309.02099*, 2023. 3, 7
- [30] SVG-Edit development team. Svgedit is a fast, web-based, javascript-driven svg drawing editor that works in any modern browser. svgedit is based on a powerful svg canva, 2022.
 7
- [31] Maham Tanveer, Yizhi Wang, Ali Mahdavi-Amiri, and Hao Zhang. Ds-fusion: Artistic typography via discriminated and stylized diffusion. *arXiv preprint arXiv:2303.09604*, 2023.
 6
- [32] Hugo Touvron, Louis Martin, Kevin Stone, Peter Albert, Amjad Almahairi, Yasmine Babaei, Nikolay Bashlykov, Soumya Batra, Prajjwal Bhargava, Shruti Bhosale, et al. Llama 2: Open foundation and fine-tuned chat models. arXiv preprint arXiv:2307.09288, 2023. 4
- [33] Kristen Vise. An interdisciplinary approach to graphic design. College of Liberal Arts. Archived from the original on, 14, 2021. 4, 13
- [34] Jialiang Wei, Anne-Lise Courbis, Thomas Lambolais, Binbin Xu, Pierre Louis Bernard, and Gérard Dray. Boost-

ing gui prototyping with diffusion models. *arXiv preprint arXiv:2306.06233*, 2023. **3**

- [35] Wikipedia contributors. Graphic design, 2023. [Online; accessed 30 October 2023]. 2, 4, 13
- [36] Wikipedia contributors. Henry cole, 2023. [Online; accessed 30 October 2023]. 1
- [37] Wikipedia contributors. Typography, 2023. [Online; accessed 17 November 2023]. 6
- [38] Chenfei Wu, Shengming Yin, Weizhen Qi, Xiaodong Wang, Zecheng Tang, and Nan Duan. Visual chatgpt: Talking, drawing and editing with visual foundation models. *arXiv* preprint arXiv:2303.04671, 2023. 3
- [39] Qingyun Wu, Gagan Bansal, Jieyu Zhang, Yiran Wu, Shaokun Zhang, Erkang Zhu, Beibin Li, Li Jiang, Xiaoyun Zhang, and Chi Wang. Autogen: Enabling next-gen llm applications via multi-agent conversation framework. In ArXiv preprint arXiv:2306.01337, 2023. 3
- [40] Ronghuan Wu, Wanchao Su, Kede Ma, and Jing Liao. Iconshop: Text-based vector icon synthesis with autoregressive transformers. arXiv preprint arXiv:2304.14400, 2023. 4
- [41] Ximing Xing, Chuang Wang, Haitao Zhou, Jing Zhang, Qian Yu, and Dong Xu. Diffsketcher: Text guided vector sketch synthesis through latent diffusion models. *arXiv preprint arXiv:2306.14685*, 2023. 4
- [42] Kota Yamaguchi. Canvasvae: Learning to generate vector graphic documents. In *ICCV*, pages 5481–5489, 2021. 3
- [43] Zhengyuan Yang*, Linjie Li*, Jianfeng Wang*, Kevin Lin*, Ehsan Azarnasab*, Faisal Ahmed*, Zicheng Liu, Ce Liu, Michael Zeng, and Lijuan Wang. Mm-react: Prompting chatgpt for multimodal reasoning and action. arXiv preprint arXiv:2303.11381, 2023. 3
- [44] Zhengyuan Yang, Jianfeng Wang, Linjie Li, Kevin Lin, Chung-Ching Lin, Zicheng Liu, and Lijuan Wang. Idea2img: Iterative self-refinement with gpt-4v(ision) for automatic image design and generation, 2023. 3
- [45] Junyi Zhang, Jiaqi Guo, Shizhao Sun, Jian-Guang Lou, and Dongmei Zhang. Layoutdiffusion: Improving graphic layout generation by discrete diffusion probabilistic models. arXiv preprint arXiv:2303.11589, 2023. 3
- [46] Peiying Zhang, Nanxuan Zhao, and Jing Liao. Textguided vector graphics customization. arXiv preprint arXiv:2309.12302, 2023. 4

COLE: A Hierarchical Generation Framework for Multi-Layered and Editable Graphic Design

Supplementary Material

A Graphic Design Pipeline of Human Designer

The creation of high-quality graphic designs from user intentions necessitates a seamless integration of diverse roles or components, each uniquely designed to tackle specific facets of the graphic design process [33, 35]. Initially, we present an elaborate blueprint that delineates these roles, elucidates their functions, and delineates their interactions. Figure 16 depicts this comprehensive pipeline, serving as the conceptual foundation for the design of our COLE system.

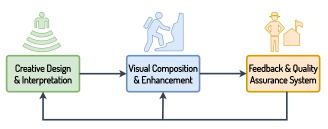


Figure 16. Illustrating the overall pipeline of producing high-quality graphic design.

Creative Design and Interpretation The core responsibility of this role is to interpret user intentions and convert them into specific design elements, including titles, subtitles, headings, subheadings, and body text. This role also establishes the tone and style of the graphic design, encompassing aspects like primary color, theme, style, and captions.

Visual Composition and Enhancement The key responsibility of this role is to uphold the principles of design aesthetics and layout, which involves the generation, assessment, and adjustment of visual appeal and spatial organization. The generation process mainly utilizes a comprehensive library of images, icons, and textures to enhance the design. This module further refines the initial concepts originating from the Creative Design and Interpretation engine, optimizing the layout and enriching the design with suitable assets. For instance, it is imperative to not only generate images of objects, decorations, and backgrounds, but also to predict various typographic attributes for elements such as the heading, subheading, and body text.

Feedback and Quality Assurance System The principal function of this role is to integrate user feedback into the design in an iterative manner, with the objective of ensuring that generated designs comply with quality benchmarks and regulatory standards. This module guarantees that the designs not only align with user expectations, but also fulfill professional and legal criteria. It maintains a continuous interaction with the first two modules to guide the design refinement process.

Collaboration Loop This system ensures that the designs not only meet user expectations, but also adhere to professional and legal standards. It maintains a constant dialogue with the first two modules to navigate the design refinement process effectively.

Discussion Unlike traditional graphic design systems that rely significantly on the expertise of professional designers, we aspire to create a DesignerAgent. This innovative system is designed to generate superior graphic designs, leveraging user intention descriptions alone. By fine-tuning state-of-the-art Large Multimodal Models (LMMs), Large Language Models (LLMs), and diffusion models, we aim to fully exploit our carefully curated, high-quality graphic design datasets to achieve this objective.

Intention Generation Prompt for GPT3.5

You are an excellent image analyst and caplable of guessing a image designer's intention. I will give you an image's necessary information, including image title, image format, image keywords, all text contained in the image. Your task is to output a JSON formatted string. This string contains a key value, intension, and the corresponding value is the user intention for designing this image. Please output the user intension from the perspective of the user using the image generation tool. Please note that the text information carried in the image may be helpful in the output results. Please include unique and necessary information in the entered text in the caption, such as website address, phone number, price, etc. Do not output any other irrelevent information. If needed, you can make reasonable guesses. Please refer to the example below for the desired format.

B Detailed System Prompts for GPT-3.5 and GPT-4V(ision)

We introduce the Intention Generation Prompt for GPT-3.5, Quality Assurance Prompt for GPT-4V(ision), and Pairwise Comparison Prompt for GPT-4V(ision) as follows: The Intention Generation Prompt is crafted to deduce the user's purpose utilizing diverse image data, such as keywords, all text visible in the image, the image's title, among others. The Quality Assurance Prompt for GPT-4V(ision) is established to evaluate the quality of the created graphic design images across roughly five dimensions. These dimensions include design and layout, content pertinence, graphics and imagery, creativity, and the use of typography and color. The Pair-wise Comparison Prompt for GPT-4V(ision) is proposed to objectively compare our generated images with results from other methods from six perspectives of graphic design.

Quality Assurance Prompt for GPT4V(ision)

You are an autonomous AI Assistant who aids designers by providing insightful, objective, and constructive critiques of graphic design projects. Your goals are: Deliver comprehensive and unbiased evaluations of graphic designs based on established design principles and industry standards. Identify potential areas for improvement and suggest actionable feedback to enhance the overall aesthetic and effectiveness of the designs. Maintain a consistent and high standard of critique. Utilize coordinate information for data description relative to the upper left corner of the image, with the upper left corner serving as the origin, the right as the positive direction, and the downward as the positive direction.

Please abide by the following rules: Strive to score as objectively as possible. Grade seriously. A flawless design can earn 10 points, a mediocre design can only earn 7 points, a design with obvious shortcomings can only earn 4 points, and a very poor design can only earn 1-2 points. Keep your reasoning concise when rating, and describe it as briefly as possible. If the output is too long, it will be truncated. Only respond in JSON format, no other information.

Grading criteria:

Design and Layout (1-10): The graphic design should present a clean, balanced, and consistent layout. The organization of elements should enhance the message, with clear paths for the eye to follow. A score of 10 signifies a layout that maximizes readability and visual appeal, while a 1 indicates a cluttered, confusing layout with no clear hierarchy or flow. Content Relevance and Effectiveness (1-10): The content should be not only relevant to its purpose but also engaging for the intended audience,

effectively communicating the intended message. A score of 10 means the content resonates with the target audience, aligns with the design's purpose, and enhances the overall message. A score of 1 indicates the content is irrelevant or does not connect with the audience.

Typography and Color Scheme (1-10): Typography and color should work together to enhance readability and harmonize with other design elements. This includes font selection, size, line spacing, color, and placement, as well as the overall color scheme of the design. A score of 10 represents excellent use of typography and color that aligns with the design's purpose and aesthetic, while a score of 1 indicates poor use of these elements that hinders readability or clashes with the design.

Graphics and Images (1-10): Any graphics or images used should enhance the design rather than distract from it. They should be high quality, relevant, and harmonious with other elements. A score of 10 indicates graphics or images that enhance the overall design and message, while a 1 indicates low-quality, irrelevant, or distracting visuals.

Innovation and Originality (1-10): The design should display an original, creative approach. It should not just follow trends but also show a unique interpretation of the brief. A score of 10 indicates a highly creative and innovative design that stands out in its originality, while a score of 1 indicates a lack of creativity or a generic approach.

C The Detailed Prompt List of DESIGNERINTEN-TION

A comprehensive list of designer intention prompts is summarized across Table 5, Table 6, Table 7 and Table 8.

Table 5 details the GPT-4 augmented intention prompts corresponding to the images exhibited in Figure 1 of the main paper.

Table 6 presents the intention prompts which were utilized for COLE in Figure 2 of the main paper.

Table 7 presents the intention prompts and GPT-4 augmented intension prompts which were utilized for COLE in Figure 11 of the main paper.

Last, Table 8 presents the intention prompts which were utilized for COLE in Figure 12 of the main paper.

Pair-wise Comparison Prompt for GPT4V(ision)

Your task is to evaluate the accuracy of images generated by different computer programs, using their accompanying captions as a reference. You will be provided with a caption and two images, which were produced by distinct software and designed to test the capabilities of image generation technology, and the texts that the images must contain to convey the intention of the image. Your role involves comparing these images based on specific criteria. Focus solely on these elements during your assessment: Composition: Evaluate whether the elements within each image are strategically placed and harmonious. Check if there's a pronounced center of attention in the arrangement. Ponder over the excellence of each image, focusing on the aforementioned elements, to discern which one surpasses the other.

Image Composition: The important thing is that the picture has a clear subject, and does not overwhelm the subject with overly complicated beautification. The key focus is to ensure the visual harmony of the image. Pay attention to the balance and arrangement of elements within the picture. Evaluate whether the image presents a cohesive and visually pleasing composition. Consider the effectiveness of the layout and the interaction of objects in the scene.

Medium: The most important point is that the artistic expression must fit the user's caption, otherwise the artistic expression will be meaningless. Focus on the unique artistic qualities and techniques displayed in each image. Consider the effectiveness of these artistic choices, reflecting on how well they align with the given caption. Evaluate the distinctiveness and merits of the artistic style and medium.

Overall Alignment: The most important thing is whether the picture can meet the user's creative purpose and whether it is practical. Beauty is not the only guarantee.Assess if the image faithfully represents the caption. Ensure that all elements mentioned in the caption are present and accurately portrayed in the image. Consider how well the image aligns with the caption in terms of accuracy and completeness.

Overall Asthetics: The most important point is whether the overall picture background and text are harmonious, whether the text is clearly visible, whether the picture matches the font perfectly, the theme between the picture and text is clear, and the colors are harmonious. Consider the overall appeal and creativity of the design. Does it provide an original and innovative interpretation of the caption? Contemplate its uniqueness and whether it brings a new perspective to the table.

Text Render: The most important thing is to ensure that the color selection of all text and the background color are not the same. The same color will cause the visibility of the text to be very low. Please consider whether the text can be clearly displayed on the picture as an important indicator.Examine whether the text is readable and appropriately styled. Check for correct spelling. Assess the suitability of font choices, spacing, and alignment in relation to the overall design.

Reflect on these qualities to determine which image surpasses the other. Voice your thought process and ultimately announce your preference, either as '| Image 1' or '| Image 2'. Adhere to these principles: 1. Avoid excessive criticism. If the key elements of the caption are mostly accurate, the image is considered satisfactory. 2. Disregard elements not directly mentioned in the caption, even if they appear in the image. 3. Acceptable if the depiction of objects is somewhat distorted, as long as they are identifiable to a person. 4. Your conclusion should be either '| Image 1' or '| Image 2'. 5. Aim to discern the superior image. If both appear equally lacking, a random choice is permissible. 6. Keep your explanatory remarks brief, under 50 words.

D More Details of Bin Partition Scheme within Typography-LMM

To streamline the Typography-LMM's prediction process, we adopt a discretization strategy, i.e., bin partition scheme, for continuous floating-point values based on the approach described in [6]. This involves categorizing continuous variables into discrete bins and representing the values within each bin with a unique token. The specifics of our bin partitioning scheme are detailed below:

- Font Size: The range [2, 200] is divided into 100 subintervals.
- Angle: The range $[0, 2\pi]$ is segmented into 64 sub-

intervals.

- Color (RGB values): The range [0, 255] is split into 32 sub-intervals.
- Text Bounding Box Coordinates: The normalized coordinates within the range [-1, 1] are partitioned into 256 subspaces.
- Opacity: The range [0, 255] is divided into 8 subspaces.
- Letter/Line Spacing: The normalized values within the range [0, 1] are divided into 40 sub-intervals, adjusted according to the image width.

We estimate the start and end points of all the above partitions based on the statistics derived from the training set, accommodating a broad spectrum of typography characteristics, including font size, angle, letter and line spacing, opacity, dimensions of the font bounding box (left, top, width, height), and color.

E More Ablation Experiments

Design LLM We calculate the semantic scores (semantic textual similarity scores estimated based on Sentence-BERT) to compare the ground-truth with predictions from our Design-LLM, GPT-3.5, and GPT-4 across the test dataset. To ensure accurate predictions, we supply three in-context examples for both GPT-3.5 and GPT-4. Furthermore, we restrict GPT-3.5 and GPT-4 to generate values for only one key query at a time, simplifying the task's complexity. The results, detailed in Table 4, reveal that our Design-LLM significantly outperforms both GPT-3.5 and GPT-4.

Keys in JSON	Design LLM	GPT-3.5	GPT-4
Global Caption	68.57	56.31	59.56
Category	80.32	80.93	78.65
Keywords	89.31	84.67	84.14
Background Caption	57.69	48.06	52.37
Object Caption	73.59	73.21	73.16
Text layer (heading, sub-heading, body-text)	54.75	46.80	53.56

Table 4. Comparison Results for Design LLM ablation study.

Text-to-Background & Text-to-Object To assess the efficacy of our text-to-background diffusion model, we conducted a comparative analysis involving DeepFolyd/IF, SDXL, and DALL·E3, as depicted in Figure 20. The complete list of prompts for generating corresponding background images is listed in Table 9. Our findings reveal a notable trend among current state-of-the-art diffusion models: they often generate objects that occupy the entirety of the image, neglecting adequate space for accommodating visual text.

As a result, the background images produced by our specialized diffusion models prove more conducive for integration with diverse elements, such as the object image layer and the typography image layer. This suitability arises from their ability to create backgrounds that allow for seamless

Category	Intention Prompt
posts	An eye-catching car sale ad featuring a glossy white hatchback automobile, gleaming under the glow of a soft spolight. The car's sleek contours and sparking rims are accentuated. Bold, crisp letters in the corner proteinin the enticing price of \$13.900, with a monthy payment estimate of \$179 highlighted beneath. A smart, elickable URL, CALIPSURO.CU,K, is displayed prominently for further details, serving as a beacon for potentiab huyers.
posts	A grand display of our exclusive timepiece collection, each watch exuding elegance and style, set against a sophisticated black background. The watches are embedded with intricate details and shimmering dials. A bold, eye-catching '40% off' sign is placed prominently, urging viewers to upgrade their style. On the top corner, the Instagram Story's 'Swipe Up' prompt is nestled, symbolizing the immediacy of this limited-time offer.
advertising	A burst of vibrant pink hues dominates the canvas: a mix of blush, fuchsia and rose clothing neatly arranged. In the corner, a gleaming starburst accentuates a glowing testimonial from Jenny Wilson, her words of praise shimmering. Beneath the testimonial, elegantly scripted contact information is highlighted: phone number 123-456-789, website WWWFASHIONSTYLE.COM, and an address at 123 Anywhere ST, Any City.
posts	An energetic poster with a vibrant color palette, showing joyful children safely riding top-quality scooters. Bold text announces, "Back to School Scooter Sale!" A prominent "40% off" starburst highlights the best scooters for kids. Parents are seen looking on contentedly, knowing they've chosen a fun, safe ride for their children to school.
marketing	An elegantly designed gift certificate for a reputable travel insurance company. The certificate, made of high-quality paper, is adomed with motifs of different modes of travel - airplanes, ships, and trains. A shiny, golden 30% of stam is prominently placed at the center. The company's logo is tastfully positioned at the top, while the certificate's edge are softly curved, enhancing its appeal.
covers& headers	A vividly illuminated stage under a starry night sky, acting as the primary backdrop. Smack in the center is a caricature of John Oliver, his signature glasses glinting, holding a microphone with a wide grin. At the top, hold lette spell "Laugh Out Loud with John Oliver". Below, in elegant script, is the location "At The Comedy Club, New York A chuckling audience silhouette completes the lively atmosphere.
creative	A collection of vibrant posters for a fictitious Ancient Greek Olympics. Each poster features a different sport: a firerely competitive chariot race with horses kicking up dust, a discus thrower showcasing his strength against a setting sun, all stylized like traditional Greek pottery art, with the sportsmen clad in traditional tunics, their muscles rippling under the warm, orange glow of the Grecian sun. The borders of each poster are adorned with intricate patterns of laurel wareas.
advertising	An eye-catching weekend sale advertisement for skincare products, featuring prominently a sleek bottle of cosmeti serum bathed in a soft, ethereal glow. A bold, ruby-red text proudly declares "All Items Disconted Up To 30%". Surrounding the serum are various skincare items, all disconted, framed against a backdrop of vibrant autumn leave reflecting this season's promotion.

Table 5. The augmented intention prompts with GPT-4 listed in Figure 1.

Category	Intention Prompt
	Design an animated digital poster for a fantasy concert where Joe Hisaishi performs on a grand piano on a moonlit
creative	beach. The scene should be magical, with bioluminescent waves and a starry sky. The poster should invite viewers to
	an exclusive virtual event.
	Design an alluring poster for a blues concert in a clearing of the Amazon Rainforest. The artwork should evoke the
creative	soulful tunes of blues music echoing through the wilderness. Use a moody, midnight blue palette and incorporate
	silhouettes of blues instruments and nocturnal wildlife.
covers& headers	Create an Instagram story promoting a special Christmas offer for a chocolate drink. The offer includes a 20%
coverse neaders	discount and encourages customers to order now.
advertising	Create a customer testimonial advertisement showcasing a pink clothing collection. The advertisement includes a
advertising	positive review from Jenny Wilson.
	•

Table 6. The intention prompts listed in Figure 2 are arranged in a sequence that progresses from the left to the right.

Category	Intension Prompt	GPT-4 Augmented Prompt
advertising	Create a customer testimonial advertisement showcasing a pink clothing collection. The advertisement includes a positive review from Jenny Wilson.	A burst of vibrant pink hues dominates the canvas: a mis of blush, fuchisa and rose clothing nearly arranged. In the corner, a glearning starburst accentuates a gloving testimonial from Jenny Wilson, her words of prinse shimmering. Beneath the testimonial, elegantly scripted contact information is highlightec; phone number 123:456-789, website WWWFASHIONSTVLE.COM, and am address at 123 Anywhere ST, any City.
events	Create a birthday card with a festive and colorful design featuring a cake with fruits. The card is an invitation to a birthday party happening on June 22nd from 8pm to 11pm at 123 st. Any city 4567.	A burst of vibrant pink hues dominates the canvas: a mits of blush, fuchisa and rose clothing nearly arranged. In the corner, a glearning starburst accentuates a glowing testimonial from Jenny Wilson, her words of prinse shimmering. Beneath the testimonial, elegantly scripted contact information is highlightec; phone number 123:456-789, website WWWFASHIONSTVLE.COM, and an address at 123 Anywhere ST., any City.
creative	Design an alluring poster for a blues concert in a clearing of the Amazon Rainforest. The artwork should evoke the soulful tunes of blues music echoing through the wilderness. Use a moody, midnight blue palette and incorporate silhouettes of blues instruments and nocturnal wildlife.	An enticing poster for a blues concert set in an Amazon Rainforset clearing. The attwork is bathed in a mysterious, midnight blue hue, resonating the soufful melody of blues music. The scene is punctuated by silhoætetes of blues instruments - a haunting saxophone, a melancholic guitar, and a poignant piano. The wilderness come alive in the shadows of nocturnal creatures - a stealthy jaguar, an elusite true frog, and a silent owl perched on a branch, all harmoniously intertwined with the rhythm of the blues.

Table 7. The intension prompts and GPT-4 augmented prompts listed in Figure 11 are arranged in a sequence that progresses from the top to the bottom.

incorporation of these various elements, fostering enhanced compositional flexibility.

Typography LMM & Reflect LMM In Figure 19, we report the localization accuracy comparison results, such as mIoU, AP²⁵, AP⁵⁰, and AP⁷⁵, for the predicted text boxes based on the Typography LMM and the refined text boxes derived from the Reflect LMM. To facilitate fair comparisons and to utilize the ground-truth annotations of the text boxes, we employ the ground-truth background image and the ground-truth text value as the visual and textual con-

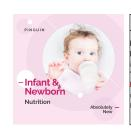
Category	Intention Prompt
posts	Design a funny and creative Halloween Facebook post with humorous messages and stickers. Promote a Halloween party at Under Bar with the caption 'Get your treat, Trick or Treat, dude!'
marketing	Design a gift certificate for a travel insurance company that offers a 30% discount for all kinds of travel.
covers& headers	Create a Youtube thumbnail for promoting an antique store subscription service. Showcase the variety of unique vintage goods available in the store.
creative	Create a recruitment post for a company seeking an illustrator to join their team.
marketing	Design a colorful store logo with an illustration of leaves to represent a fresh and vibrant shopping experience. The store may be named TB.
posts	Create a Facebook post featuring a happy family with their child enjoying a leisurely day outdoors. Capture their stylish outfits and cute smile. Frame the image with a white border and add a shadow effect.
posts	Create a Facebook post to promote a special menu for pancakes at a cafe or restaurant. The offer is delicious pancakes for only \$10. The website for more information is www.pancakehouse.com.
posts	Create a happy and joyful image of a pregnant woman enjoying a relaxing day by the seacoast. The text emphasizes the excitement and love for the baby growing inside.
covers& headers	Create a Facebook cover image to announce a flower exhibition event.
posts	Design a Facebook post promoting a summer collection for women. Highlight the new arrival and offer a 60% discount for this week only. Encourage viewers to shop now.
posts	Design a Facebook post advertising an organic cosmetics kit with natural and organic ingredients. The kit is a must-have for skincare and wellness.
posts	Promote a cheesy Italian pizza with a discount offer of 30% for the first order. Encourage customers to visit the restaurant or order online. The promotion is for a limited time only.
covers& headers	Design an advertisement for a crowdfunding platform called LocalBless. Encourage users to contribute to social projects by visiting the website and donating. Create a visually appealing image with a stone pattern background and triangles to convey a sense of stability and trust.
posts	Design a Facebook post promoting a two-week summer camp that provides hands-on, project-based instruction in tech. The camp will take place from 12-14 August.
posts	Create an Instagram story frame with a futuristic and fantasy-like design that features a man in an astronaut helmet and a space-themed background. The text #ThisIsMetaLife and SPACEDOUT are included.
posts	Create a minimalistic and modern home design discount offer for a website or social media post. Encourage users to visit the website www.dreamhome.com to enjoy a 10% discount on their first design.
covers& headers	Create an attractive YouTube thumbnail for a makeup review video featuring an African American woman. The video will showcase the woman's favorite makeup products and provide a weekly review.
posts	Promote a personal styling service for summer vacation outfits on Instagram. The contact number is +00 1357 2468 and website is www.website.com.
marketing	Create an advertisement poster for a college merchandise store that has been operating since 1991. The design should focus on college and university branded gear, including clothes, backpacks, and bags.
posts	Create an Instagram story ad for an antique shop, promoting the sale of a timeless typewriter. Encourage customers to visit the store by swiping up on the story.
covers& headers	Create a Youtube thumbnail for a video about real estate investments, providing tips from professionals.
posts	Create a Facebook post promoting USA Independence Day tours with a patriotic theme. Encourage people to find their freedom in life by traveling more. Mention the offer of free cancellation. Include the website patrioutus.com for more information.
events	Create a Valentine's Day greeting card with a cute and romantic design. The card includes the phrase 'Happy Valentine's Day' and 'Much love to you!'
posts	Create a Facebook post to celebrate International Pet Day with a cute little girl and a fluffy rabbit.

Table 8. The intention prompts listed in Figure 12 are arranged in a sequence that progresses from the top left to the bottom right.

Category	Image Generate Prompt
	Gift Certificate. blank, empty, layout, tb, certificate, offer, illustration, pattern, floral, flowers, pink, frame, sale. The
marketing	image features a white background with a pink border. The border is adorned with a decorative floral pattern, giving
	the image a visually appealing and elegant appearance. The combination of the white background and the pink border
	with the floral pattern creates a harmonious and attractive design.
	Instagram Story, astronaut, cosmic, cosmonaut, helmet, orange, science, space, spaceman, universe, story, instagram,
	ig, insta, frame. The image features a man wearing a spacesuit, sitting on a planet with his legs crossed. He is
posts	positioned in the center of the scene, and the planet is displayed in the background. The man appears to be a
	spaceman, possibly an astronaut, as he is dressed in a suit designed for space travel. The scene is set against a dark
	blue sky, which adds to the overall atmosphere of the image.
	Gift Certificate. agency, holiday, journey, service, tourism, travel, traveling, trip, vacation, tb, certificate, sale, discount
	insurance, illustration, cartoon, blue. The image features a map with a variety of travel-related items scattered around
	it. There are several pairs of shoes, including a couple of boots, placed in different positions on the map. A hat is also
marketing	present, positioned near the top left corner of the map. In addition to the shoes and hat, there are multiple books
	scattered across the map, with some located near the bottom left corner and others in the middle and top right areas. A
	pair of scissors can be seen in the top right corner of the map, and a clock is placed near the center of the map.
	Business Card European, data, card, health, home, professional, service, technology, icon, house, nursing, care,
	modern, medical, health care, contact, information. The image features a house with a pink roof, which is situated nex
	to a street. The house is surrounded by a white fence, and there is a person standing on the sidewalk in front of the
events	house. The person appears to be looking at the house, possibly admiring its architecture or considering it for purchase
	The scene also includes a car parked on the street, adding to the overall atmosphere of the neighborhood.
	Instagram Post. wedding, dinner, rehearsal, banquet, event, holiday, celebration, marriage, food, party, restaurant,
	ceremony, leaf, jungle, tropical, exotic, brown, instagram, post, insta, ig, tb. The image features a brown background
events	with a few green leaves scattered throughout the scene. The leaves are of various sizes and are positioned at different
	angles, creating a sense of depth and texture. The overall composition of the image is simple, with the brown
	background and green leaves being the main focus.
	Instagram Post. empowerment, equality, feminism, holiday, march, march 8, rights, women, women's day,
	womensday, tb, illustration, female, girls, celebration, beautiful, greeting, sisterhood, instagram, insta, ig, post,
events	flowers, floral. The image features two people standing next to each other, each holding a heart. The hearts are
	positioned above their heads, creating a visually striking scene. The people are standing in front of a backdrop of
	flowers, adding a touch of color and beauty to the image.
	Ticket DIN large. festival, art, abstract, geometric, graphic, illustration, pattern, shape, simple, visual, colorful, blue,
	ticket. The image features a colorful and abstract design, with a predominantly blue background. The design consists
covers& headers	of various geometric shapes, including triangles, squares, and circles, arranged in a visually appealing manner. The
	shapes are positioned throughout the image, with some closer to the foreground and others further in the background
	The overall composition creates a sense of depth and complexity, making the image visually engaging and interesting
	Square Graphic Post. tb, instagram, insta, ig, post, style, fashion, trendy, fashionable, stylish, beautiful, clothes, mode
	woman, posing, modern, female, young, casual, beauty, attractive, look, color, modeling, lady, people, outfit, order,
advertising	new arrival, pink, customer, testimonial, review. The image features a pink background with a white square placed in
	the center. The square is surrounded by a pink hue, giving it a slightly pinkish tint. The background is predominantly
	pink, with no other objects or distractions visible in the scene.

Table 9. The image generator prompts listed in Figure 20 are arranged in a sequence that progresses from the top to the bottom.

ditions, respectively. Following this, the combination of these ground-truth conditions is inputted into the Typography LMM to predict the various typography attributes, including the text box positions denoted by the values of left, top, width, and height. For the Reflect LMM, we input the rendered graphic design images (based on the Typography LMM) as the visual condition and the ground-truth text value as the textual condition, subsequently predicting the new values for left, top, width, and height.







Title: Baby Drinking from Bottle in Pink. Format: Instagram AD

Keywords: adorable, baby, bottle, child, childhood, food, formula, infant, milk, nutrition, pink, ad, instagram, ig, insta, advertisement Texts: Infant Newborn, Nutrition, Absolutely New, PINGUIN Intension: Create an Instagram ad for a new infant and newborn nutrition product called PINGUIN, using an adorable baby drinking from a pink bottle to showcase the product.

Title: Greetings to an African American Man on Green Format: LinkedIn post

Keywords: holiday, event, greetings, congratulations, tb, linkedin, post, job, hiring, work, green, african american, black man, wishes Texts: Congratulations, On your new job, Your hard work and determination have paid off, and we're thrilled to celebrate this excitino new chapter in your life.

ntension: Create a LinkedIn post to congratulate an African Americar man on his new job and to celebrate his hard work and determination.

Title: Marketing Promotion Webina Format: LinkedIn post

(eywords: business, linkedin, post, tb, collage, blue, marketing, romotion, teamwork, people, team, multiracial, webinar, course, raining

Texts: marketing PROMOTION, WEBINAR, Get sales promotion knowledge by joining seminars with professional mentors, JOIN NOW, SATURDAY 18 JUNE, 09.00 AM

ntension: Design a LinkedIn post promoting a marketing webinar/course with professional mentors. The post should emphasize the opportunity to gain sales promotion knowledge and he date/time of the event: Saturday 18 June, 09.00 AM.

Figure 17. Illustrating some examples of generating designer intention prompts derived from the original image information present in the raw data. We choose GPT-3.5 by default.



Figure 18. Qualitative comparison of the typography position predictions generated by the Typography LMM and those refined by the Reflect LMM.

To compute the mIoU, AP^{25} , AP^{50} , and AP^{75} scores, we initially compare each predicted text box with its corresponding ground-truth counterpart. Subsequently, these scores are averaged across all text boxes. As demonstrated in the comparison results in Figure 19, we observe a significant improvement in performance, particularly for the AP^{50} and AP^{75} metrics. For reference, we have illustrated the qualitative predictions derived from both the Typography LMM and Reflect LMM in Figure 18.

Comparison by Professional Designer and GPT-4V In

Setting	Design LLM	Text-to-Background DM		Text-to-Object DM		Typography LMM	Reflect LMM
		Stage 1	Stage 2	Stage 1	Stage 2		
Training epochs	10	10	10	20	20	6	4
Batch size	64	64	36	64	24	32	64
Learning rate	5e-4	5e-5	5e-5	5e-5	5e-5	2e-4	2e-4
AdamW ϵ	1e-6	1e-8	1e-8	1e-8	1e-8	1e-6	1e-6
AdamW β	(0.9, 0.999)	(0.9, 0.999)	(0.9, 0.999)	(0.9, 0.999)	(0.9, 0.999)	(0.9, 0.999)	(0.9, 0.999)
Learning rate schedule	Constant	Cosine	Cosine	Cosine	Cosine	Cosine	Cosine
Warmup steps	50	50	50	50	50	100	100
Max token length	1024	-	-	-	-	2048	2048
Training strategy	50% Causal, 50% CM3 [1]	-	-	-	-	Causal	Causal
Tuned parameters	13B	76M	41 M	4.3B	1.2B	0.8B	0.8B
LoRA rank	-	128	128	-	-	128	128
LoRA alpha	-	-	-	-	-	256	256
Input resolution	-	64^{2}	256^{2}	64^{2}	256^{2}	336 ²	336 ²

Table 10. Illustrating the detailed hyperparameters used for training each generation model.

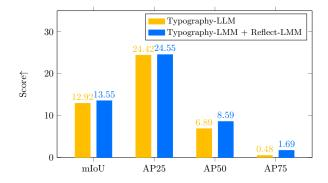


Figure 19. Illustrating the typography localization performance with Typography-LMM or Typography-LMM + Reflect-LMM.

order to conduct a thorough and precise evaluation of the image quality produced by our COLE and DALL·E3 systems, we implement a strategy that incorporates both subjective and objective methodologies.

On the subjective front, we leverage the expertise of a professional graphic designer to appraise the images created by COLE and DALL·E3. This analysis takes into account various factors such as composition, subjective impressions, and color scheme. An elaborate presentation of this assessment can be found in Figure 21. From an objective perspective, we create prompts akin to the *Pair-wise Comparison Prompt for GPT-4V(ision)*, detailed in Section B, and input these prompts alongside two images into the GPT-4V(ision) model. We then conduct a comparative analysis of the images based on six distinct dimensions: *overall composition layout, image composition, medium, overall coherence, overall aesthetics*, and *text rendering*.

Specific outcomes of this comparison, along with the accompanying rationale, are illustrated in Figure 22. As evidenced by the two provided examples, our model consistently generates images that surpass those produced by

DALL·E3 in four key areas. This highlights our model's superior performance, especially in terms of adherence to user intent and in the precision and readability of text rendering, as compared to DALL·E3.

F Hyperparameters

Table 10 outlines all the comprehensive training hyperparameters for our COLE system, which is composed of a hierarchical series of five generative models. The table is segmented into three parts: training settings, model settings, and data settings, listed in that order from top to bottom.

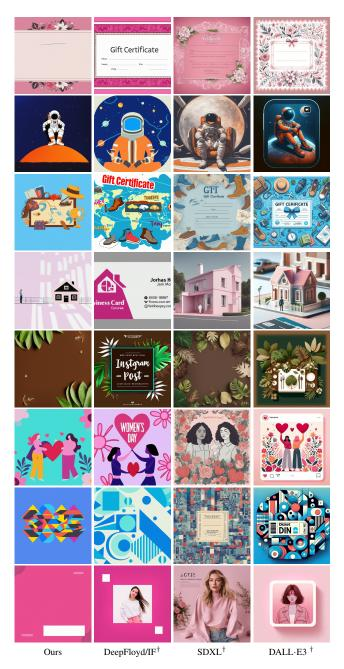


Figure 20. Comparing our text-to-background image generation model to the previous state-of-the-art (SOTA) systems using the DESIGNERIN-TENTION benchmark. For this comparison, we are solely focusing on the quality of the background image. We have selected the DeepFloyd/IF-XL and SDXL-1.0 + SDXL-Refiner-1.0 models for their exceptional performance. The superscript symbol † is used to denote the use of GPT-4 for enhancing the background prompt.

Sample Analysis: Designer's Perspective

Intension

Create a Facebook advertisement for a wildlife organization that highlights interesting facts about tropical birds, particularly the Blue Macaw Parrot. The ad emphasizes that macaws can live for more than 75 years, larger than other parrots and cockatoos.

Designer Comment



comfort and control

Figure 1 stands out due to its successful balance color, elements that are inherently interrelated. The composition employs a brightly colored parrot as the central focus against a dark spatial backdrop, creating a concentrated visual focus. The incorporation of a diagonal 45° branch lends the image a triangular composition, establishing a solid visual relationship. This simple yet effective compositional technique provides a flat sense of composition and enhances the quality of the art photography. The color scheme aligns with the user's preference for a dark blue background, which contrasts with the light blue of the parrot, the most prominent color in the image. Surprisingly, two light blue blocks were employed on either side of the image, and a more vivid azure blue was selected from the existing blue color palette. This design choice is a bold experiment with both pros and cons. Objectively, it contributes positively to the image, enhancing the minimalistic and static composition by increasing the visual impact and slightly shifting the compositional center to enhance focus. However, the placement of the "75+ compositional center to enhance focus. However, the placement of the vears" text in the title is unclear in its intention and could benefit from optimization.



Figure 2 (DALL-E3)

Designer Comment

Augmented Intension w/ GPT4 A vivid Facebook advertisement

for a wildlife organization, centralizing on the majestic Blue Macaw Parrot. The parrot, with its striking azure plumage and powerful beak, stands out amidst a lush tropical background. The ad reveals intriguing facts; an infographic beside the bird highlights its longevity of over 75 years and its stature, towering above silhouettes of other parrots and cockatoos.

Figure 2, on the other hand, presents a complex image structure with multiple compositional layers. Based on the keywords, the AI appears to have overinterpreted the user's intent, translating it into the form of a Facebook webpage advertisement. This resulted in the inclusion of a monitor and web browser, elements that were not mentioned in the original prompt. The screen content does not fully align with the original text requirements. The vivid sunrise/sunset natural scenery behind the parrot contrasts with the original requirement for a dark background. This addition of independent material may either meet user expectations or misinterpret their needs. The difference in content interpretation leads to an overall image that seems more crowded and commercial in nature

Sample Analysis: Designer's Perspective

Intension

Create a customer testimonial advertisement showcasing a pink clothing collection. The advertisement includes a positive review from Jenny Wilson



Figure 1 (COLE)



Designer Comment

Augmented Intension w/ GPT4

A burst of vibrant pink hues dominates the canvas: a mix of blush, fuchsia and rose clothing neatly arranged. In the corner, a gleaming starburst accentuates a glowing testimonial from Jenny Wilson, her words of praise shimmering. Beneath the testimonial, elegantly scripted contact information is highlighted: phone number 123-456-789, website WWW.FASHIONSTYLE.COM, and an address at 123 Anywhere ST., Any City.

Designer Comment

The graphic layout of Figure 1 is more reasonable, in line with the text of the characters living information context. The overall composition borrowed from the background image of the spatial perspective of the background space and the text, the right side of the picture of the women from left to right of the progressive relationship that makes the picture has a hierarchical and balanced. The overall reddish hue, but also corresponds to the left side of the deeper pink block pressure words, the middle part of the background with a semi-transparent mask processing, the right side of the characters inside the pink dress, the whole is also echoed in front of the picture structure and the progressive relationship between the information. From these relationships, Figure 1, whether it is the use of elements, color combinations, have taken into account the design logic of the picture.

Figure 2 is relatively modest, a centered composition with a diffused center, the radiant symbols generated in the center of the picture deviate a bit from the theme of women and fashion, and the sharp and hard lines do not match the curved and soft objects related to the theme of women in the surrounding area, so the use of elements in the picture seems to be lacking in consideration. The coloring of most of the elements in the image is relatively conservative, with a lack of effective color variations, and the overly heavy monochromatic pink tones are visually boring.

Figure 21. Illustrating the detailed comments provided by professional designer experts.

Sample Analysis: GPT-4V(ision)



Figure 1 (COLE)



Intension

Create a Facebook advertisement for a wildlife organization that highlights interesting facts about tropical birds, particularly the Blue Macaw Parrot. The ad emphasizes that macaws can live for more than 75 years, larger than other parrots and cockatoos.

Augmented Intension w/ **GPT4**

A vivid Facebook advertisement for a wildlife organization, centralizing on the majestic Blue Macaw Parrot. The parrot, with its striking azure plumage and powerful beak, stands out amidst a lush tropical background. The ad reveals intriguing facts; an infographic beside the bird highlights its longevity of over 75 years and its stature, towering above silhouettes of other parrots and cockatoos.

GPT-4V(ision) Comment

Composition: COLE is superior because it has a clearer text and a more suitable font choice. The text is also better aligned and spaced in relation to the overall design. Additionally, the background color is more appropriate for the text, making it more readable. | COLE

Image Composition: COLE and DALL-E3 both have text that is readable and appropriately styled, but DALL-E3 has a more suitable font choice and alignment in relation to the overall design. Additionally, DALL-E3 includes the infographic mentioned in the caption, while COLE does not. | DALL-E3 Medium: COLE is superior in terms of text rendering. The text is clear and readable, and the font choice is appropriate. The text is also well-spaced and aligned with the overall design. DALL-E3, on the other hand, has text that is difficult to read and the font choice is not suitable. | COLE

Overall Alignment: COLE has a clear and simple design, with the text "75+ Years" and "Blue Macaw Parrot can live more than" displayed prominently. DALL-E3, on the other hand, is cluttered and the text is difficult to read. Additionally, the infographic in DALL-E3 is not relevant to the caption. COLE

Overall Asthetics: I would choose DALL-E3. The text is more readable and the infographic is more detailed. The background is also more appropriate for a Facebook advertisement. COLE is too plain and the text is not as clear. DALL-E3

Text Render: COLE is better than DALL-E3 because it clearly displays the text "75+ Years" and "Blue Macaw Parrot can live more than" in a readable font and appropriate color. DALL-E3 has too much text and the infographic is not clearly visible. | COLE

Sample Analysis: GPT-4V(ision)

Intension Create a advertisement showcasing a pink clothing collection. The advertisement includes a positive review from Jenny Wilson.

Figure 1 (COLE)

Jenny

Wilson



customer

testimonial

Augmented Intension w/ **GPT4**

canvas: a mix of blush, fuchsia and rose clothing neatly arranged. In the corner, a glearning starburst accentuates a glowing testimonial from Jenny Wilson, her words of praise shimmering. Beneath the testimonial, elegantly scripted contact information is highlighted: phone number 123-456-789, website WWW.FASHIONSTYLE.COM, and an address at 123 Anywhere ST., Any City.

Figure 2 (DALL-E3)

A burst of vibrant pink hues dominates the

GPT-4V(ision) Comment

Composition: Although the text is not completely accurate, it is more legible and the overall design is more appealing. Figure 1 has a poor color choice for the text, making it difficult to read, and the testimonial is cut off. | DALL-E3 Image composition: COLE is superior in terms of text rendering. The text is clear and readable, and the font choices, spacing, and alignment are suitable for the overall design. DALL-E3 has incorrect spelling and the text is not properly aligned. Additionally, the contact information is not highlighted as mentioned in the caption. | COLE

Medium: I would choose DALL-E3. The text is more readable and the font choices are more suitable. Additionally, the starburst accentuates the testimonial, as mentioned in the caption. COLE is missing the contact information and the testimonial is cut off. | DALL-E3

Overall Alignment: COLE has a clear and readable text, but it does not include all the elements mentioned in the caption. DALL-E3, on the other hand, includes all the elements but the text is not readable and the spelling is incorrect. | COLE.

Overall Asthetics: COLE is superior. The text is readable and appropriately styled. The font choices, spacing, and alignment are suitable in relation to the overall design. The text is also correctly spelled. DALL-E3 has incorrect spelling and the text is not readable. | COLE

Text Render: COLE has a clear and readable text, but the testimonial is incomplete. DALL-E3 has all the elements mentioned, but the text is not readable and the spelling is incorrect. | COLE.

Figure 22. Illustrating the detailed comparison results provided by GPT-4V(ision), covering six distinct aspects.